

# PIZZA SALES REPORT

Pizza Category

All

## Order Date

01-01-2015

31-12-2015

## Busiest Day and Month

### Day

Orders are **Highest** on Weekends  
Friday/Saturday Evening.

### Month

Orders are **Highest** in January and  
July

## Sales Performance

Category wise **Classic Pizza**  
generates highest **Revenue**

Size wise **Large Size Pizza**  
generates highest **Revenue**

**817.86K**

Total Revenue

**49574**

Total Pizzas sold

**21350**

Total Orders

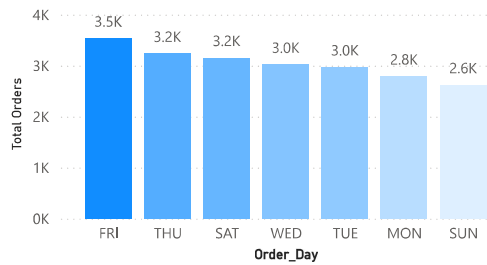
**2.32**

Avg Pizzas per...

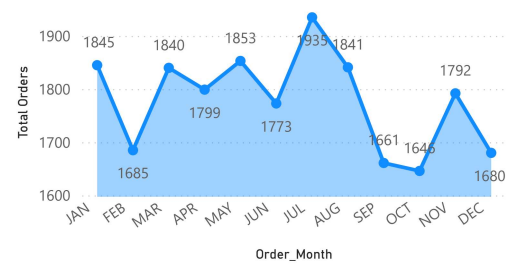
**38.31**

Average Order...

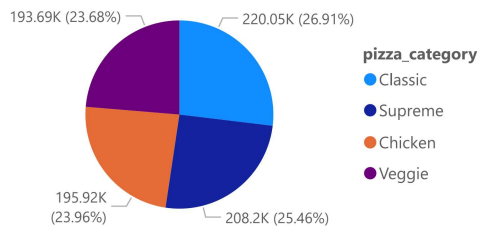
Total Orders by Order\_Day



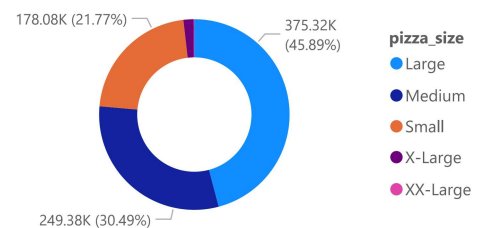
Total Orders by Month



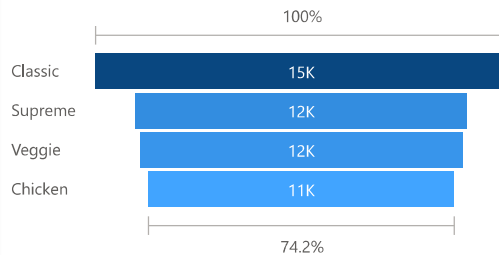
Total Revenue by pizza\_category



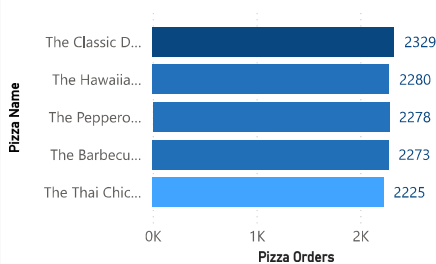
Total Revenue by pizza\_size



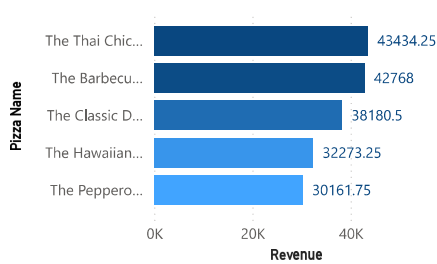
Total Pizzas sold by Pizza Category



Top 5 Pizza Name by Total Orders



Top 5 Pizza Name by Revenue



Top 5 Pizza Name by Quantity

