

Year ▾

Month ▾

Province ▾

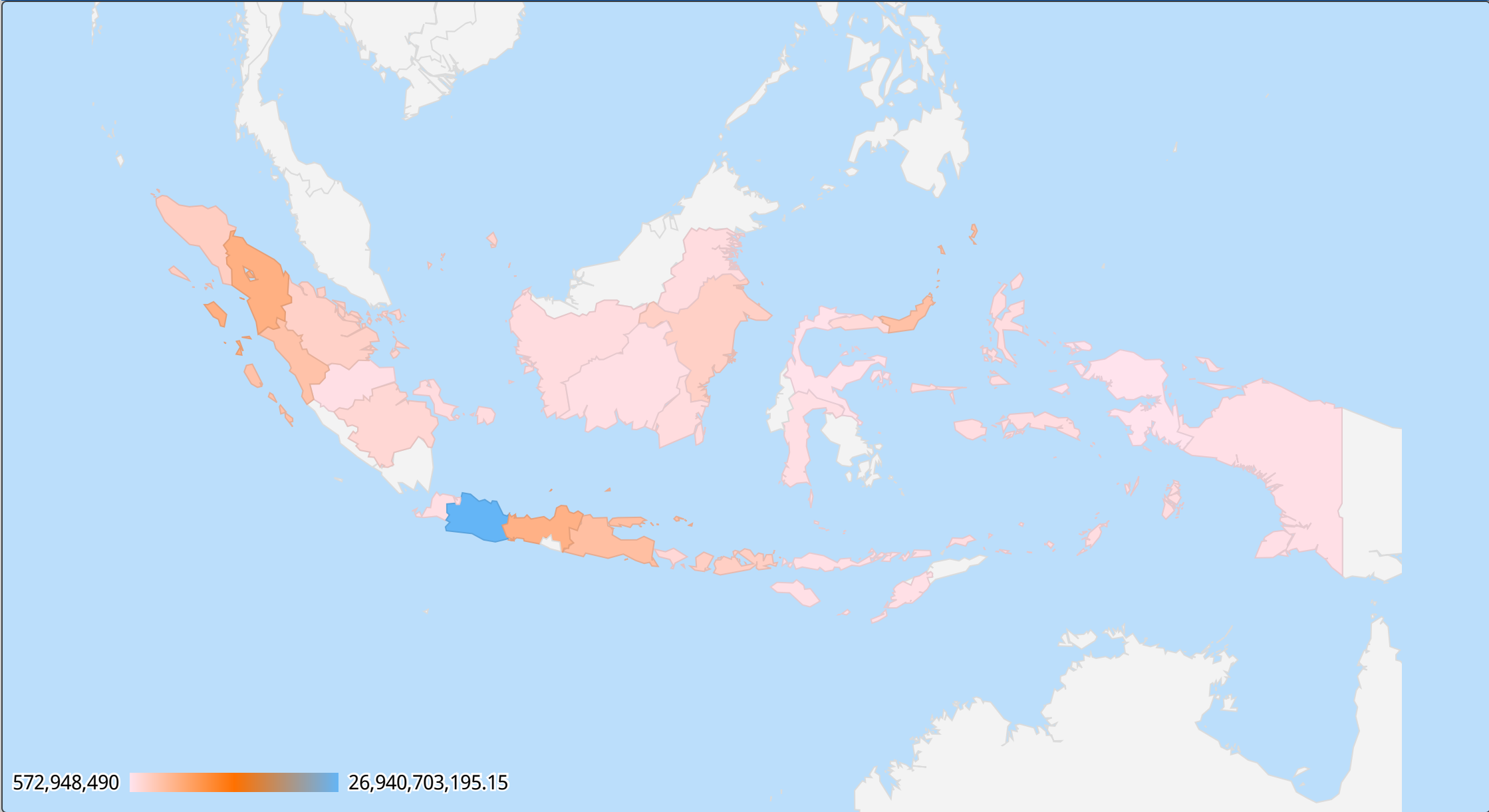
City ▾

Total Transaction  
672.5K

Total Revenue  
321.2B

Total Profit  
91.2B

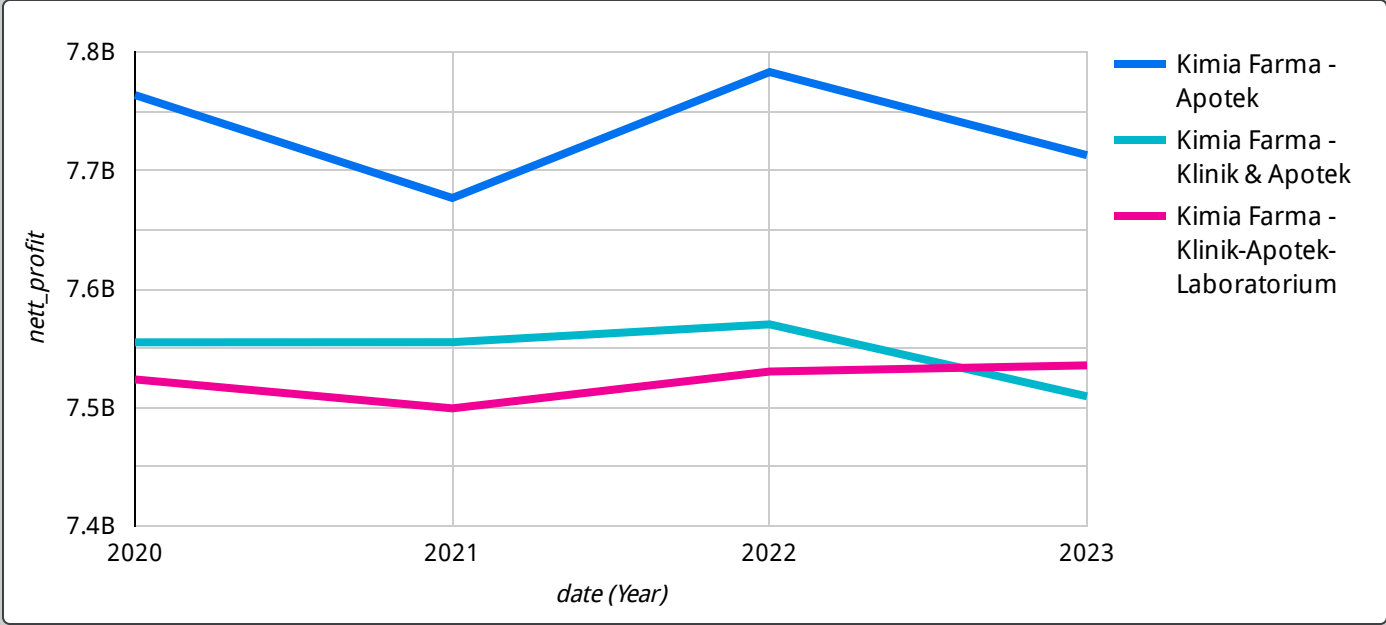
Total Profit Map



Top 5 High Rating Branch with Low Transaction Rating

	Branch Type	City	Province	Branch Rating	Transaction Rating ▴
1.	Kimia Farma - Klinik-Apotek-Laboratorium	Solok	Sumatera Barat	5	3.46
2.	Kimia Farma - Klinik & Apotek	Payakumbuh	Sumatera Barat	5	3.48
3.	Kimia Farma - Apotek	Ternate	Maluku Utara	5	3.48
4.	Kimia Farma - Apotek	Purwokerto	Jawa Tengah	5	3.48
5.	Kimia Farma - Klinik & Apotek	Batam	Kepulauan Riau	5	3.49

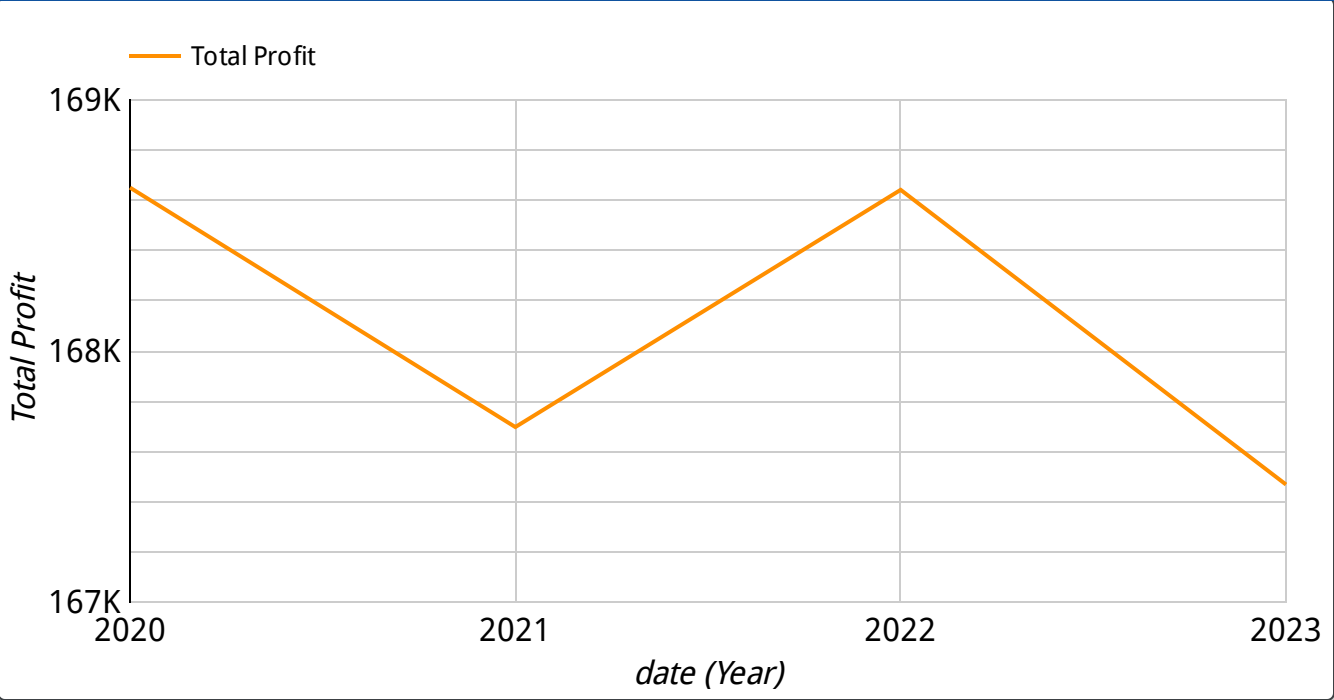
Profit Per-Branch Type



Top 10 Customer

	Customer Name	Total Transaction ▾
1.	Michael Smith	316
2.	Michael Johnson	219
3.	David Smith	215
4.	John Smith	198
5.	James Smith	198
6.	Jennifer Smith	191
7.	Michael Brown	184
8.	Michael Jones	183
9.	Michael Williams	182
10.	Christopher Smith	175

Year To Year Total Profit



Top 10 Total Transaction by Province

	Provinsi	Total Transaction ▾
1.	Jawa Barat	
2.	Sumatera Utara	
3.	Jawa Tengah	
4.	Jawa Timur	
5.	Sulawesi Utara	
6.	Sumatera Barat	
7.	Aceh	
8.	Nusa Tenggara Barat	
9.	Kalimantan Timur	
10.	Riau	

Top 10 Total Sales by Province

	Provinsi	Total Sales ▾
1.	Jawa Barat	
2.	Sumatera Utara	
3.	Jawa Tengah	
4.	Jawa Timur	
5.	Sulawesi Utara	
6.	Sumatera Barat	
7.	Aceh	
8.	Nusa Tenggara Barat	
9.	Kalimantan Timur	
10.	Riau	