

LOGO

REPORT NAME

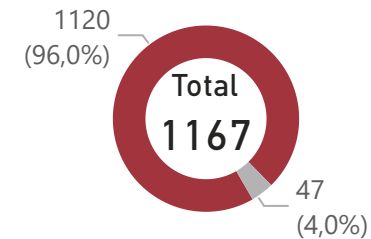
Last updated at: 14.01.2025 23:53

Date: Yci

Average gift price

397,77

● Utilized ● Not utilized



Check registration

1167



469 918,25

Gift registration

1120

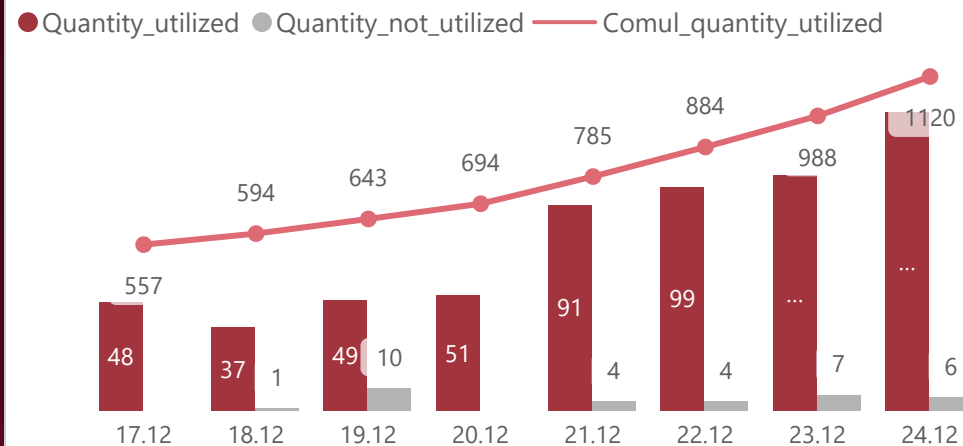


445 497,92

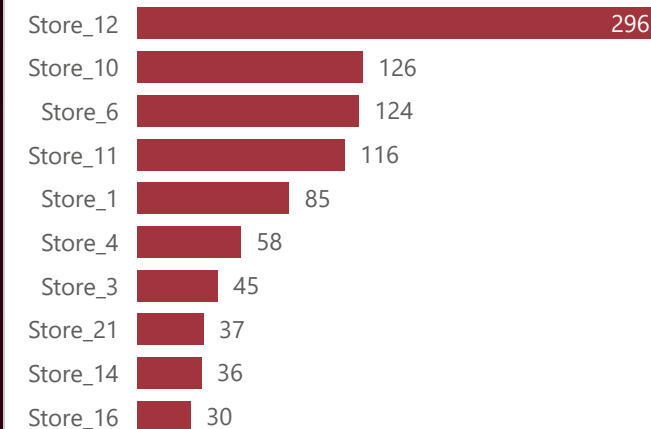
## Quantity and Total\_sum by Date

Date	Q-ty	Total_sum_reg
15.12.2024	131	53 957,07
24.12.2024	138	51 910,86
23.12.2024	111	41 979,36
22.12.2024	103	41 492,37
21.12.2024	95	39 111,08
14.12.2024	92	36 904,52
19.12.2024	59	24 241,05
17.12.2024	48	20 675,46
Total	1167	469 918,25

## Gift Quantity utilized/not\_utilized, Cumulative Q-ty by Date



## Gift Quantity by Store



## TOP 5 POS

TOP	Store_name	Tenant_name	Total_sum_utilized	Quant_utilized
1	Store_12	Tenant_11	109 855,31	296
2	Store_10	Tenant_9	54 523,50	126
3	Store_6	Tenant_2	48 247,50	124
4	Store_11	Tenant_10	41 326,50	116
5	Store_1	Tenant_1	32 610,57	85
			286 563,38	747

## TOP 5 Gifters

TOP	Contact ID	Contact_name	Total_sum_utilized	Quant_utilized
1	4051	Contact_242	5 995,04	7
2	4470	Contact_641	2 857,50	2
3	4488	Contact_659	2 683,50	3
4	4027	Contact_218	2 421,00	4
5	1567	Contact_147	2 407,50	2
			16 364,54	18

## Gifts Total Quantity by Gift Type

