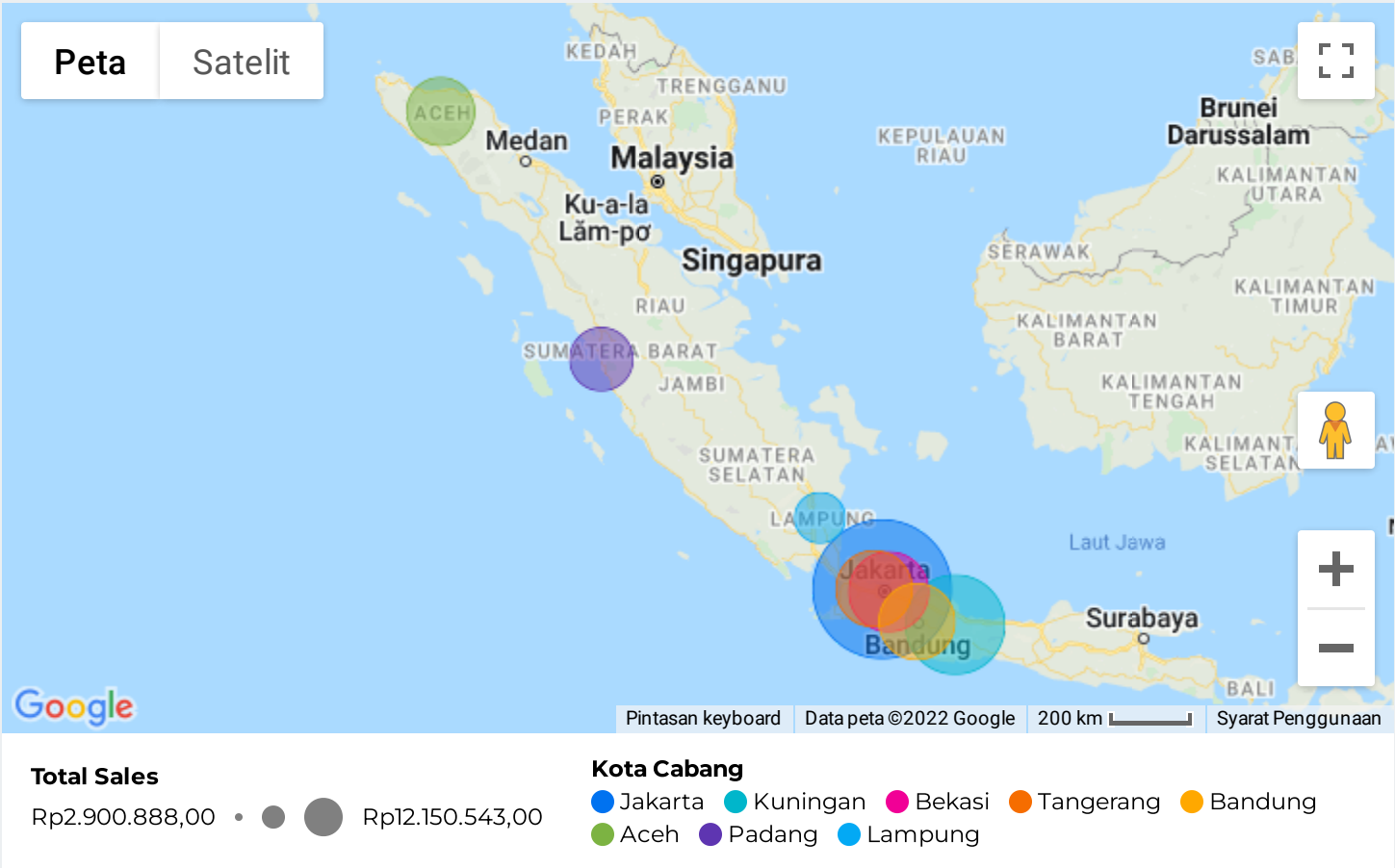


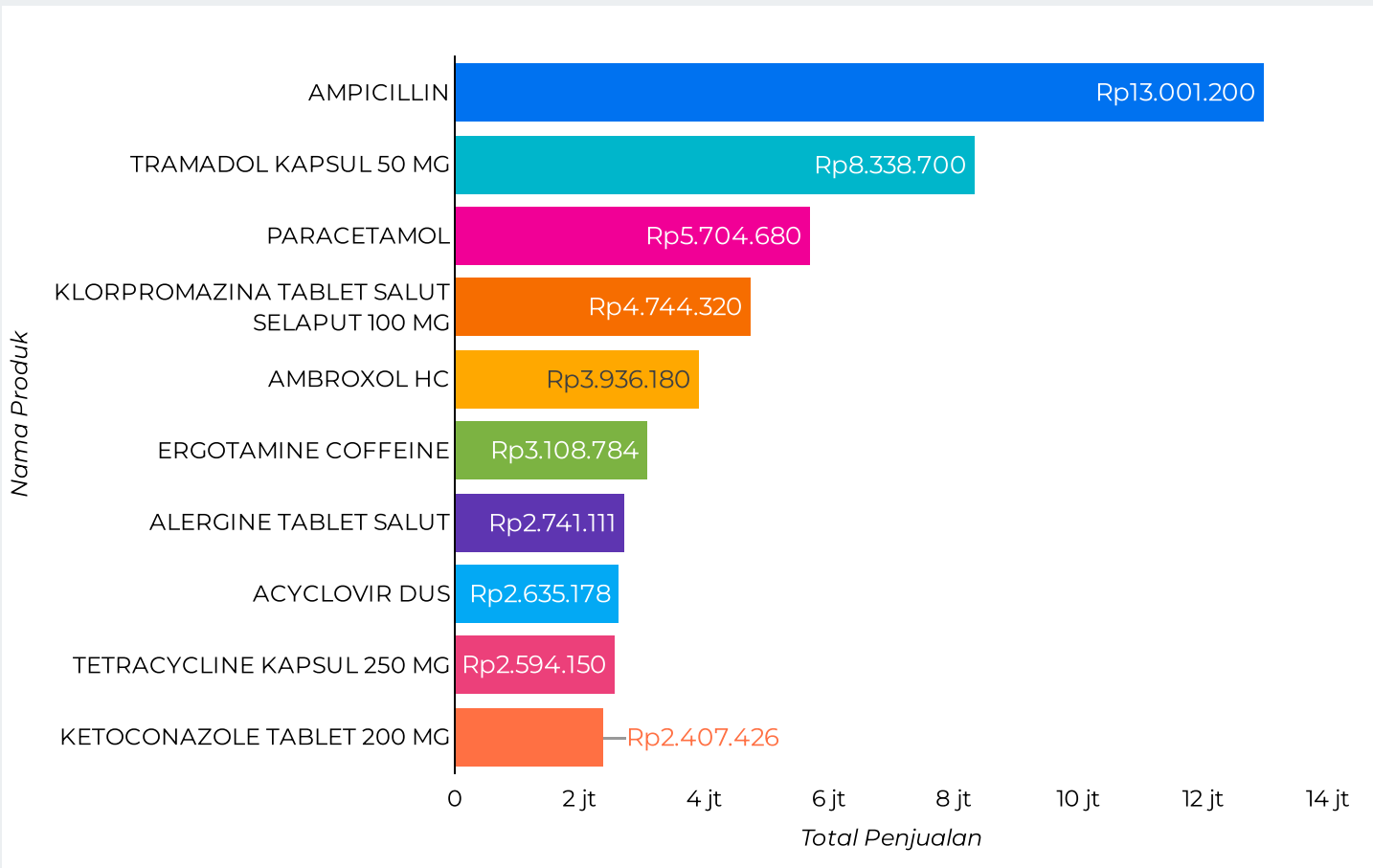
PRODUCT SALES & QUANTITY BY BRANCH CITY



Kota Cabang		Product Quantity ▾
1.	Jakarta	1.751
2.	Kuningan	1.574
3.	Bandung	1.267
4.	Aceh	1.151
5.	Tangerang	1.127
6.	Bekasi	1.062
7.	Padang	783
8.	Lampung	461
		1 - 8 / 8 < >

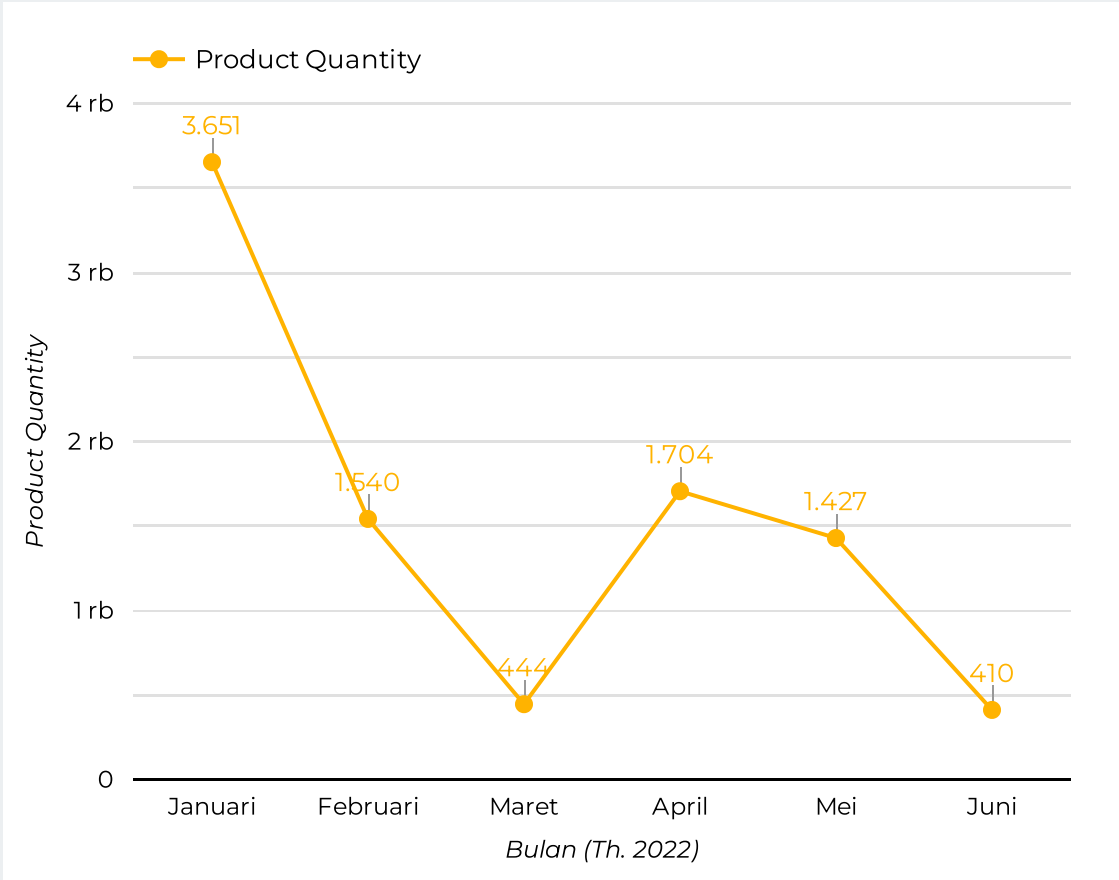
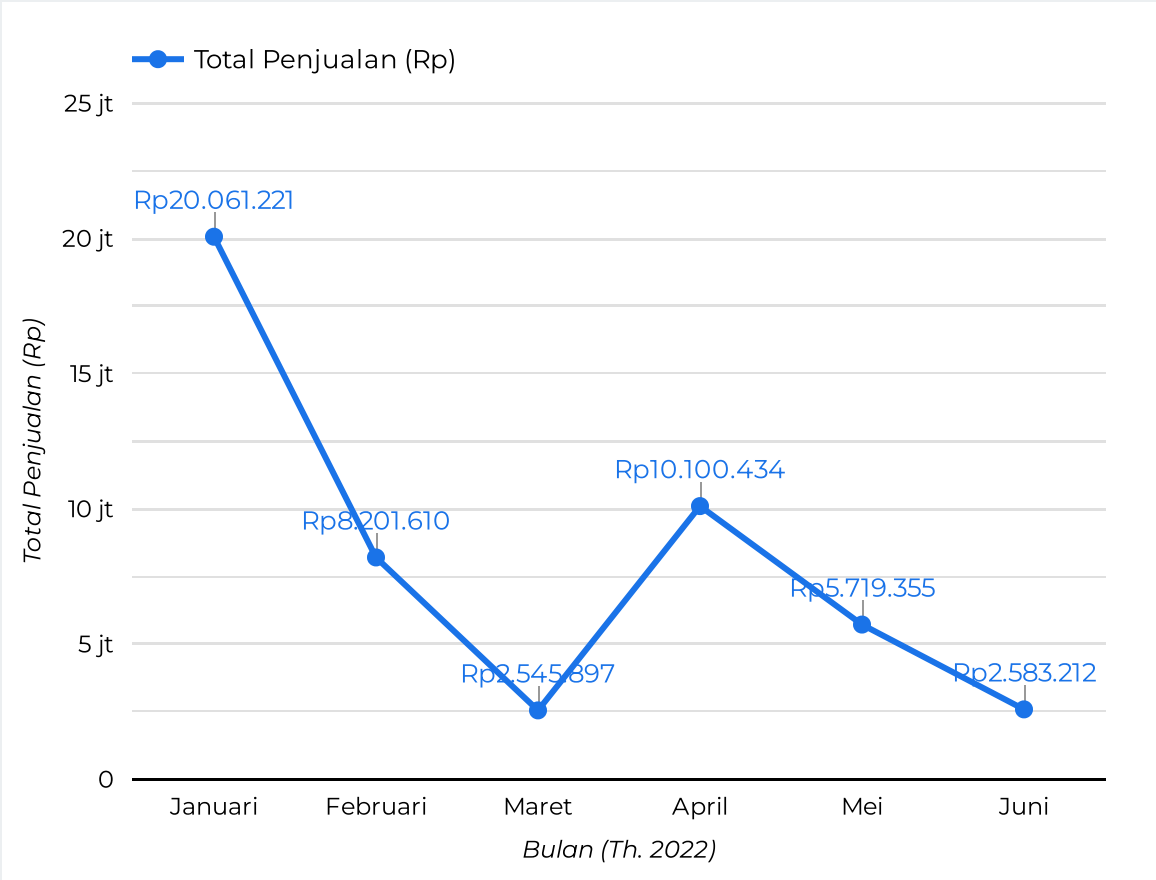


PRODUCT SALES & QUANTITY BY PRODUCT NAME



Nama Barang ▾		Product Quanti...
1.	TRAMADOL KAPSUL 50 MG	1.005
2.	TETRACYCLINE KAPSUL 250 MG	650
3.	PARACETAMOL	822
4.	KLORPROMAZINA TABLET SALUT ...	840
5.	KETOCONAZOLE TABLET 200 MG	854
6.	ERGOTAMINE COFFEINE	677
7.	AMPICILLIN	1.337
8.	AMBROXOL HC	681
9.	ALERGINE TABLET SALUT	1.025
10.	ACYCLOVIR DUS	1.285
		1 - 10 / 10 < >

PRODUCT SALES & QUANTITY TREND BY MONTH



TOTAL SALES AND QUANTITY BY CUSTOMER

	Customer ID ▴	Customer Name	Total Sales
1.	CUST55380	APOTEK TAPAK	Rp1.169
2.	CUST55381	APOTEK MAJA	Rp11.685
3.	CUST55382	KLINIK GM	Rp96.210
4.	CUST55383	APOTEK MERDEKA	Rp113.100
5.	CUST55384	KLINIK SAHABAT	Rp5.648
6.	CUST55385	APOTEK SINAR JAYA	Rp14.095
7.	CUST55386	APOTEK SAHABAT	Rp41.328
8.	CUST55387	APOTEK TAPAK	Rp3.991
9.	CUST55388	APOTEK MAJA	Rp132.940
10.	CUST55389	KLINIK GM	Rp27.760
11.	CUST55390	APOTEK MERDEKA	Rp2.338
12.	CUST55391	KLINIK SAHABAT	Rp39.729
13.	CUST55392	APOTEK SINAR JAYA	Rp117.590
			1 - 100 / 350 < >

TOP 10 CUSTOMERS BY TOTAL SALES

	Customer Name	Kota Cabang	Total Sales (Rp) ▾
1.	KLINIK GM	Jakarta	Rp12.150.543
2.	APOTEK MAJA	Kuningan	Rp8.018.172
3.	APOTEK SINAR JAYA	Bekasi	Rp5.984.503
4.	KLINIK SAHABAT	Tangerang	Rp5.603.793
5.	APOTEK MERDEKA	Bandung	Rp5.584.613
6.	APOTEK TAPAK	Aceh	Rp4.729.638
7.	APOTEK SAHABAT	Padang	Rp4.239.579
8.	KLINIK DR. ANDRI	Lampung	Rp2.900.888
			1 - 8 / 8 < >