



BANK LOAN DATA | SUMMARY

Summary

Overview

Details

Purpose

All

Grade

All

State

All

Total Loan Application

38.6K

MTD

4.3K

MOM

7%

Total Funded Amount

\$435.8M

MTD

\$54M

MOM

13.0%

Total Amount Received

\$473.1M

MTD

\$58M

MOM

15.8%

Average Interest Rate

12.05%

MTD

12.4%

MOM

3.5%

Average DTI

13.33%

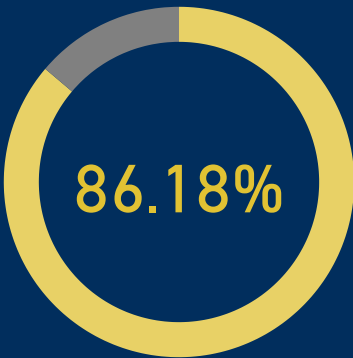
MTD

13.7%

MOM

2.7%

Good Loan Issued



Good Loan Applications

33.2K

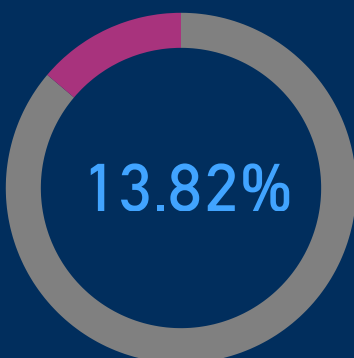
Good Loan Funded Amount

\$370.2M

Good Loan Received Amount

\$435.8M

Bad Loan Issued



Bad Loan Applications

5K

Bad Loan Funded Amount

\$65.5M

Bad Loan Received Amount

\$37.3M

LOAN STATUS

loan_status	Total Loan Application	Total Funded Amount	Total Amount Received	MTD Funded Amount	MTD Amount Received	AVG Interest Rate	AVG DTI
Current	1098	\$18,866,500	\$24,199,914	\$3,946,625.0	\$4,934,318	15.10%	14.72%
Charged Off	5333	\$65,532,225	\$37,284,763	\$8,732,775.0	\$5,324,211	13.88%	14.00%
Fully Paid	32145	\$351,358,350	\$411,586,256	\$41,302,025.0	\$47,815,851	11.64%	13.17%
Total	38576	\$435,757,075	\$473,070,933	\$53,981,425.0	\$58,074,380	12.05%	13.33%

BANK LOAN DATA | OVERVIEW



Total Loan Application

38.6K

MTD

4.3K

MOM

7%

Total Funded Amount

\$435.8M

MTD

\$54M

MOM

13.0%

Total Amount Received

\$473.1M

MTD

\$58M

MOM

15.8%

Average Interest Rate

12.05%

MTD

12.4%

MOM

3.5%

Average DTI

13.33%

MTD

13.7%

MOM

2.7%

Summary

Overview

Details

Select Measure

Total Loan Application

Good vs Bad

All

Grade

All

State

All

Total Loan Application by Month



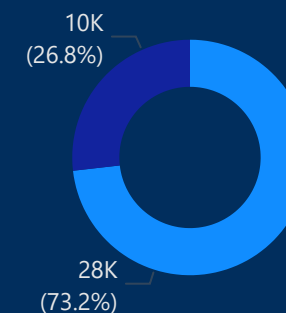
This visual type is being retired soon. Contact your...

Total Loan Application by state

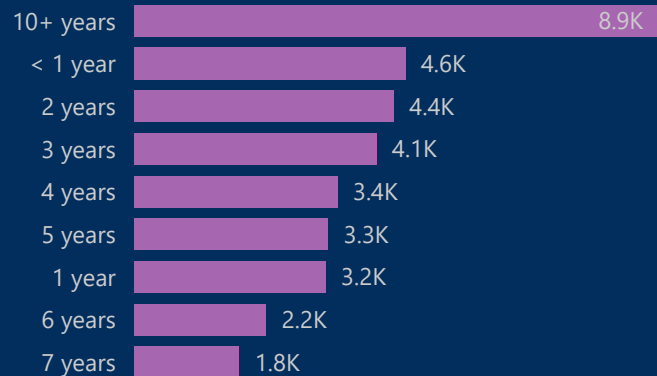


Total Loan Application by term

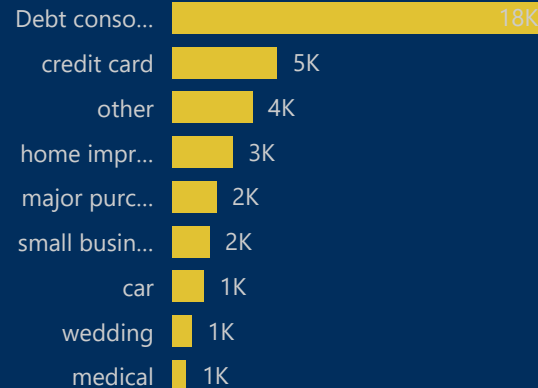
36 months 60 months



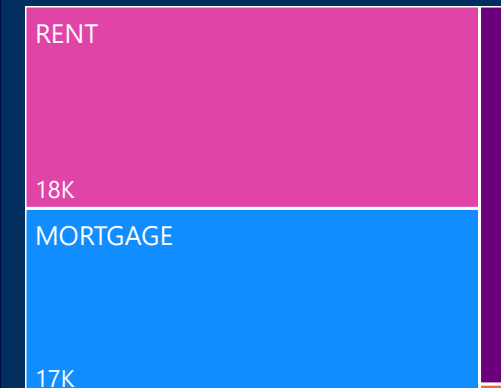
Total Loan Application By Employee Length



Total Loan Application By Purpose



Total Loan Applications By Home Ownership



BANK LOAN DATA | DETAILS



Total Loan Application

38.6K

MTD 4.3K
MOM 7%

Total Funded Amount

\$435.8M

MTD \$54M
MOM 13.0%

Total Amount Received

\$473.1M

MTD \$58M
MOM 15.8%

Average Interest Rate

12.05%

MTD 12.4%
MOM 3.5%

Average DTI

13.33%

MTD 13.7%
MOM 2.7%

Summary

Overview

Details

Good vs Bad

All

Grade

All

State

All

id	Purpose	Home Ownership	Grade	Issue Date	Funded Amount	Int Rate	Sum of installment	Amount Collected
54734	Debt consolidation	RENT	B	Monday, August 09, 2021	\$25,000	11.89%	\$829.1	\$29,330
55742	credit card	RENT	B	Saturday, May 08, 2021	\$7,000	10.71%	\$228.22	\$8,216
57245	Debt consolidation	OWN	C	Wednesday, March 10, 2021	\$1,200	13.11%	\$40.5	\$1,458
57416	Debt consolidation	RENT	C	Tuesday, November 09, 2021	\$10,800	13.57%	\$366.86	\$13,208
58915	Debt consolidation	RENT	B	Thursday, April 08, 2021	\$7,500	10.08%	\$162.34	\$5,844
59006	credit card	MORTGAGE	C	Thursday, September 09, 2021	\$3,000	14.26%	\$102.92	\$3,705
61390	credit card	MORTGAGE	A	Wednesday, February 10, 2021	\$4,000	7.88%	\$125.13	\$4,452
61419	Debt consolidation	RENT	D	Wednesday, February 10, 2021	\$5,600	14.96%	\$194.02	\$6,475
62102	Debt consolidation	RENT	B	Saturday, April 10, 2021	\$3,200	9.88%	\$103.08	\$3,414
65426	car	MORTGAGE	B	Monday, August 09, 2021	\$4,000	11.14%	\$131.22	\$2,755
65640	home improvement	MORTGAGE	C	Saturday, May 08, 2021	\$5,000	11.34%	\$87.19	\$3,154
66431	Debt consolidation	RENT	B	Tuesday, February 09, 2021	\$2,525	12.21%	\$84.12	\$3,028
66749	Debt consolidation	MORTGAGE	C	Wednesday, December 08, 2021	\$10,625	13.47%	\$360.43	\$12,975
66943	Debt consolidation	RENT	B	Tuesday, August 10, 2021	\$2,800	11.49%	\$61.57	\$3,144
66964	Debt consolidation	MORTGAGE	D	Tuesday, June 08, 2021	\$7,500	13.24%	\$253.58	\$9,129
67503	Debt consolidation	MORTGAGE	A	Saturday, October 09, 2021	\$10,000	8.59%	\$316.11	\$11,280
68163	small business	MORTGAGE	A	Wednesday, February 10, 2021	\$3,000	7.14%	\$92.82	\$3,342
68381	Debt consolidation	RENT	A	Monday, March 08, 2021	\$6,625	8.63%	\$209.54	\$7,542