

PIZZA SALES DISTRIBUTION REPORT

pizza_category

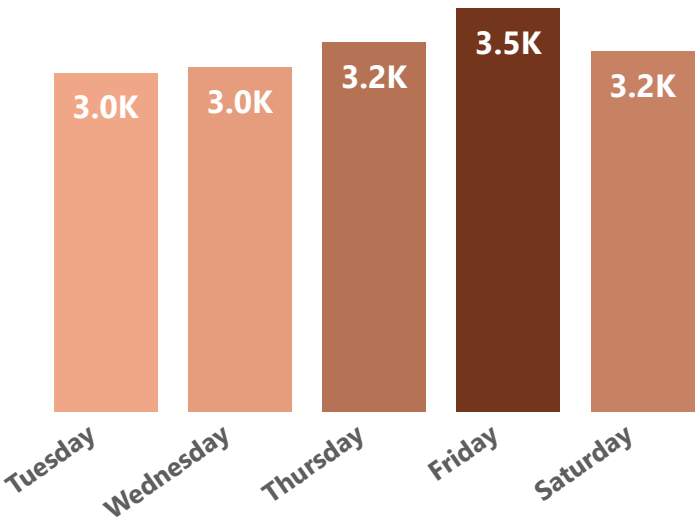
All

order_day

Multiple selec...

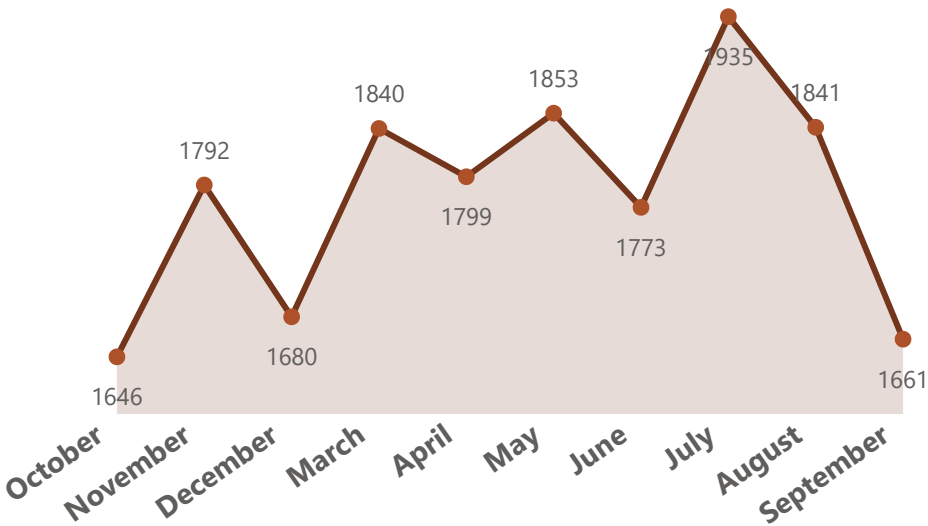
TOTAL ORDER PER DAY

TOTAL ORDERS



TOTAL ORDER PER MONTH

TOTAL ORDERS



TOTAL ORDERS

21K

AVG ORDER VALUE

38.31

AVG PIZZA PER ORDER

2.32

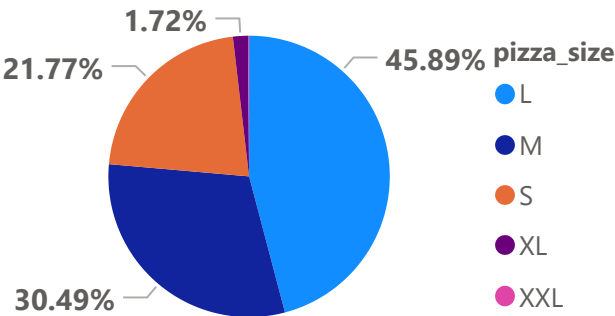
TOTAL PIZZA SOLD

50K

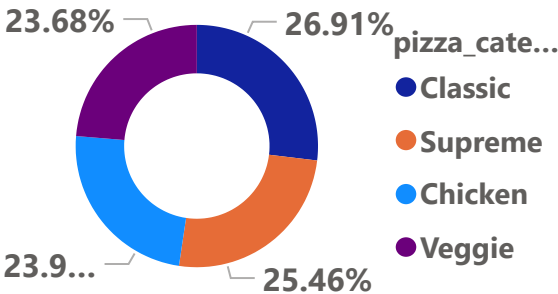
TOTAL REVENUE

817.86K

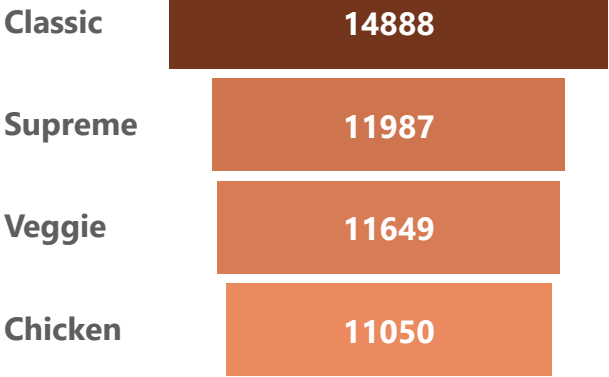
% OF SALES PER SIZE



% OF SALES PER CATEGORY



TOTAL PIZZA SOLD BY CATEGORY



HOME

BEST/WORST SELLERS

BUSIEST DAYS & TIMES

DAYS

Orders are **highest** on weekends (**Fridays** and **Saturdays**)

MONTHLY

There are maximum orders from the month of **July** to **January**

SALES PERFORMANCE

CATEGORY

Classic category contributes to maximum sales & total orders

SIZE

Large size pizza contributes to maximum sales

PIZZA SALES DISTRIBUTION REPORT

pizza_category

All

order_day

All

BEST/WORST SELLERS

HOME

BEST SELLERS

REVENUE

The Thai Chicken pizza contributes to the maximum revenue.

QUANTITY

The Classic Deluxe Pizza contributes to the maximum total quantities

TOTAL ORDERS

The Classic Deluxe Pizza contributes to the maximum total orders

WORST SELLERS

REVENUE

The Brie Carre Pizza contributes to the minimum revenue

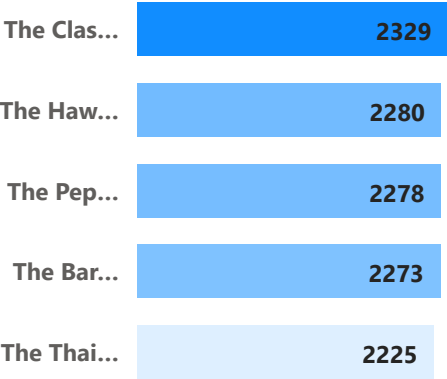
QUANTITY

The Brie Carre Pizza contributes to the minimum total quantities

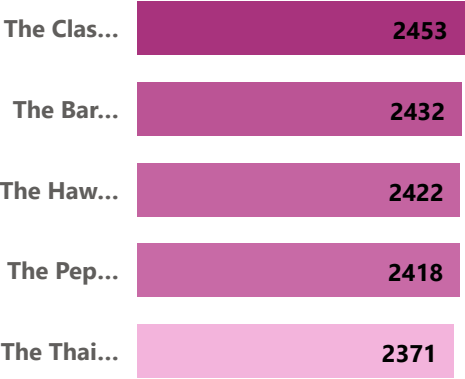
TOTAL ORDERS

The Brie Carre Pizza contributes to the minimum total orders

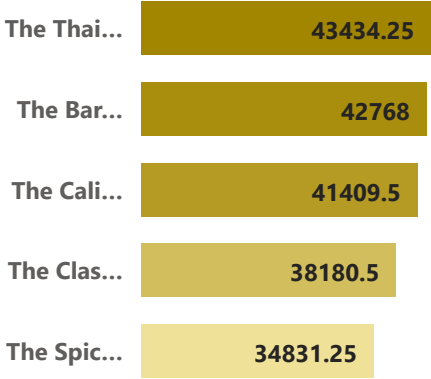
TOP 5 PIZZAS BY ORDERS



TOP 5 PIZZAS BY QUANTITY



TOP 5 PIZZAS BY REVENUE



TOTAL ORDERS

21K

AVG ORDER VALUE

38.31

AVG PIZZA PER ORDER

2.32

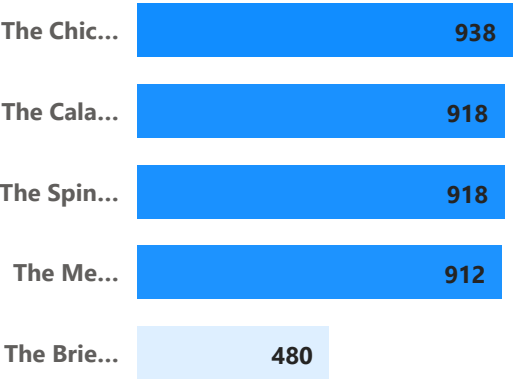
TOTAL PIZZA SOLD

50K

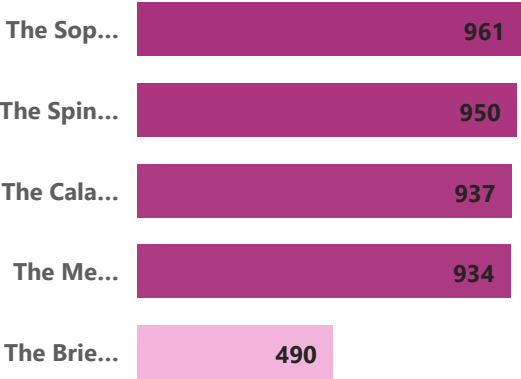
TOTAL REVENUE

817.86K

BOTTOM 5 PIZZAS BY ORDERS



BOTTOM 5 PIZZAS BY QUANTITY



BOTTOM 5 PIZZAS BY REVENUE

