

Template for Ipe Presentations

My Name



Showcase (use Ctrl+P to edit the title)

testtext Huge

testtext huge

testtext LARGE

testtext Large

testtext large

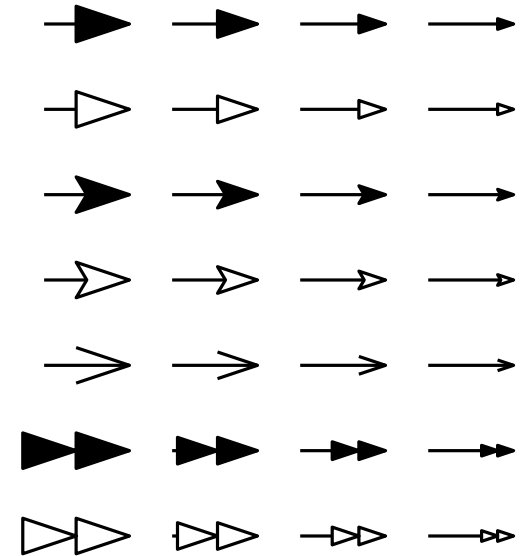


testtext normal

testtext small

testtext footnote

testtext tiny

testtext verytiny



- Item A
- Item B
 - Subitem 1
 - Subitem 2
- Item C
- Single item using `item` textstyle

Text in columns in different sizes

Text normal size and figure

Lorem ipsum dolor sit amet, Consectetur adipiscing elit, sed do eiusmod tempor incididunt ut labore et dolore magna aliqua. Eget nunc scelerisque viverra mauris in aliquam.

Use Ctrl+E to edit text. And note below an example of figure in the text!



$$\mathcal{H}(S) = \{x \in \mathbb{C}^N : |x| \in S\}$$

Text small size

Lorem ipsum dolor sit amet, Consectetur adipiscing elit, sed do eiusmod tempor incididunt ut labore et dolore magna aliqua. Eget nunc scelerisque viverra mauris in aliquam. Morbi non arcu risus quis varius quam quisque. Tellus molestie nunc non blandit massa enim nec. Vel turpis nunc eget lorem dolor sed.

Text footnote size

Colours

These colours may be used freely and cannot be claimed by faculties, subjects, or target audiences. Use colors at 100%, with exception to tables.

When working with photos and other visual material, we advise to use colours from the palette that are close to the colours in the visuals.



Text in columns in different sizes

Text normal size and figure

Lorem ipsum dolor sit amet,
Consectetur adipiscing elit. sed
eiusmod tempor incididunt
et dolore magna aliqua. Et
scelerisque viverra mauris

Use Ctrl+E to edit text. And note
below an example of figure in the text!



$$\mathcal{H}(S) = \{x \in \mathbb{C}^N : |x| \in S\}$$

Text small size

Lorem ipsum dolor sit amet, Consectetur
it, sed do eiusmod tempor
abore et dolore magna
nunc scelerisque viverra
am. Morbi non arcu risus
am quisque. Tellus molestie
nunc non blandit massa enim nec. Vel
turpis nunc eget lorem dolor sed.

Text footnote size

Colours

These colours may be used freely and cannot
be claimed by faculties, subjects, or target
audiences. Use colors at 100%, with exception
to tables.

When working with photos and other visual
material, we advise to use colours from the
palette that are close to the colours in the
visuals.

