

Login form

Login

Password

**Log in / Browse
anonymously**

no login?
[Register!](#)

Register form

First name

Last name

Second name

E-mail

Login


Password

☐ Staff user?

Register

or [log in](#)

Main form



The diagram illustrates the layout of a 'Main form'. It features a light blue header bar at the top. Below this, a dashed rectangular border contains two main components: a top input field and a large results area. The input field is a rounded rectangle with the text 'term name' and a plus sign icon. The results area is a larger rounded rectangle below the input field, containing the text 'results'.

term name +

results


Term view


←

Definition of "<Term name>":


<definition> - <author>, <year>

Add term view





Term name

Category 

Definition

Author name

Year