

Sample Report

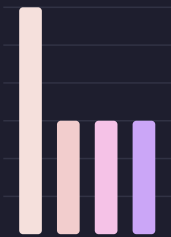
Introduction

This is a sample report generated using FPDF.
It demonstrates basic PDF generation.

Tickets

<div>PD-1234</div> <div>Prio 1 ticket</div> <div>In progress</div> <div>Prod Bug</div> <div><div>📅</div>01.01.2025</div> <div>High</div> <div>SP: 5</div>	<div>PD-5678</div> <div>Committed improvement</div> <div>Ready for QA</div> <div>Improvement</div> <div><div>📅</div>22.12.2025</div> <div>Medium</div> <div>SP: 8</div>
<div>PD-1245</div> <div>Nice to have feature</div> <div>In progress</div> <div>Feature</div> <div><div>📅</div>27.05.2025</div> <div>Medium</div> <div>SP: 3</div>	<div>PD-7623</div> <div>Maybe bug</div> <div>Ready for dev</div> <div>Bug</div> <div><div>📅</div>25.05.2025</div> <div>Low</div> <div>SP: N/A</div>
<div>PD-4888</div> <div>Ticket without priority</div> <div>Local testing</div> <div>Task</div> <div><div>📅</div>29.09.2025</div> <div>N/A</div> <div>SP: 5</div>	<div>PD-4216</div> <div>Flagged ticket</div> <div>On Hold</div> <div>Bug</div> <div><div>📅</div>28.07.2025</div> <div>N/A</div> <div>SP: 13</div> <div>🚩</div>

Statistics



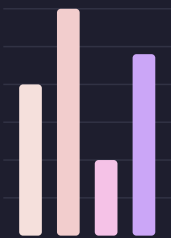
Story points by category

- Committed
- Nice to have
- Maybe
- None



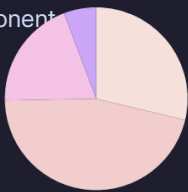
Story points by status

-



Story points by component

- Strategical
- Technical
- Client Request
- Platform Efficiency



Story points by priority

- 1
- 2
- 3
- None