

# HUMAN RESOURCE DASHBOARD

Total Number Of  
Employee

1470

Active Employee

1233

Attrition Count

237

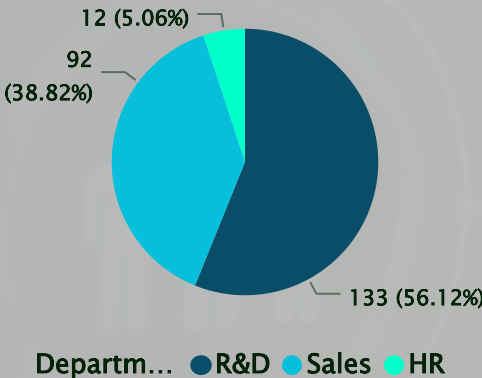
Attrition Rate

16.12%

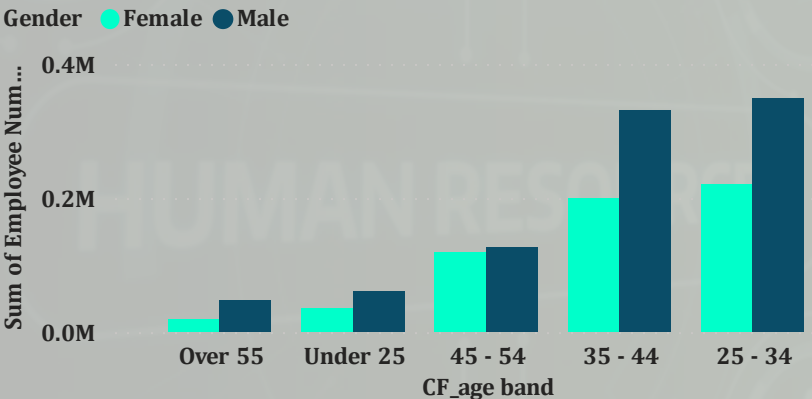
Active Employee

37

Sum of Attrition Count by Department



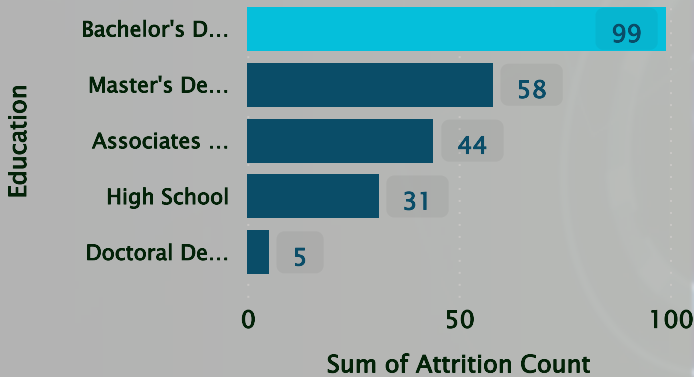
Number of Employee by Age Group and Gender



Job Satisfaction Rating

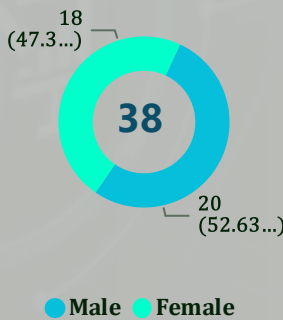
Job Role	1	2	3	4	Total
Healthcare Representative	26	19	43	43	131
Human Resources	10	16	13	13	52
Laboratory Technician	56	48	75	80	259
Manager	21	21	27	33	102
Manufacturing Director	26	32	49	38	145
Total	289	280	442	459	1470

Sum of Attrition Count by Education

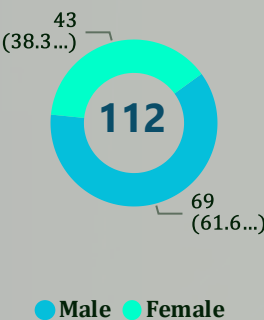


Attrition Count By Gender For Different Age Group

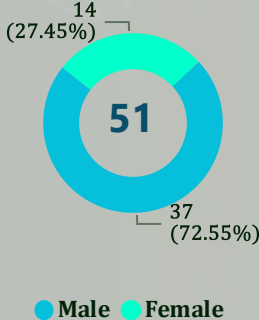
Under 25



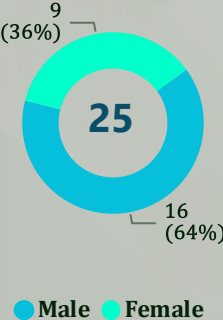
25-34



35-44



45-54



Over 55

