

2583

Total Operator

593

Aircraft Manufacturert

3347

Total Aircraft

4753

Total Accidents

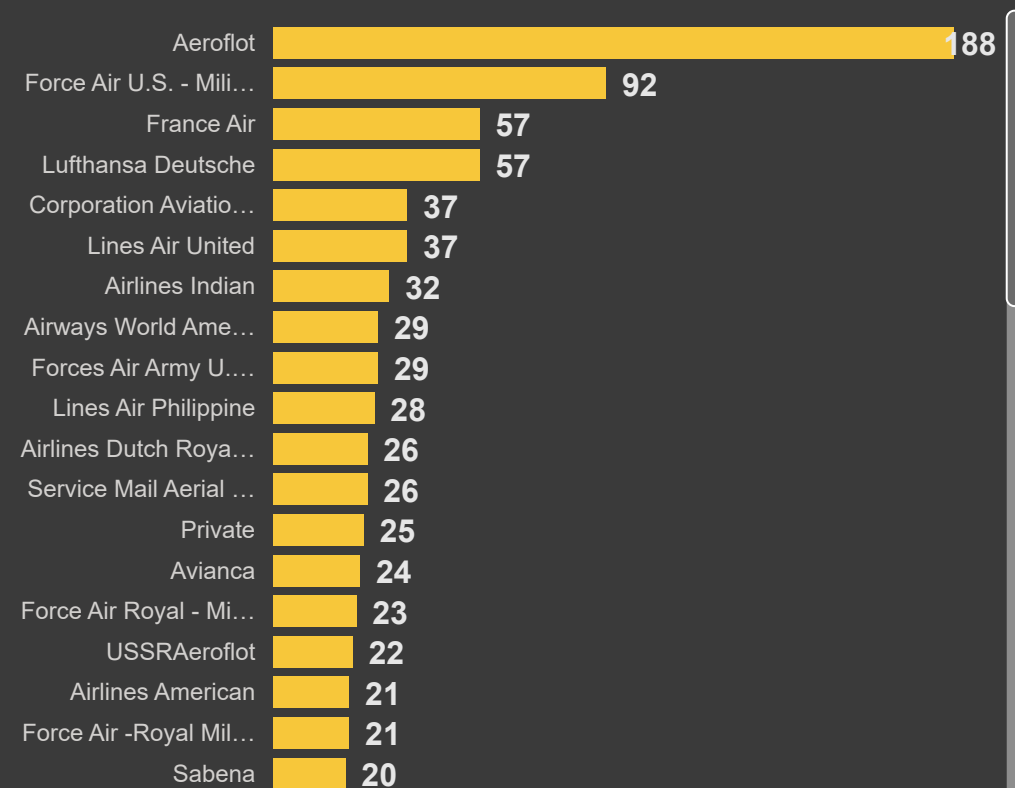
42K

Number of survivors

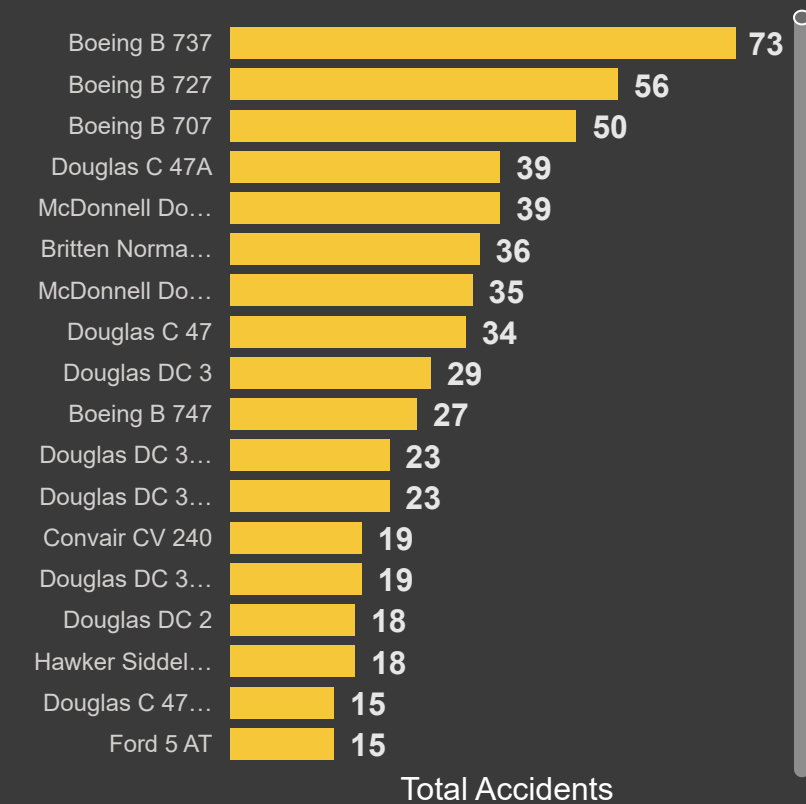
106K

Sum of Fatalities

The most affected operators by aviation accidents



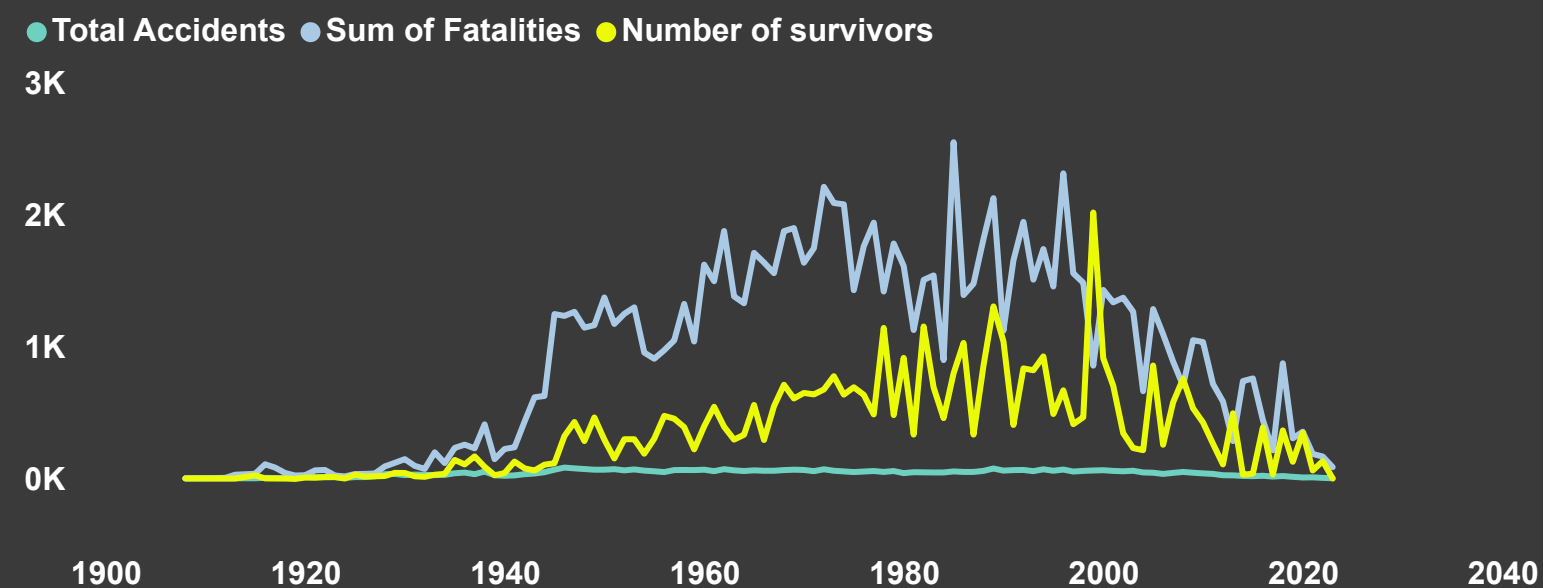
The most commonly used aircraft in accidents



Aviation Accidents by Country/Region

Country/Region	Total Accidents	Sum of Sum of Fatalities (air)	Number of survivors
Russia	249	8113	2281
Brazil	162	2898	1312
Colombia	146	2666	429
New	142	2183	1941
California	112	1576	1528
France	111	2063	564
Alaska	101	892	626
India	96	2345	988
South	92	2452	1148
Indonesia	88	2305	1135
China	82	1826	1290
Mexico	78	1146	399
England	77	984	692
Germany	76	907	365
Italy	76	1401	550
Philippines	69	1203	1306
Spain	53	1122	764
Peru	51	1378	425
Venezuela	51	1063	185
Australia	47	385	103
Total	4753	106254	41575

Total Accidents, Sum of Fatalities and Number of survivors by Year



Ground Casualties and Fatalities from Aviation Accidents

