

Credit Card Transaction Report

Week Number

All

Revenue

55M

Total Interest

7.8M

Amount

44.5M

Count

655.7K

Card_Category

Silver

740.41M

Blue

738.99M

Gold

738.42M

Platinum

729.88M

Income Level

Med

739.67M

Low

739.10M

High

738.20M

Quarter

Q4

796.6...

Q3

734.0...

Q2

715.3...

Q1

710.6...

Gender

F

739.07M

M

738.93M

Card_Category Sum of Revenue Sum of Total_Trans_Amt Sum of Interest_Earned

Blue 46139398 36957875.0 6495887.7

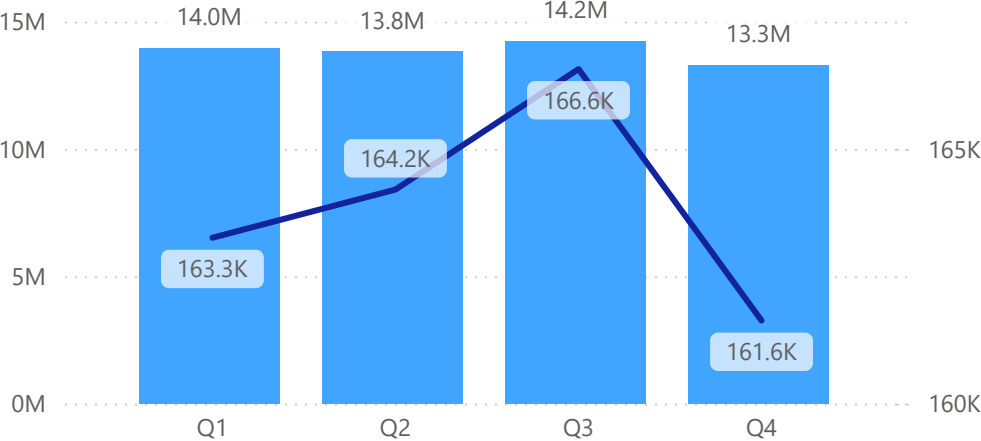
Silver 5586332 4586746.0 812081.3

Gold 2454072 2024078.0 373784.2

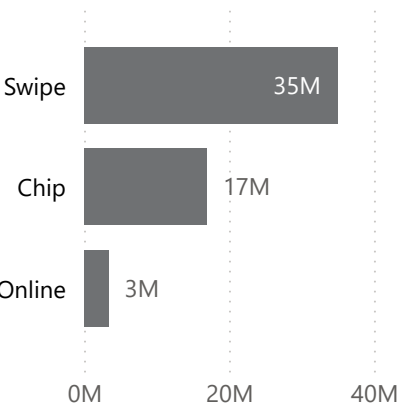
Platinum 1135608 953314.0 161629.0

Total 55315410 44522013.0 7843382.2

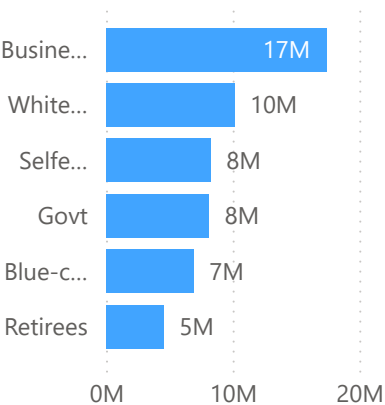
Revenue and transaction volume by QTR



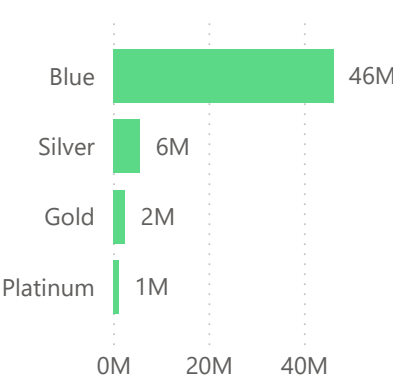
Use Chip



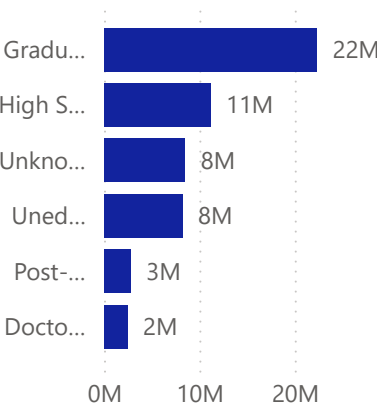
Customer Job



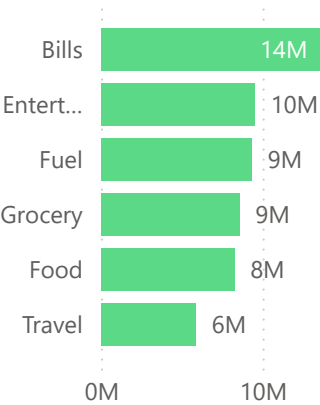
Sum of Revenue by Card_Category



Education Level



Expenditure



Credit Card Customer Report

Revenue

55M

Total Interest

7.8M

Income

576M

CSS

3.19

Use Chip

Swipe

739.89M

Online

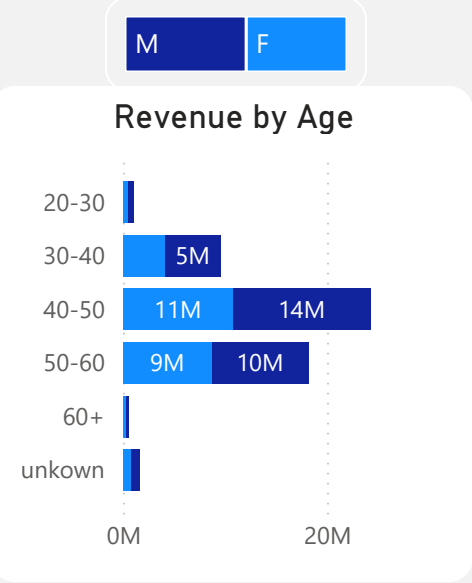
737.14M

Chip

736.88M

Week Number

All



Card Category

Silver

Blue

Gold

Platinum

Customer_Job	Sum of Revenue	Sum of Interest_Earned	Sum of Income
Blue-collar	6904279	952800.6	72262158
Businessman	17387832	2539390.3	186959919
Govt	8111701	1160016.4	88773989
Retirees	4535184	630359.2	48675030
Selfemployed	8261758	1119741.8	75313288
White-collar	10114656	1441073.9	103930055
Total	55315410	7843382.2	575914439

Client Num by Qtr

Q4

Q3

Q2

Q1

Income

Med

Low

High

