



Islamic University of Technology, Bangladesh (IUT)

Project CSE-4271

Title : *Mini OS*
Course : *CSE-4271*
Course Teacher : *Tanjila Alam Sathi, Lecturer, CSE*

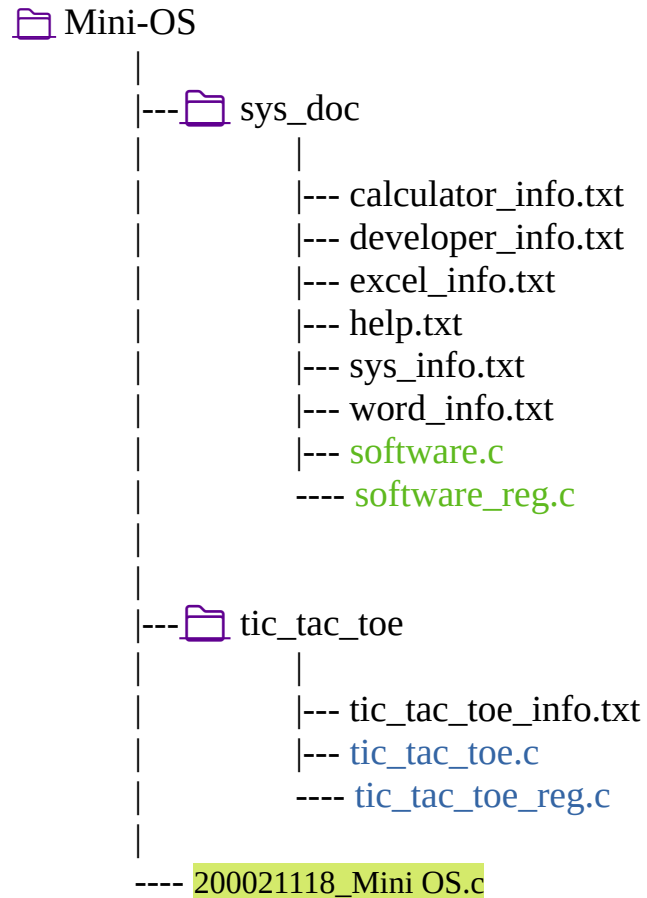
♦ **Submitted by**

Name : *Omar Faruk*
ID : *200021118*
Dept : *EEE*
Section : *A*
Session : *2020-2021*
Sub. Date : *28/04/2022*

Project link: [Github](#)

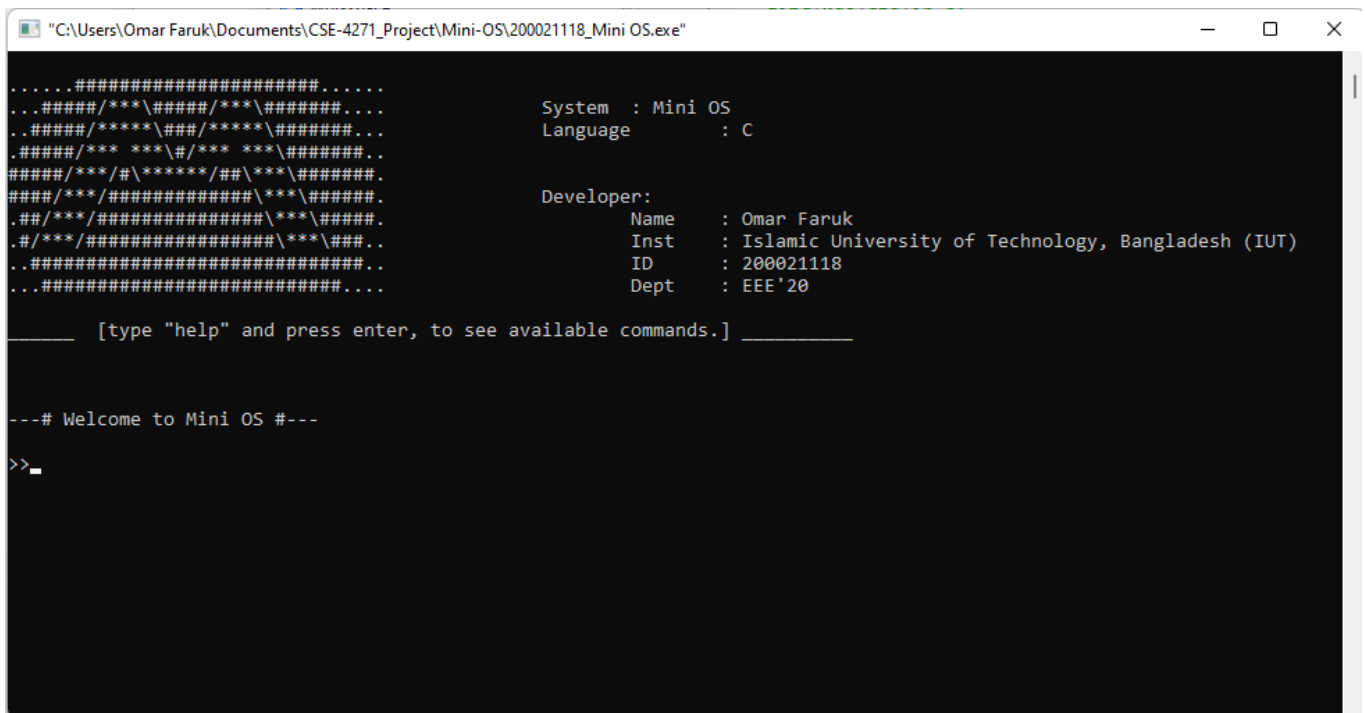
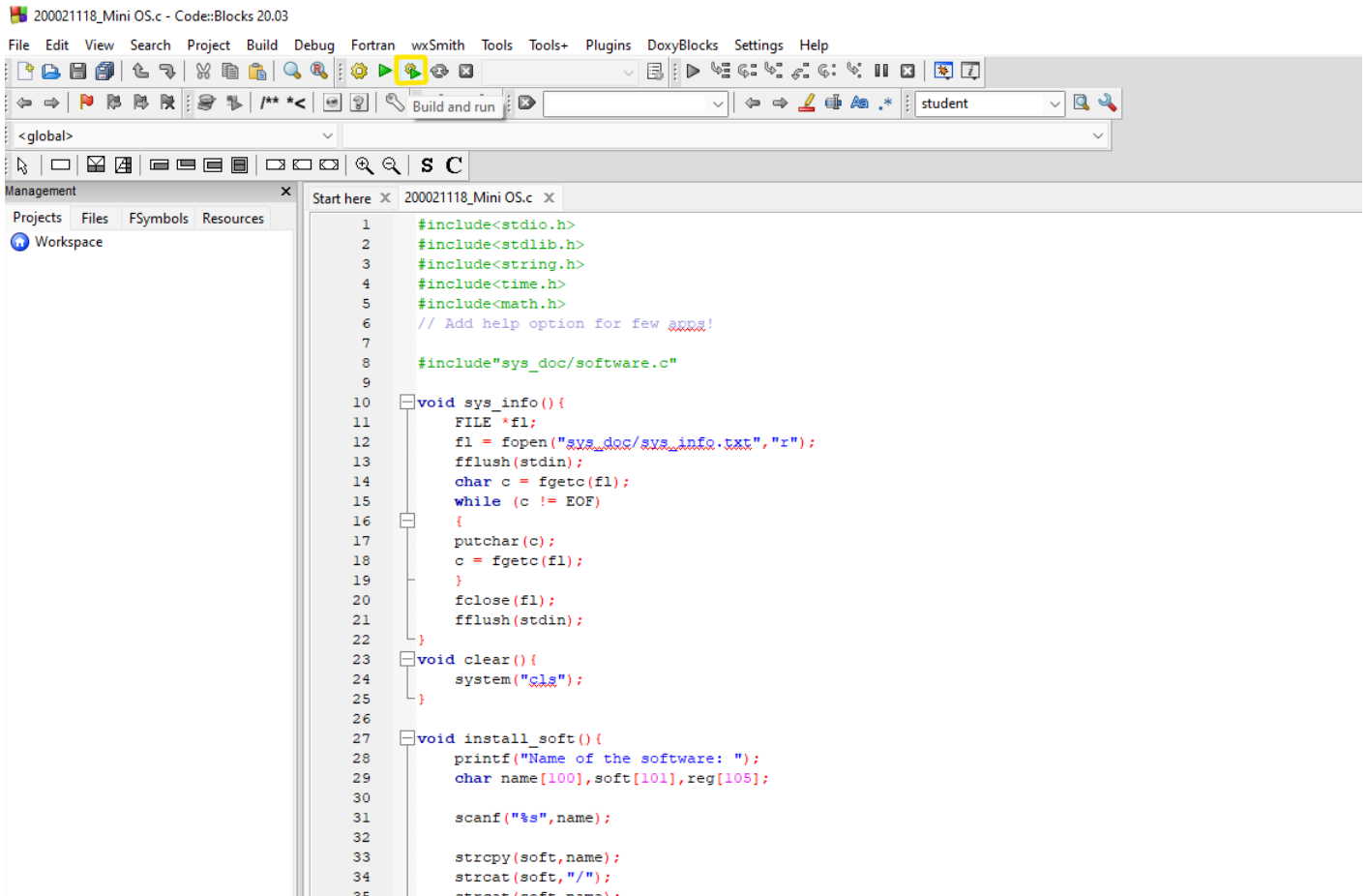
How to build & run

File structure :



Build & run:

- 1) open the file “200021118_Mini OS.c” using **Code::Blocks** software.
- 2) Then build and run the program.



About Mini OS

- Mini OS is program based on C , that simulates an operating system.
- It's interface is similar to *Terminal Based Linux Operating Systems*.
- This program takes string input as **commands**.
- Softwares for Mini OS is used as **user defined functions** , which are in **software.c** (sys_doc/software.c) file.
- Input **commands** are compared with predefined conditions . If the condition is fulfilled then it's corresponding **function** is called. These conditions are in **software_reg.c** (sys_doc/software_reg.c) file.
- “**software.c**” & “**software_reg.c**” files are **included** using **pre-processor of c programming**.
- **File management** has be used to write and read files. Various designs and datas has be taken from files. Some applications of **Mini OS** are based on **File management** (like **sysinfo , word , excel , install**) .
- **Tic Tac Toe** game is created using **2 dimensional array** and boolean **conditions** (**if , else if , else**) .
- **Loops** (**for , while , do while**) has been used in this project various times to repeat the program activity and to keep the program on until some kind of **ending command** comes.
- **Pointers** are also used in some places.

Commands

- ***help***
- ***sysinfo***
- ***clean/clear/cls***
- ***exit***
- ***calculator***
- ***time***
- ***word***
- ***excel***
- ***tic_tac_toe***
- ***install***

● help

*This command will show available commands.

1) Type "help" then press enter.

```
"C:\Users\Omar Faruk\Documents\CSE-4271_Project\Mini-OS\200021118_Mini OS.exe"

.....#####.....
...###/***\####/***\#####...
.####/****\###/****\#####...
.###/*** ***/#/** ***/#####..
####/**/#\*****/##\***\#####.
####/**/#\*****/##\***\#####.
##/****/#####\***\#####.
./***/#####\***\#####.
.#####\***\#####.
...#####.....

System : Mini OS
Language : C

Developer:
Name : Omar Faruk
Inst : Islamic University of Technology, Bangladesh (IUT)
ID : 200021118
Dept : EEE'20

_____ [type "help" and press enter, to see available commands.] _____

---# Welcome to Mini OS #---

>>help
Command: help

This is your help.

help                ---to see available commands.
sysinfo             ---to see the system information.
clean/clear/cls     ---to clean the texts in the terminal
exit                ---to shut down the program.
calculator           ---to open calculator software.
time                ---to see date & time.
word                 ---to open word software. (a text writting software)
excel               ---similer to word software.
tic_tac_toe         ---to open Tic Tac Toe game. (a two player board game)
install             ---install new software.
                    [don't use until you know what to do. It will not work for pre-build program.
                    It will need to be re-build to use the changes.]

Developer:
Name : Omar Faruk
Inst : Islamic University of Technology, Bangladesh (IUT)
ID : 200021118
Dept : EEE'20

>>
```

● sysinfo

*This command will show few information about Mini OS.

1) type “sysinfo” then press enter.

```
"C:\Users\Omar Faruk\Documents\CSE-4271_Project\Mini-OS\200021118_Mini OS.exe"
exit                      ---to shut down the program.
calculator                ---to open calculator software.
time                     ---to see date & time.
word                      ---to open word software. (a text writting software)
excel                    ---similar to word software.
tic_tac_toe              ---to open Tic Tac Toe game. (a two player board game)
install                  ---install new software.
                        [don't use until you know what to do. It will not work for pre-build pro
gram. It will need to be re-build to use the changes.]

Developer:
  Name      : Omar Faruk                      ID       : 200021118
  Inst      : Islamic University of Technology, Bangladesh (IUT)  Dept      : EEE'20

>>sysinfo
Command: sysinfo

.....#####.....
...####/***\####/***\#####...
..####/****\###/****\#####...
.####/*** ***/### ***/#####..
####/****/##\****/##\****\#####.
###/****/#####\***\#####.
.##/****/#####\***\#####.
./****/#####\***\###..
..#####
...#####

System : Mini OS
Language : C

Developer:
  Name      : Omar Faruk
  Inst      : Islamic University of Technology, Bangladesh (IUT)
  ID        : 200021118
  Dept      : EEE'20

_____ [type "help" and press enter, to see available commands.] _____

>>
```

● clean/clear/cls

*This command will clear the terminal.

```
"C:\Users\Omar Faruk\Documents\CSE-4271_Project\Mini-OS\200021118_Mini OS.exe"

tic_tac_toe          ---to open Tic Tac Toe game. (a two player board game)

install              ---install new software.
                    [don't use until you know what to do. It will not work for pre-build pro
gram. It will need to be re-build to use the changes.]

Developer:
  Name      : Omar Faruk                      ID       : 200021118
  Inst      : Islamic University of Technology, Bangladesh (IUT)  Dept      : EEE'20

>>sysinfo
Command: sysinfo

.....#####.....
..#####/***\#####/***\#####...
..#####/*****\###/*****\#####...
.#####/*** ***/\### ***/\#####...
#####/***\#/\*****/\###\****\#####.
####*/***\#####/****\#####.
.##/***\#####/****\#####.
.##/***\#####/****\#####.
.##/***\#####/****\#####.
.#####/*****\###/*****\#####.
.....#####.....

System : Mini OS
Language : C

Developer:
  Name      : Omar Faruk
  Inst      : Islamic University of Technology, Bangladesh (IUT)
  ID        : 200021118
  Dept      : EEE'20

_____ [type "help" and press enter, to see available commands.] _____

>>clear_
```

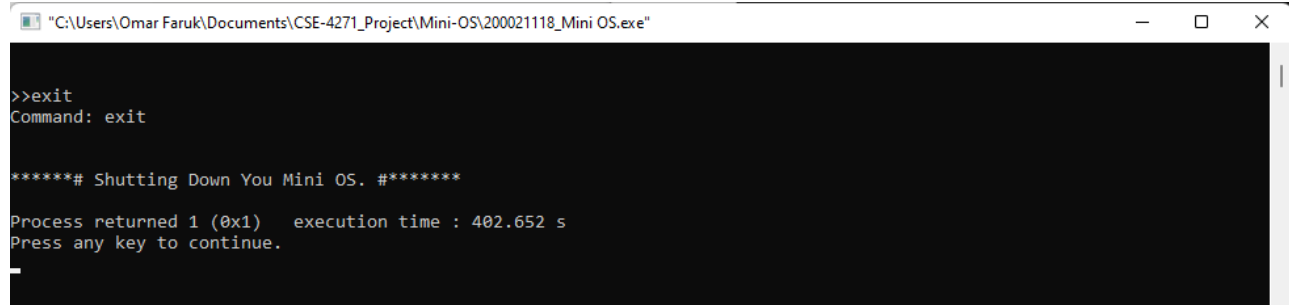
*after the command

```
"C:\Users\Omar Faruk\Documents\CSE-4271_Project\Mini-OS\200021118_Mini OS.exe"

>>
```


- **exit**

*This command will *shut down* the *Mini OS*.



```
"C:\Users\Omar Faruk\Documents\CSE-4271_Project\Mini-OS\200021118_Mini OS.exe"

>>exit
Command: exit

*****# Shutting Down You Mini OS. #*****

Process returned 1 (0x1)   execution time : 402.652 s
Press any key to continue.
```

- **calculator**

*This command will open the *Calculator software*.

1) type “calculator” then press enter.



```
"C:\Users\Omar Faruk\Documents\CSE-4271_Project\Mini-OS\200021118_Mini OS.exe"

.....#####.....
...####/***\####/***\#####...
..####/****\###/****\#####...
.####/*** ***/### ***/#####..
####/****/###\****\#####.
####/****/#####\***\#####.
.##/****/#####\***\#####.
./****/#####\***\###..
..#####\#####.
...#####.
.....

System : Mini OS
Language : C

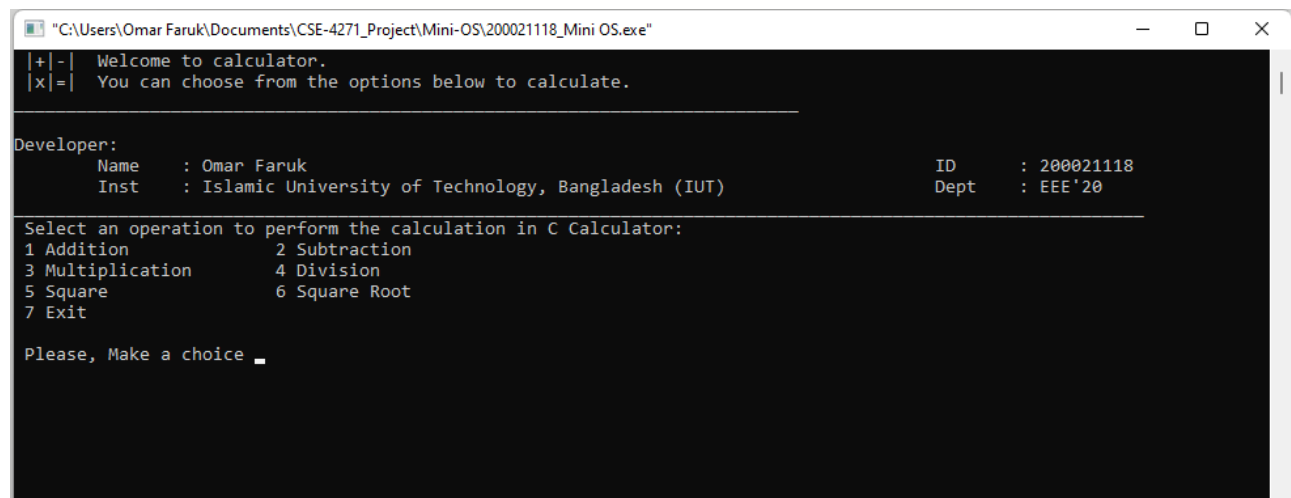
Developer:
Name : Omar Faruk
Inst : Islamic University of Technology, Bangladesh (IUT)
ID : 200021118
Dept : EEE'20

_____ [type "help" and press enter, to see available commands.] _____

---# Welcome to Mini OS #---

>>calculator
```

*After command



```
"C:\Users\Omar Faruk\Documents\CSE-4271_Project\Mini-OS\200021118_Mini OS.exe"

|+|-| Welcome to calculator.
|x|=| You can choose from the options below to calculate.

Developer:
Name : Omar Faruk
Inst : Islamic University of Technology, Bangladesh (IUT)
ID : 200021118
Dept : EEE'20

Select an operation to perform the calculation in C Calculator:
1 Addition          2 Subtraction
3 Multiplication    4 Division
5 Square           6 Square Root
7 Exit

Please, Make a choice _
```

- **time**

***This command will show date & time.**

```
---# Welcome to Mini OS #---  
  
>>time  
Command: time  
Time is- 19:42:54  
Date is- 28/04/2022  
  
>>_
```

- word

*This command will open the **word** software. This is a text writing software. Any text file (*like *.txt , *.c , *.cpp , *.html , etc.*) can be written with this.

```

C:\Users\Omar Faruk\Documents\CSE-4271_Project\Mini-OS\200021118_Mini OS.exe
.....#####.....
...####/***\#####/***\#####...
#####/****\###/****\#####...
####*/*** ***/\*** ***/#####..
#####/**/#\*****/##\***\#####.
###/****/#####\****\#####.
.##/****/#####\****\#####.
./****/#####\****\#####.
..#####.
...#####.

System : Mini OS
Language : C

Developer:
Name : Omar Faruk
Inst : Islamic University of Technology, Bangladesh (IUT)
ID : 200021118
Dept : EEE'20

_____ [type "help" and press enter, to see available commands.] _____

---# Welcome to Mini OS #---

>>time
Command: time
Time is- 19:42:54
Date is- 28/04/2022

>>word_

C:\Users\Omar Faruk\Documents\CSE-4271_Project\Mini-OS\200021118_Mini OS.exe

|\\#####| Welcome to Word.
|#\\//|#| This software can be used to write notes, documents, applications, codes ect.
|##/\\##| * [ USE "Ctrl + Z" and press enter to end the file. ] *

Developer:
Name : Omar Faruk ID : 200021118
Inst : Islamic University of Technology, Bangladesh (IUT) Dept : EEE'20

1) Create a new file. 2) Open a file.
3) Edit a file. 4)Exit.

Please, make a choice: _

```

- excel

***similar to word software.**

● tic_tac_toe

*This command will open *Tic Tac Toe* game installed into *Mini OS*.

```
"C:\Users\Omar Faruk\Documents\CSE-4271_Project\Mini-OS\200021118_Mini OS.exe"

Word is closed.

>>tic_tac_toe_
```

```
Select "C:\Users\Omar Faruk\Documents\CSE-4271_Project\Mini-OS\200021118_Mini OS.exe"

|X X O|      Game : Tic Tac Toe
|O X O|      Player : 2
|O O X|      [X & O]

Developer:
  Name      : Omar Faruk                      ID       : 200021118
  Inst      : Islamic University of Technology, Bangladesh (IUT)  Dept      : EEE'20

Want to start the game : (1/0) :_
```

```
"C:\Users\Omar Faruk\Documents\CSE-4271_Project\Mini-OS\200021118_Mini OS.exe"

|X X O|      Game : Tic Tac Toe
|O X O|      Player : 2
|O O X|      [X & O]

Developer:
  Name      : Omar Faruk                      ID       : 200021118
  Inst      : Islamic University of Technology, Bangladesh (IUT)  Dept      : EEE'20

(1) | | | |
-----
(2) | | | |
-----
(3) | | | |
-----
    (1) (2) (3)

Player :X input your coordinates (row column): 1 1_
```

```
"C:\Users\Omar Faruk\Documents\CSE-4271_Project\Mini-OS\200021118_Mini OS.exe"

|X X O|      Game : Tic Tac Toe
|O X O|      Player : 2
|O O X|      [X & O]

Developer:
  Name      : Omar Faruk                      ID       : 200021118
  Inst      : Islamic University of Technology, Bangladesh (IUT)  Dept      : EEE'20

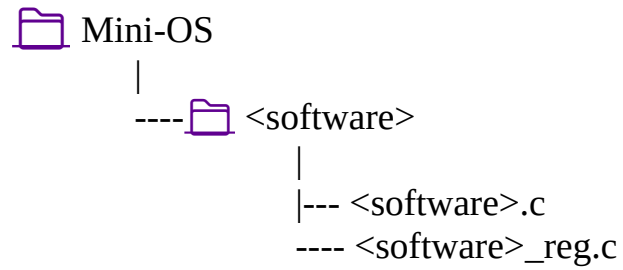
(1) | X | O | |
-----
(2) |   | X | |
-----
(3) |   | O | X |
-----
    (1) (2) (3)

Congratulation! Player :X has win the game.

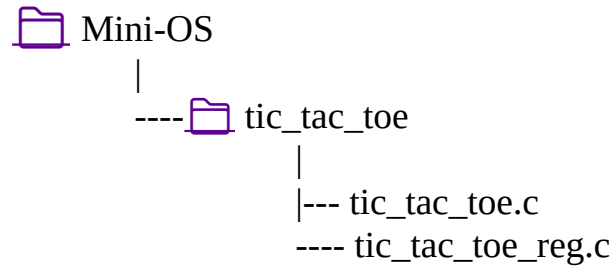
Want to play a new game : (1/0) :
```

● install

*file structure



*Example for *Tic Tac Toe* game.



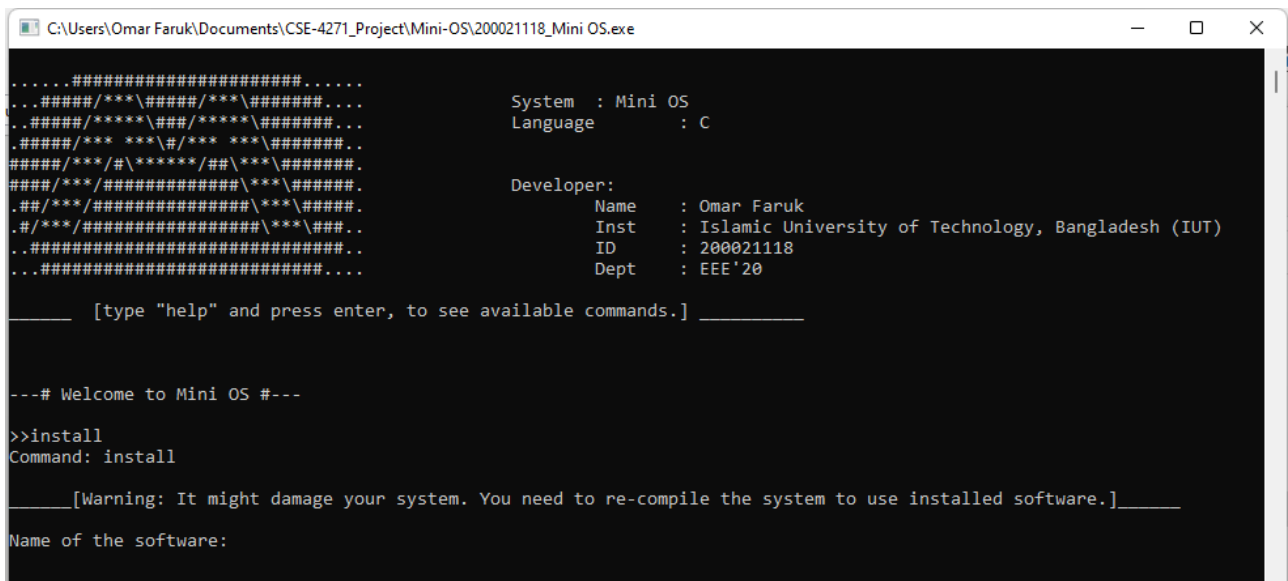
*Structure of *<software>.c* file

```
|  
| void <software>(){  
|  
|     ----main code ----  
|     -----  
| }  
|
```

* Structure of *<software>_reg.c* file

```
|  
|     else if(!strcmp(com,"<software>")){  
|         <software>();  
|     }  
|
```

1) To install a new software type “install” and then press enter.



```
C:\Users\Omar Faruk\Documents\CSE-4271_Project\Mini-OS\200021118_Mini OS.exe

.....#####.....
...####/***\#####/***\#####...
..####/****\###/****\#####..
.###/*** ***/#/*** ***/#####..
####/***/#\*****/##\***\#####.
####/****\#####/****\#####.
.##/****\#####/****\#####.
.#/****\#####/****\#####.
..####/#####\***\###..
...#####.....
.....#####.....

System : Mini OS
Language : C

Developer:
Name : Omar Faruk
Inst : Islamic University of Technology, Bangladesh (IUT)
ID : 200021118
Dept : EEE'20

_____ [type "help" and press enter, to see available commands.] _____

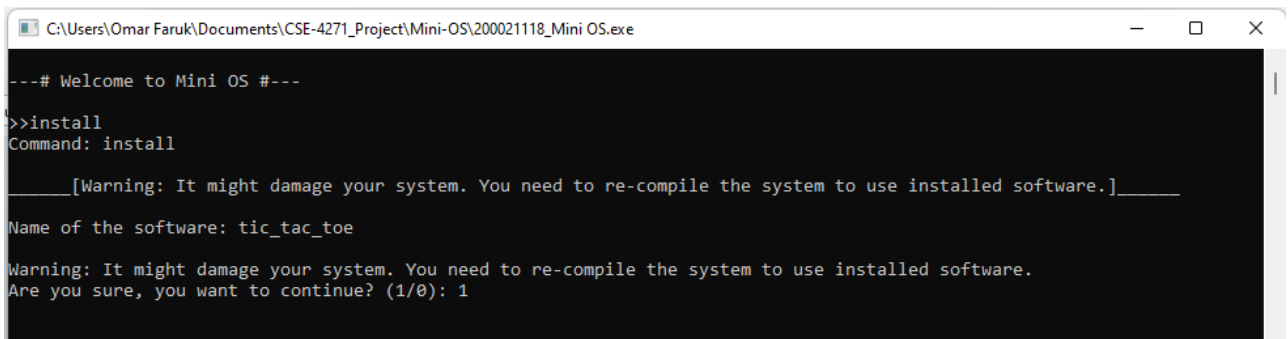
---# Welcome to Mini OS #---

>>install
Command: install

_____ [Warning: It might damage your system. You need to re-compile the system to use installed software.] _____

Name of the software:
```

2) type the name of the software (*like: “tic_tac_toe”*) and press enter.



```
C:\Users\Omar Faruk\Documents\CSE-4271_Project\Mini-OS\200021118_Mini OS.exe

---# Welcome to Mini OS #---

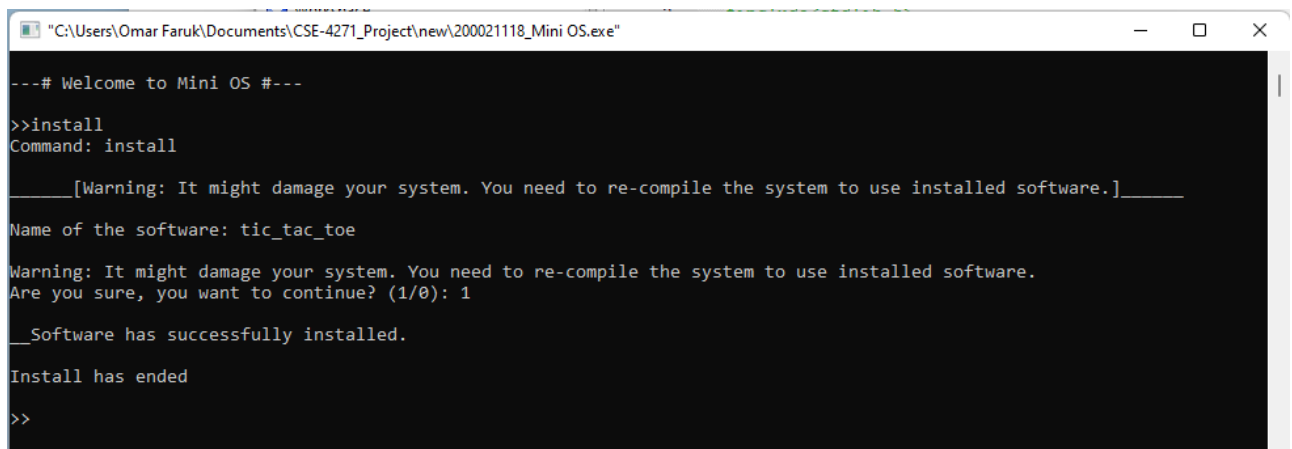
>>install
Command: install

_____ [Warning: It might damage your system. You need to re-compile the system to use installed software.] _____

Name of the software: tic_tac_toe

Warning: It might damage your system. You need to re-compile the system to use installed software.
Are you sure, you want to continue? (1/0): 1
```

3) If you are sure every thing is ok the type “1” and press enter.



```
"C:\Users\Omar Faruk\Documents\CSE-4271_Project\new\200021118_Mini OS.exe"

---# Welcome to Mini OS #---

>>install
Command: install

_____ [Warning: It might damage your system. You need to re-compile the system to use installed software.] _____

Name of the software: tic_tac_toe

Warning: It might damage your system. You need to re-compile the system to use installed software.
Are you sure, you want to continue? (1/0): 1

__Software has successfully installed.

Install has ended

>>
```

4) After Installation is finished. The system needs to be again **Build & run**.
It needs to **compile and run** again, to access the new changes.