

Croma Retail Sales

Total Sales

769M



Total Quantity

19K



Transactions

4K



Average

40K



Mobile Model

All

Payment Method

All

Brand

All

Day Name

All

January

February

March

April

May

June

July

August

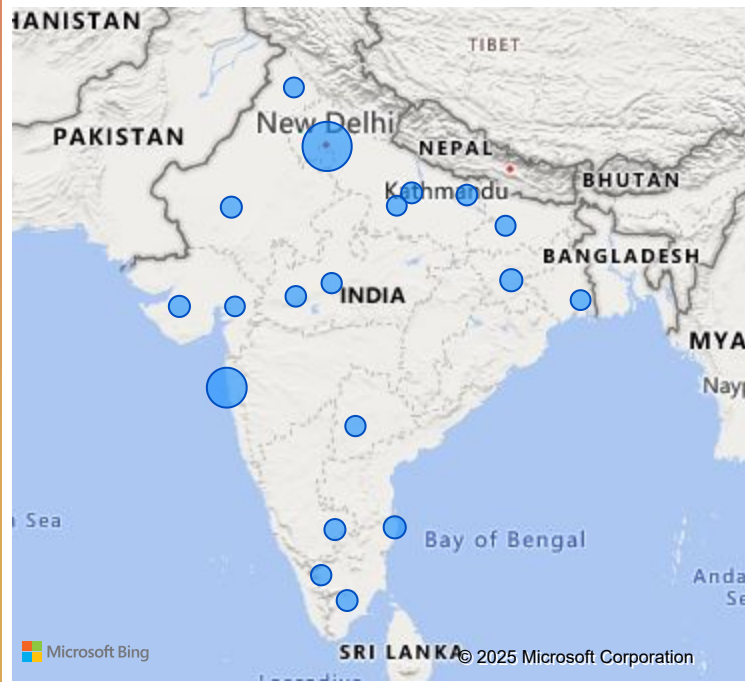
September

October

November

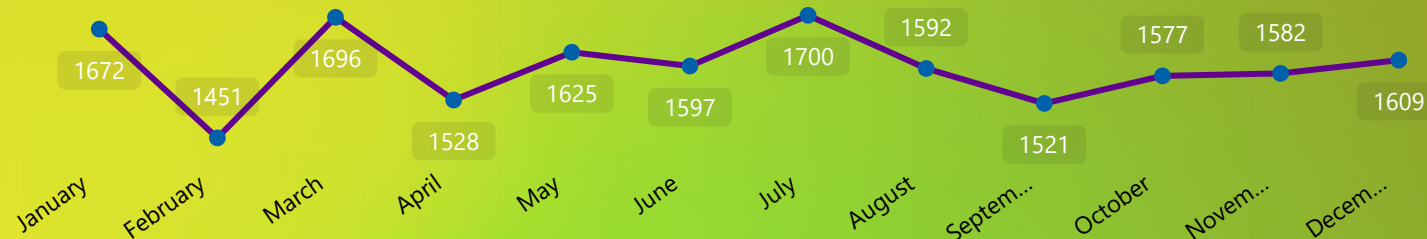
December

Total Sales by City

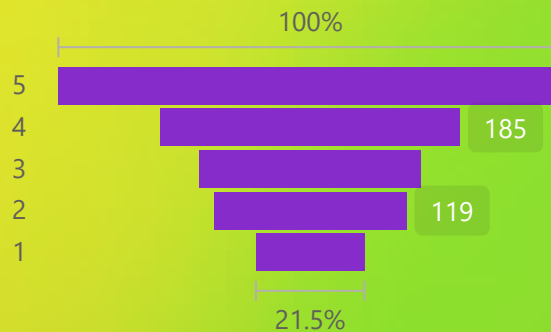


Brand	Total Sales	Total Quantity	Transactions
Xiaomi	143753337	3664	743
Vivo	150078428	3801	766
OnePlus	153719439	3830	768
Samsung	160038055	3923	775
Apple	161615730	3932	783
Total	769204988	19150	3835

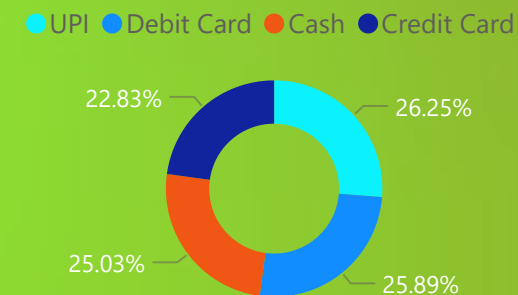
Total Quantity by Month




Customer Ratings



Transactions by Payment Method



Total Sales by Mobile Model



Total Sales by Day Name

