


## Build visuals with your data

Select or drag fields from the **Data** pane onto the report canvas.





# PIZZA SALES DASHBOARD

JAN-2015 TO DEC-2015



order\_date

01-01-2015

31-12-2015



Total Revenue

817.86K

Total Pizza Sold

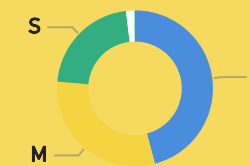
49574

Total Order Placed

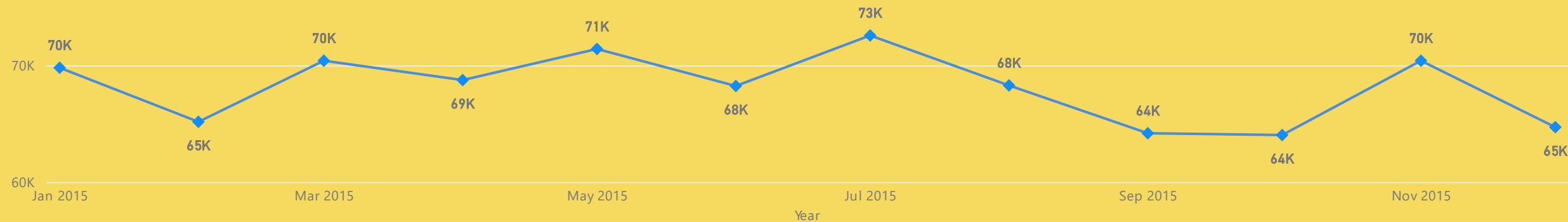
21350

Sum of total\_price by pizza\_size

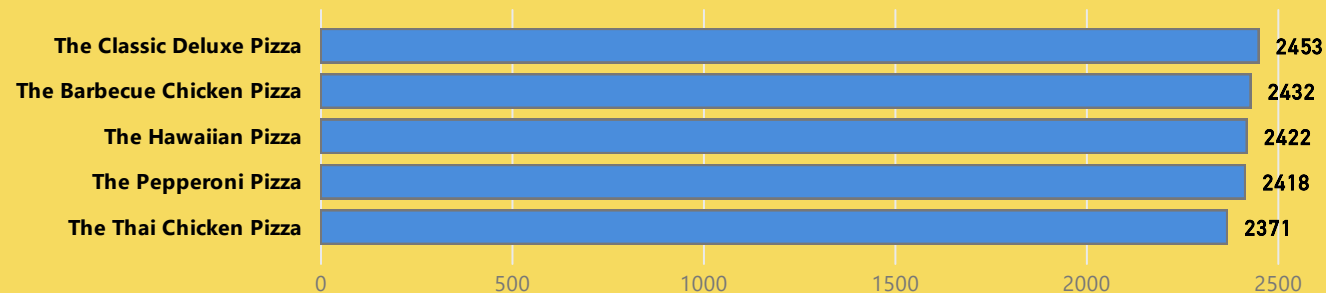
pizza\_size L M S XL XXL



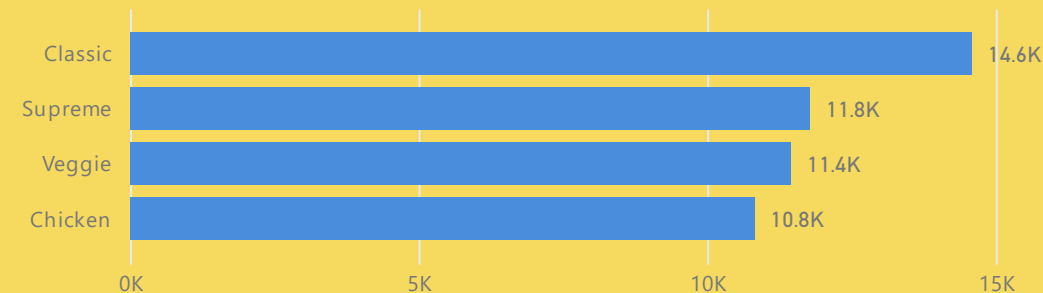
Total\_Price by Month



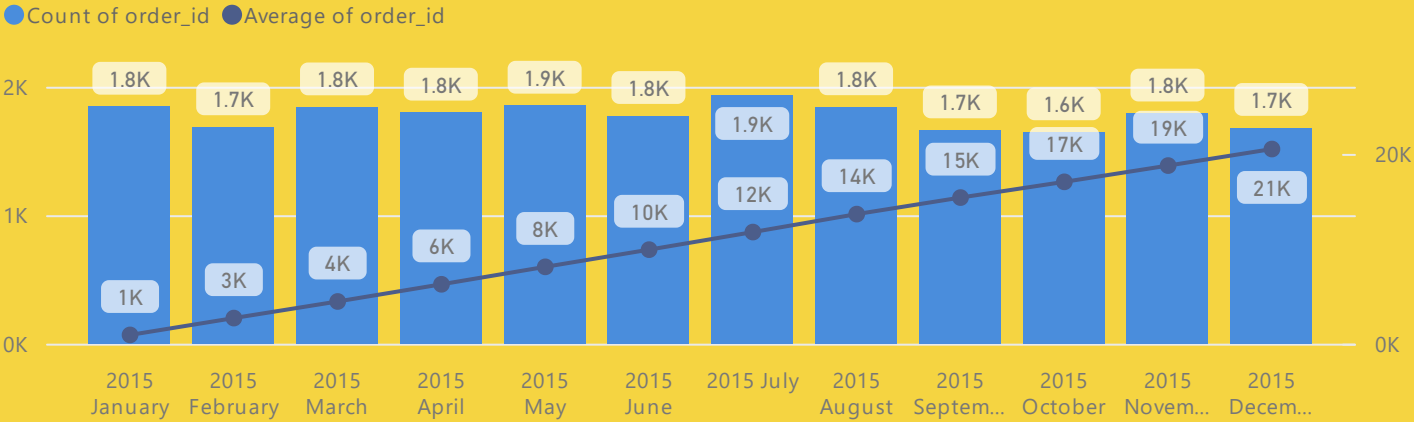
TOP %5 Pizza\_names



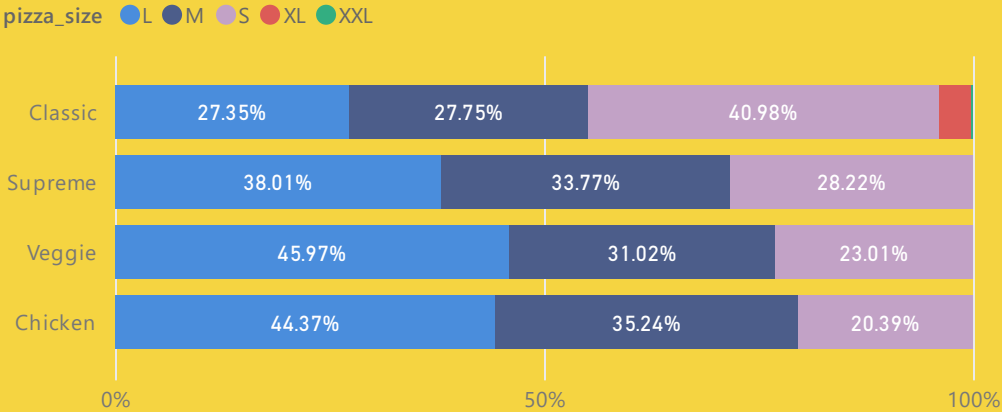
Count of pizza\_category by pizza\_category



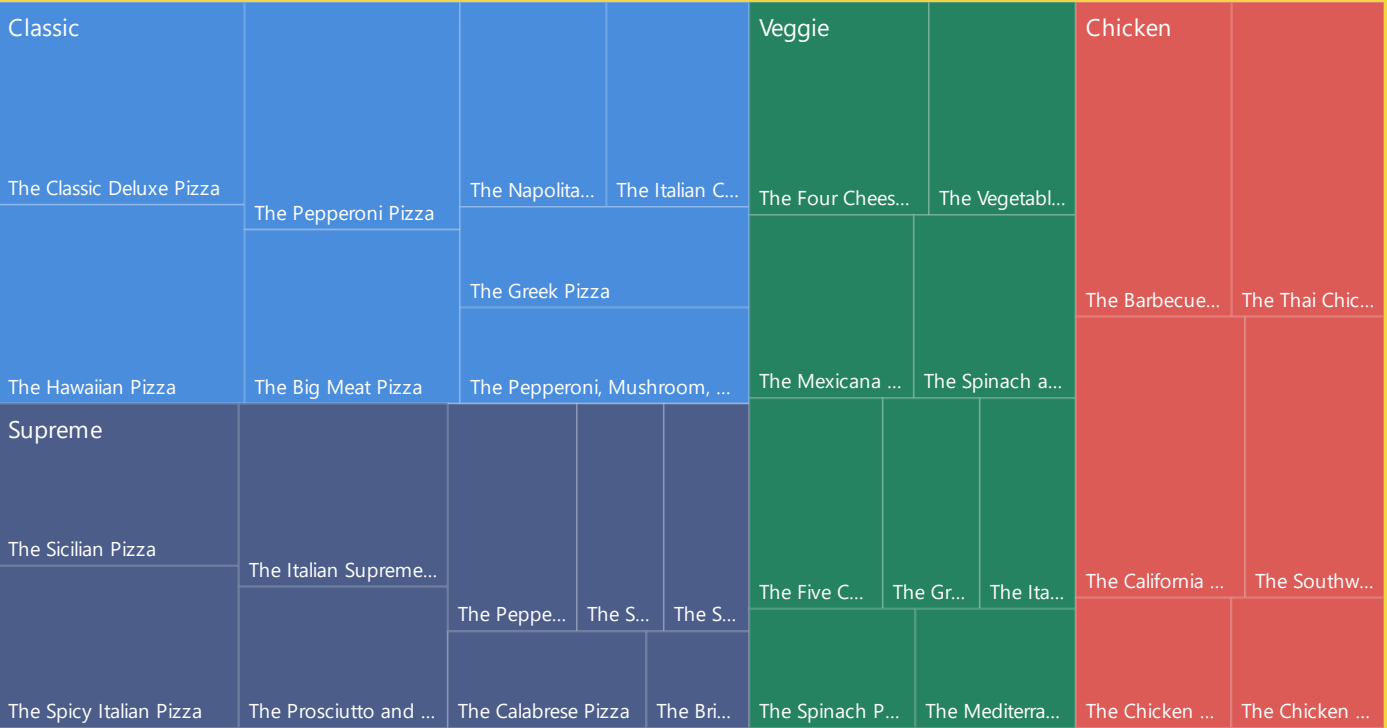
Monthly Total and Avg Order Placed



Count of pizza\_size by pizza\_category and pizza\_size



Count of pizza\_size by pizza\_category and pizza\_name



Names Of Pizzas By Category and There Count

pizza_category	pizza_name	Count of pizza_name
Chicken	The Barbecue Chicken Pizza	2372
Classic	The Big Meat Pizza	1811
Supreme	The Brie Carre Pizza	480
Supreme	The Calabrese Pizza	927
Chicken	The California Chicken Pizza	2302
Chicken	The Chicken Alfredo Pizza	980
Chicken	The Chicken Pesto Pizza	961
Classic	The Classic Deluxe Pizza	2416
Veggie	The Five Cheese Pizza	1359
Veggie	The Four Cheese Pizza	1850
Classic	The Greek Pizza	1406
Veggie	The Green Garden Pizza	987
Classic	The Hawaiian Pizza	2370
Classic	The Italian Capocollo Pizza	1414
Supreme	The Italian Supreme Pizza	1849
Veggie	The Italian Vegetables Pizza	975
Veggie	The Mediterranean Pizza	923
Total		48620

## Build visuals with your data

Select or drag fields from the **Data** pane onto the report canvas.

