

Furniture

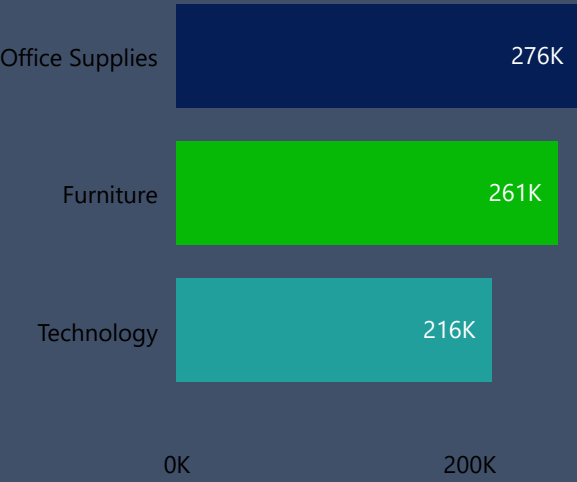
Office Supplies

Technology

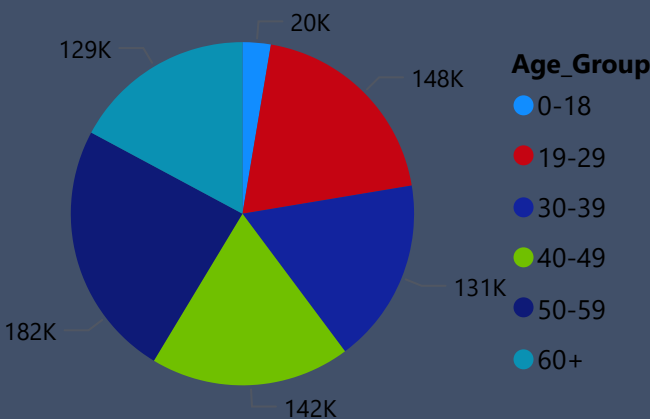
Home



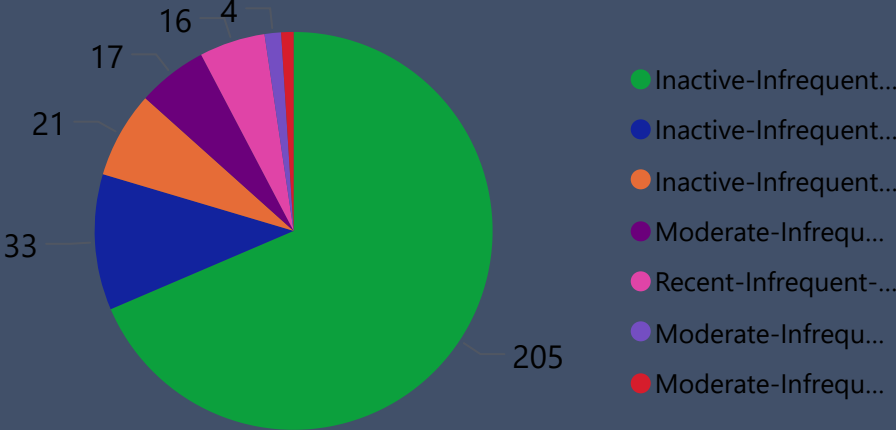
Total Sales by Category



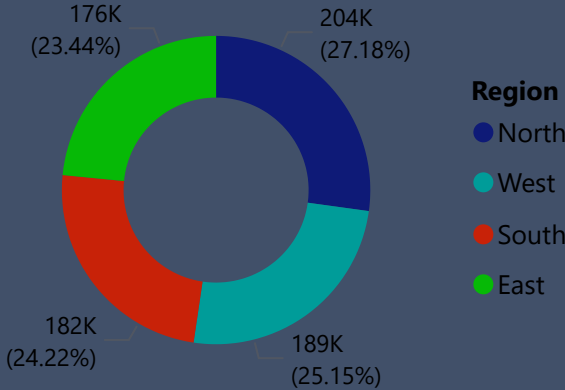
Sales by Age Group



Distribution of Customers by RFM Segments



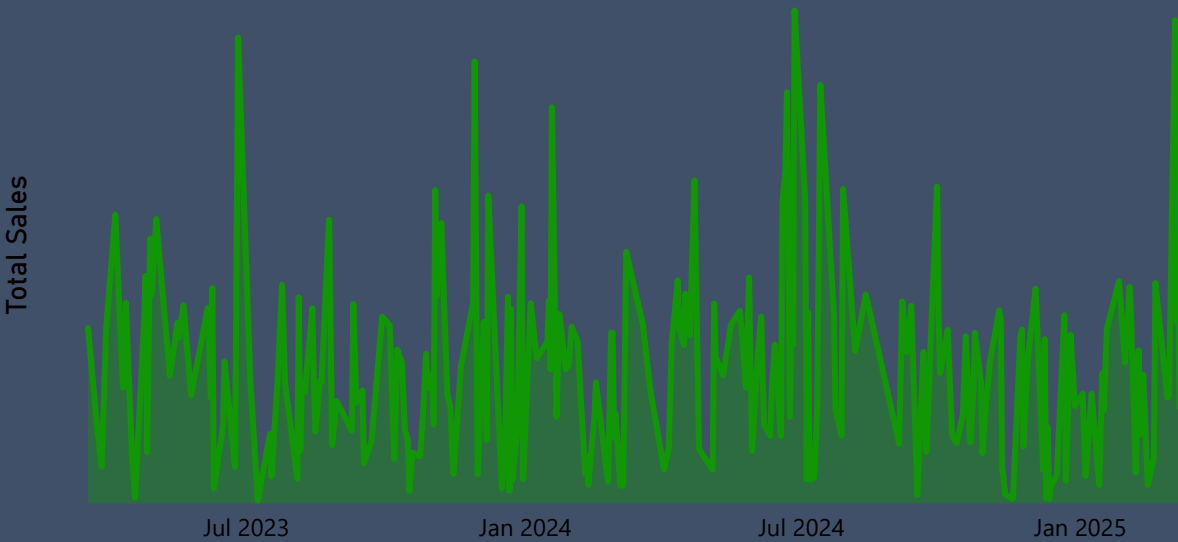
Sales by Region



Top 5 Customers by Sale

Customer_ID	Sum of Sales
1448	7661
3878	7789
4706	4999
5637	5157
5765	6501

Monthly Sales Trend



2.56K

CLTV

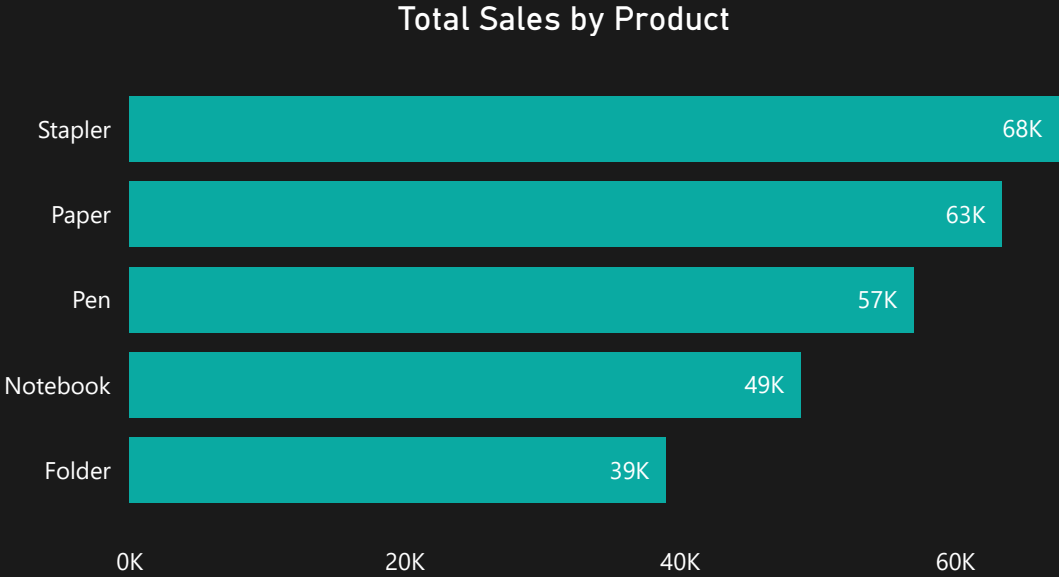


752K

Total Sales



Product	Sum of Sales
Folder	38989
Notebook	48795
Paper	63420
Pen	56996
Stapler	67534
Total	275734



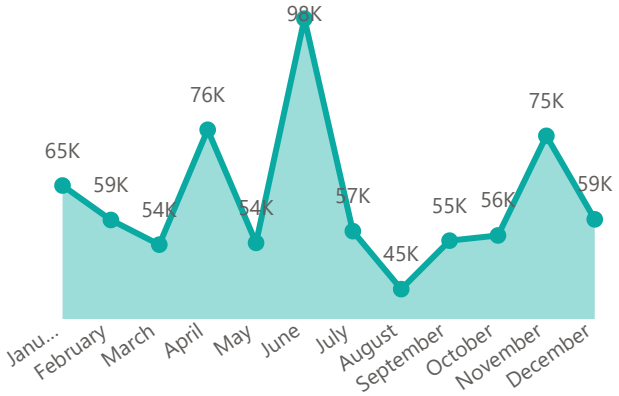


2.51K

Average Sales

Customer_ID	Sum of Sales	Sum of Quantity
1001	4648	9
1006	2839	7
1016	4072	3
1136	3519	4
1149	3884	10
1170	1039	3
Total	751956	1593

Sum of Sales by Month



Customer_ID	CLTV	Category
-------------	------	----------

1001	4,648	Office Supplies
------	-------	-----------------

1006	2,839	Office Supplies
------	-------	-----------------

1016	4,072	Furniture
------	-------	-----------

1136	3,519	Office Supplies
------	-------	-----------------

1149	3,884	Technology
------	-------	------------

1170	1,838	Technology
------	-------	------------

Total	2,558	
--------------	--------------	--