

# Healthcare Data Management

Hospital

All

▼

Diagnosis

All

▼

Age

All

▼

Gender

All

▼



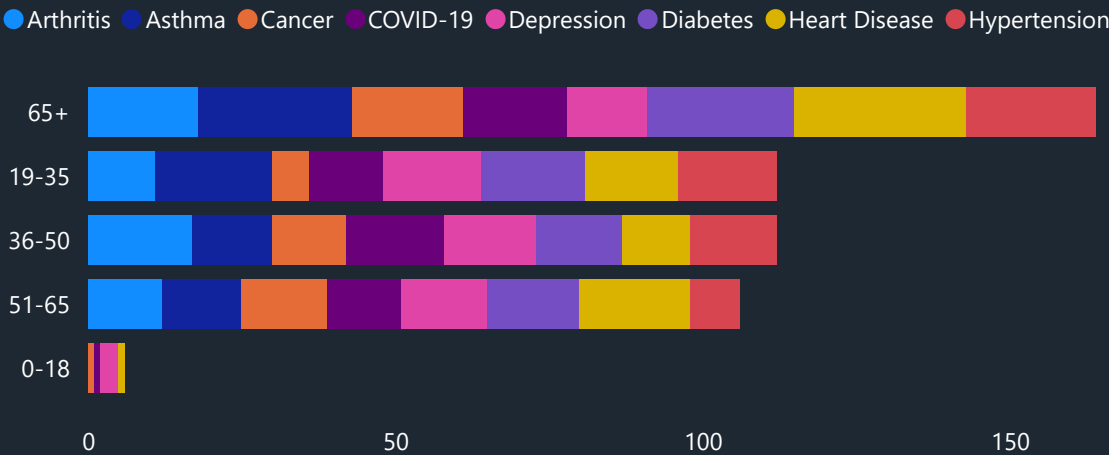
Hospital Perfomance



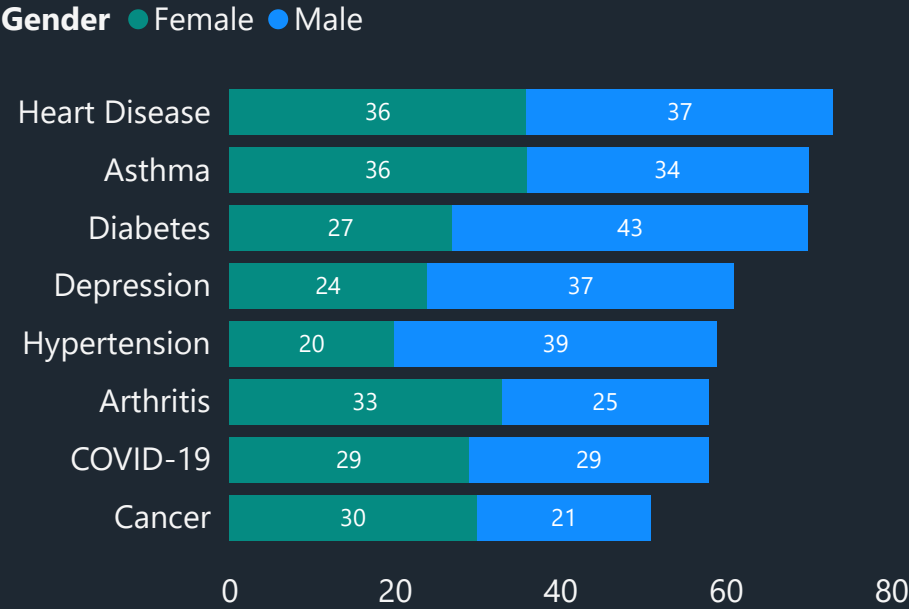
Treatments by Hospital

City Clinic			Northside Medical			Central Health...	
Rehabilitation 25	Medication 18	Therapy 17	Therapy 20	Monitoring 19	Vaccinati...		
						Thera...	Rehab...
Monitoring 20	Surgery 17	Vaccination...	Medication 19	Surgery 15	Rehabilita...		
General Hospital			St. Mary's Hospital				
Rehabilitation 25	Surgery 20	Medicati...	Therapy 20	Surgery 18	Monitori...	Medic...	Monit...
Therapy 21	Vaccination 18	Monitori...	Medication 19	Vaccination 16	Rehabilit...	Vaccina...	Surg...

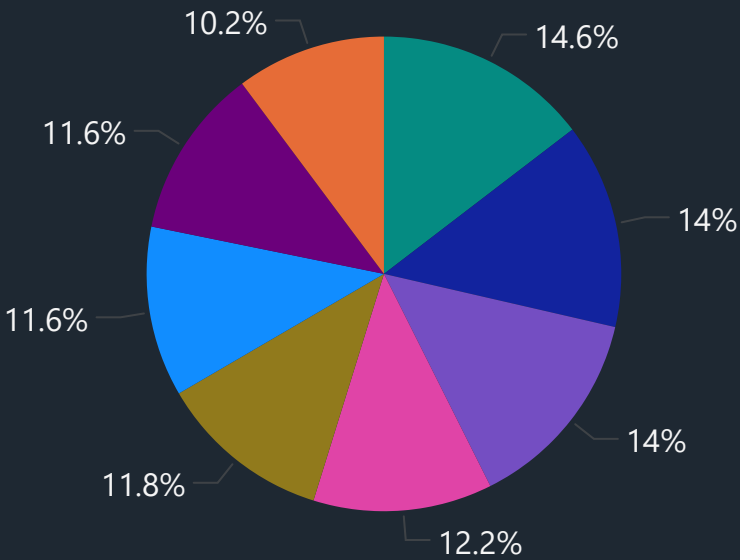
Age Group Analysis



Gender By Diagnosis



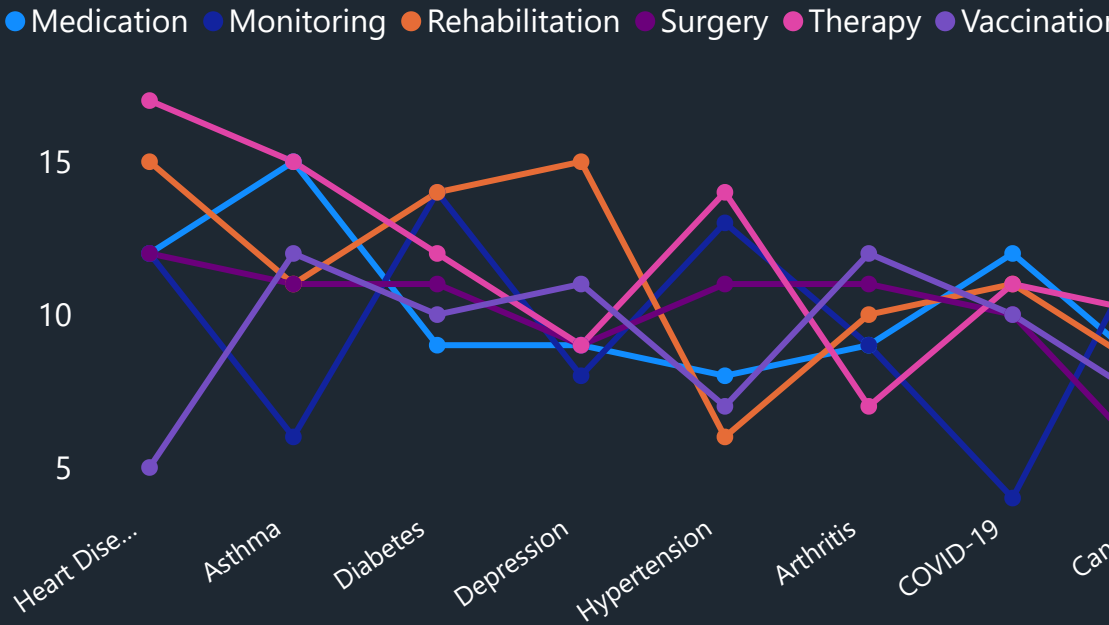
Diagnosis Distribution



Diagnosis


- Heart Disease
- Asthma
- Diabetes
- Depression
- Hypertension
- Arthritis
- COVID-19
- Cancer

Treatement Trends



Hospital Performance Rating

3.02



Patient ID	Age	Gender	Treatment
P1071	18	Male	Vaccination
P1085	18	Female	Therapy
P1273	18	Female	Medication
P1329	18	Female	Surgery
P1377	18	Male	Therapy
P1411	18	Male	Medication

