

Blink it

India's Last Minute App

Outlet Location...

All

Item Type

All

Outlet Size

All

Total_sales

1.20M



avg_sales

140.99



avg_rating

3.92

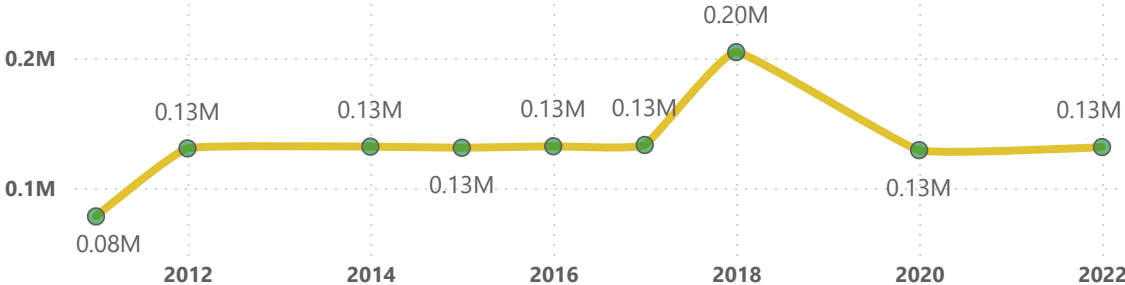


no_of_items

9K



Total_sales by Outlet Establishment Year



Total_sales

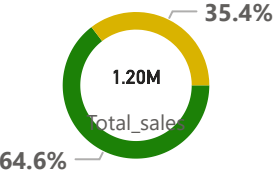
avg_rating

avg_sales

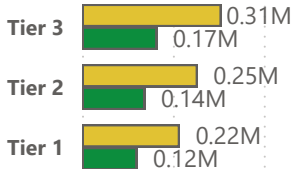
no_of_items

Fat Content

Low fat Regular



Low fat Regular



0.0M 0.2M 0.4M

Total_sales by Item Type

Fru...

Sna...

Ho...

Fro...

Dairy

Can...

Bak...

Hea...

Meat

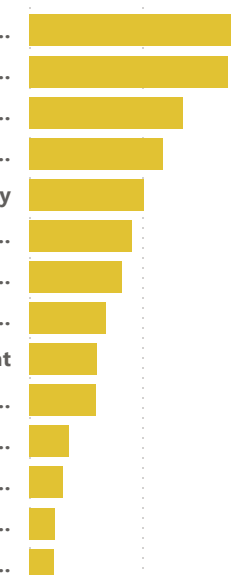
Soft...

Bre...

Har...

Oth...

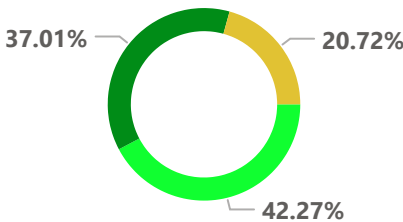
Star...



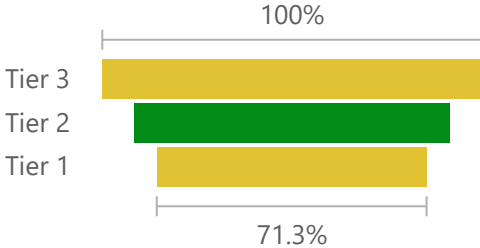
0.0M 0.1M 0.2M
Total_sales

Outlet size

Medium Small High



Sum of Sales by Outlet Location Type



Outlet Type	Sum of Sales	avg_sales	no_of_items	avg_rating	Sum of Item Visibility
Supermarket Type1	7,87,549.89	141.21	5577	3.92	338.65
Grocery Store	1,51,939.15	140.29	1083	3.93	113.57
Supermarket Type2	1,31,477.78	141.68	928	3.93	56.62
Supermarket Type3	1,30,714.67	139.80	935	3.91	54.80
Total	12,01,681.49	140.99	8523	3.92	563.64