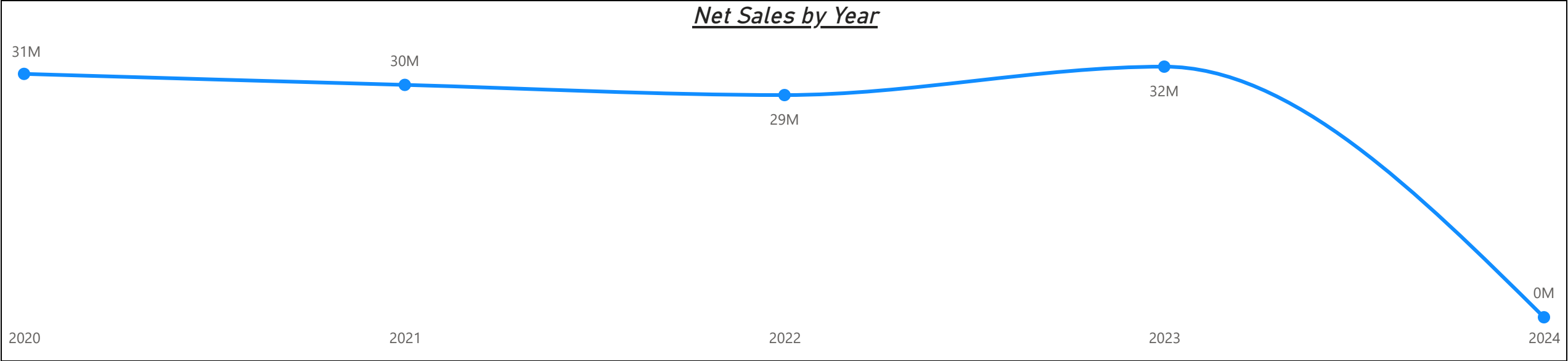
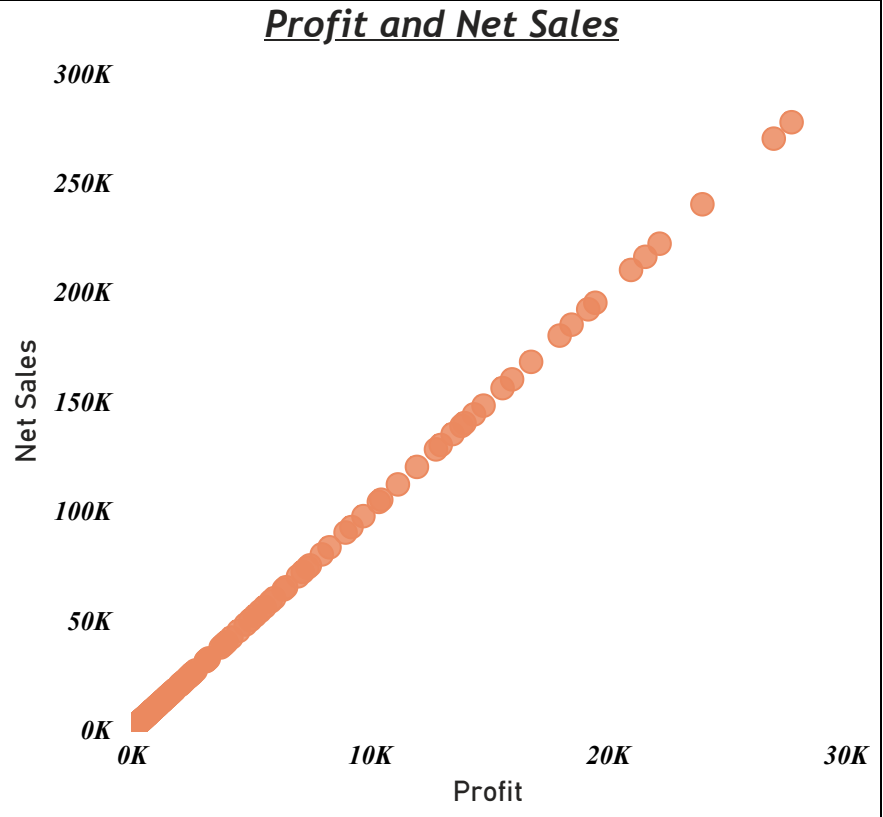


3510

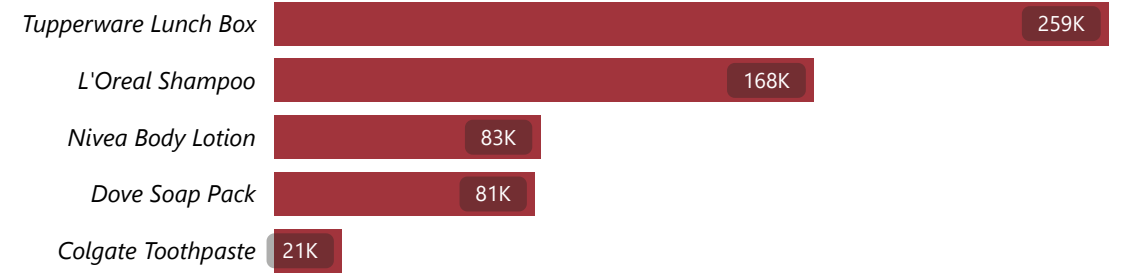
Total Orders



Top 5 Product By Sales



Bottom 5 Product By Sales



Top 5 Product By Units Sold




Bottom 5 Product By Sales



Top 5 Product By Profit



Bottom 5 Product By Profit

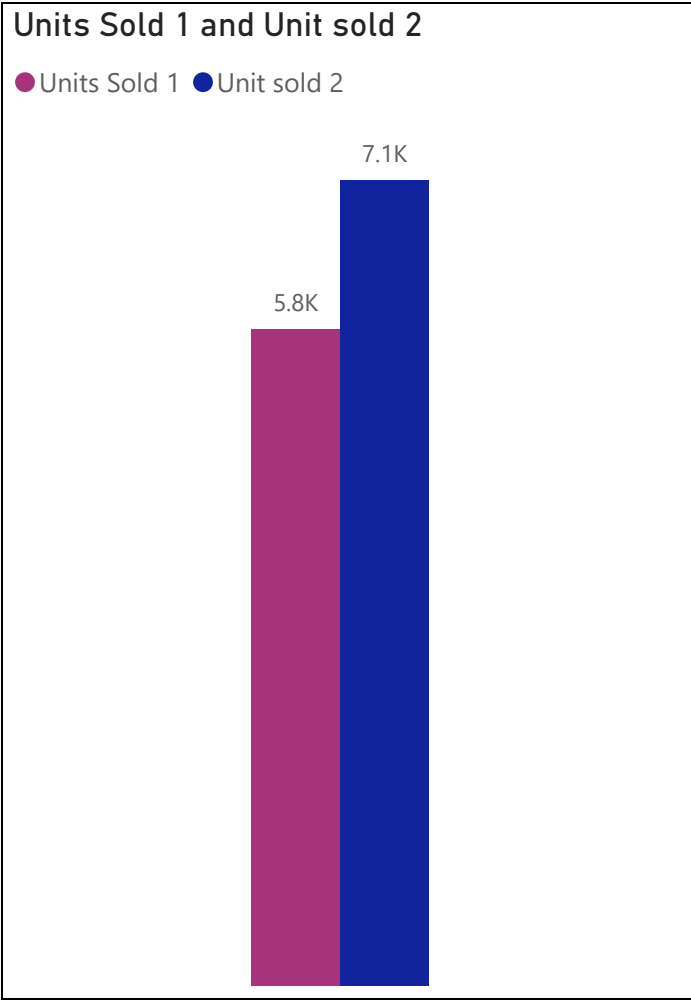
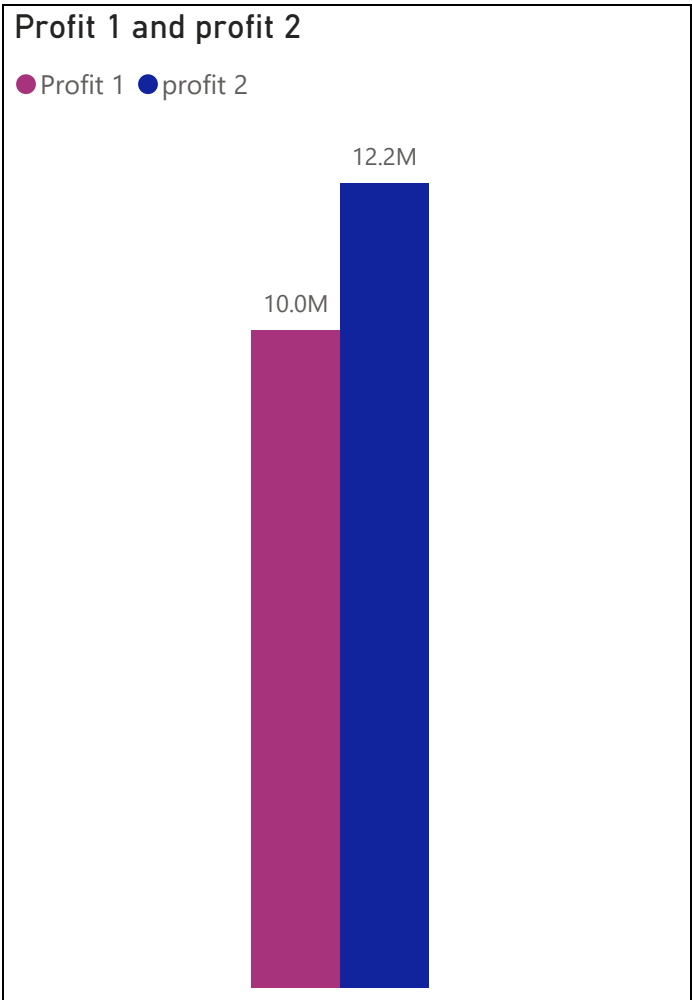
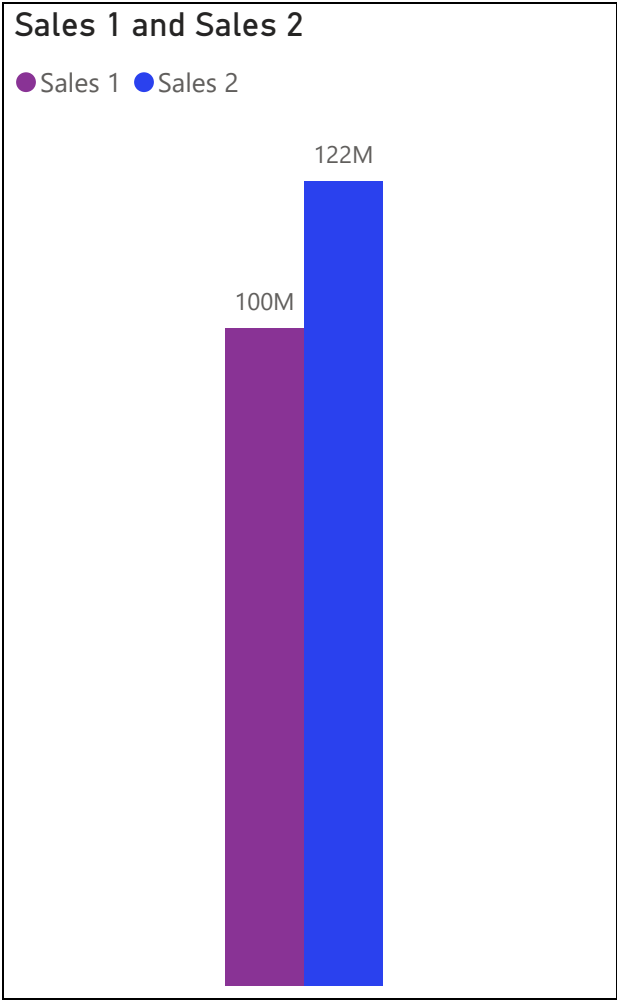


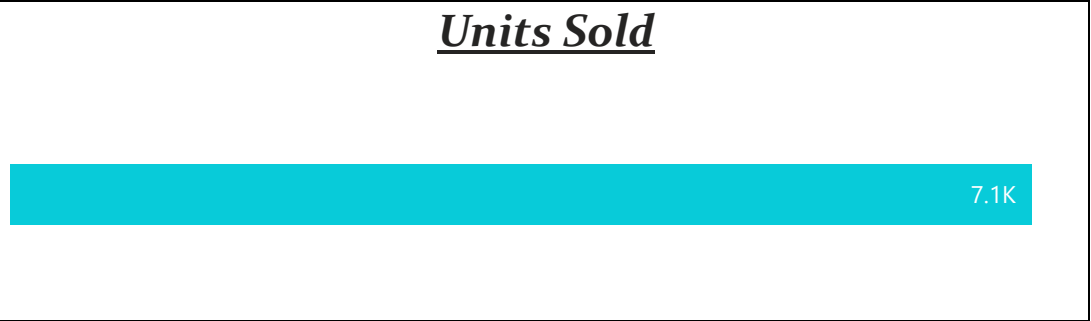



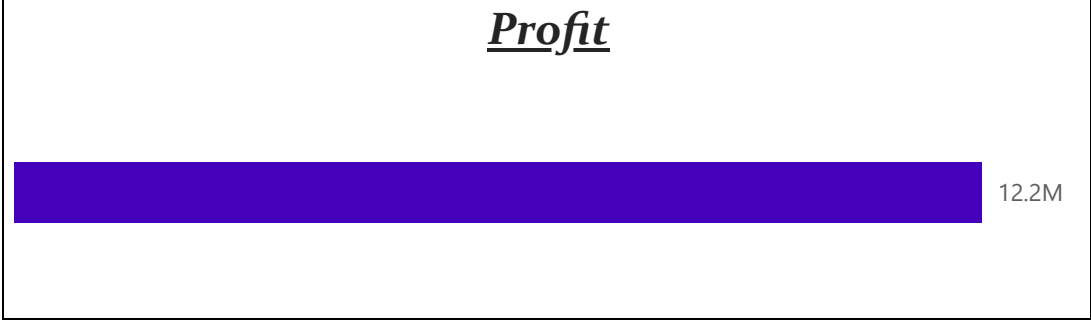
Date Filter 1

01-01-202001-05-2023

Date Filter 2

01-01-202001-05-2024





Date

All

Customer Name

All

Product Name

All

Promotion Name

(Blank)

CustomerID	Order id	PromotionID	Date (dd/mm/yyyy)	Discount percenteg	Total Discount	priceper unit	Product ID	Total Profit	Total Sales	Units Sold	Net Sales
1	29	0	30 January 2020	0	0.00	2299	P018	229.90	2299	1	2299
1	59	0	11 February 2020	0	0.00	1499	P011	449.70	4497	3	4497
1	87	0	28 February 2020	0	0.00	2199	P010	439.80	4398	2	4398
1	160	0	07 March 2020	0	0.00	10499	P017	2,099.80	20998	2	20998
1	207	0	17 March 2020	0	0.00	2999	P012	599.80	5998	2	5998
1	435	0	01 June 2020	0	0.00	89999	P003	8,999.90	89999	1	89999
1	496	0	02 June 2020	0	0.00	15999	P013	4,799.70	47997	3	47997
1	506	0	15 June 2020	0	0.00	1499	P011	449.70	4497	3	4497
1	553	0	24 June 2020	0	0.00	1499	P011	449.70	4497	3	4497
1	561	0	28 June 2020	0	0.00	3499	P009	1,049.70	10497	3	10497
1	788	0	30 July 2020	0	0.00	5499	P008	1,099.80	10998	2	10998
1	811	0	01 September 2020	0	0.00	12999	P020	1,299.90	12999	1	12999
1	820	0	22 October 2020	0	0.00	79999	P001	7,999.90	79999	1	79999
1	882	0	07 November 2020	0	0.00	24999	P016	2,499.90	24999	1	24999
1	894	0	08 December 2020	0	0.00	89999	P003	8,999.90	89999	1	89999
1	925	0	16 December 2020	0	0.00	1999	P022	599.70	5997	3	5997
1	956	0	19 December 2020	0	0.00	79999	P001	7,999.90	79999	1	79999
1	963	0	21 December 2020	0	0.00	7499	P006	2,249.70	22497	3	22497
1	996	0	02 January 2021	0	0.00	1499	P011	299.80	2998	2	2998
1	1000	0	11 January 2021	0	0.00	99	P029	19.80	198	2	198