

Atliq Mart Supply Chain Analysis Dashboard

On Time Deliveries

58.9%

Goal: 86%

In Full Deliveries

53.6%

Goal: 76.51%

OTIF Deliveries

29.4%

Goal: 65.91%

LIFR %

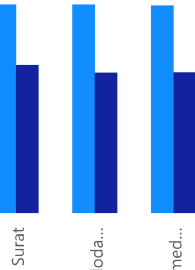
66.0%

VORF %

96.6%

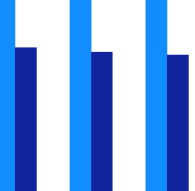
OT % vs Target

Target On_time ● OT %



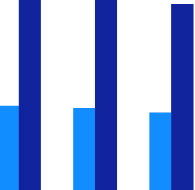
IF % vs Target

Target In_full ● IF %



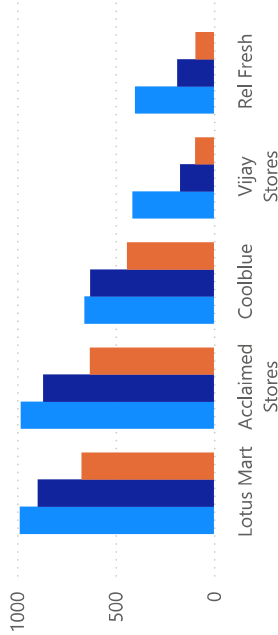
OTIF % vs Target

Target Full ● OTIF %



Top Customers With most delayed Deliveries

1day Delayed orders count ● 2day Delayed order... ● 3day Delayed or...



Customer

All

City

All

Category

All

Week

All

Product Information

| product_name | Order QTY | LIFR % | VORF % | ADDD |
|-----------------|-----------|--------|--------|------|
| AM Biscuits 750 | 557K | 68.0% | 96.9% | 1.68 |
| AM Curd 250 | 1099K | 67.0% | 96.7% | 1.68 |
| AM Milk 500 | 1254K | 67.5% | 96.7% | 1.66 |
| AM Ghee 150 | 194K | 66.7% | 96.7% | 1.67 |
| AM Curd 100 | 1105K | 66.7% | 96.6% | 1.72 |
| AM Curd 50 | 1119K | 65.5% | 96.6% | 1.70 |
| AM Milk 250 | 1279K | 65.9% | 96.6% | 1.71 |

Top 6 Customers With Least OTIF %

| customer_name | OTIF % | OT % | IF % | LIFR % | VORF % | Total Orders | ADDD |
|------------------|--------|-------|-------|--------|--------|--------------|------|
| Lotus Mart | 16.3% | 28.1% | 53.4% | 60.1% | 96.0% | 3550 | 1.82 |
| Acclaimed Stores | 15.5% | 29.4% | 52.4% | 58.9% | 95.8% | 3510 | 1.81 |
| Coolblue | 13.7% | 29.1% | 44.7% | 51.5% | 95.1% | 2437 | 1.83 |
| Info Stores | 25.5% | 70.9% | 41.2% | 53.1% | 95.2% | 1669 | 1.55 |
| Sorefoz Mart | 25.9% | 72.7% | 39.2% | 53.4% | 95.3% | 1661 | 1.48 |
| Elite Mart | 24.4% | 72.4% | 37.9% | 52.7% | 95.3% | 1637 | 1.47 |