

Credit Card Transaction Report

Week_Start_Date

All

Revenue

55M

Total Interest

7.84M

Amount

45M

Count

656K

Low

Med

High

Q2

Q3

Q1

Q4

F

M

Blue

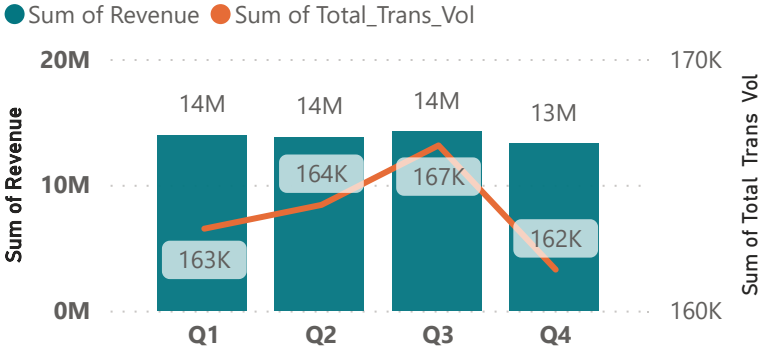
Gold

Platinu...

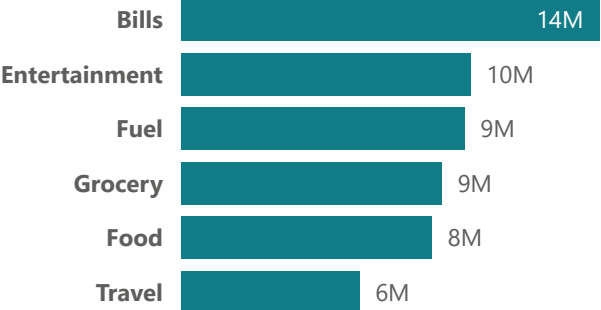
Silver

Card_Category	Sum of Revenue	Sum of Total_Trans_Amt	Sum of Interest_Earned
Blue	46139398	36957875	6,495,887.7
Silver	5586332	4586746	812,081.2
Gold	2454072	2024078	373,784.1
Platinum	1135608	953314	161,629.0
Total	55315410	44522013	7,843,382.2

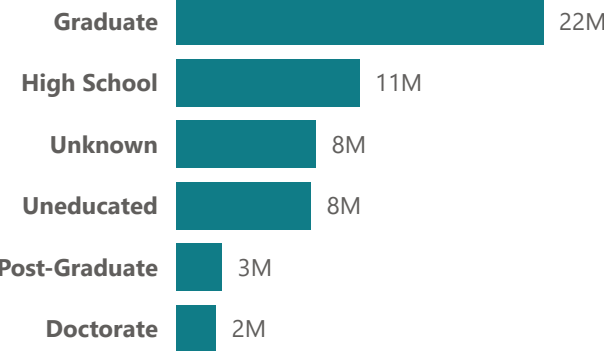
ORT Revenue and Total_Trans Count



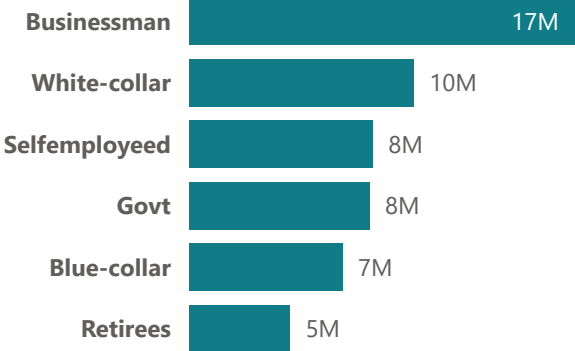
Revenue by Exp Type



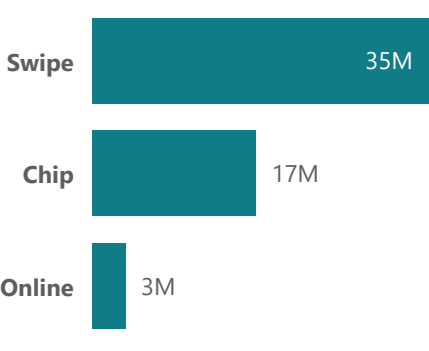
Revenue by Exp Type



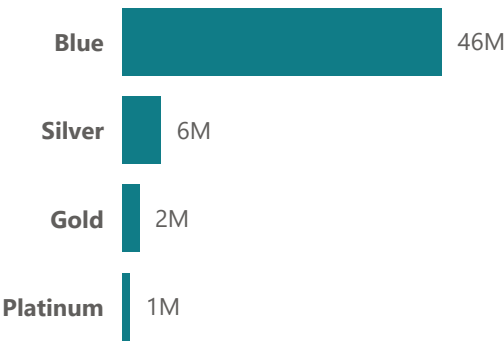
User Category



Types Of Sim



Card Category





Credit Card Transaction Report

Car_Owner

All

week_num2

All

Revenue

55M

Total Interest

7.84M

Income

576M

CSS

3.19

Credit Limit

8.64K

M

30M

F

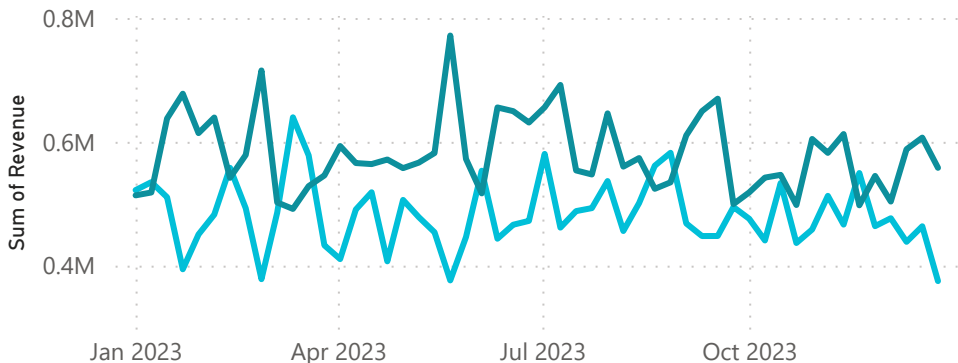
25M

Low

Med

High

Revenue By Weak



Customer_Job	Sum of Revenue	Sum of Interest_Earned	Sum of Income
Businessman	17387832	2,539,390.31	186959919
White-collar	10114656	1,441,073.93	103930055
Govt	8111701	1,160,016.37	88773989
Selfemployeed	8261758	1,119,741.81	75313288
Blue-collar	6904279	952,800.57	72262158
Total	55315410	7,843,382.23	575914439

Q2

Q1

Q3

Q4

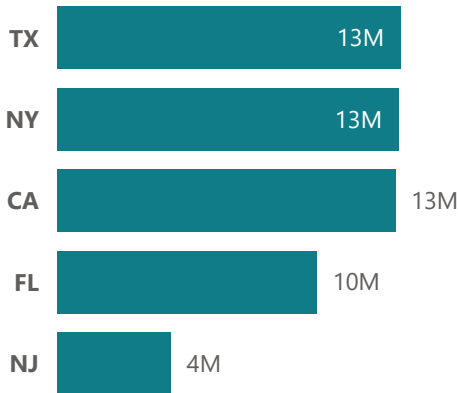
Blue

Platinum

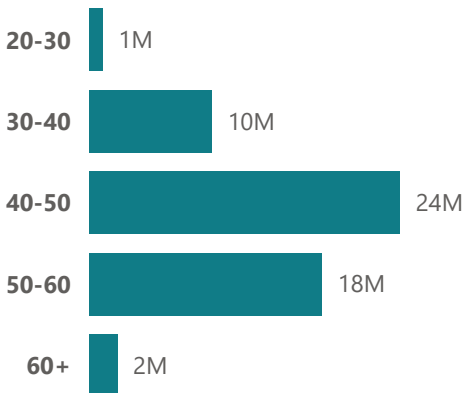
Gold

Silver

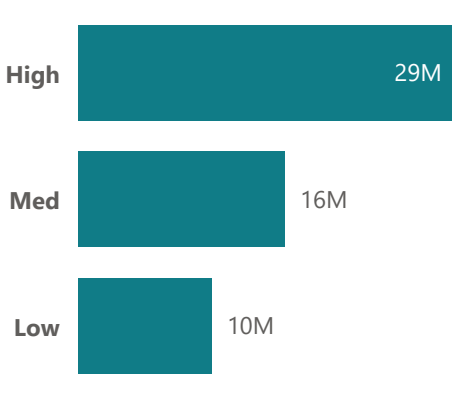
Top 5 State



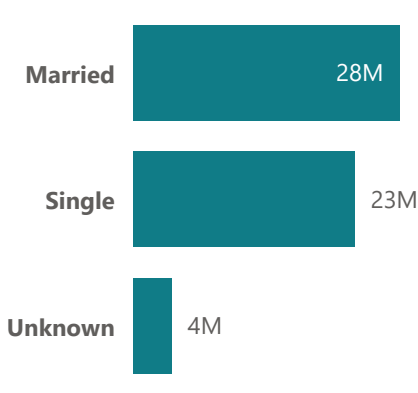
Age Group



Income Level



Marital Status



Education Level

