

Overview

Time Analysis

Details Analysis

# UBER Trip Analysis | Overview Analysis

Date

01-06-202430-06-2024

City

All

103.7K

Total Bookings

\$1.6M

Total Booking Value

\$15.0

Avg Booking Value

349K Miles

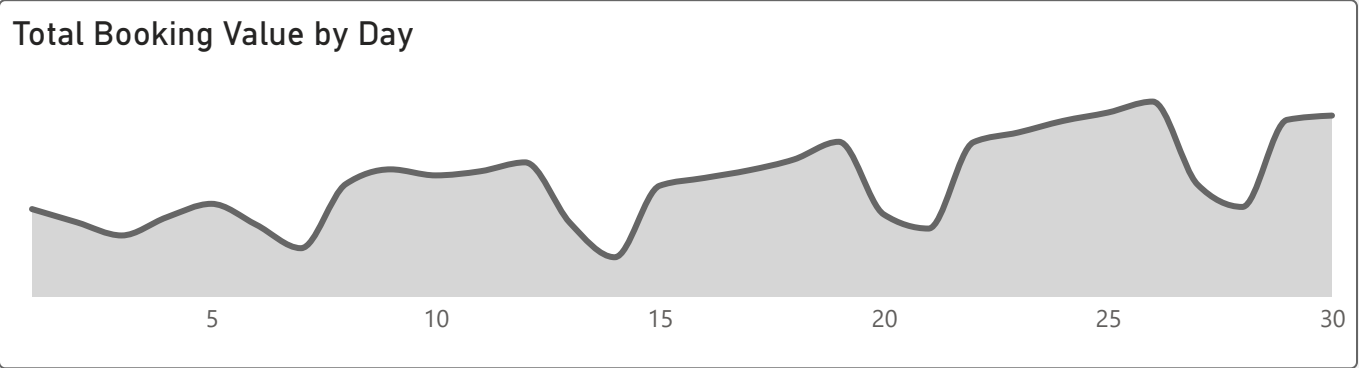
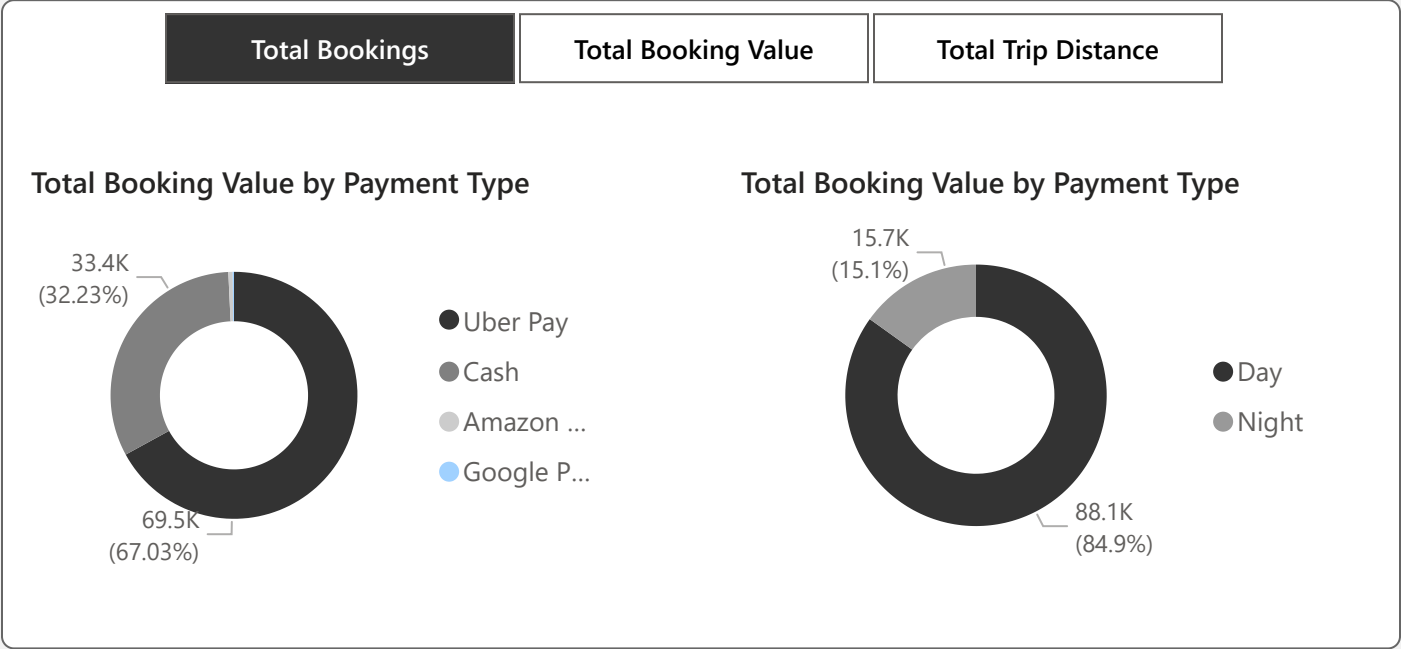
Total Trip Distance

3miles

Avg Trip Distance

16Min

Avg Trip Time



Location Analysis

Most frequent pickup point

Penn Station/Madison Sq West

Most frequent Dropoff point

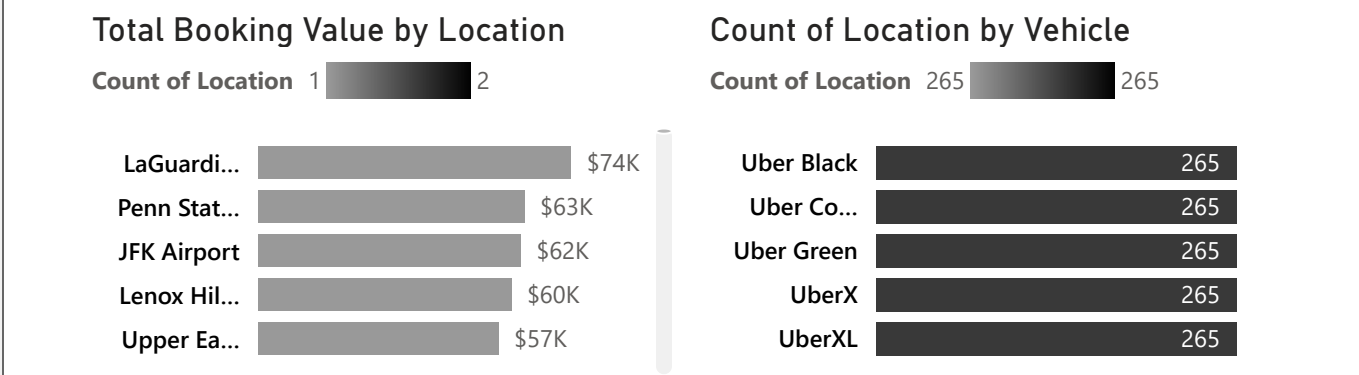
Upper East Side North


Farthest Trip

Pickup:Lower East Side -> Drop-off: Crown Heights North (144.1 miles)

Vehicle Type Analysis

	Vehicle	Total Bookings	Total Booking Value	Avg Booking Value	Total Trip Distance Measure1
	UberXL	16698.0	\$2,49,424.4	\$14.9	55,720.6
	UberX	38744.0	\$5,83,879.6	\$15.1	1,31,496.0
	Uber Green	14498.0	\$2,16,180.8	\$14.9	48,777.5
	Uber Comfort	17078.0	\$2,53,995.5	\$14.9	56,790.2
	Uber Black	16710.0	\$2,50,192.5	\$15.0	56,149.2





# UBER Trip Analysis | Time Analysis

01-06-2024



30-06-2024



All



Total Bookings



Total Booking Value



Avg Booking Value



Total Trip Distance



Avg Trip Distance

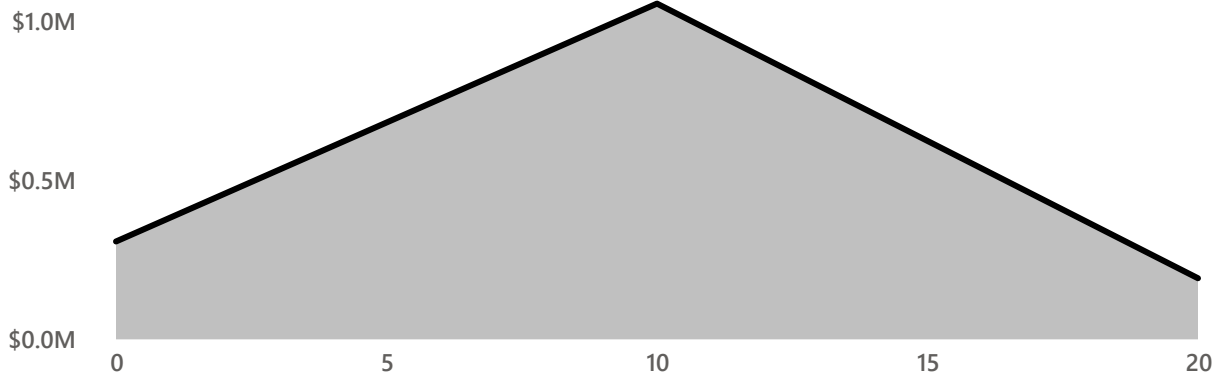


Avg Trip Time

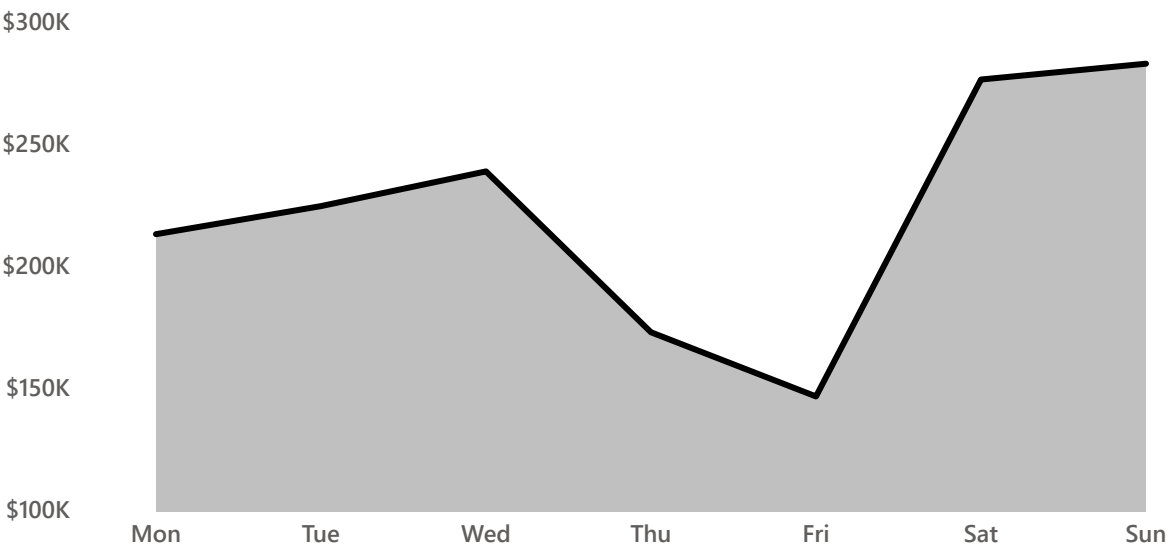


### Total Trip Distance

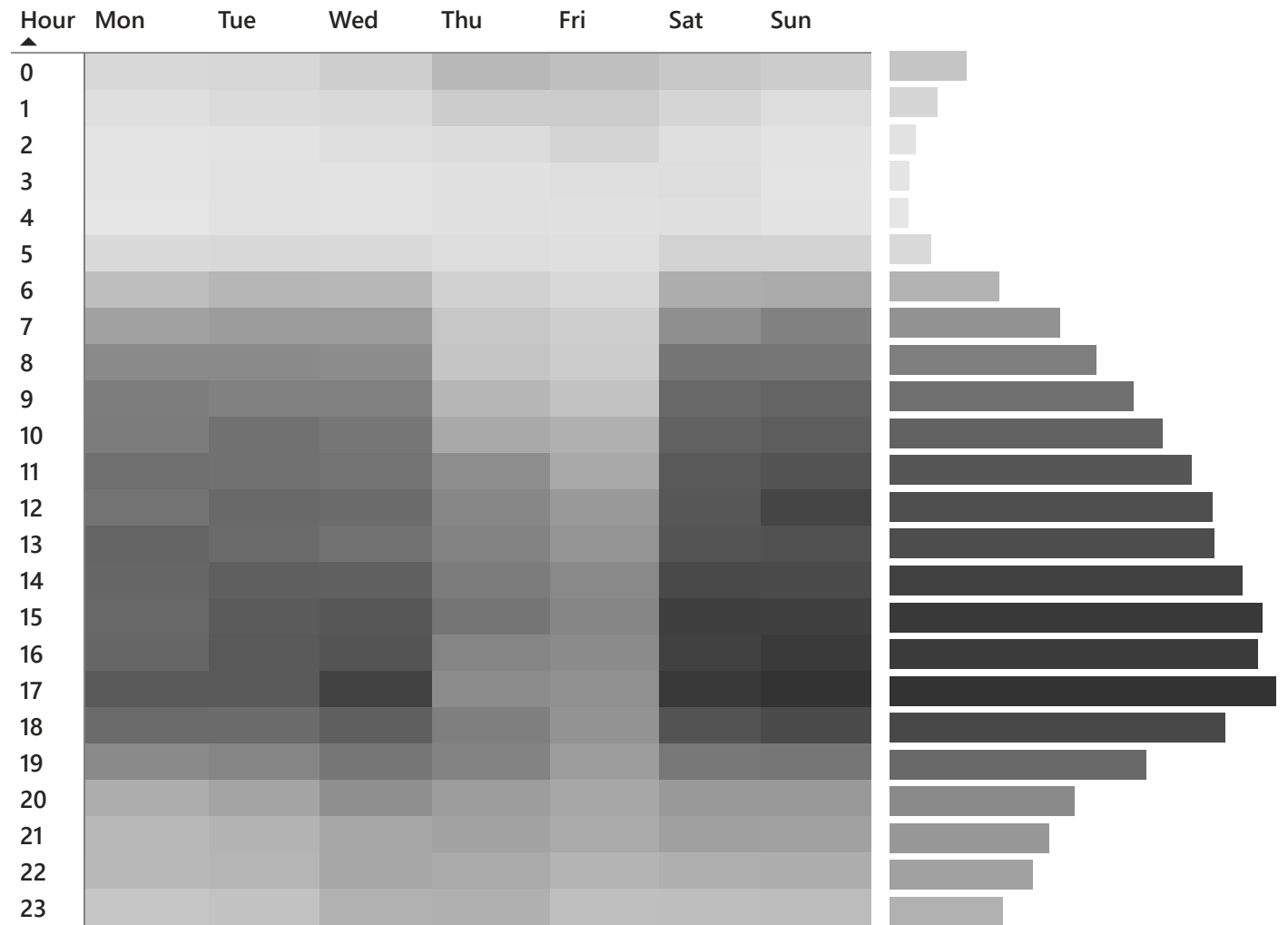
### Total Booking Values by pickup time



## Total Booking Values by day name



## Total Booking Values by Hour & Day



## Overview

## Time Analysis

## Details Analysis



# UBER Trip Analysis | [Details Analysis](#)



- Overview
- Time Analysis
- Details Analysis

Trip ID	Pick Up Date	Vehicle	Payment_type	Passenger Count	Total Trip Distance	Measure1	Total Booking Value	Pickup Location	Pickup Hour	Total Bookings
1	01-06-2024	UberX	Uber Pay	1	5.60		\$21.5	79	0	1.0
2	01-06-2024	Uber Black	Cash	1	1.72		\$8.0	142	0	1.0
3	01-06-2024	Uber Black	Cash	1	3.41		\$13.0	229	0	1.0
4	01-06-2024	UberX	Cash	1	1.81		\$9.0	188	0	1.0
5	01-06-2024	Uber Black	Cash	1	1.89		\$8.0	100	0	1.0
6	01-06-2024	UberX	Cash	6	3.29		\$14.0	41	0	1.0
7	01-06-2024	UberX	Cash	2	2.05		\$8.5	142	0	1.0
8	01-06-2024	Uber Comfort	Cash	2	3.54		\$12.5	48	0	1.0
9	01-06-2024	Uber Green	Cash	1	1.10		\$5.5	48	0	1.0
10	01-06-2024	UberX	Uber Pay	2	1.90		\$11.6	140	0	1.0
11	01-06-2024	UberXL	Uber Pay	1	6.66		\$28.5	48	0	1.0
12	01-06-2024	Uber Comfort	Uber Pay	2	13.12		\$36.5	137	0	1.0
13	01-06-2024	Uber Green	Cash	1	12.59		\$37.0	132	0	1.0
14	01-06-2024	UberXL	Cash	1	1.10		\$5.5	48	0	1.0
15	01-06-2024	UberX	Cash	1	9.00		\$27.0	166	0	1.0
16	01-06-2024	Uber Black	Uber Pay	1	2.12		\$10.4	137	0	1.0
17	01-06-2024	UberXL	Uber Pay	1	3.00		\$13.0	163	0	1.0
18	01-06-2024	Uber Comfort	Uber Pay	1	3.10		\$14.6	114	0	1.0
19	01-06-2024	UberXL	Uber Pay	1	5.63		\$21.3	80	0	1.0
20	01-06-2024	Uber Green	Uber Pay	1	1.53		\$8.6	48	0	1.0
21	01-06-2024	Uber Comfort	Cash	1	1.70		\$8.5	97	0	1.0
22	01-06-2024	UberXL	Uber Pay	1	5.80		\$25.5	186	0	1.0
23	01-06-2024	Uber Comfort	Uber Pay	1	2.50		\$10.5	186	0	1.0
24	01-06-2024	Uber Comfort	Uber Pay	1	4.59		\$21.2	48	0	1.0
26	01-06-2024	UberX	Cash	1	1.08		\$7.0	79	0	1.0
27	01-06-2024	Uber Green	Cash	1	1.90		\$7.0	48	0	1.0
28	01-06-2024	UberX	Uber Pay	1	8.18		\$33.2	137	0	1.0
29	01-06-2024	UberXL	Uber Pay	1	6.54		\$23.5	137	0	1.0
30	01-06-2024	UberXL	Uber Pay	6	3.68		\$19.0	140	0	1.0
31	01-06-2024	UberX	Cash	1	1.90		\$8.5	170	0	1.0
32	01-06-2024	UberXL	Cash	1	2.40		\$9.0	75	1	1.0
33	01-06-2024	UberX	Uber Pay	1	7.50		\$22.5	151	1	1.0
34	01-06-2024	Uber Green	Cash	1	1.87		\$9.5	238	1	1.0
35	01-06-2024	UberXL	Cash	2	7.91		\$24.5	100	1	1.0
Total				146478		3,48,933.81	\$15,53,672.8		1410768	103728.0