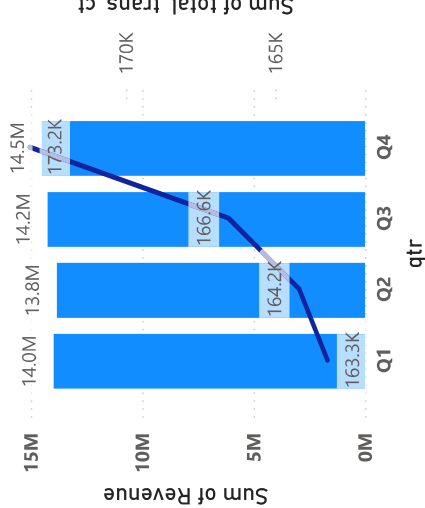


Credit Card Transaction Report

Sum of Revenue and Sum of total_trans_ct by qtr

Sum of Revenue Sum of total_trans_ct



week_start_date

All

57M

Sum of Revenue

46M


Sum of total_tran...

7.98M

Sum of interest_ear...

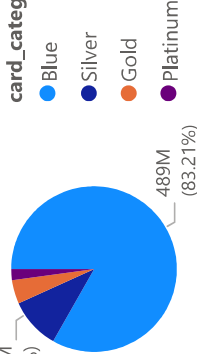
667K

Sum of total_trans_ct

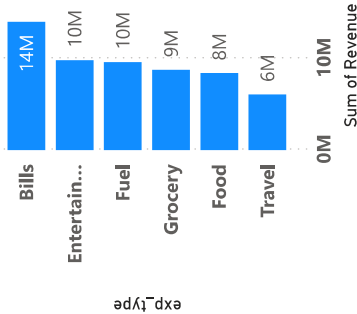


card_category	Sum of Revenue	Sum of interest_earned	Sum of total_trans_amt
Blue	47188612	6,614,172.62	37840749
Gold	2533682	384,755.16	2091362
Platinum	1135608	161,629.05	953314
Total	56517011	7,982,479.81	45533021

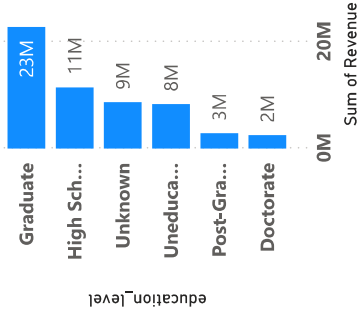
Sum of income by card_category



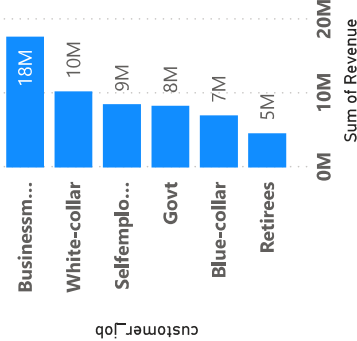
Revenue by Expenditure type



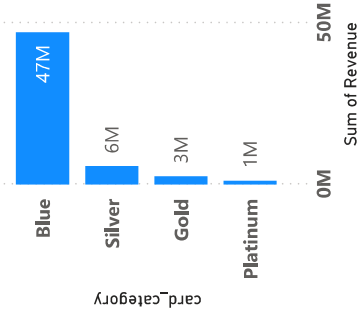
Education



Job type



Card category



Use Chip

