

Credit Card Customer Report

Total Revenue

55.4M

Total Interest

7.9M

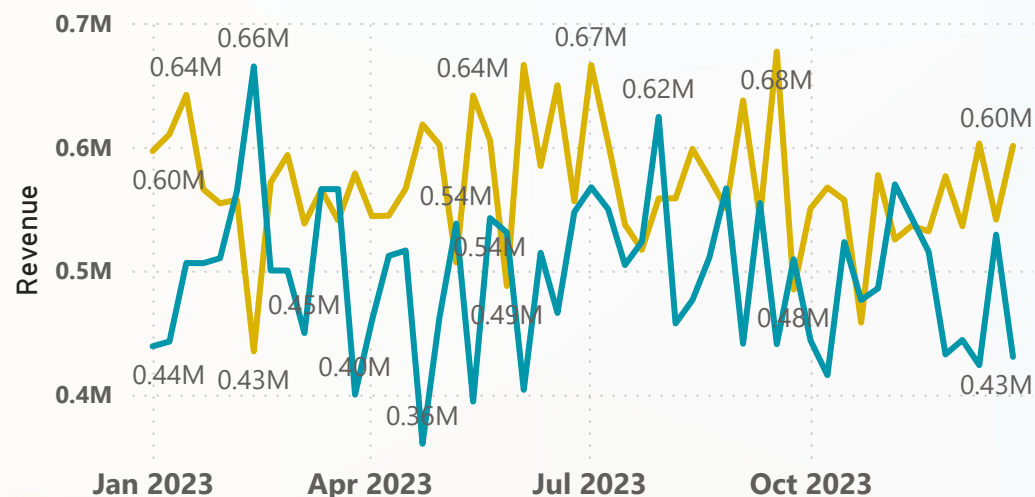
Total Income

577M

CSS

3.19

Revenue vs Gender



Q4

Q3

Q2

Q1

Week_Start_Date

All

Low

Mid

High

Platinum

Gold

Silver

Blue

F

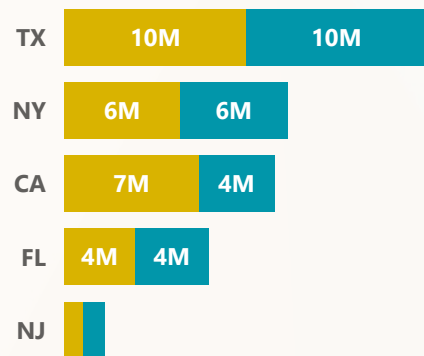
29.6M

M

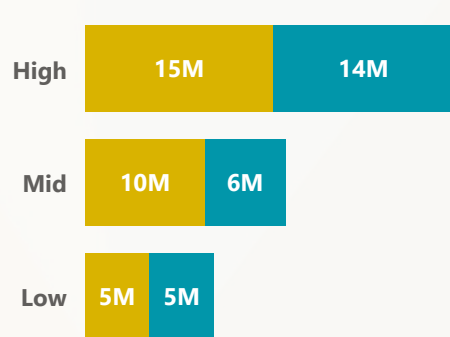
25.8M

Customer_Job	Revenue	Sum of Total_Trans_Amt	Sum of Income
Selfemployed	1,39,89,258.0	11224983	7,54,35,370
Businessman	1,06,38,013.0	8595931	18,72,92,178
Blue-collar	86,71,904.0	6994023	7,24,63,375
Govt	85,07,474.0	6830372	8,88,56,996
White-collar	83,23,136.0	6713203	10,41,40,130
Retirees	52,81,088.0	4241670	4,87,34,360
Total	5,54,10,873.0	44600182	57,69,22,409

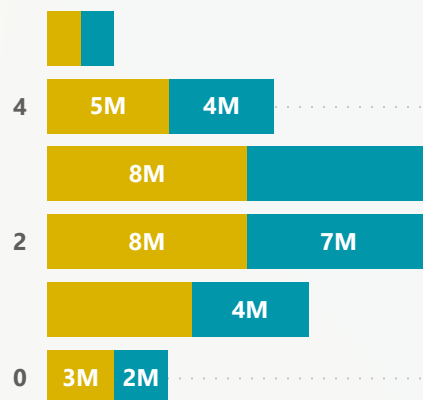
Top 5 States



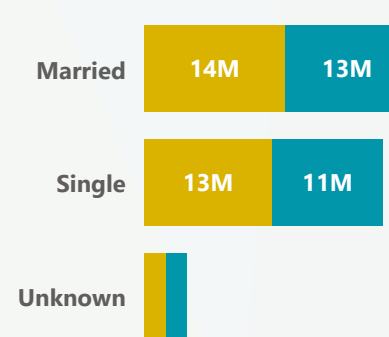
Salary Group



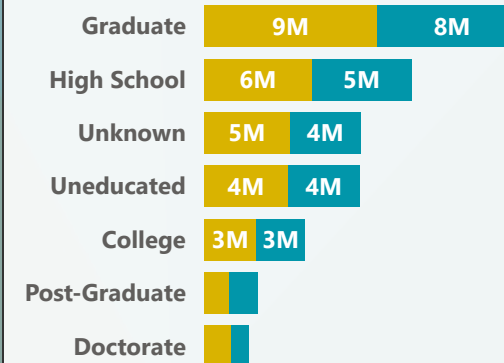
Dependent Count



Marital Status



Education Level



Credit Card Transaction Report

Total Revenue
55.4M

Total Interest
7.9M

Transaction Amount
45M

Transaction Count
657K

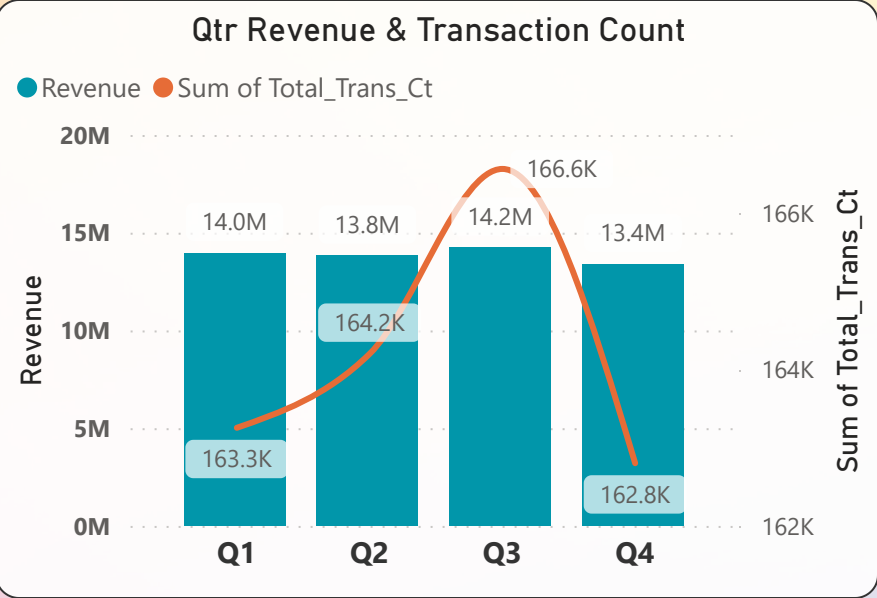
Card_Category	Revenue	Sum of Interest_Earned	Sum of Annual_Fees
Blue	4,62,34,849.0	65,08,880.0	26,89,925
Silver	55,86,343.0	8,12,092.0	1,87,505
Gold	24,54,073.0	3,73,785.0	56,210
Platinum	11,35,608.0	1,61,629.0	20,665
Total	5,54,10,873.0	78,56,386.0	29,54,305

Q4

Q3

Q2

Q1



Week_Start_Date

All

M

F

Low

Mid

High

Platinum

Gold

Silver

Blue

