






**CG Light
Enterprises**


BRANDING/OEM FACILITY ON ALL PRODUCTS AVAILABLE.

Note: - SKD doesn't include B22Cap,PackingBox, Screw etc.
In ready bulb we are using compulsory ALUMINIUM B22 CAP.

|  Printing charge 0.50 Rs/Pc Extra | 01) AC DC RECHARGEABLE LED BULB (3 TO 4 HOURS BACKUP) | | | | | | |
|--|---|-----|---------|---------------|---------|-----|-----------------------------|
| | WATT | SKD | HOUSING | MCPCB+ DRIVER | BATTERY | BOX | READY W/O WARRANTY WITH BOX |
| | 9W | 131 | 16 | 65 | 50 | 4 | 145 |
| | 9W/12W | 141 | 16 | 75 | 50 | 4 | 155 |
| | | | | | | | 168 (1Y) |
| | | | | | | | 178 (1Y) |

|  Printing charge 1 Rs/Pc Extra | 02) DOME TYPE HIGH WATTAGE LED BULB (AL BODY + HPF DOB SPD DRIVER) | | | | | |
|---|--|-----|---------|----------------|-----|-----------------------------|
| | WATT | SKD | HOUSING | MCPCB + DRIVER | BOX | READY P/P WARRANTY WITH BOX |
| | 30W (T-100) | 101 | 35 | 66 | 10 | 145 |
| | 40W (T-120) | 135 | 55 | 80 | 12 | 190 |
| | 50W (T-140) | 172 | 72 | 100 | 16 | 233 |
| | 70W (T-160) | 350 | - | - | 20 | 425 |

|  Printing charge 0.50 Rs/Pc Extra | 03) SYSKA TYPE 270* LED BULB (ALUMINIUM BODY + HPF DOB SPD DRIVER) | | | | | |
|--|--|-------|---------|----------------|------|-----------------------------|
| | WATT | SKD | HOUSING | MCPCB + DRIVER | BOX | READY P/P WARRANTY WITH BOX |
| | 3W (A55) | 17.9 | 5.15 | 12.75 | 1.8 | 35 |
| | 5W (A55) | 17.9 | 5.15 | 12.75 | 1.8 | 35 |
| | 7W (A55) | 17.9 | 5.15 | 12.75 | 1.8 | 35 |
| | 9W (16B.SG) | 18.25 | 5.25 | 13 | 1.8 | 36 |
| | 12W (A60) | 31.5 | 9 | 22.5 | 3.25 | 55 |
| | 15W (A70) | 45 | 18 | 27 | 3.25 | 70 |
| | 18W/20W (A80) | 61 | 23 | 38 | 3.5 | 92 |
| | 23W (A95) | 102 | - | - | 5 | 132 |



|  Printing charge 0.50 Rs/Pc Extra | 04) NIGHT LAMPS | | |
|--|-----------------|---------------|----------------------------|
| | WATT | READY W/O BOX | READY WITH BLISTER PACKING |
| | 0.5W Round | 7 | 20 |



| 05) B22 CAP/E27 CAP RATES (MOQ-200 Pcs) | | | | | |
|---|---------------|-----------------|-------------|-------------------|----------|
| AL W/O WIRE | AL SHORT WIRE | NICKEL W/O WIRE | E27(NICKEL) | AL RIVIT W/O WIRE | B22 WIRE |
| 1 | 1.5 | 2 | 2.5 | 1.3 | 0.2 |




IF YOU ARE TAKING RAW MATERIAL THEN THIS MACHINE AND TOOLS ARE REQUIRED FOR ASSEMBLING.

| Products | Rates |
|----------------------------------|---------|
| Punching machine | 712 |
| Tikki press machine | 1512 |
| Heatsink compound(1kg - 1TC/2TC) | 437/612 |
| Screw fitting machine | 1512 |
| Soldering iron branded 25W/50W | 292/412 |
| Soldering wire (250gms. A Grade) | 362 |
| Soldering wire (500gms. B Grade) | 462 |
| Silicon Thermal (150gms) | 162 |

| | | | | | | | |
|--------------------------|------|----------------------------|------------|--------------|-----|--------------|----|
| Screw ACDC/Hammer | 162 | Hot Gun | 742 | Screw | 112 | Cutter | 82 |
| - | - | Shrink | 262 Per KG | Flux | 32 | Screw driver | 42 |
| MCPCB Testing Machine | 1712 | Hot Plate | 712 | Multimeter | 312 | MOV | 2 |
| Driver Tester/Watt Meter | 4012 | Fixture Stand for Printing | 1812 | Aging Holder | 52 | Fuse | 1 |


| <div>    </div> <div>Printing charge 1 Rs/Pc Extra</div> | 06) T-5 HPF LED TUBELIGHT PREMIUM QUALITY | | | | | | | |
|--|---|------|---------|-------|--------|----------|-----------------|----------------------------------|
| | WATT | SKD | HOUSING | MCPCB | DRIVER | FULL BOX | WIRE SET (ZHFR) | READY P/P WARRANTY WITH FULL BOX |
| | 5W | 37 | 12 | 7 | 18 | 3 | 3 | 62 |
| | 5W CLR | 38 | 12 | 8 | 18 | 3 | 3 | 63 |
| | 10W | 52 | 19 | 15 | 18 | 4 | 4 | 77 |
| | 10W CLR | 54 | 19 | 17 | 18 | 4 | 4 | 79 |
| | 20W (1090MM) | 57.5 | 21 | 18.5 | 18 | 5 | 4.5 | 80 |
| | 20W CLR | 63 | 21 | 24 | 18 | 5 | 4.5 | 85 |
| | 24W (1130MMX32MM) | 78 | 26 | 25 | 27 | 5 | 4.5 | 102 |

| <div>    </div> <div>Printing charge 1 Rs/Pc Extra</div> | 07) T-8 HPF LED TUBELIGHT PREMIUM QUALITY | | | | | | | |
|---|---|-----|---------|-------|--------|----------|----------|---------------------------|
| | WATT | SKD | HOUSING | MCPCB | DRIVER | FULL BOX | WIRE SET | READY P/P WARRANTYWITHBOX |
| | 40W PVC | 141 | 50 | 43 | 48 | 8 | 4.5 | 190 |

| <div>    </div> <div>Printing charge 2 Rs/Pc Extra</div> | 08) LED FLOOD LIGHT GM MODEL | | | | | | |
|---|------------------------------|-------|------------|--------------------------|---------------------------------|--------------------------------|-----|
| | WATT | MCPCB | MCPCB SIZE | DRIVER 2 YR WARRANTY 6KV | READY WITH 2 YR WARRANTY SQUARE | READY WITH 2 YR WARRANTY ROUND | PKG |
| | 30W | 33 | 90x60 | 90(4KV) | - | 382 | 30 |
| | 50W | 64 | 90x133 | 100 | 512 | 537 | 20 |
| | 100W | 95 | 100x140 | 200 | 762 | 827 | 16 |
| | 150W | 150 | 125x180 | 300 | 1092 | 1187 | 10 |
| | 200W | 220 | 155x230 | 400 | 1513 | 1612 | 8 |
| | 250W | 325 | 200x260 | 500 | 2242 | 2262 | 5 |
| | 300W | 360 | 200x260 | 600 | 2392 | 2412 | 5 |
| | 400w | 610 | 250X390 | 800 | 3892 | 2712 | 4 |

MOQ
50 Pcs

LIFE
2 Year
WARRANTY



Printing charge 2 Rs/Pc Extra


09) LED STREET LIGHT LENSE DIAMOND MODEL

| WATT | HOUSING | MCPCB | MCPCB SIZE | DRIVER 2 YR WARRANTY | READY WITH 2 YR WARRANTY WITH BOX | PKG |
|------|---------|-------|------------|----------------------|-----------------------------------|-----|
| 24W | 140 | 28 | 55X120 | 82 | 252 | 50 |
| 36W | 170 | 50 | 70X143 | 102 | 352 | 30 |
| 50W | 220 | 80 | 90X171 | 112 | 452 | 20 |
| 72W | 230 | 85 | 90X171 | 192 | 562 | 20 |
| 100W | 380 | 130 | 200X142 | 212 | 842 | 10 |
| 150W | 410 | 235 | 200X142 | 312 | 1072 | 10 |

Printing charge 2 Rs/Pc Extra

MOQ
50 Pcs

LIFE
2 Year




Printing charge 2 Rs/Pc Extra


10) LED STREET LIGHT LENSE MODEL

| WATT | HOUSING | MCPCB | MCPCB SIZE | DRIVER 2 YR WARRANTY | READY WITH 2 YR WARRANTY WITH BOX | PKG |
|------|---------|-------|------------|----------------------|-----------------------------------|-----|
| 24W | 130 | 28 | 60x110 | 82 | 262 | 50 |
| 36W | 160 | 50 | 86X143 | 99 | 347 | 50 |
| 50W | 205 | 80 | 105X166 | 112 | 447 | 30 |
| 72W | 290 | 85 | 110X163 | 192 | 612 | 20 |
| 100W | 490 | 130 | 143X190 | 212 | 912 | 10 |
| 150W | 730 | 235 | 155X265 | 312 | 1362 | 10 |


Printing charge 2 Rs/Pc Extra

| <div><div><div>MOQ 50 Pcs</div><div>LIFE 2 Year</div></div><div></div><div>Printing charge 2 Rs/Pc Extra</div></div> | 11) LED HIGHBAY LIGHT | | | | | | | |
|--|-----------------------|---------|-------|------------|----------------------|-----------------------------------|--------------|-----|
| | WATT | HOUSING | MCPCB | MCPCB SIZE | DRIVER 2 YR WARRANTY | READY WITH 2 YR WARRANTY WITH BOX | AL REFLECTOR | PKG |
| | 50W | 350 | 92 | 133X133 | 132 | 712 | 200 | 15 |
| | 100W | 660 | 170 | 173X173 | 252 | 1162 | 250 | 10 |
| | 150W | 1000 | 320 | 260X260 | 372 | 1892 | 300 | 6 |
| | 200W | 1000 | 345 | 260x260 | 492 | 2122 | 300 | 6 |
| | 250W | 1650 | 425 | 260X260 | 612 | 3012 | 300 | 4 |
| | 300W | 1650 | 450 | 260x260 | 732 | 3192 | 300 | 4 |

Printing charge 2 Rs/Pc Extra

|  <div> <div>MOQ 50 Pcs</div> <div>LIFE 2 Year</div> </div> | 12) BACK LIT SYSKA TYPE CONCEALED PANEL | | | |
|--|---|--------------------|-----|--------------------|
| | WATT | CUTOUT (IN INCHES) | BOX | READY WITH BOX P/P |
| | 8W | 4X4 | 8 | 112 |
| | 15W | 6X6 | 9 | 147 |
| | 22W | 8X8 | 13 | 222 |

Printing charge 1 Rs/Pc Extra

| <div><div>MOQ 50 Pcs</div><div>LIFE 2 Year</div></div> <div></div> <div>Printing charge 1 Rs/Pc Extra</div> | 13) BACK LIT SYSKA TYPE SURFACE PANEL | | | | |
|--|---------------------------------------|------------------|-----|------|--------------------|
| | WATT | SIZE (IN INCHES) | BOX | RING | READY WITH BOX P/P |
| | 8W | 4X4 | 8 | 20 | 132 |
| | 15W | 6X6 | 9 | 30 | 177 |
| | 22W | 8X8 | 13 | 40 | 262 |

Printing charge 1 Rs/Pc Extra

| 14) LED SLIM/CONCEALED PANEL PREMIUM QUALITY | | | |
|--|--------------------|-----|--------------------|
| WATT | CUTOUT (IN INCHES) | BOX | READY WITH BOX P/P |
| 4W | 3x3 | 6 | 102 |
| 8W | 4x4 | 8 | 122 |
| 15W | 6x6 | 9 | 157 |
| 22W | 8x8 | 13 | 222 |



Printing charge 1 Rs/Pc Extra

| 15) LED SURFACE PANEL PREMIUM QUALITY | | | |
|---------------------------------------|------------------|-----|--------------------|
| WATT | Size (IN INCHES) | BOX | READY WITH BOX P/P |
| 8W | 4x4 | 8 | 152 |
| 15W | 6x6 | 9 | 212 |
| 22W | 8x8 | 13 | 292 |



Printing charge 1 Rs/Pc Extra

| 16) 2 IN 1 LED SLIM/CONCEALED PANEL | | | | |
|-------------------------------------|--------------------|----------|-----|--------------------|
| WATT | CUTOUT (IN INCHES) | COLOUR | BOX | READY WITH BOX P/P |
| 3+3W | 4x4 | BLUE | 8 | 137 |
| 6+3W | 5x5 | BLUE | 9 | 172 |
| 12+4W | 6x6 | BLUE/PGB | 13 | 242 |



Printing charge 1 Rs/Pc Extra

| 17) 3 IN 1 LED SLIM/CONCEALED PANEL | | | | |
|-------------------------------------|--------------------|----------|-----|--------------------|
| WATT | CUTOUT (IN INCHES) | COLOUR | BOX | READY WITH BOX P/P |
| 8W | 4x4 | WH+WW+NW | 8 | 147 |
| 15W | 6x6 | WH+WW+NW | 9 | 197 |
| 22W | 8x8 | WH+WW+NW | 13 | 272 |



Printing charge 1 Rs/Pc Extra

| 18) LED COB LIGHT SPOT LIGHT | | | |
|------------------------------|-------------|-------|--------------------|
| WATT | Models | COLOR | READY WITH BOX P/P |
| 1W | BUTTON | All | 47 |
| 2W | BUTTON | All | 42 |
| 3W | BUTTON | All | 72 |
| 3W | PVC MOVABLE | ww | 62 |
| 6W | PVC MOVABLE | ww | 77 |
| 3W | AL MOVABLE | ww | 127 |
| 7W | AL MOVABLE | ww | 202 |
| 12W | AL MOVABLE | ww | 272 |
| 15W | AL MOVABLE | ww | 332 |



Printing charge 1 Rs/Pc Extra


Ready to Power Up? At CG LIGHT ENTERPRISES,

we're dedicated to providing high-quality lighting products and solutions that brighten your spaces and exceed your expectations. Whether you're enhancing your home, office, or business, our expert team is here to help you find the perfect lighting for every need.

📞 **Contact Us Today**
Phone: 9167847923
Email: info@cglights.com
Website: cglights.com

💡 **Visit Us Kisan Nager No 2, Thane West, 400604**

Thank you for choosing CG Lights Enterprises – your trusted partner in power and performance.

| BANK DETAILS | |
|------------------------------------|---|
| BANK NAME : UNITY BANK |  |
| ACCOUNT NAME: CG LIGHT ENTERPRISES | |
| AC NO : 004911991000055 | |
| IFSC CODE : UNBA0000049 | |
| BRANCH NAME : WAGLE ESTATE 400604 | |
| AC TYPE : CURRENT ACCOUNT | |