

You can access the user website from the following link.

<https://fourthassignmentgroup16.onrender.com>

[Log In](#) [Sign Up](#) [About](#)

You can register from the top right corner or login with existing alumnodb-alumnodb credentials.

## KahootClone

Username : onurtaskin [Log Out](#) [List of your questionnaires](#) [Create new questionnaire](#)

### Your Last 5 Questionnaires

- son  
[View Details](#) [Add Question](#) [Create Game](#)
- asdads  
[View Details](#) [Add Question](#) [Create Game](#)
- Benim sorularim  
[View Details](#) [Add Question](#) [Create Game](#)

On this page, you can see the last 5 questionnaires you have used, and if you want, you can add new questionnaires, view the details of existing ones, and start new games with them.

## son

- q1 - [View Details](#)
- q2 - [View Details](#)

[Add Question to this Questionnaire](#) ---- [Edit Questionnaire](#) ---- [Delete Questionnaire](#) ---- [Your all Questionnaires](#) --- [Create Game with this Questionnaire](#)

This page displays the details of a questionnaire, and from here you can navigate to pages where you can add new questions, delete or update existing questions.

## Game 563468 Created

Questionnaire Title: son

Participants list:

START THE GAME

When you create a new game, this page will appear. The large number written is the publicId of the game and it is required for participants to join the game. Additionally, you can also see the names of the participants who have joined the game, and start the game.

Question : q1

☐ a1

☐ a2

☐ a3

Countdown

4

This is the page where questions and their corresponding answers are displayed.

## Leaderboard

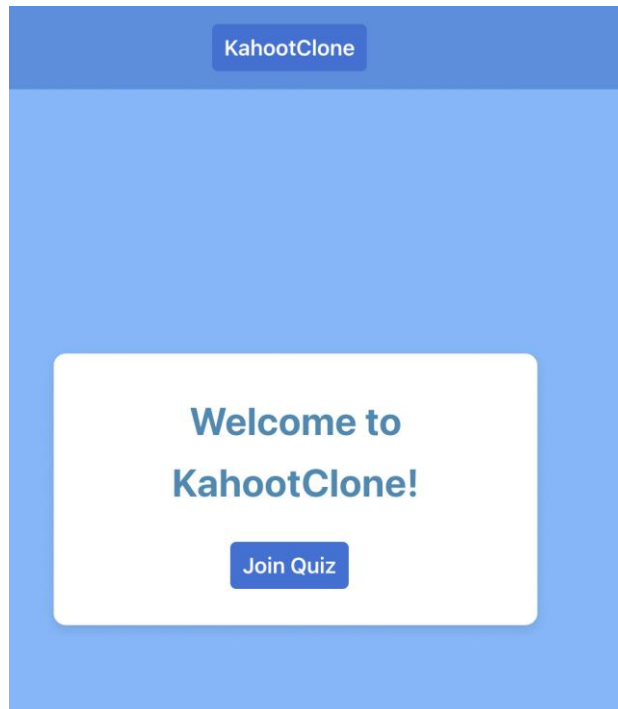
Rank

Username

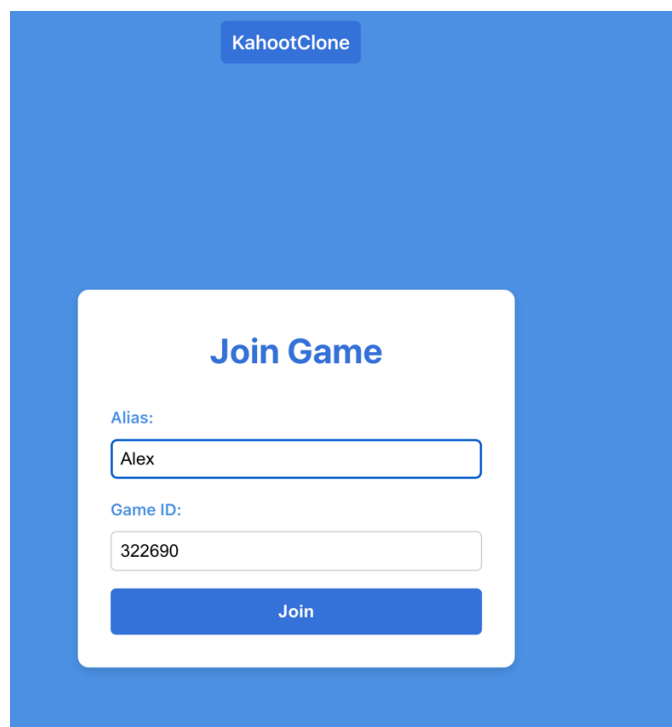
Score

[Next question](#)

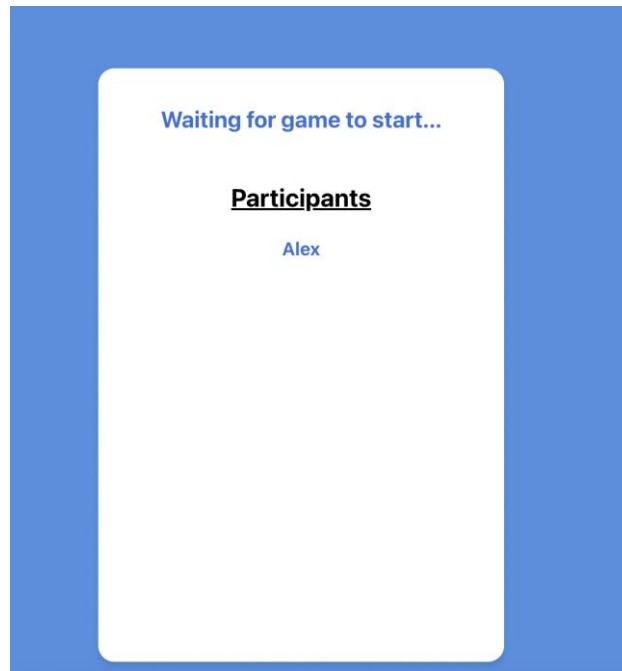
There is a page that shows the leaderboard of participants after each question. Additionally, this page is also shown when the game is finished.



In this part of the project, vue.js is used. You can access this page using the link <https://FourthAssignmentVue16.onrender.com>



You can join the game by entering the public Id and your name.



After joining the game, you will be redirected to a page where you will wait for the game to start. Here you can see the names of the participants.



A countdown starts after the game is started for you to prepare.

The image shows a quiz interface with a light blue background. At the top, there is a dark blue header bar containing the text "Question 1: q1". Below this, there are three colored buttons representing answer choices: a red button labeled "a1", a blue button labeled "a2", and a green button labeled "a3". At the bottom of the interface, there is a yellow bar containing the text "Countdown: 2".

The page where you see the question and answer choices is a one-time opportunity to answer, meaning you only have one chance to provide an answer.

## Previous Question

---

q1

## Correct Answer

---

a1

**Your answer is correct!!**

The page where you receive feedback according to the accuracy of your answer. If your answer is wrong, you can see the correct answer.

1

Alex

0

Rank	Alias	Points
1	Alex	0

This page shows the leaderboard of a game, where participants' scores are listed in descending order. The participant with the highest score is ranked first on the leaderboard.