

ROAD ACCIDENT ANALYSIS

Road Surface

All

Weather Conditions

All

Total CY Casualties

195.7K

-11.9%

Total CY Accidents

144.4K

-11.7%

CY Fatal Casualties

2.9K

-33.3%

CY Serious Casualties

27.0K


-16.2%

CY Slight Casualties

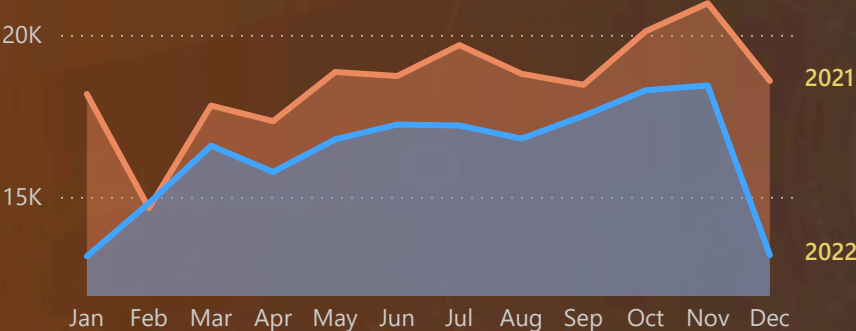
165.8K

-10.6%

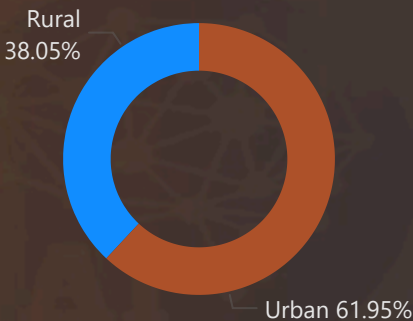
Casualties by Vehicle Type

	Agricultural	399.00
	Bus	6573.00
	Car	155804.00
	Motorcycle	15610.00
	Others	1446.00
	Van	15905.00

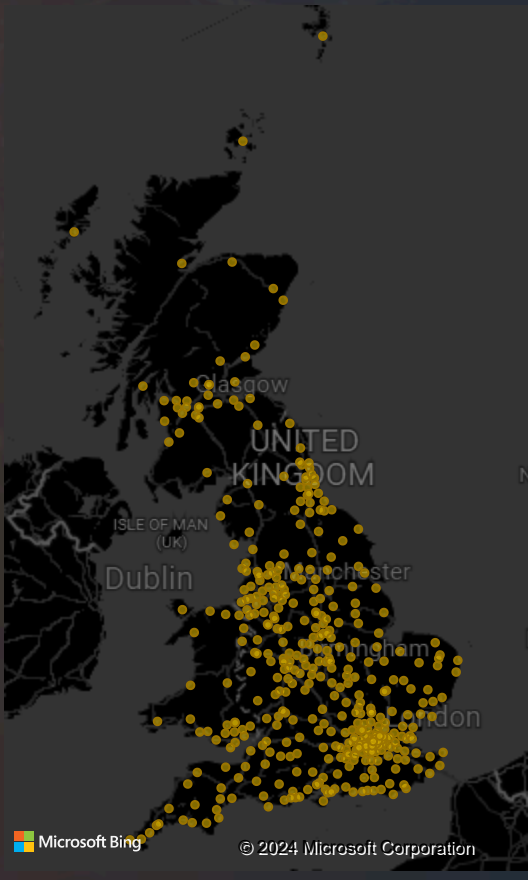
CY Casualties vs PY Casualties Monthly Trend



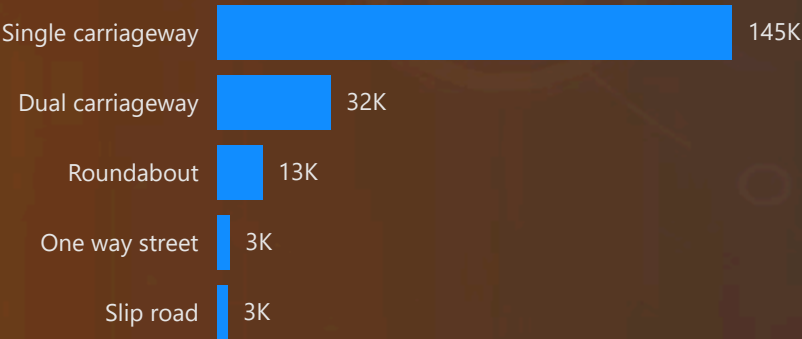
Casualties by Urban/Rural



Casualties by Location



Casualties by Road Type



Casualties by Light Condition

