

Credit Card Transaction Report

Q3

Q1

Q2

Q4

Week_Start_Date

All

Interest Earned

8M

Revenue

55M

Transaction
Amount

45M

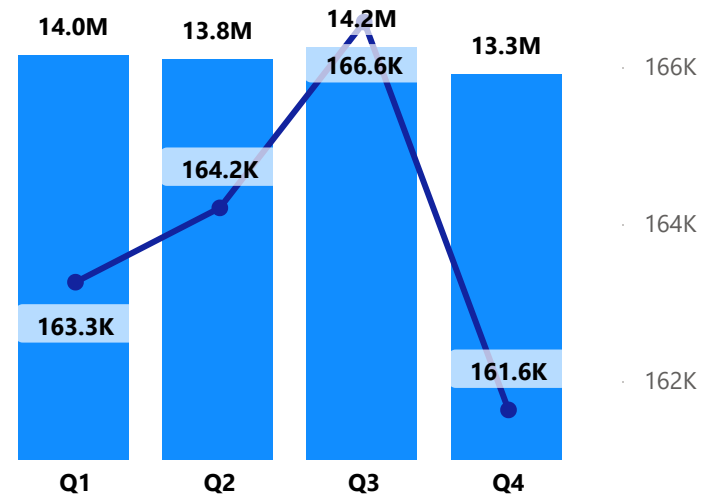
Transaction
Volume

656K

Card_Category	Sum of Revenue	Sum of Total_Trans_Amt	Sum of Interest_Earned
Blue	4,61,39,397.74	36957875	64,95,887.74
Gold	24,54,072.16	2024078	3,73,784.16
Platinum	11,35,608.05	953314	1,61,629.05
Silver	55,86,332.28	4586746	8,12,081.28
Total	5,53,15,410.23	44522013	78,43,382.23

Revenue and Total_Trans_Vol by Qtr

● Sum of Revenue ● Sum of Total_Trans_Vol



M

F

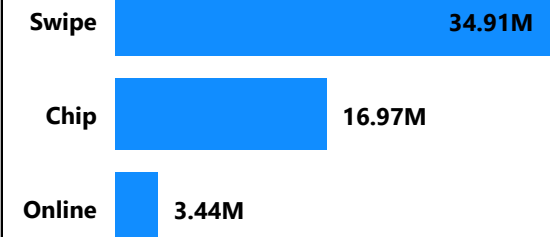
Platinum

Gold

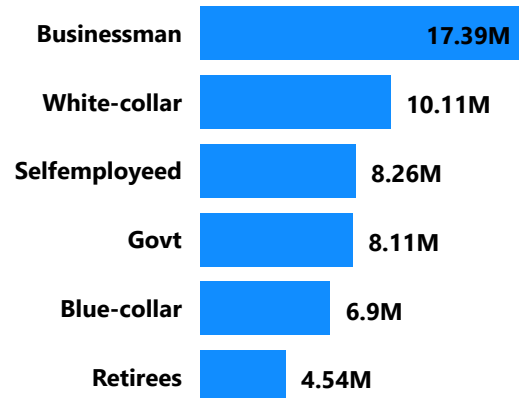
Silver

Bl...

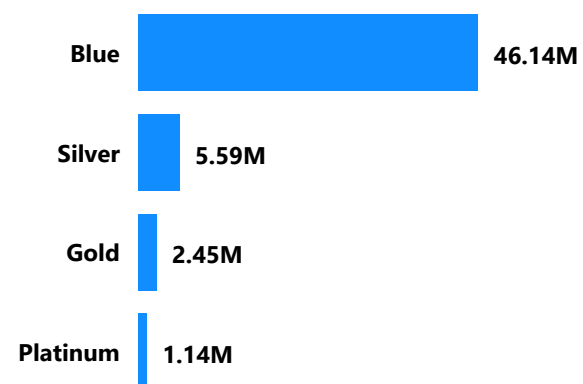
Revenue by Exp Type



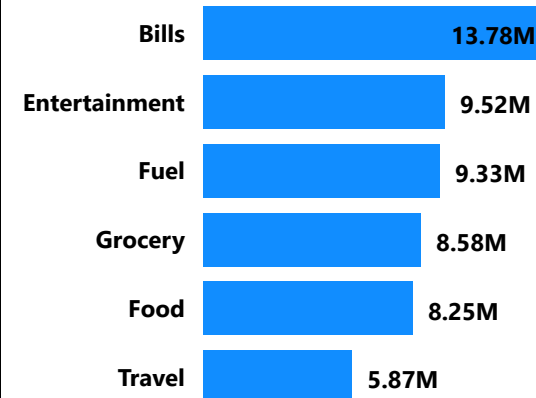
Revenue by Job Type



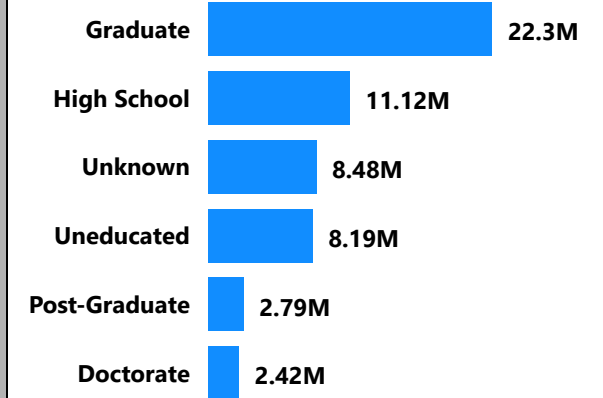
Revenue by Card Type



Revenue by Exp Type



Revenue by Education Type



Credit Card Customer Report

Q3

Q1

Q2

Q4

Week_Start_Date

All

M

F

Platinum

Gold

Silver

Bl...

Interest Earned

8M

Revenue

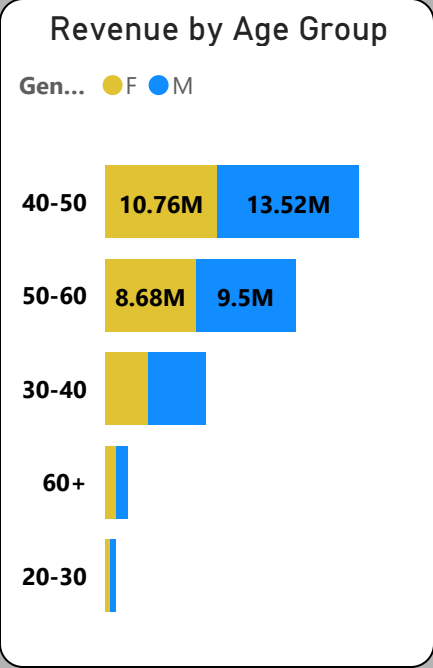
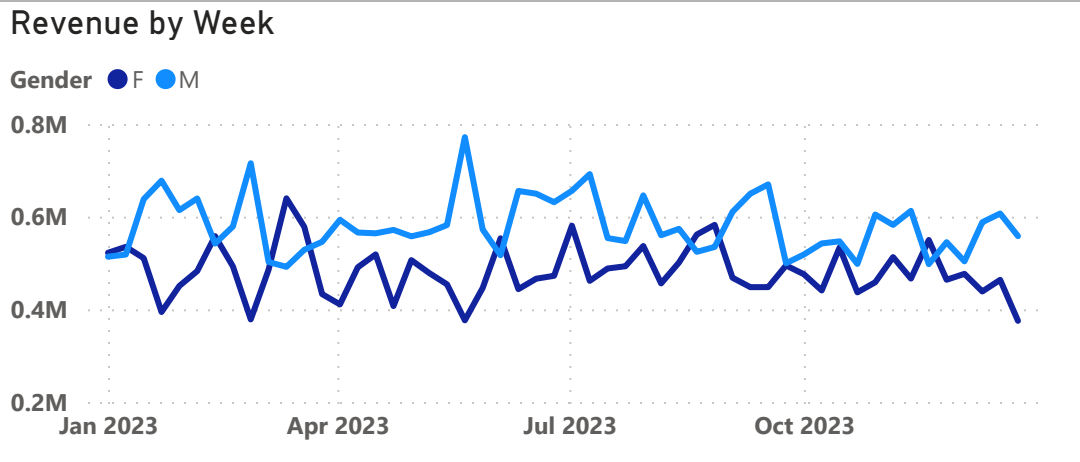
55M

Income

576M

CSS

3.2



Customer_Job	Sum of Revenue	Sum of Income	Sum of Interest_Earned
Blue-collar	69,04,278.57	72262158	9,52,800.57
Businessman	1,73,87,832.31	186959919	25,39,390.31
Govt	81,11,701.37	88773989	11,60,016.37
Retirees	45,35,184.24	48675030	6,30,359.24
Selfemployeed	82,61,757.81	75313288	11,19,741.81
Total	5,53,15,410.23	575914439	78,43,382.23

