liuxs@shanghaitech.edu.cn

lxjneuro@csu.edu.cn

Dears Dr Xuejun Li and Dr Xue-Song Liu,

I am writing to kindly request your help with a few (possibly bug) issues we have encountered with the UCSCXenaShiny APP.

The application has been essential for both expediting analysis and training students.

We run the APP from RStudio (2021.09.1 Build 372 in Windows 10).

We encountered three issues with the download of PDF and png plots for the following Quick PanCan Analysis functionalities:

Quick PanCan Analysis – TCGA Survival Analysis

Problem 1.1: PDF and png downloads are corrupted

Problem 1.2: The "number at risk" and "Number of censoring" tables do not plot in R Studio.

Quick PanCan Analysis – PCAWG Molecular Profile Cox Analysis

Problem 2.1: the download bottom for PDF or png does not appear.

Quick PanCan Analysis – PCAWG – Survival Analysis

Problem 3.1: PDF and png downloads are corrupted (PDF) or empty (png).

I reproduced the issues in several PC and notebooks.

I am attaching the print screen views of the errors.

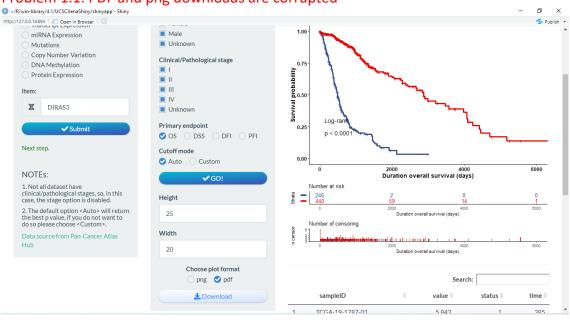
I much appreciate your help with these issues.

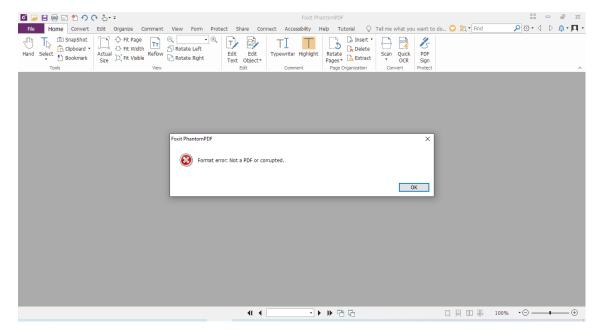
Kindly yours.

Enrique

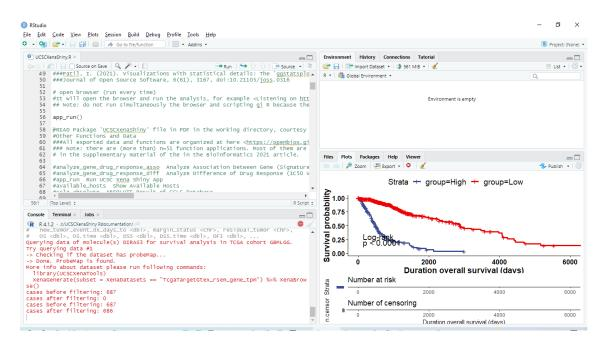
Issue 1Quick PanCan Analysis – TCGA Survival Analysis Browser view

Problem 1.1: PDF and png downloads are corrupted





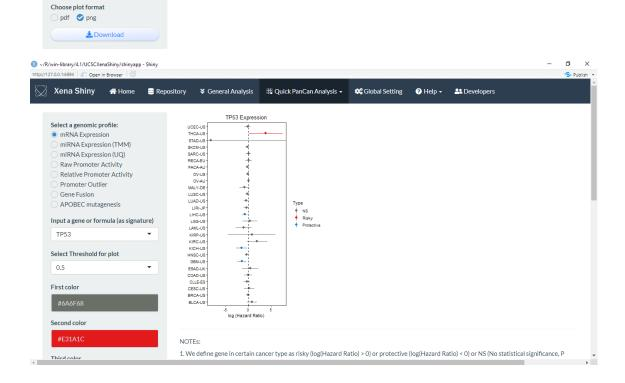
Corresponding view in RStudio (2021.09.1 Build 372 in Windows 10) Problem 1.2: Note that the "number at risk" and "Number of censoring" tables do not plot in R Studio

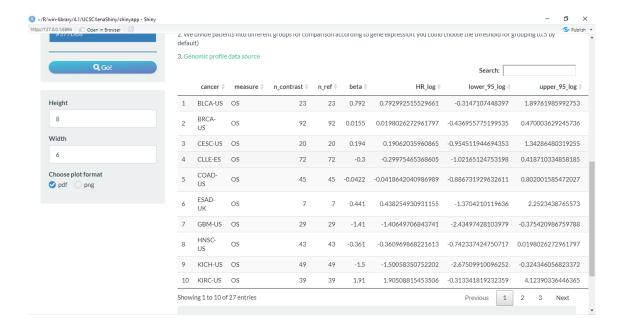


Issue 2

Quick PanCan Analysis – PCAWG Molecular Profile Cox Analysis Browser view

Problem 2.1: download bottom for PDF or png does not appear.





Issue 3

Quick PanCan Analysis – PCAWG – Survival Analysis

Browser view

Problem 3.1: PDF and png downloads are corrupted (PDF) or empty (png).

