

Nogales 1 01.1

Statistics	TOTAL	Election Day	Provisional	Early Vote
Registered Voters - Total	609			
Ballots Cast - Total	307	100	4	203
Ballots Cast - Blank	26	14	1	11
Voter Turnout - Total	50.41%			

Presidential Electors

Vote For 1

	TOTAL	VOTE %	Election Day	Provisional	Early Vote
DEM HARRIS/WALZ	214	71.33% <div><div></div></div>	65	1	148
REP TRUMP/VANCE	80	26.67% <div><div></div></div>	30	3	47
LBT OLIVER/TER MAAT	3	1.00% <div><div></div></div>	1	0	2
GRN STEIN/WARE	1	0.33% <div><div></div></div>	0	0	1
Write-In Totals	2	0.67% <div><div></div></div>	0	0	2
Write-In: PSL DE LA	2	0.67% <div><div></div></div>	0	0	2
Write-In: CON SKOUSEN/COMBS	0	0.00% <div><div></div></div>	0	0	0
Write-In: Invalid Write-In	0	0.00% <div><div></div></div>	0	0	0
Write-In: IND AYYADURAI/ELLIS	0	0.00% <div><div></div></div>	0	0	0
Write-In: NON	0	0.00% <div><div></div></div>	0	0	0
Write-In: IND SHELTON/SERRA	0	0.00% <div><div></div></div>	0	0	0
Not Assigned	0	0.00% <div><div></div></div>	0	0	0
Total Votes Cast	300	100.00% <div><div></div></div>	96	4	200
Overvotes	5		3	0	2
Undervotes	2		1	0	1
Contest Totals	307		100	4	203

U.S. Senator

Vote For 1

	TOTAL	VOTE %	Election Day	Provisional	Early Vote
DEM GALLEGOS, RUBEN	220	74.07% <div><div></div></div>	65	1	154
REP LAKE, KARI	60	20.20% <div><div></div></div>	24	3	33
GRN QUINTANA, EDUARDO	17	5.72% <div><div></div></div>	7	0	10
Write-In Totals	0	0.00% <div><div></div></div>	0	0	0
Write-In: Invalid Write-In	0	0.00% <div><div></div></div>	0	0	0
Write-In: REP PROSSER, JANNIE "JANNIE"	0	0.00% <div><div></div></div>	0	0	0
Write-In: LBT WILLIAMS, SARAH	0	0.00% <div><div></div></div>	0	0	0
Write-In: IND BECKETT,	0	0.00% <div><div></div></div>	0	0	0
Write-In: IND SANDERS,	0	0.00% <div><div></div></div>	0	0	0
Write-In: NON BOZIC, DAVID	0	0.00% <div><div></div></div>	0	0	0
Write-In: NON PETTY, SHAWN	0	0.00% <div><div></div></div>	0	0	0
Write-In: UAT RODRIGUEZ,	0	0.00% <div><div></div></div>	0	0	0
Not Assigned	0	0.00% <div><div></div></div>	0	0	0
Total Votes Cast	297	100.00% <div><div></div></div>	96	4	197
Overvotes	0		0	0	0
Undervotes	10		4	0	6
Contest Totals	307		100	4	203

Summary Results Report

General Election

November 5, 2024

OFFICIAL RESULTS

County of Santa Cruz, State of Arizona

Nogales 1 01.1

U.S. Representative in Congress Dist. 7

Vote For 1

	TOTAL	VOTE %	Election Day	Provisional	Early Vote
DEM GRIJALVA, RAÚL M.	215	72.39%	69	1	145
REP BUTIEREZ SR., DANIEL	82	27.61%	26	3	53
Write-In Totals	0	0.00%	0	0	0
Write-In: Invalid Write-In	0	0.00%	0	0	0
Not Assigned	0	0.00%	0	0	0
Total Votes Cast	297	100.00%	95	4	198
Overvotes	0		0	0	0
Undervotes	10		5	0	5
Contest Totals	307		100	4	203

State Senator Dist. 21

Vote For 1

	TOTAL	VOTE %	Election Day	Provisional	Early Vote
DEM GABALDÓN, ROSANNA	245	97.61%	78	1	166
Write-In Totals	6	2.39%	4	1	1
Write-In: Invalid Write-In	6	2.39%	4	1	1
Not Assigned	0	0.00%	0	0	0
Total Votes Cast	251	100.00%	82	2	167
Overvotes	0		0	0	0
Undervotes	56		18	2	36
Contest Totals	307		100	4	203

State Representative Dist. 21

Vote For 2

	TOTAL	VOTE %	Election Day	Provisional	Early Vote
DEM HERNANDEZ, CONSUELO	222	50.11%	65	0	157
DEM STAHL HAMILTON, STEPHANIE	149	33.63%	35	0	114
REP KIBBEY, CHRISTOPHER	71	16.03%	28	3	40
Write-In Totals	1	0.23%	0	0	1
Write-In: Invalid Write-In 1	1	0.23%	0	0	1
Write-In: Invalid Write-In 2	0	0.00%	0	0	0
Not Assigned	0	0.00%	0	0	0
Total Votes Cast	443	100.00%	128	3	312
Overvotes	0		0	0	0
Undervotes	171		72	5	94
Contest Totals	614		200	8	406

Summary Results Report
General Election
November 5, 2024

OFFICIAL RESULTS

County of Santa Cruz, State of Arizona

Nogales 1 01.1

Corporation Commissioner

Vote For 3

	TOTAL	VOTE %	Election Day	Provisional	Early Vote
DEM AGUILAR, YLENIA	213	30.96%	60	2	151
DEM HILL, JONATHON	150	21.80%	34	2	114
DEM POLACHECK, JOSHUA	136	19.77%	27	1	108
REP LOPEZ, RENE	73	10.61%	31	0	42
REP MARQUEZ PETERSON, LEA	54	7.85%	19	0	35
REP WALDEN, RACHEL	45	6.54%	14	1	30
GRN CEASE, MIKE	8	1.16%	4	0	4
GRN LUXENBERG, NINA	9	1.31%	1	0	8
Write-In Totals	0	0.00%	0	0	0
Write-In: Invalid Write-In 3	0	0.00%	0	0	0
Write-In: DEM BERTONE, FRANK	0	0.00%	0	0	0
Write-In: Invalid Write-In 1	0	0.00%	0	0	0
Write-In: Invalid Write-In 2	0	0.00%	0	0	0
Not Assigned	0	0.00%	0	0	0
Total Votes Cast	688	100.00%	190	6	492
Overvotes	3		3	0	0
Undervotes	230		107	6	117
Contest Totals	921		300	12	609

Board of Supervisors Dist. 1

Vote For 1

	TOTAL	VOTE %	Election Day	Provisional	Early Vote
DEM DAVIS, LUIS CARLOS	182	62.12%	55	2	125
REP MELENDEZ, MIKE	48	16.38%	24	1	23
IND PARRA JR., LUIS "LOUIE"	61	20.82%	18	1	42
Write-In Totals	2	0.68%	1	0	1
Write-In: Invalid Write-In	2	0.68%	1	0	1
Not Assigned	0	0.00%	0	0	0
Total Votes Cast	293	100.00%	98	4	191
Overvotes	0		0	0	0
Undervotes	14		2	0	12
Contest Totals	307		100	4	203

County Assessor

Vote For 1

	TOTAL	VOTE %	Election Day	Provisional	Early Vote
DEM RAMOS, PABLO A.	247	98.41%	82	2	163
Write-In Totals	4	1.59%	1	1	2
Write-In: Invalid Write-In	4	1.59%	1	1	2
Not Assigned	0	0.00%	0	0	0
Total Votes Cast	251	100.00%	83	3	165
Overvotes	0		0	0	0
Undervotes	56		17	1	38
Contest Totals	307		100	4	203

Summary Results Report
General Election
November 5, 2024

OFFICIAL RESULTS

County of Santa Cruz, State of Arizona

Nogales 1 01.1

County Attorney

Vote For 1

	TOTAL	VOTE %	Election Day	Provisional	Early Vote
DEM SILVA, GEORGE	240	99.59%	80	2	158
Write-In Totals	1	0.41%	0	1	0
Write-In: Invalid Write-In	1	0.41%	0	1	0
Not Assigned	0	0.00%	0	0	0
Total Votes Cast	241	100.00%	80	3	158
Overvotes	0		0	0	0
Undervotes	66		20	1	45
Contest Totals	307		100	4	203

County Recorder

Vote For 1

	TOTAL	VOTE %	Election Day	Provisional	Early Vote
DEM MORENO, ANA "ANITA"	266	99.25%	85	2	179
Write-In Totals	2	0.75%	1	1	0
Write-In: Invalid Write-In	2	0.75%	1	1	0
Not Assigned	0	0.00%	0	0	0
Total Votes Cast	268	100.00%	86	3	179
Overvotes	0		0	0	0
Undervotes	39		14	1	24
Contest Totals	307		100	4	203

County School Superintendent

Vote For 1

	TOTAL	VOTE %	Election Day	Provisional	Early Vote
DEM VELÁSQUEZ, ALFREDO I.	263	98.87%	85	3	175
Write-In Totals	3	1.13%	2	1	0
Write-In: Invalid Write-In	3	1.13%	2	1	0
Not Assigned	0	0.00%	0	0	0
Total Votes Cast	266	100.00%	87	4	175
Overvotes	0		0	0	0
Undervotes	41		13	0	28
Contest Totals	307		100	4	203

County Sheriff

Vote For 1

	TOTAL	VOTE %	Election Day	Provisional	Early Vote
DEM HATHAWAY, DAVID	223	76.90%	78	1	144
IND ARNOLD, TRAVIS	67	23.10%	14	3	50
Write-In Totals	0	0.00%	0	0	0
Write-In: Invalid Write-In	0	0.00%	0	0	0
Not Assigned	0	0.00%	0	0	0
Total Votes Cast	290	100.00%	92	4	194
Overvotes	0		0	0	0
Undervotes	17		8	0	9
Contest Totals	307		100	4	203

Nogales 1 01.1

County Treasurer

Vote For 1

	TOTAL	VOTE %	Election Day	Provisional	Early Vote
DEM PAZ, ALEJANDRO	251	93.31%	86	2	163
Write-In Totals	18	6.69%	1	1	16
Write-In: IND ROMERO, CAROLA	17	6.32%	1	0	16
Write-In: Invalid Write-In	1	0.37%	0	1	0
Not Assigned	0	0.00%	0	0	0
Total Votes Cast	269	100.00%	87	3	179
Overvotes	0		0	0	0
Undervotes	38		13	1	24
Contest Totals	307		100	4	203

Justice of the Peace

Vote For 1

	TOTAL	VOTE %	Election Day	Provisional	Early Vote
DEM OLAIZ, ADRIANA	210	72.16%	76	1	133
IND SEDGWICK, RACHAEL	77	26.46%	17	3	57
Write-In Totals	4	1.37%	0	0	4
Write-In: Invalid Write-In	4	1.37%	0	0	4
Not Assigned	0	0.00%	0	0	0
Total Votes Cast	291	100.00%	93	4	194
Overvotes	0		0	0	0
Undervotes	16		7	0	9
Contest Totals	307		100	4	203

Retain Justice Bolick

Vote For 1

	TOTAL	VOTE %	Election Day	Provisional	Early Vote
YES	152	55.68%	56	0	96
NO	121	44.32%	34	3	84
Total Votes Cast	273	100.00%	90	3	180
Overvotes	0		0	0	0
Undervotes	34		10	1	23
Contest Totals	307		100	4	203

Retain Justice King

Vote For 1

	TOTAL	VOTE %	Election Day	Provisional	Early Vote
YES	153	57.52%	62	1	90
NO	113	42.48%	29	2	82
Total Votes Cast	266	100.00%	91	3	172
Overvotes	0		0	0	0
Undervotes	41		9	1	31
Contest Totals	307		100	4	203

Nogales 1 01.1

Judge of the Superior Court Div. 2

Vote For 1

	TOTAL	VOTE %	Election Day	Provisional	Early Vote
ORTEGA, LILIANA	241	97.57%	81	1	159
Write-In Totals	6	2.43%	4	1	1
Write-In: Invalid Write-In	6	2.43%	4	1	1
Not Assigned	0	0.00%	0	0	0
Total Votes Cast	247	100.00%	85	2	160
Overvotes	0		0	0	0
Undervotes	60		15	2	43
Contest Totals	307		100	4	203

NUSD#1 Board Member

Vote For 3

	TOTAL	VOTE %	Election Day	Provisional	Early Vote
DOYLE, JOHN	98	14.85%	24	3	71
HOLMAN, DIANNA	90	13.64%	30	0	60
LÓPEZ, CÉSAR	135	20.45%	49	0	86
LUCERO, GREG	92	13.94%	16	0	76
QUINTERO, MAYRA	118	17.88%	41	0	77
RUIZ, MANUEL "MANNY"	124	18.79%	40	2	82
Write-In Totals	3	0.45%	0	0	3
Write-In: Invalid Write-In 1	2	0.30%	0	0	2
Write-In: Invalid Write-In 2	1	0.15%	0	0	1
Write-In: Invalid Write-In 3	0	0.00%	0	0	0
Not Assigned	0	0.00%	0	0	0
Total Votes Cast	660	100.00%	200	5	455
Overvotes	6		3	0	3
Undervotes	255		97	7	151
Contest Totals	921		300	12	609

Proposition 133




Vote For 1

	TOTAL	VOTE %	Election Day	Provisional	Early Vote
YES	120	43.32%	44	1	75
NO	157	56.68%	42	1	114
Total Votes Cast	277	100.00%	86	2	189
Overvotes	0		0	0	0
Undervotes	30		14	2	14
Contest Totals	307		100	4	203

Nogales 1 01.1




Proposition 134

Vote For 1

	TOTAL	VOTE %	Election Day	Provisional	Early Vote
YES	113	41.09% 	40	0	73
NO	162	58.91% 	46	2	114
Total Votes Cast	275	100.00% 	86	2	187
Overvotes	0		0	0	0
Undervotes	32		14	2	16
Contest Totals	307		100	4	203




Proposition 135

Vote For 1

	TOTAL	VOTE %	Election Day	Provisional	Early Vote
YES	112	41.33% 	43	1	68
NO	159	58.67% 	38	1	120
Total Votes Cast	271	100.00% 	81	2	188
Overvotes	0		0	0	0
Undervotes	36		19	2	15
Contest Totals	307		100	4	203




Proposition 136

Vote For 1

	TOTAL	VOTE %	Election Day	Provisional	Early Vote
YES	104	38.38% 	34	2	68
NO	167	61.62% 	49	0	118
Total Votes Cast	271	100.00% 	83	2	186
Overvotes	0		0	0	0
Undervotes	36		17	2	17
Contest Totals	307		100	4	203

Proposition 137




Vote For 1

	TOTAL	VOTE %	Election Day	Provisional	Early Vote
YES	84	30.55% 	33	1	50
NO	191	69.45% 	51	1	139
Total Votes Cast	275	100.00% 	84	2	189
Overvotes	0		0	0	0
Undervotes	32		16	2	14
Contest Totals	307		100	4	203

Nogales 1 01.1




Proposition 138

Vote For 1

	TOTAL	VOTE %	Election Day	Provisional	Early Vote
YES	67	24.36% 	30	1	36
NO	208	75.64% 	55	1	152
Total Votes Cast	275	100.00% 	85	2	188
Overvotes	0		0	0	0
Undervotes	32		15	2	15
Contest Totals	307		100	4	203




Proposition 139

Vote For 1

	TOTAL	VOTE %	Election Day	Provisional	Early Vote
YES	173	62.23% 	51	1	121
NO	105	37.77% 	37	2	66
Total Votes Cast	278	100.00% 	88	3	187
Overvotes	1		0	0	1
Undervotes	28		12	1	15
Contest Totals	307		100	4	203




Proposition 140

Vote For 1

	TOTAL	VOTE %	Election Day	Provisional	Early Vote
YES	151	54.71% 	50	1	100
NO	125	45.29% 	35	1	89
Total Votes Cast	276	100.00% 	85	2	189
Overvotes	0		0	0	0
Undervotes	31		15	2	14
Contest Totals	307		100	4	203

Proposition 311




Vote For 1

	TOTAL	VOTE %	Election Day	Provisional	Early Vote
YES	194	70.04% 	60	3	131
NO	83	29.96% 	26	0	57
Total Votes Cast	277	100.00% 	86	3	188
Overvotes	0		0	0	0
Undervotes	30		14	1	15
Contest Totals	307		100	4	203

Nogales 1 01.1




Proposition 312

Vote For 1

	TOTAL	VOTE %	Election Day	Provisional	Early Vote
YES	160	57.97% 	52	2	106
NO	116	42.03% 	35	0	81
Total Votes Cast	276	100.00% 	87	2	187
Overvotes	0		0	0	0
Undervotes	31		13	2	16
Contest Totals	307		100	4	203




Proposition 313

Vote For 1

	TOTAL	VOTE %	Election Day	Provisional	Early Vote
YES	172	62.77% 	59	3	110
NO	102	37.23% 	24	0	78
Total Votes Cast	274	100.00% 	83	3	188
Overvotes	0		0	0	0
Undervotes	33		17	1	15
Contest Totals	307		100	4	203




Proposition 314

Vote For 1

	TOTAL	VOTE %	Election Day	Provisional	Early Vote
YES	134	49.08% 	47	3	84
NO	139	50.92% 	39	0	100
Total Votes Cast	273	100.00% 	86	3	184
Overvotes	0		0	0	0
Undervotes	34		14	1	19
Contest Totals	307		100	4	203

Proposition 315

Vote For 1

	TOTAL	VOTE %	Election Day	Provisional	Early Vote
YES	106	39.11% 	36	3	67
NO	165	60.89% 	50	0	115
Total Votes Cast	271	100.00% 	86	3	182
Overvotes	0		0	0	0
Undervotes	36		14	1	21
Contest Totals	307		100	4	203

Nogales 2 02.1

Statistics	TOTAL	Election Day	Provisional	Early Vote
Registered Voters - Total	1,649			
Ballots Cast - Total	664	203	7	454
Ballots Cast - Blank	42	16	0	26
Voter Turnout - Total	40.27%			

Presidential Electors

Vote For 1

	TOTAL	VOTE %	Election Day	Provisional	Early Vote
DEM HARRIS/WALZ	455	70.54%	131	4	320
REP TRUMP/VANCE	182	28.22%	63	3	116
LBT OLIVER/TER MAAT	2	0.31%	0	0	2
GRN STEIN/WARE	2	0.31%	0	0	2
Write-In Totals	4	0.62%	0	0	4
Write-In: Invalid Write-In	3	0.47%	0	0	3
Write-In: PSL DE LA	1	0.16%	0	0	1
Write-In: CON SKOUSEN/COMBS	0	0.00%	0	0	0
Write-In: IND AYYADURAI/ELLIS	0	0.00%	0	0	0
Write-In: NON	0	0.00%	0	0	0
Write-In: IND SHELTON/SERRA	0	0.00%	0	0	0
Not Assigned	0	0.00%	0	0	0
Total Votes Cast	645	100.00%	194	7	444
Overvotes	16		9	0	7
Undervotes	3		0	0	3
Contest Totals	664		203	7	454

U.S. Senator

Vote For 1

	TOTAL	VOTE %	Election Day	Provisional	Early Vote
DEM GALLEGOS, RUBEN	491	75.89%	142	4	345
REP LAKE, KARI	132	20.40%	47	2	83
GRN QUINTANA, EDUARDO	23	3.55%	7	0	16
Write-In Totals	1	0.15%	0	0	1
Write-In: Invalid Write-In	1	0.15%	0	0	1
Write-In: REP PROSSER, JANNIE "JANNIE"	0	0.00%	0	0	0
Write-In: LBT WILLIAMS, SARAH	0	0.00%	0	0	0
Write-In: IND BECKETT,	0	0.00%	0	0	0
Write-In: IND SANDERS,	0	0.00%	0	0	0
Write-In: NON BOZIC, DAVID	0	0.00%	0	0	0
Write-In: NON PETTY, SHAWN	0	0.00%	0	0	0
Write-In: UAT RODRIGUEZ,	0	0.00%	0	0	0
Not Assigned	0	0.00%	0	0	0
Total Votes Cast	647	100.00%	196	6	445
Overvotes	0		0	0	0
Undervotes	17		7	1	9
Contest Totals	664		203	7	454

Nogales 2 02.1

U.S. Representative in Congress Dist. 7

Vote For 1

	TOTAL	VOTE %	Election Day	Provisional	Early Vote
DEM GRIJALVA, RAÚL M.	490	76.21%	144	4	342
REP BUTIEREZ SR., DANIEL	148	23.02%	50	2	96
Write-In Totals	5	0.78%	1	0	4
Write-In: Invalid Write-In	5	0.78%	1	0	4
Not Assigned	0	0.00%	0	0	0
Total Votes Cast	643	100.00%	195	6	442
Overvotes	1		1	0	0
Undervotes	20		7	1	12
Contest Totals	664		203	7	454

State Senator Dist. 21

Vote For 1

	TOTAL	VOTE %	Election Day	Provisional	Early Vote
DEM GABALDÓN, ROSANNA	548	97.68%	160	4	384
Write-In Totals	13	2.32%	4	0	9
Write-In: Invalid Write-In	13	2.32%	4	0	9
Not Assigned	0	0.00%	0	0	0
Total Votes Cast	561	100.00%	164	4	393
Overvotes	0		0	0	0
Undervotes	103		39	3	61
Contest Totals	664		203	7	454

State Representative Dist. 21

Vote For 2

	TOTAL	VOTE %	Election Day	Provisional	Early Vote
DEM HERNANDEZ, CONSUELO	447	48.06%	124	2	321
DEM STAHL HAMILTON, STEPHANIE	330	35.48%	86	4	240
REP KIBBEY, CHRISTOPHER	153	16.45%	47	2	104
Write-In Totals	0	0.00%	0	0	0
Write-In: Invalid Write-In 1	0	0.00%	0	0	0
Write-In: Invalid Write-In 2	0	0.00%	0	0	0
Not Assigned	0	0.00%	0	0	0
Total Votes Cast	930	100.00%	257	8	665
Overvotes	0		0	0	0
Undervotes	398		149	6	243
Contest Totals	1,328		406	14	908

Summary Results Report
General Election
November 5, 2024

OFFICIAL RESULTS

County of Santa Cruz, State of Arizona

Nogales 2 02.1

Corporation Commissioner

Vote For 3

	TOTAL	VOTE %	Election Day	Provisional	Early Vote
DEM AGUILAR, YLENIA	421	29.59%	115	3	303
DEM HILL, JONATHON	316	22.21%	83	2	231
DEM POLACHECK, JOSHUA	277	19.47%	67	1	209
REP LOPEZ, RENE	146	10.26%	40	1	105
REP MARQUEZ PETERSON, LEA	114	8.01%	30	2	82
REP WALDEN, RACHEL	110	7.73%	31	1	78
GRN CEASE, MIKE	20	1.41%	5	0	15
GRN LUXENBERG, NINA	17	1.19%	5	0	12
Write-In Totals	2	0.14%	0	0	2
Write-In: Invalid Write-In 1	2	0.14%	0	0	2
Write-In: Invalid Write-In 3	0	0.00%	0	0	0
Write-In: DEM BERTONE, FRANK	0	0.00%	0	0	0
Write-In: Invalid Write-In 2	0	0.00%	0	0	0
Not Assigned	0	0.00%	0	0	0
Total Votes Cast	1,423	100.00%	376	10	1,037
Overvotes	6		0	0	6
Undervotes	563		233	11	319
Contest Totals	1,992		609	21	1,362

Board of Supervisors Dist. 1

Vote For 1

	TOTAL	VOTE %	Election Day	Provisional	Early Vote
DEM DAVIS, LUIS CARLOS	390	61.42%	116	3	271
REP MELENDEZ, MIKE	140	22.05%	46	2	92
IND PARRA JR., LUIS "LOUIE"	100	15.75%	36	1	63
Write-In Totals	5	0.79%	0	0	5
Write-In: Invalid Write-In	5	0.79%	0	0	5
Not Assigned	0	0.00%	0	0	0
Total Votes Cast	635	100.00%	198	6	431
Overvotes	2		0	0	2
Undervotes	27		5	1	21
Contest Totals	664		203	7	454

County Assessor

Vote For 1

	TOTAL	VOTE %	Election Day	Provisional	Early Vote
DEM RAMOS, PABLO A.	575	98.12%	170	6	399
Write-In Totals	11	1.88%	1	0	10
Write-In: Invalid Write-In	11	1.88%	1	0	10
Not Assigned	0	0.00%	0	0	0
Total Votes Cast	586	100.00%	171	6	409
Overvotes	1		1	0	0
Undervotes	77		31	1	45
Contest Totals	664		203	7	454

Summary Results Report
General Election
November 5, 2024

OFFICIAL RESULTS

County of Santa Cruz, State of Arizona

Nogales 2 02.1

County Attorney

Vote For 1

	TOTAL	VOTE %	Election Day	Provisional	Early Vote
DEM SILVA, GEORGE	573	97.78%	171	6	396
Write-In Totals	13	2.22%	1	0	12
Write-In: Invalid Write-In	13	2.22%	1	0	12
Not Assigned	0	0.00%	0	0	0
Total Votes Cast	586	100.00%	172	6	408
Overvotes	2		1	0	1
Undervotes	76		30	1	45
Contest Totals	664		203	7	454

County Recorder

Vote For 1

	TOTAL	VOTE %	Election Day	Provisional	Early Vote
DEM MORENO, ANA "ANITA"	586	98.99%	172	6	408
Write-In Totals	6	1.01%	2	0	4
Write-In: Invalid Write-In	6	1.01%	2	0	4
Not Assigned	0	0.00%	0	0	0
Total Votes Cast	592	100.00%	174	6	412
Overvotes	1		1	0	0
Undervotes	71		28	1	42
Contest Totals	664		203	7	454

County School Superintendent

Vote For 1

	TOTAL	VOTE %	Election Day	Provisional	Early Vote
DEM VELÁSQUEZ, ALFREDO I.	584	98.65%	175	6	403
Write-In Totals	8	1.35%	1	0	7
Write-In: Invalid Write-In	8	1.35%	1	0	7
Not Assigned	0	0.00%	0	0	0
Total Votes Cast	592	100.00%	176	6	410
Overvotes	1		1	0	0
Undervotes	71		26	1	44
Contest Totals	664		203	7	454

County Sheriff

Vote For 1

	TOTAL	VOTE %	Election Day	Provisional	Early Vote
DEM HATHAWAY, DAVID	484	78.06%	151	3	330
IND ARNOLD, TRAVIS	132	21.29%	44	2	86
Write-In Totals	4	0.65%	0	0	4
Write-In: Invalid Write-In	4	0.65%	0	0	4
Not Assigned	0	0.00%	0	0	0
Total Votes Cast	620	100.00%	195	5	420
Overvotes	0		0	0	0
Undervotes	44		8	2	34
Contest Totals	664		203	7	454

Nogales 2 02.1

County Treasurer

Vote For 1

	TOTAL	VOTE %	Election Day	Provisional	Early Vote
DEM PAZ, ALEJANDRO	574	95.67%	171	6	397
Write-In Totals	26	4.33%	11	0	15
Write-In: IND ROMERO, CAROLA	15	2.50%	7	0	8
Write-In: Invalid Write-In	11	1.83%	4	0	7
Not Assigned	0	0.00%	0	0	0
Total Votes Cast	600	100.00%	182	6	412
Overvotes	1		1	0	0
Undervotes	63		20	1	42
Contest Totals	664		203	7	454

Justice of the Peace

Vote For 1

	TOTAL	VOTE %	Election Day	Provisional	Early Vote
DEM OLAIZ, ADRIANA	487	78.68%	152	3	332
IND SEDGWICK, RACHAEL	125	20.19%	33	1	91
Write-In Totals	7	1.13%	0	0	7
Write-In: Invalid Write-In	7	1.13%	0	0	7
Not Assigned	0	0.00%	0	0	0
Total Votes Cast	619	100.00%	185	4	430
Overvotes	0		0	0	0
Undervotes	45		18	3	24
Contest Totals	664		203	7	454

Retain Justice Bolick

Vote For 1

	TOTAL	VOTE %	Election Day	Provisional	Early Vote
YES	380	63.33%	116	3	261
NO	220	36.67%	60	3	157
Total Votes Cast	600	100.00%	176	6	418
Overvotes	0		0	0	0
Undervotes	64		27	1	36
Contest Totals	664		203	7	454

Retain Justice King

Vote For 1

	TOTAL	VOTE %	Election Day	Provisional	Early Vote
YES	373	63.22%	119	3	251
NO	217	36.78%	61	3	153
Total Votes Cast	590	100.00%	180	6	404
Overvotes	0		0	0	0
Undervotes	74		23	1	50
Contest Totals	664		203	7	454

Nogales 2 02.1

Judge of the Superior Court Div. 2

Vote For 1

	TOTAL	VOTE %	Election Day	Provisional	Early Vote
ORTEGA, LILIANA	562	98.94%	166	5	391
Write-In Totals	6	1.06%	1	0	5
Write-In: Invalid Write-In	6	1.06%	1	0	5
Not Assigned	0	0.00%	0	0	0
Total Votes Cast	568	100.00%	167	5	396
Overvotes	0		0	0	0
Undervotes	96		36	2	58
Contest Totals	664		203	7	454

NUSD#1 Board Member

Vote For 3

	TOTAL	VOTE %	Election Day	Provisional	Early Vote
DOYLE, JOHN	185	13.02%	52	2	131
HOLMAN, DIANNA	258	18.16%	81	2	175
LÓPEZ, CÉSAR	284	19.99%	89	1	194
LUCERO, GREG	158	11.12%	31	0	127
QUINTERO, MAYRA	291	20.48%	80	2	209
RUIZ, MANUEL "MANNY"	241	16.96%	65	3	173
Write-In Totals	4	0.28%	0	0	4
Write-In: Invalid Write-In 1	2	0.14%	0	0	2
Write-In: Invalid Write-In 2	1	0.07%	0	0	1
Write-In: Invalid Write-In 3	1	0.07%	0	0	1
Not Assigned	0	0.00%	0	0	0
Total Votes Cast	1,421	100.00%	398	10	1,013
Overvotes	6		6	0	0
Undervotes	565		205	11	349
Contest Totals	1,992		609	21	1,362

Proposition 133




Vote For 1

	TOTAL	VOTE %	Election Day	Provisional	Early Vote
YES	260	44.22%	78	2	180
NO	328	55.78%	100	2	226
Total Votes Cast	588	100.00%	178	4	406
Overvotes	1		1	0	0
Undervotes	75		24	3	48
Contest Totals	664		203	7	454

Nogales 2 02.1




Proposition 134

Vote For 1

	TOTAL	VOTE %	Election Day	Provisional	Early Vote
YES	254	43.05% 	82	1	171
NO	336	56.95% 	96	5	235
Total Votes Cast	590	100.00% 	178	6	406
Overvotes	0		0	0	0
Undervotes	74		25	1	48
Contest Totals	664		203	7	454




Proposition 135

Vote For 1

	TOTAL	VOTE %	Election Day	Provisional	Early Vote
YES	253	43.10% 	87	2	164
NO	334	56.90% 	90	3	241
Total Votes Cast	587	100.00% 	177	5	405
Overvotes	0		0	0	0
Undervotes	77		26	2	49
Contest Totals	664		203	7	454




Proposition 136

Vote For 1

	TOTAL	VOTE %	Election Day	Provisional	Early Vote
YES	226	38.57% 	86	1	139
NO	360	61.43% 	94	3	263
Total Votes Cast	586	100.00% 	180	4	402
Overvotes	0		0	0	0
Undervotes	78		23	3	52
Contest Totals	664		203	7	454

Proposition 137




Vote For 1

	TOTAL	VOTE %	Election Day	Provisional	Early Vote
YES	183	31.55% 	66	2	115
NO	397	68.45% 	110	2	285
Total Votes Cast	580	100.00% 	176	4	400
Overvotes	0		0	0	0
Undervotes	84		27	3	54
Contest Totals	664		203	7	454

Nogales 2 02.1




Proposition 138

Vote For 1

	TOTAL	VOTE %	Election Day	Provisional	Early Vote
YES	143	24.03% 	61	1	81
NO	452	75.97% 	118	4	330
Total Votes Cast	595	100.00% 	179	5	411
Overvotes	0		0	0	0
Undervotes	69		24	2	43
Contest Totals	664		203	7	454




Proposition 139

Vote For 1

	TOTAL	VOTE %	Election Day	Provisional	Early Vote
YES	390	65.00% 	109	3	278
NO	210	35.00% 	73	1	136
Total Votes Cast	600	100.00% 	182	4	414
Overvotes	0		0	0	0
Undervotes	64		21	3	40
Contest Totals	664		203	7	454




Proposition 140

Vote For 1

	TOTAL	VOTE %	Election Day	Provisional	Early Vote
YES	316	53.47% 	114	3	199
NO	275	46.53% 	67	2	206
Total Votes Cast	591	100.00% 	181	5	405
Overvotes	0		0	0	0
Undervotes	73		22	2	49
Contest Totals	664		203	7	454

Proposition 311




Vote For 1

	TOTAL	VOTE %	Election Day	Provisional	Early Vote
YES	427	70.46% 	142	4	281
NO	179	29.54% 	44	3	132
Total Votes Cast	606	100.00% 	186	7	413
Overvotes	0		0	0	0
Undervotes	51		17	0	34
Contest Totals	657		203	7	447

Nogales 2 02.1




Proposition 312

Vote For 1

	TOTAL	VOTE %	Election Day	Provisional	Early Vote
YES	333	56.35% 	115	4	214
NO	258	43.65% 	67	1	190
Total Votes Cast	591	100.00% 	182	5	404
Overvotes	0		0	0	0
Undervotes	66		21	2	43
Contest Totals	657		203	7	447




Proposition 313

Vote For 1

	TOTAL	VOTE %	Election Day	Provisional	Early Vote
YES	366	62.03% 	123	1	242
NO	224	37.97% 	57	3	164
Total Votes Cast	590	100.00% 	180	4	406
Overvotes	0		0	0	0
Undervotes	67		23	3	41
Contest Totals	657		203	7	447




Proposition 314

Vote For 1

	TOTAL	VOTE %	Election Day	Provisional	Early Vote
YES	295	49.00% 	96	4	195
NO	307	51.00% 	87	1	219
Total Votes Cast	602	100.00% 	183	5	414
Overvotes	0		0	0	0
Undervotes	55		20	2	33
Contest Totals	657		203	7	447

Proposition 315

Vote For 1

	TOTAL	VOTE %	Election Day	Provisional	Early Vote
YES	231	38.95% 	78	3	150
NO	362	61.05% 	106	2	254
Total Votes Cast	593	100.00% 	184	5	404
Overvotes	0		0	0	0
Undervotes	64		19	2	43
Contest Totals	657		203	7	447

Nogales 3 03.1

Statistics	TOTAL	Election Day	Provisional	Early Vote
Registered Voters - Total	963			
Ballots Cast - Total	464	130	8	326
Ballots Cast - Blank	47	20	0	27
Voter Turnout - Total	48.18%			

Presidential Electors

Vote For 1

	TOTAL	VOTE %	Election Day	Provisional	Early Vote
DEM HARRIS/WALZ	303	66.89%	66	6	231
REP TRUMP/VANCE	147	32.45%	58	2	87
LBT OLIVER/TER MAAT	1	0.22%	1	0	0
GRN STEIN/WARE	1	0.22%	1	0	0
Write-In Totals	1	0.22%	0	0	1
Write-In: Invalid Write-In	1	0.22%	0	0	1
Write-In: CON SKOUSEN/COMBS	0	0.00%	0	0	0
Write-In: IND AYYADURAI/ELLIS	0	0.00%	0	0	0
Write-In: NON	0	0.00%	0	0	0
Write-In: PSL DE LA	0	0.00%	0	0	0
Write-In: IND SHELTON/SERRA	0	0.00%	0	0	0
Not Assigned	0	0.00%	0	0	0
Total Votes Cast	453	100.00%	126	8	319
Overvotes	6		2	0	4
Undervotes	5		2	0	3
Contest Totals	464		130	8	326

U.S. Senator

Vote For 1

	TOTAL	VOTE %	Election Day	Provisional	Early Vote
DEM GALLEGOS, RUBEN	321	71.97%	72	7	242
REP LAKE, KARI	113	25.34%	43	1	69
GRN QUINTANA, EDUARDO	12	2.69%	4	0	8
Write-In Totals	0	0.00%	0	0	0
Write-In: Invalid Write-In	0	0.00%	0	0	0
Write-In: REP PROSSER, JANNIE "JANNIE"	0	0.00%	0	0	0
Write-In: LBT WILLIAMS, SARAH	0	0.00%	0	0	0
Write-In: IND BECKETT,	0	0.00%	0	0	0
Write-In: IND SANDERS,	0	0.00%	0	0	0
Write-In: NON BOZIC, DAVID	0	0.00%	0	0	0
Write-In: NON PETTY, SHAWN	0	0.00%	0	0	0
Write-In: UAT RODRIGUEZ,	0	0.00%	0	0	0
Not Assigned	0	0.00%	0	0	0
Total Votes Cast	446	100.00%	119	8	319
Overvotes	1		1	0	0
Undervotes	17		10	0	7
Contest Totals	464		130	8	326

Nogales 3 03.1

U.S. Representative in Congress Dist. 7

Vote For 1

	TOTAL	VOTE %	Election Day	Provisional	Early Vote
DEM GRIJALVA, RAÚL M.	332	74.61%	78	8	246
REP BUTIEREZ SR., DANIEL	113	25.39%	40	0	73
Write-In Totals	0	0.00%	0	0	0
Write-In: Invalid Write-In	0	0.00%	0	0	0
Not Assigned	0	0.00%	0	0	0
Total Votes Cast	445	100.00%	118	8	319
Overvotes	1		1	0	0
Undervotes	18		11	0	7
Contest Totals	464		130	8	326

State Senator Dist. 21

Vote For 1

	TOTAL	VOTE %	Election Day	Provisional	Early Vote
DEM GABALDÓN, ROSANNA	375	98.17%	94	8	273
Write-In Totals	7	1.83%	3	0	4
Write-In: Invalid Write-In	7	1.83%	3	0	4
Not Assigned	0	0.00%	0	0	0
Total Votes Cast	382	100.00%	97	8	277
Overvotes	0		0	0	0
Undervotes	82		33	0	49
Contest Totals	464		130	8	326

State Representative Dist. 21

Vote For 2

	TOTAL	VOTE %	Election Day	Provisional	Early Vote
DEM HERNANDEZ, CONSUELO	295	44.76%	65	7	223
DEM STAHL HAMILTON, STEPHANIE	246	37.33%	45	4	197
REP KIBBEY, CHRISTOPHER	115	17.45%	42	1	72
Write-In Totals	3	0.46%	1	0	2
Write-In: Invalid Write-In 1	3	0.46%	1	0	2
Write-In: Invalid Write-In 2	0	0.00%	0	0	0
Not Assigned	0	0.00%	0	0	0
Total Votes Cast	659	100.00%	153	12	494
Overvotes	2		0	0	2
Undervotes	267		107	4	156
Contest Totals	928		260	16	652

Summary Results Report
General Election
November 5, 2024

OFFICIAL RESULTS

County of Santa Cruz, State of Arizona

Nogales 3 03.1

Corporation Commissioner

Vote For 3

	TOTAL	VOTE %	Election Day	Provisional	Early Vote
DEM AGUILAR, YLENIA	276	26.64%	57	8	211
DEM HILL, JONATHON	213	20.56%	34	5	174
DEM POLACHECK, JOSHUA	214	20.66%	38	4	172
REP LOPEZ, RENE	118	11.39%	43	2	73
REP MARQUEZ PETERSON, LEA	87	8.40%	27	0	60
REP WALDEN, RACHEL	89	8.59%	29	0	60
GRN CEASE, MIKE	15	1.45%	6	1	8
GRN LUXENBERG, NINA	19	1.83%	4	0	15
Write-In Totals	5	0.48%	2	0	3
Write-In: Invalid Write-In 1	2	0.19%	1	0	1
Write-In: Invalid Write-In 3	1	0.10%	0	0	1
Write-In: DEM BERTONE, FRANK	1	0.10%	1	0	0
Write-In: Invalid Write-In 2	1	0.10%	0	0	1
Not Assigned	0	0.00%	0	0	0
Total Votes Cast	1,036	100.00%	240	20	776
Overvotes	0		0	0	0
Undervotes	356		150	4	202
Contest Totals	1,392		390	24	978

Board of Supervisors Dist. 1

Vote For 1

	TOTAL	VOTE %	Election Day	Provisional	Early Vote
DEM DAVIS, LUIS CARLOS	263	59.10%	54	8	201
REP MELENDEZ, MIKE	105	23.60%	40	0	65
IND PARRA JR., LUIS "LOUIE"	76	17.08%	29	0	47
Write-In Totals	1	0.22%	0	0	1
Write-In: Invalid Write-In	1	0.22%	0	0	1
Not Assigned	0	0.00%	0	0	0
Total Votes Cast	445	100.00%	123	8	314
Overvotes	2		1	0	1
Undervotes	17		6	0	11
Contest Totals	464		130	8	326

County Assessor

Vote For 1

	TOTAL	VOTE %	Election Day	Provisional	Early Vote
DEM RAMOS, PABLO A.	385	96.73%	101	7	277
Write-In Totals	13	3.27%	5	0	8
Write-In: Invalid Write-In	13	3.27%	5	0	8
Not Assigned	0	0.00%	0	0	0
Total Votes Cast	398	100.00%	106	7	285
Overvotes	0		0	0	0
Undervotes	66		24	1	41
Contest Totals	464		130	8	326

Summary Results Report
General Election
November 5, 2024

OFFICIAL RESULTS

County of Santa Cruz, State of Arizona

Nogales 3 03.1

County Attorney

Vote For 1

	TOTAL	VOTE %	Election Day	Provisional	Early Vote
DEM SILVA, GEORGE	380	97.94%	96	8	276
Write-In Totals	8	2.06%	4	0	4
Write-In: Invalid Write-In	8	2.06%	4	0	4
Not Assigned	0	0.00%	0	0	0
Total Votes Cast	388	100.00%	100	8	280
Overvotes	0		0	0	0
Undervotes	76		30	0	46
Contest Totals	464		130	8	326

County Recorder

Vote For 1

	TOTAL	VOTE %	Election Day	Provisional	Early Vote
DEM MORENO, ANA "ANITA"	397	97.78%	98	8	291
Write-In Totals	9	2.22%	6	0	3
Write-In: Invalid Write-In	9	2.22%	6	0	3
Not Assigned	0	0.00%	0	0	0
Total Votes Cast	406	100.00%	104	8	294
Overvotes	0		0	0	0
Undervotes	58		26	0	32
Contest Totals	464		130	8	326

County School Superintendent

Vote For 1

	TOTAL	VOTE %	Election Day	Provisional	Early Vote
DEM VELÁSQUEZ, ALFREDO I.	395	98.50%	98	8	289
Write-In Totals	6	1.50%	4	0	2
Write-In: Invalid Write-In	6	1.50%	4	0	2
Not Assigned	0	0.00%	0	0	0
Total Votes Cast	401	100.00%	102	8	291
Overvotes	0		0	0	0
Undervotes	63		28	0	35
Contest Totals	464		130	8	326

County Sheriff

Vote For 1

	TOTAL	VOTE %	Election Day	Provisional	Early Vote
DEM HATHAWAY, DAVID	328	74.21%	86	6	236
IND ARNOLD, TRAVIS	113	25.57%	35	2	76
Write-In Totals	1	0.23%	0	0	1
Write-In: Invalid Write-In	1	0.23%	0	0	1
Not Assigned	0	0.00%	0	0	0
Total Votes Cast	442	100.00%	121	8	313
Overvotes	0		0	0	0
Undervotes	22		9	0	13
Contest Totals	464		130	8	326

Nogales 3 03.1

County Treasurer

Vote For 1

	TOTAL	VOTE %	Election Day	Provisional	Early Vote
DEM PAZ, ALEJANDRO	380	93.60%	95	8	277
Write-In Totals	26	6.40%	9	0	17
Write-In: IND ROMERO, CAROLA	20	4.93%	5	0	15
Write-In: Invalid Write-In	6	1.48%	4	0	2
Not Assigned	0	0.00%	0	0	0
Total Votes Cast	406	100.00%	104	8	294
Overvotes	1		0	0	1
Undervotes	57		26	0	31
Contest Totals	464		130	8	326

Justice of the Peace

Vote For 1

	TOTAL	VOTE %	Election Day	Provisional	Early Vote
DEM OLAIZ, ADRIANA	340	80.00%	93	8	239
IND SEDGWICK, RACHAEL	85	20.00%	20	0	65
Write-In Totals	0	0.00%	0	0	0
Write-In: Invalid Write-In	0	0.00%	0	0	0
Not Assigned	0	0.00%	0	0	0
Total Votes Cast	425	100.00%	113	8	304
Overvotes	0		0	0	0
Undervotes	39		17	0	22
Contest Totals	464		130	8	326

Retain Justice Bolick

Vote For 1

	TOTAL	VOTE %	Election Day	Provisional	Early Vote
YES	251	61.52%	64	7	180
NO	157	38.48%	41	1	115
Total Votes Cast	408	100.00%	105	8	295
Overvotes	1		1	0	0
Undervotes	55		24	0	31
Contest Totals	464		130	8	326

Retain Justice King

Vote For 1

	TOTAL	VOTE %	Election Day	Provisional	Early Vote
YES	246	61.96%	67	8	171
NO	151	38.04%	37	0	114
Total Votes Cast	397	100.00%	104	8	285
Overvotes	0		0	0	0
Undervotes	67		26	0	41
Contest Totals	464		130	8	326

Nogales 3 03.1

Judge of the Superior Court Div. 2

Vote For 1

	TOTAL	VOTE %	Election Day	Provisional	Early Vote
ORTEGA, LILIANA	383	98.46%	98	8	277
Write-In Totals	6	1.54%	5	0	1
Write-In: Invalid Write-In	6	1.54%	5	0	1
Not Assigned	0	0.00%	0	0	0
Total Votes Cast	389	100.00%	103	8	278
Overvotes	0		0	0	0
Undervotes	75		27	0	48
Contest Totals	464		130	8	326

NUSD#1 Board Member

Vote For 3

	TOTAL	VOTE %	Election Day	Provisional	Early Vote
DOYLE, JOHN	152	14.92%	35	2	115
HOLMAN, DIANNA	164	16.09%	38	0	126
LÓPEZ, CÉSAR	204	20.02%	51	4	149
LUCERO, GREG	123	12.07%	20	2	101
QUINTERO, MAYRA	218	21.39%	48	3	167
RUIZ, MANUEL "MANNY"	154	15.11%	33	5	116
Write-In Totals	4	0.39%	1	0	3
Write-In: Invalid Write-In 1	2	0.20%	1	0	1
Write-In: Invalid Write-In 2	1	0.10%	0	0	1
Write-In: Invalid Write-In 3	1	0.10%	0	0	1
Not Assigned	0	0.00%	0	0	0
Total Votes Cast	1,019	100.00%	226	16	777
Overvotes	3		0	0	3
Undervotes	370		164	8	198
Contest Totals	1,392		390	24	978

Proposition 133




Vote For 1

	TOTAL	VOTE %	Election Day	Provisional	Early Vote
YES	191	47.51%	51	6	134
NO	211	52.49%	50	2	159
Total Votes Cast	402	100.00%	101	8	293
Overvotes	0		0	0	0
Undervotes	62		29	0	33
Contest Totals	464		130	8	326

Nogales 3 03.1




Proposition 134

Vote For 1

	TOTAL	VOTE %	Election Day	Provisional	Early Vote
YES	172	43.43% 	45	6	121
NO	224	56.57% 	55	2	167
Total Votes Cast	396	100.00% 	100	8	288
Overvotes	0		0	0	0
Undervotes	68		30	0	38
Contest Totals	464		130	8	326




Proposition 135

Vote For 1

	TOTAL	VOTE %	Election Day	Provisional	Early Vote
YES	178	45.41% 	48	6	124
NO	214	54.59% 	51	2	161
Total Votes Cast	392	100.00% 	99	8	285
Overvotes	0		0	0	0
Undervotes	72		31	0	41
Contest Totals	464		130	8	326




Proposition 136

Vote For 1

	TOTAL	VOTE %	Election Day	Provisional	Early Vote
YES	166	42.13% 	49	3	114
NO	228	57.87% 	52	5	171
Total Votes Cast	394	100.00% 	101	8	285
Overvotes	0		0	0	0
Undervotes	70		29	0	41
Contest Totals	464		130	8	326

Proposition 137




Vote For 1

	TOTAL	VOTE %	Election Day	Provisional	Early Vote
YES	152	38.38% 	37	4	111
NO	244	61.62% 	63	4	177
Total Votes Cast	396	100.00% 	100	8	288
Overvotes	0		0	0	0
Undervotes	68		30	0	38
Contest Totals	464		130	8	326

Nogales 3 03.1




Proposition 138

Vote For 1

	TOTAL	VOTE %	Election Day	Provisional	Early Vote
YES	107	26.16% 	38	3	66
NO	302	73.84% 	64	5	233
Total Votes Cast	409	100.00% 	102	8	299
Overvotes	0		0	0	0
Undervotes	55		28	0	27
Contest Totals	464		130	8	326




Proposition 139

Vote For 1

	TOTAL	VOTE %	Election Day	Provisional	Early Vote
YES	256	62.44% 	57	5	194
NO	154	37.56% 	46	3	105
Total Votes Cast	410	100.00% 	103	8	299
Overvotes	1		0	0	1
Undervotes	53		27	0	26
Contest Totals	464		130	8	326




Proposition 140

Vote For 1

	TOTAL	VOTE %	Election Day	Provisional	Early Vote
YES	218	54.36% 	55	6	157
NO	183	45.64% 	45	2	136
Total Votes Cast	401	100.00% 	100	8	293
Overvotes	0		0	0	0
Undervotes	63		30	0	33
Contest Totals	464		130	8	326

Proposition 311




Vote For 1

	TOTAL	VOTE %	Election Day	Provisional	Early Vote
YES	290	70.90% 	81	6	203
NO	119	29.10% 	25	2	92
Total Votes Cast	409	100.00% 	106	8	295
Overvotes	0		0	0	0
Undervotes	52		24	0	28
Contest Totals	461		130	8	323

Nogales 3 03.1




Proposition 312

Vote For 1

	TOTAL	VOTE %	Election Day	Provisional	Early Vote
YES	239	59.60% 	60	6	173
NO	162	40.40% 	43	2	117
Total Votes Cast	401	100.00% 	103	8	290
Overvotes	0		0	0	0
Undervotes	60		27	0	33
Contest Totals	461		130	8	323




Proposition 313

Vote For 1

	TOTAL	VOTE %	Election Day	Provisional	Early Vote
YES	273	67.41% 	66	2	205
NO	132	32.59% 	39	5	88
Total Votes Cast	405	100.00% 	105	7	293
Overvotes	0		0	0	0
Undervotes	56		25	1	30
Contest Totals	461		130	8	323




Proposition 314

Vote For 1

	TOTAL	VOTE %	Election Day	Provisional	Early Vote
YES	215	52.83% 	56	2	157
NO	192	47.17% 	50	6	136
Total Votes Cast	407	100.00% 	106	8	293
Overvotes	0		0	0	0
Undervotes	54		24	0	30
Contest Totals	461		130	8	323

Proposition 315

Vote For 1

	TOTAL	VOTE %	Election Day	Provisional	Early Vote
YES	160	40.00% 	44	3	113
NO	240	60.00% 	61	5	174
Total Votes Cast	400	100.00% 	105	8	287
Overvotes	0		0	0	0
Undervotes	61		25	0	36
Contest Totals	461		130	8	323

Nogales 4 04.1

Statistics	TOTAL	Election Day	Provisional	Early Vote
Registered Voters - Total	501			
Ballots Cast - Total	234	53	2	179
Ballots Cast - Blank	14	1	0	13
Voter Turnout - Total	46.71%			

Presidential Electors

Vote For 1

	TOTAL	VOTE %	Election Day	Provisional	Early Vote
DEM HARRIS/WALZ	164	71.93%	28	1	135
REP TRUMP/VANCE	61	26.75%	21	1	39
LBT OLIVER/TER MAAT	2	0.88%	1	0	1
GRN STEIN/WARE	0	0.00%	0	0	0
Write-In Totals	1	0.44%	0	0	1
Write-In: Invalid Write-In	1	0.44%	0	0	1
Write-In: CON SKOUSEN/COMBS	0	0.00%	0	0	0
Write-In: IND AYYADURAI/ELLIS	0	0.00%	0	0	0
Write-In: NON	0	0.00%	0	0	0
Write-In: PSL DE LA	0	0.00%	0	0	0
Write-In: IND SHELTON/SERRA	0	0.00%	0	0	0
Not Assigned	0	0.00%	0	0	0
Total Votes Cast	228	100.00%	50	2	176
Overvotes	4		3	0	1
Undervotes	2		0	0	2
Contest Totals	234		53	2	179

U.S. Senator

Vote For 1

	TOTAL	VOTE %	Election Day	Provisional	Early Vote
DEM GALLEGOS, RUBEN	166	73.45%	25	1	140
REP LAKE, KARI	51	22.57%	22	1	28
GRN QUINTANA, EDUARDO	9	3.98%	3	0	6
Write-In Totals	0	0.00%	0	0	0
Write-In: Invalid Write-In	0	0.00%	0	0	0
Write-In: REP PROSSER, JANNIE "JANNIE"	0	0.00%	0	0	0
Write-In: LBT WILLIAMS, SARAH	0	0.00%	0	0	0
Write-In: IND BECKETT,	0	0.00%	0	0	0
Write-In: IND SANDERS,	0	0.00%	0	0	0
Write-In: NON BOZIC, DAVID	0	0.00%	0	0	0
Write-In: NON PETTY, SHAWN	0	0.00%	0	0	0
Write-In: UAT RODRIGUEZ,	0	0.00%	0	0	0
Not Assigned	0	0.00%	0	0	0
Total Votes Cast	226	100.00%	50	2	174
Overvotes	0		0	0	0
Undervotes	8		3	0	5
Contest Totals	234		53	2	179

Nogales 4 04.1

U.S. Representative in Congress Dist. 7

Vote For 1

	TOTAL	VOTE %	Election Day	Provisional	Early Vote
DEM GRIJALVA, RAÚL M.	172	76.11%	34	1	137
REP BUTIEREZ SR., DANIEL	54	23.89%	16	1	37
Write-In Totals	0	0.00%	0	0	0
Write-In: Invalid Write-In	0	0.00%	0	0	0
Not Assigned	0	0.00%	0	0	0
Total Votes Cast	226	100.00%	50	2	174
Overvotes	0		0	0	0
Undervotes	8		3	0	5
Contest Totals	234		53	2	179

State Senator Dist. 21

Vote For 1

	TOTAL	VOTE %	Election Day	Provisional	Early Vote
DEM GABALDÓN, ROSANNA	195	97.50%	43	2	150
Write-In Totals	5	2.50%	0	0	5
Write-In: Invalid Write-In	5	2.50%	0	0	5
Not Assigned	0	0.00%	0	0	0
Total Votes Cast	200	100.00%	43	2	155
Overvotes	0		0	0	0
Undervotes	34		10	0	24
Contest Totals	234		53	2	179

State Representative Dist. 21

Vote For 2

	TOTAL	VOTE %	Election Day	Provisional	Early Vote
DEM HERNANDEZ, CONSUELO	161	47.63%	29	1	131
DEM STAHL HAMILTON, STEPHANIE	119	35.21%	18	0	101
REP KIBBEY, CHRISTOPHER	56	16.57%	21	1	34
Write-In Totals	2	0.59%	1	0	1
Write-In: Invalid Write-In 1	2	0.59%	1	0	1
Write-In: Invalid Write-In 2	0	0.00%	0	0	0
Not Assigned	0	0.00%	0	0	0
Total Votes Cast	338	100.00%	69	2	267
Overvotes	0		0	0	0
Undervotes	130		37	2	91
Contest Totals	468		106	4	358

Summary Results Report
General Election
November 5, 2024

OFFICIAL RESULTS

County of Santa Cruz, State of Arizona

Nogales 4 04.1

Corporation Commissioner

Vote For 3

	TOTAL	VOTE %	Election Day	Provisional	Early Vote
DEM AGUILAR, YLENIA	138	26.09%	22	1	115
DEM HILL, JONATHON	119	22.50%	20	0	99
DEM POLACHECK, JOSHUA	101	19.09%	14	0	87
REP LOPEZ, RENE	58	10.96%	24	1	33
REP MARQUEZ PETERSON, LEA	49	9.26%	14	0	35
REP WALDEN, RACHEL	39	7.37%	10	0	29
GRN CEASE, MIKE	14	2.65%	2	0	12
GRN LUXENBERG, NINA	11	2.08%	1	0	10
Write-In Totals	0	0.00%	0	0	0
Write-In: Invalid Write-In 3	0	0.00%	0	0	0
Write-In: DEM BERTONE, FRANK	0	0.00%	0	0	0
Write-In: Invalid Write-In 1	0	0.00%	0	0	0
Write-In: Invalid Write-In 2	0	0.00%	0	0	0
Not Assigned	0	0.00%	0	0	0
Total Votes Cast	529	100.00%	107	2	420
Overvotes	0		0	0	0
Undervotes	173		52	4	117
Contest Totals	702		159	6	537

Board of Supervisors Dist. 1

Vote For 1

	TOTAL	VOTE %	Election Day	Provisional	Early Vote
DEM DAVIS, LUIS CARLOS	136	59.39%	27	1	108
REP MELENDEZ, MIKE	52	22.71%	15	0	37
IND PARRA JR., LUIS "LOUIE"	38	16.59%	9	1	28
Write-In Totals	3	1.31%	0	0	3
Write-In: Invalid Write-In	3	1.31%	0	0	3
Not Assigned	0	0.00%	0	0	0
Total Votes Cast	229	100.00%	51	2	176
Overvotes	0		0	0	0
Undervotes	5		2	0	3
Contest Totals	234		53	2	179

County Assessor

Vote For 1

	TOTAL	VOTE %	Election Day	Provisional	Early Vote
DEM RAMOS, PABLO A.	196	97.51%	47	2	147
Write-In Totals	5	2.49%	0	0	5
Write-In: Invalid Write-In	5	2.49%	0	0	5
Not Assigned	0	0.00%	0	0	0
Total Votes Cast	201	100.00%	47	2	152
Overvotes	1		0	0	1
Undervotes	32		6	0	26
Contest Totals	234		53	2	179

Summary Results Report
General Election
November 5, 2024

OFFICIAL RESULTS

County of Santa Cruz, State of Arizona

Nogales 4 04.1

County Attorney

Vote For 1

	TOTAL	VOTE %	Election Day	Provisional	Early Vote
DEM SILVA, GEORGE	185	97.37%	42	2	141
Write-In Totals	5	2.63%	0	0	5
Write-In: Invalid Write-In	5	2.63%	0	0	5
Not Assigned	0	0.00%	0	0	0
Total Votes Cast	190	100.00%	42	2	146
Overvotes	0		0	0	0
Undervotes	44		11	0	33
Contest Totals	234		53	2	179

County Recorder

Vote For 1

	TOTAL	VOTE %	Election Day	Provisional	Early Vote
DEM MORENO, ANA "ANITA"	191	97.95%	43	2	146
Write-In Totals	4	2.05%	0	0	4
Write-In: Invalid Write-In	4	2.05%	0	0	4
Not Assigned	0	0.00%	0	0	0
Total Votes Cast	195	100.00%	43	2	150
Overvotes	0		0	0	0
Undervotes	39		10	0	29
Contest Totals	234		53	2	179

County School Superintendent

Vote For 1

	TOTAL	VOTE %	Election Day	Provisional	Early Vote
DEM VELÁSQUEZ, ALFREDO I.	199	98.51%	44	2	153
Write-In Totals	3	1.49%	0	0	3
Write-In: Invalid Write-In	3	1.49%	0	0	3
Not Assigned	0	0.00%	0	0	0
Total Votes Cast	202	100.00%	44	2	156
Overvotes	0		0	0	0
Undervotes	32		9	0	23
Contest Totals	234		53	2	179

County Sheriff

Vote For 1

	TOTAL	VOTE %	Election Day	Provisional	Early Vote
DEM HATHAWAY, DAVID	174	77.68%	38	1	135
IND ARNOLD, TRAVIS	49	21.88%	12	1	36
Write-In Totals	1	0.45%	0	0	1
Write-In: Invalid Write-In	1	0.45%	0	0	1
Not Assigned	0	0.00%	0	0	0
Total Votes Cast	224	100.00%	50	2	172
Overvotes	0		0	0	0
Undervotes	10		3	0	7
Contest Totals	234		53	2	179

Nogales 4 04.1

County Treasurer

Vote For 1

	TOTAL	VOTE %	Election Day	Provisional	Early Vote
DEM PAZ, ALEJANDRO	187	91.22%	42	2	143
Write-In Totals	18	8.78%	4	0	14
Write-In: IND ROMERO, CAROLA	15	7.32%	4	0	11
Write-In: Invalid Write-In	3	1.46%	0	0	3
Not Assigned	0	0.00%	0	0	0
Total Votes Cast	205	100.00%	46	2	157
Overvotes	0		0	0	0
Undervotes	29		7	0	22
Contest Totals	234		53	2	179

Justice of the Peace

Vote For 1

	TOTAL	VOTE %	Election Day	Provisional	Early Vote
DEM OLAIZ, ADRIANA	160	72.73%	35	2	123
IND SEDGWICK, RACHAEL	51	23.18%	10	0	41
Write-In Totals	9	4.09%	3	0	6
Write-In: Invalid Write-In	9	4.09%	3	0	6
Not Assigned	0	0.00%	0	0	0
Total Votes Cast	220	100.00%	48	2	170
Overvotes	0		0	0	0
Undervotes	14		5	0	9
Contest Totals	234		53	2	179

Retain Justice Bolick

Vote For 1

	TOTAL	VOTE %	Election Day	Provisional	Early Vote
YES	124	63.92%	30	2	92
NO	70	36.08%	16	0	54
Total Votes Cast	194	100.00%	46	2	146
Overvotes	0		0	0	0
Undervotes	40		7	0	33
Contest Totals	234		53	2	179

Retain Justice King

Vote For 1

	TOTAL	VOTE %	Election Day	Provisional	Early Vote
YES	125	65.44%	31	2	92
NO	66	34.56%	15	0	51
Total Votes Cast	191	100.00%	46	2	143
Overvotes	0		0	0	0
Undervotes	43		7	0	36
Contest Totals	234		53	2	179

Nogales 4 04.1

Judge of the Superior Court Div. 2

Vote For 1

	TOTAL	VOTE %	Election Day	Provisional	Early Vote
ORTEGA, LILIANA	179	97.28%	40	2	137
Write-In Totals	5	2.72%	1	0	4
Write-In: Invalid Write-In	5	2.72%	1	0	4
Not Assigned	0	0.00%	0	0	0
Total Votes Cast	184	100.00%	41	2	141
Overvotes	0		0	0	0
Undervotes	50		12	0	38
Contest Totals	234		53	2	179

NUSD#1 Board Member

Vote For 3

	TOTAL	VOTE %	Election Day	Provisional	Early Vote
DOYLE, JOHN	101	19.02%	21	0	80
HOLMAN, DIANNA	62	11.68%	13	0	49
LÓPEZ, CÉSAR	68	12.81%	18	0	50
LUCERO, GREG	96	18.08%	13	0	83
QUINTERO, MAYRA	96	18.08%	17	1	78
RUIZ, MANUEL "MANNY"	101	19.02%	16	1	84
Write-In Totals	7	1.32%	3	0	4
Write-In: Invalid Write-In 1	5	0.94%	2	0	3
Write-In: Invalid Write-In 2	2	0.38%	1	0	1
Write-In: Invalid Write-In 3	0	0.00%	0	0	0
Not Assigned	0	0.00%	0	0	0
Total Votes Cast	531	100.00%	101	2	428
Overvotes	3		0	0	3
Undervotes	168		58	4	106
Contest Totals	702		159	6	537

Proposition 133




Vote For 1

	TOTAL	VOTE %	Election Day	Provisional	Early Vote
YES	82	39.42%	21	2	59
NO	126	60.58%	25	0	101
Total Votes Cast	208	100.00%	46	2	160
Overvotes	0		0	0	0
Undervotes	26		7	0	19
Contest Totals	234		53	2	179

Nogales 4 04.1




Proposition 134

Vote For 1

	TOTAL	VOTE %	Election Day	Provisional	Early Vote
YES	76	37.62% 	13	1	62
NO	126	62.38% 	31	1	94
Total Votes Cast	202	100.00% 	44	2	156
Overvotes	0		0	0	0
Undervotes	32		9	0	23
Contest Totals	234		53	2	179




Proposition 135

Vote For 1

	TOTAL	VOTE %	Election Day	Provisional	Early Vote
YES	89	44.06% 	24	2	63
NO	113	55.94% 	20	0	93
Total Votes Cast	202	100.00% 	44	2	156
Overvotes	0		0	0	0
Undervotes	32		9	0	23
Contest Totals	234		53	2	179




Proposition 136

Vote For 1

	TOTAL	VOTE %	Election Day	Provisional	Early Vote
YES	60	29.70% 	22	2	36
NO	142	70.30% 	23	0	119
Total Votes Cast	202	100.00% 	45	2	155
Overvotes	0		0	0	0
Undervotes	32		8	0	24
Contest Totals	234		53	2	179

Proposition 137




Vote For 1

	TOTAL	VOTE %	Election Day	Provisional	Early Vote
YES	58	27.75% 	18	2	38
NO	151	72.25% 	28	0	123
Total Votes Cast	209	100.00% 	46	2	161
Overvotes	0		0	0	0
Undervotes	25		7	0	18
Contest Totals	234		53	2	179

Nogales 4 04.1




Proposition 138

Vote For 1

	TOTAL	VOTE %	Election Day	Provisional	Early Vote
YES	54	25.47% 	14	2	38
NO	158	74.53% 	33	0	125
Total Votes Cast	212	100.00% 	47	2	163
Overvotes	0		0	0	0
Undervotes	22		6	0	16
Contest Totals	234		53	2	179




Proposition 139

Vote For 1

	TOTAL	VOTE %	Election Day	Provisional	Early Vote
YES	154	71.63% 	32	2	120
NO	61	28.37% 	15	0	46
Total Votes Cast	215	100.00% 	47	2	166
Overvotes	1		0	0	1
Undervotes	18		6	0	12
Contest Totals	234		53	2	179




Proposition 140

Vote For 1

	TOTAL	VOTE %	Election Day	Provisional	Early Vote
YES	124	58.77% 	26	2	96
NO	87	41.23% 	20	0	67
Total Votes Cast	211	100.00% 	46	2	163
Overvotes	0		0	0	0
Undervotes	23		7	0	16
Contest Totals	234		53	2	179

Proposition 311




Vote For 1

	TOTAL	VOTE %	Election Day	Provisional	Early Vote
YES	147	68.37% 	38	1	108
NO	68	31.63% 	14	1	53
Total Votes Cast	215	100.00% 	52	2	161
Overvotes	0		0	0	0
Undervotes	18		1	0	17
Contest Totals	233		53	2	178

Nogales 4 04.1




Proposition 312

Vote For 1

	TOTAL	VOTE %	Election Day	Provisional	Early Vote
YES	113	54.07% 	26	2	85
NO	96	45.93% 	22	0	74
Total Votes Cast	209	100.00% 	48	2	159
Overvotes	0		0	0	0
Undervotes	24		5	0	19
Contest Totals	233		53	2	178




Proposition 313

Vote For 1

	TOTAL	VOTE %	Election Day	Provisional	Early Vote
YES	138	66.03% 	32	2	104
NO	71	33.97% 	17	0	54
Total Votes Cast	209	100.00% 	49	2	158
Overvotes	0		0	0	0
Undervotes	24		4	0	20
Contest Totals	233		53	2	178




Proposition 314

Vote For 1

	TOTAL	VOTE %	Election Day	Provisional	Early Vote
YES	120	55.56% 	28	2	90
NO	96	44.44% 	22	0	74
Total Votes Cast	216	100.00% 	50	2	164
Overvotes	0		0	0	0
Undervotes	17		3	0	14
Contest Totals	233		53	2	178

Proposition 315

Vote For 1

	TOTAL	VOTE %	Election Day	Provisional	Early Vote
YES	82	39.42% 	20	2	60
NO	126	60.58% 	28	0	98
Total Votes Cast	208	100.00% 	48	2	158
Overvotes	0		0	0	0
Undervotes	25		5	0	20
Contest Totals	233		53	2	178

Coronado 5 05.1/05.2/05.3/05.5

Statistics	TOTAL	Election Day	Provisional	Early Vote
Registered Voters - Total	1,361			
Ballots Cast - Total	899	189	5	705
Ballots Cast - Blank	34	7	0	27
Voter Turnout - Total	66.05%			

Presidential Electors

Vote For 1

	TOTAL	VOTE %	Election Day	Provisional	Early Vote
DEM HARRIS/WALZ	566	63.60%	104	2	460
REP TRUMP/VANCE	318	35.73%	85	3	230
LBT OLIVER/TER MAAT	1	0.11%	0	0	1
GRN STEIN/WARE	4	0.45%	0	0	4
Write-In Totals	1	0.11%	0	0	1
Write-In: Invalid Write-In	1	0.11%	0	0	1
Write-In: CON SKOUSEN/COMBS	0	0.00%	0	0	0
Write-In: IND AYYADURAI/ELLIS	0	0.00%	0	0	0
Write-In: NON	0	0.00%	0	0	0
Write-In: PSL DE LA	0	0.00%	0	0	0
Write-In: IND SHELTON/SERRA	0	0.00%	0	0	0
Not Assigned	0	0.00%	0	0	0
Total Votes Cast	890	100.00%	189	5	696
Overvotes	1		0	0	1
Undervotes	8		0	0	8
Contest Totals	899		189	5	705

U.S. Senator

Vote For 1

	TOTAL	VOTE %	Election Day	Provisional	Early Vote
DEM GALLEG0, RUBEN	608	69.25%	115	2	491
REP LAKE, KARI	249	28.36%	68	3	178
GRN QUINTANA, EDUARDO	21	2.39%	3	0	18
Write-In Totals	0	0.00%	0	0	0
Write-In: Invalid Write-In	0	0.00%	0	0	0
Write-In: REP PROSSER, JANNIE "JANNIE"	0	0.00%	0	0	0
Write-In: LBT WILLIAMS, SARAH	0	0.00%	0	0	0
Write-In: IND BECKETT,	0	0.00%	0	0	0
Write-In: IND SANDERS,	0	0.00%	0	0	0
Write-In: NON BOZIC, DAVID	0	0.00%	0	0	0
Write-In: NON PETTY, SHAWN	0	0.00%	0	0	0
Write-In: UAT RODRIGUEZ,	0	0.00%	0	0	0
Not Assigned	0	0.00%	0	0	0
Total Votes Cast	878	100.00%	186	5	687
Overvotes	0		0	0	0
Undervotes	21		3	0	18
Contest Totals	899		189	5	705

Coronado 5 05.1/05.2/05.3/05.5

U.S. Representative in Congress Dist. 7

Vote For 1

	TOTAL	VOTE %	Election Day	Provisional	Early Vote
DEM GRIJALVA, RAÚL M.	593	68.55%	117	4	472
REP BUTIEREZ SR., DANIEL	271	31.33%	68	1	202
Write-In Totals	1	0.12%	0	0	1
Write-In: Invalid Write-In	1	0.12%	0	0	1
Not Assigned	0	0.00%	0	0	0
Total Votes Cast	865	100.00%	185	5	675
Overvotes	0		0	0	0
Undervotes	34		4	0	30
Contest Totals	899		189	5	705

State Senator Dist. 21

Vote For 1

	TOTAL	VOTE %	Election Day	Provisional	Early Vote
DEM GABALDÓN, ROSANNA	716	96.50%	152	5	559
Write-In Totals	26	3.50%	2	0	24
Write-In: Invalid Write-In	26	3.50%	2	0	24
Not Assigned	0	0.00%	0	0	0
Total Votes Cast	742	100.00%	154	5	583
Overvotes	0		0	0	0
Undervotes	157		35	0	122
Contest Totals	899		189	5	705

State Representative Dist. 21

Vote For 2

	TOTAL	VOTE %	Election Day	Provisional	Early Vote
DEM HERNANDEZ, CONSUELO	591	45.43%	112	3	476
DEM STAHL HAMILTON, STEPHANIE	426	32.74%	80	2	344
REP KIBBEY, CHRISTOPHER	280	21.52%	68	2	210
Write-In Totals	4	0.31%	0	0	4
Write-In: Invalid Write-In 1	4	0.31%	0	0	4
Write-In: Invalid Write-In 2	0	0.00%	0	0	0
Not Assigned	0	0.00%	0	0	0
Total Votes Cast	1,301	100.00%	260	7	1,034
Overvotes	0		0	0	0
Undervotes	497		118	3	376
Contest Totals	1,798		378	10	1,410

Summary Results Report

General Election

November 5, 2024

OFFICIAL RESULTS

County of Santa Cruz, State of Arizona

Coronado 5 05.1/05.2/05.3/05.5

Corporation Commissioner

Vote For 3

	TOTAL	VOTE %	Election Day	Provisional	Early Vote
DEM AGUILAR, YLENIA	503	23.90%	90	3	410
DEM HILL, JONATHON	423	20.10%	77	2	344
DEM POLACHECK, JOSHUA	376	17.86%	67	2	307
REP LOPEZ, RENE	297	14.11%	74	2	221
REP MARQUEZ PETERSON, LEA	238	11.31%	44	2	192
REP WALDEN, RACHEL	219	10.40%	42	2	175
GRN CEASE, MIKE	25	1.19%	8	0	17
GRN LUXENBERG, NINA	22	1.05%	6	0	16
Write-In Totals	2	0.10%	0	0	2
Write-In: Invalid Write-In 1	2	0.10%	0	0	2
Write-In: Invalid Write-In 3	0	0.00%	0	0	0
Write-In: DEM BERTONE, FRANK	0	0.00%	0	0	0
Write-In: Invalid Write-In 2	0	0.00%	0	0	0
Not Assigned	0	0.00%	0	0	0
Total Votes Cast	2,105	100.00%	408	13	1,684
Overvotes	3		3	0	0
Undervotes	589		156	2	431
Contest Totals	2,697		567	15	2,115

Board of Supervisors Dist. 2

Vote For 1

	TOTAL	VOTE %	Election Day	Provisional	Early Vote
DEM MOLERA, RUDY "BUGS"	472	54.32%	98	2	372
REP NAVARRO, GERARD "GERRY"	233	26.81%	60	2	171
IND LUCERO, GREG	162	18.64%	30	1	131
Write-In Totals	2	0.23%	0	0	2
Write-In: Invalid Write-In	2	0.23%	0	0	2
Write-In: IND BENOIST,	0	0.00%	0	0	0
Not Assigned	0	0.00%	0	0	0
Total Votes Cast	869	100.00%	188	5	676
Overvotes	8		1	0	7
Undervotes	22		0	0	22
Contest Totals	899		189	5	705

County Assessor

Vote For 1

	TOTAL	VOTE %	Election Day	Provisional	Early Vote
DEM RAMOS, PABLO A.	727	97.85%	158	4	565
Write-In Totals	16	2.15%	1	1	14
Write-In: Invalid Write-In	16	2.15%	1	1	14
Not Assigned	0	0.00%	0	0	0
Total Votes Cast	743	100.00%	159	5	579
Overvotes	1		0	0	1
Undervotes	155		30	0	125
Contest Totals	899		189	5	705

Summary Results Report
General Election
November 5, 2024

OFFICIAL RESULTS

County of Santa Cruz, State of Arizona

Coronado 5 05.1/05.2/05.3/05.5

County Attorney

Vote For 1

	TOTAL	VOTE %	Election Day	Provisional	Early Vote
DEM SILVA, GEORGE	743	98.02%	158	5	580
Write-In Totals	15	1.98%	2	0	13
Write-In: Invalid Write-In	15	1.98%	2	0	13
Not Assigned	0	0.00%	0	0	0
Total Votes Cast	758	100.00%	160	5	593
Overvotes	0		0	0	0
Undervotes	141		29	0	112
Contest Totals	899		189	5	705

County Recorder

Vote For 1

	TOTAL	VOTE %	Election Day	Provisional	Early Vote
DEM MORENO, ANA "ANITA"	771	98.22%	167	5	599
Write-In Totals	14	1.78%	1	0	13
Write-In: Invalid Write-In	14	1.78%	1	0	13
Not Assigned	0	0.00%	0	0	0
Total Votes Cast	785	100.00%	168	5	612
Overvotes	0		0	0	0
Undervotes	114		21	0	93
Contest Totals	899		189	5	705

County School Superintendent

Vote For 1

	TOTAL	VOTE %	Election Day	Provisional	Early Vote
DEM VELÁSQUEZ, ALFREDO I.	784	97.76%	162	5	617
Write-In Totals	18	2.24%	3	0	15
Write-In: Invalid Write-In	18	2.24%	3	0	15
Not Assigned	0	0.00%	0	0	0
Total Votes Cast	802	100.00%	165	5	632
Overvotes	0		0	0	0
Undervotes	97		24	0	73
Contest Totals	899		189	5	705

County Sheriff

Vote For 1

	TOTAL	VOTE %	Election Day	Provisional	Early Vote
DEM HATHAWAY, DAVID	536	62.84%	112	4	420
IND ARNOLD, TRAVIS	309	36.23%	65	1	243
Write-In Totals	8	0.94%	0	0	8
Write-In: Invalid Write-In	8	0.94%	0	0	8
Not Assigned	0	0.00%	0	0	0
Total Votes Cast	853	100.00%	177	5	671
Overvotes	0		0	0	0
Undervotes	46		12	0	34
Contest Totals	899		189	5	705

Summary Results Report

General Election

November 5, 2024

OFFICIAL RESULTS

County of Santa Cruz, State of Arizona

Coronado 5 05.1/05.2/05.3/05.5

County Treasurer

Vote For 1

	TOTAL	VOTE %	Election Day	Provisional	Early Vote
DEM PAZ, ALEJANDRO	739	93.43%	152	4	583
Write-In Totals	52	6.57%	8	1	43
Write-In: IND ROMERO, CAROLA	40	5.06%	8	0	32
Write-In: Invalid Write-In	12	1.52%	0	1	11
Not Assigned	0	0.00%	0	0	0
Total Votes Cast	791	100.00%	160	5	626
Overvotes	0		0	0	0
Undervotes	108		29	0	79
Contest Totals	899		189	5	705

Justice of the Peace

Vote For 1

	TOTAL	VOTE %	Election Day	Provisional	Early Vote
DEM OLAIZ, ADRIANA	620	72.51%	130	4	486
IND SEDGWICK, RACHAEL	226	26.43%	47	1	178
Write-In Totals	9	1.05%	3	0	6
Write-In: Invalid Write-In	9	1.05%	3	0	6
Not Assigned	0	0.00%	0	0	0
Total Votes Cast	855	100.00%	180	5	670
Overvotes	1		0	0	1
Undervotes	43		9	0	34
Contest Totals	899		189	5	705

Retain Justice Bolick

Vote For 1

	TOTAL	VOTE %	Election Day	Provisional	Early Vote
YES	448	58.03%	103	4	341
NO	324	41.97%	62	1	261
Total Votes Cast	772	100.00%	165	5	602
Overvotes	0		0	0	0
Undervotes	127		24	0	103
Contest Totals	899		189	5	705

Retain Justice King

Vote For 1

	TOTAL	VOTE %	Election Day	Provisional	Early Vote
YES	438	57.33%	107	3	328
NO	326	42.67%	60	2	264
Total Votes Cast	764	100.00%	167	5	592
Overvotes	0		0	0	0
Undervotes	135		22	0	113
Contest Totals	899		189	5	705

Coronado 5 05.1/05.2/05.3/05.5

Judge of the Superior Court Div. 2

Vote For 1

	TOTAL	VOTE %	Election Day	Provisional	Early Vote
ORTEGA, LILIANA	725	99.04%	155	5	565
Write-In Totals	7	0.96%	1	0	6
Write-In: Invalid Write-In	7	0.96%	1	0	6
Not Assigned	0	0.00%	0	0	0
Total Votes Cast	732	100.00%	156	5	571
Overvotes	0		0	0	0
Undervotes	167		33	0	134
Contest Totals	899		189	5	705

NUSD#1 Board Member

Vote For 3

	TOTAL	VOTE %	Election Day	Provisional	Early Vote
DOYLE, JOHN	319	16.28%	57	2	260
HOLMAN, DIANNA	294	15.01%	48	2	244
LÓPEZ, CÉSAR	297	15.16%	64	4	229
LUCERO, GREG	358	18.27%	69	1	288
QUINTERO, MAYRA	354	18.07%	74	4	276
RUIZ, MANUEL "MANNY"	330	16.85%	77	2	251
Write-In Totals	7	0.36%	1	0	6
Write-In: Invalid Write-In 1	6	0.31%	1	0	5
Write-In: Invalid Write-In 2	1	0.05%	0	0	1
Write-In: Invalid Write-In 3	0	0.00%	0	0	0
Not Assigned	0	0.00%	0	0	0
Total Votes Cast	1,959	100.00%	390	15	1,554
Overvotes	6		0	0	6
Undervotes	732		177	0	555
Contest Totals	2,697		567	15	2,115

Proposition 133




Vote For 1

	TOTAL	VOTE %	Election Day	Provisional	Early Vote
YES	326	39.32%	91	1	234
NO	503	60.68%	88	4	411
Total Votes Cast	829	100.00%	179	5	645
Overvotes	0		0	0	0
Undervotes	70		10	0	60
Contest Totals	899		189	5	705

Coronado 5 05.1/05.2/05.3/05.5




Proposition 134

Vote For 1

	TOTAL	VOTE %	Election Day	Provisional	Early Vote
YES	358	43.29% 	95	2	261
NO	469	56.71% 	82	3	384
Total Votes Cast	827	100.00% 	177	5	645
Overvotes	0		0	0	0
Undervotes	72		12	0	60
Contest Totals	899		189	5	705




Proposition 135

Vote For 1

	TOTAL	VOTE %	Election Day	Provisional	Early Vote
YES	355	42.98% 	96	1	258
NO	471	57.02% 	79	4	388
Total Votes Cast	826	100.00% 	175	5	646
Overvotes	0		0	0	0
Undervotes	73		14	0	59
Contest Totals	899		189	5	705




Proposition 136

Vote For 1

	TOTAL	VOTE %	Election Day	Provisional	Early Vote
YES	306	37.27% 	85	2	219
NO	515	62.73% 	90	3	422
Total Votes Cast	821	100.00% 	175	5	641
Overvotes	0		0	0	0
Undervotes	78		14	0	64
Contest Totals	899		189	5	705

Proposition 137




Vote For 1

	TOTAL	VOTE %	Election Day	Provisional	Early Vote
YES	251	30.31% 	69	1	181
NO	577	69.69% 	107	4	466
Total Votes Cast	828	100.00% 	176	5	647
Overvotes	1		0	0	1
Undervotes	70		13	0	57
Contest Totals	899		189	5	705

Coronado 5 05.1/05.2/05.3/05.5




Proposition 138

Vote For 1

	TOTAL	VOTE %	Election Day	Provisional	Early Vote
YES	189	22.39% 	60	1	128
NO	655	77.61% 	119	4	532
Total Votes Cast	844	100.00% 	179	5	660
Overvotes	0		0	0	0
Undervotes	55		10	0	45
Contest Totals	899		189	5	705




Proposition 139

Vote For 1

	TOTAL	VOTE %	Election Day	Provisional	Early Vote
YES	557	64.62% 	105	3	449
NO	305	35.38% 	76	2	227
Total Votes Cast	862	100.00% 	181	5	676
Overvotes	0		0	0	0
Undervotes	37		8	0	29
Contest Totals	899		189	5	705




Proposition 140

Vote For 1

	TOTAL	VOTE %	Election Day	Provisional	Early Vote
YES	447	53.40% 	89	4	354
NO	390	46.60% 	91	1	298
Total Votes Cast	837	100.00% 	180	5	652
Overvotes	0		0	0	0
Undervotes	62		9	0	53
Contest Totals	899		189	5	705

Proposition 311




Vote For 1

	TOTAL	VOTE %	Election Day	Provisional	Early Vote
YES	598	70.60% 	137	3	458
NO	249	29.40% 	41	2	206
Total Votes Cast	847	100.00% 	178	5	664
Overvotes	0		0	0	0
Undervotes	50		11	0	39
Contest Totals	897		189	5	703

Coronado 5 05.1/05.2/05.3/05.5




Proposition 312

Vote For 1

	TOTAL	VOTE %	Election Day	Provisional	Early Vote
YES	490	59.04% 	116	4	370
NO	340	40.96% 	62	1	277
Total Votes Cast	830	100.00% 	178	5	647
Overvotes	0		0	0	0
Undervotes	67		11	0	56
Contest Totals	897		189	5	703




Proposition 313

Vote For 1

	TOTAL	VOTE %	Election Day	Provisional	Early Vote
YES	567	67.18% 	127	5	435
NO	277	32.82% 	51	0	226
Total Votes Cast	844	100.00% 	178	5	661
Overvotes	3		1	0	2
Undervotes	50		10	0	40
Contest Totals	897		189	5	703




Proposition 314

Vote For 1

	TOTAL	VOTE %	Election Day	Provisional	Early Vote
YES	465	55.36% 	103	2	360
NO	375	44.64% 	74	3	298
Total Votes Cast	840	100.00% 	177	5	658
Overvotes	0		0	0	0
Undervotes	57		12	0	45
Contest Totals	897		189	5	703

Proposition 315

Vote For 1

	TOTAL	VOTE %	Election Day	Provisional	Early Vote
YES	321	39.05% 	73	0	248
NO	501	60.95% 	101	5	395
Total Votes Cast	822	100.00% 	174	5	643
Overvotes	0		0	0	0
Undervotes	75		15	0	60
Contest Totals	897		189	5	703

Summary Results Report
General Election
November 5, 2024

OFFICIAL RESULTS

County of Santa Cruz, State of Arizona

Coronado 5 05.4

Statistics	TOTAL	Election Day	Provisional	Early Vote
Registered Voters - Total	3			
Ballots Cast - Total	3	0	0	3
Ballots Cast - Blank	0	0	0	0
Voter Turnout - Total	100.00%			

Presidential Electors

Vote For 1

	TOTAL	VOTE %	Election Day	Provisional	Early Vote
DEM HARRIS/WALZ	0	0.00%	0	0	0
REP TRUMP/VANCE	3	100.00%	0	0	3
LBT OLIVER/TER MAAT	0	0.00%	0	0	0
GRN STEIN/WARE	0	0.00%	0	0	0
Write-In Totals	0	0.00%	0	0	0
Write-In: CON SKOUSEN/COMBS	0	0.00%	0	0	0
Write-In: Invalid Write-In	0	0.00%	0	0	0
Write-In: IND AYYADURAI/ELLIS	0	0.00%	0	0	0
Write-In: NON	0	0.00%	0	0	0
Write-In: PSL DE LA	0	0.00%	0	0	0
Write-In: IND SHELTON/SERRA	0	0.00%	0	0	0
Not Assigned	0	0.00%	0	0	0
Total Votes Cast	3	100.00%	0	0	3
Overvotes	0		0	0	0
Undervotes	0		0	0	0
Contest Totals	3		0	0	3

U.S. Senator

Vote For 1

	TOTAL	VOTE %	Election Day	Provisional	Early Vote
DEM GALLEGOS, RUBEN	3	100.00%	0	0	3
REP LAKE, KARI	0	0.00%	0	0	0
GRN QUINTANA, EDUARDO	0	0.00%	0	0	0
Write-In Totals	0	0.00%	0	0	0
Write-In: Invalid Write-In	0	0.00%	0	0	0
Write-In: REP PROSSER, JANNIE "JANNIE"	0	0.00%	0	0	0
Write-In: LBT WILLIAMS, SARAH	0	0.00%	0	0	0
Write-In: IND BECKETT,	0	0.00%	0	0	0
Write-In: IND SANDERS,	0	0.00%	0	0	0
Write-In: NON BOZIC, DAVID	0	0.00%	0	0	0
Write-In: NON PETTY, SHAWN	0	0.00%	0	0	0
Write-In: UAT RODRIGUEZ,	0	0.00%	0	0	0
Not Assigned	0	0.00%	0	0	0
Total Votes Cast	3	100.00%	0	0	3
Overvotes	0		0	0	0
Undervotes	0		0	0	0
Contest Totals	3		0	0	3

Summary Results Report

General Election

November 5, 2024

OFFICIAL RESULTS

County of Santa Cruz, State of Arizona

Coronado 5 05.4

U.S. Representative in Congress Dist. 7

Vote For 1

	TOTAL	VOTE %	Election Day	Provisional	Early Vote
DEM GRIJALVA, RAÚL M.	0	0.00%	0	0	0
REP BUTIEREZ SR., DANIEL	3	100.00%	0	0	3
Write-In Totals	0	0.00%	0	0	0
Write-In: Invalid Write-In	0	0.00%	0	0	0
Not Assigned	0	0.00%	0	0	0
Total Votes Cast	3	100.00%	0	0	3
Overvotes	0		0	0	0
Undervotes	0		0	0	0
Contest Totals	3		0	0	3

State Senator Dist. 21

Vote For 1

	TOTAL	VOTE %	Election Day	Provisional	Early Vote
DEM GABALDÓN, ROSANNA	1	100.00%	0	0	1
Write-In Totals	0	0.00%	0	0	0
Write-In: Invalid Write-In	0	0.00%	0	0	0
Not Assigned	0	0.00%	0	0	0
Total Votes Cast	1	100.00%	0	0	1
Overvotes	0		0	0	0
Undervotes	2		0	0	2
Contest Totals	3		0	0	3

State Representative Dist. 21

Vote For 2

	TOTAL	VOTE %	Election Day	Provisional	Early Vote
DEM HERNANDEZ, CONSUELO	0	0.00%	0	0	0
DEM STAHL HAMILTON, STEPHANIE	0	0.00%	0	0	0
REP KIBBEY, CHRISTOPHER	3	100.00%	0	0	3
Write-In Totals	0	0.00%	0	0	0
Write-In: Invalid Write-In 1	0	0.00%	0	0	0
Write-In: Invalid Write-In 2	0	0.00%	0	0	0
Not Assigned	0	0.00%	0	0	0
Total Votes Cast	3	100.00%	0	0	3
Overvotes	0		0	0	0
Undervotes	3		0	0	3
Contest Totals	6		0	0	6

Summary Results Report
General Election
November 5, 2024

OFFICIAL RESULTS

County of Santa Cruz, State of Arizona

Coronado 5 05.4

Corporation Commissioner

Vote For 3

	TOTAL	VOTE %	Election Day	Provisional	Early Vote
DEM AGUILAR, YLENIA	0		0	0	0
DEM HILL, JONATHON	0		0	0	0
DEM POLACHECK, JOSHUA	0		0	0	0
REP LOPEZ, RENE	0		0	0	0
REP MARQUEZ PETERSON, LEA	0		0	0	0
REP WALDEN, RACHEL	0		0	0	0
GRN CEASE, MIKE	0		0	0	0
GRN LUXENBERG, NINA	0		0	0	0
Write-In Totals	0		0	0	0
Write-In: Invalid Write-In 3	0		0	0	0
Write-In: DEM BERTONE, FRANK	0		0	0	0
Write-In: Invalid Write-In 1	0		0	0	0
Write-In: Invalid Write-In 2	0		0	0	0
Not Assigned	0		0	0	0
Total Votes Cast	0		0	0	0
Overvotes	0		0	0	0
Undervotes	9		0	0	9
Contest Totals	9		0	0	9

Board of Supervisors Dist. 2

Vote For 1

	TOTAL	VOTE %	Election Day	Provisional	Early Vote
DEM MOLERA, RUDY "BUGS"	3	100.00%	0	0	3
REP NAVARRO, GERARD "GERRY"	0	0.00%	0	0	0
IND LUCERO, GREG	0	0.00%	0	0	0
Write-In Totals	0	0.00%	0	0	0
Write-In: Invalid Write-In	0	0.00%	0	0	0
Write-In: IND BENOIST,	0	0.00%	0	0	0
Not Assigned	0	0.00%	0	0	0
Total Votes Cast	3	100.00%	0	0	3
Overvotes	0		0	0	0
Undervotes	0		0	0	0
Contest Totals	3		0	0	3

County Assessor

Vote For 1

	TOTAL	VOTE %	Election Day	Provisional	Early Vote
DEM RAMOS, PABLO A.	2	100.00%	0	0	2
Write-In Totals	0	0.00%	0	0	0
Write-In: Invalid Write-In	0	0.00%	0	0	0
Not Assigned	0	0.00%	0	0	0
Total Votes Cast	2	100.00%	0	0	2
Overvotes	0		0	0	0
Undervotes	1		0	0	1
Contest Totals	3		0	0	3

Summary Results Report
General Election
November 5, 2024

OFFICIAL RESULTS

County of Santa Cruz, State of Arizona

Coronado 5 05.4

County Attorney

Vote For 1

	TOTAL	VOTE %	Election Day	Provisional	Early Vote
DEM SILVA, GEORGE	3	100.00%	0	0	3
Write-In Totals	0	0.00%	0	0	0
Write-In: Invalid Write-In	0	0.00%	0	0	0
Not Assigned	0	0.00%	0	0	0
Total Votes Cast	3	100.00%	0	0	3
Overvotes	0		0	0	0
Undervotes	0		0	0	0
Contest Totals	3		0	0	3

County Recorder

Vote For 1

	TOTAL	VOTE %	Election Day	Provisional	Early Vote
DEM MORENO, ANA "ANITA"	3	100.00%	0	0	3
Write-In Totals	0	0.00%	0	0	0
Write-In: Invalid Write-In	0	0.00%	0	0	0
Not Assigned	0	0.00%	0	0	0
Total Votes Cast	3	100.00%	0	0	3
Overvotes	0		0	0	0
Undervotes	0		0	0	0
Contest Totals	3		0	0	3

County School Superintendent

Vote For 1

	TOTAL	VOTE %	Election Day	Provisional	Early Vote
DEM VELÁSQUEZ, ALFREDO I.	3	100.00%	0	0	3
Write-In Totals	0	0.00%	0	0	0
Write-In: Invalid Write-In	0	0.00%	0	0	0
Not Assigned	0	0.00%	0	0	0
Total Votes Cast	3	100.00%	0	0	3
Overvotes	0		0	0	0
Undervotes	0		0	0	0
Contest Totals	3		0	0	3

County Sheriff

Vote For 1

	TOTAL	VOTE %	Election Day	Provisional	Early Vote
DEM HATHAWAY, DAVID	1	33.33%	0	0	1
IND ARNOLD, TRAVIS	2	66.67%	0	0	2
Write-In Totals	0	0.00%	0	0	0
Write-In: Invalid Write-In	0	0.00%	0	0	0
Not Assigned	0	0.00%	0	0	0
Total Votes Cast	3	100.00%	0	0	3
Overvotes	0		0	0	0
Undervotes	0		0	0	0
Contest Totals	3		0	0	3

Coronado 5 05.4

County Treasurer

Vote For 1

	TOTAL	VOTE %	Election Day	Provisional	Early Vote
DEM PAZ, ALEJANDRO	2	66.67%	0	0	2
Write-In Totals	1	33.33%	0	0	1
Write-In: Invalid Write-In	1	33.33%	0	0	1
Write-In: IND ROMERO, CAROLA	0	0.00%	0	0	0
Not Assigned	0	0.00%	0	0	0
Total Votes Cast	3	100.00%	0	0	3
Overvotes	0		0	0	0
Undervotes	0		0	0	0
Contest Totals	3		0	0	3

Justice of the Peace

Vote For 1

	TOTAL	VOTE %	Election Day	Provisional	Early Vote
DEM OLAIZ, ADRIANA	1	33.33%	0	0	1
IND SEDGWICK, RACHAEL	1	33.33%	0	0	1
Write-In Totals	1	33.33%	0	0	1
Write-In: Invalid Write-In	1	33.33%	0	0	1
Not Assigned	0	0.00%	0	0	0
Total Votes Cast	3	100.00%	0	0	3
Overvotes	0		0	0	0
Undervotes	0		0	0	0
Contest Totals	3		0	0	3

Retain Justice Bolick

Vote For 1

	TOTAL	VOTE %	Election Day	Provisional	Early Vote
YES	0	0.00%	0	0	0
NO	3	100.00%	0	0	3
Total Votes Cast	3	100.00%	0	0	3
Overvotes	0		0	0	0
Undervotes	0		0	0	0
Contest Totals	3		0	0	3

Retain Justice King

Vote For 1

	TOTAL	VOTE %	Election Day	Provisional	Early Vote
YES	0	0.00%	0	0	0
NO	3	100.00%	0	0	3
Total Votes Cast	3	100.00%	0	0	3
Overvotes	0		0	0	0
Undervotes	0		0	0	0
Contest Totals	3		0	0	3

Coronado 5 05.4

Judge of the Superior Court Div. 2

Vote For 1

	TOTAL	VOTE %	Election Day	Provisional	Early Vote
ORTEGA, LILIANA	2	100.00%	0	0	2
Write-In Totals	0	0.00%	0	0	0
Write-In: Invalid Write-In	0	0.00%	0	0	0
Not Assigned	0	0.00%	0	0	0
Total Votes Cast	2	100.00%	0	0	2
Overvotes	0		0	0	0
Undervotes	1		0	0	1
Contest Totals	3		0	0	3

SCV#35 Board Member

Vote For 2

	TOTAL	VOTE %	Election Day	Provisional	Early Vote
BEACH, BRAD	3	100.00%	0	0	3
COOK, DOUGLAS	0	0.00%	0	0	0
FREDERICK, LARRY	0	0.00%	0	0	0
GUERRERO, BEN	0	0.00%	0	0	0
KRAMER, JOEL	0	0.00%	0	0	0
Write-In Totals	0	0.00%	0	0	0
Write-In: Invalid Write-In 1	0	0.00%	0	0	0
Write-In: Invalid Write-In 2	0	0.00%	0	0	0
Not Assigned	0	0.00%	0	0	0
Total Votes Cast	3	100.00%	0	0	3
Overvotes	0		0	0	0
Undervotes	3		0	0	3
Contest Totals	6		0	0	6

Proposition 133

Vote For 1

	TOTAL	VOTE %	Election Day	Provisional	Early Vote
YES	0	0.00%	0	0	0
NO	3	100.00%	0	0	3
Total Votes Cast	3	100.00%	0	0	3
Overvotes	0		0	0	0
Undervotes	0		0	0	0
Contest Totals	3		0	0	3

Proposition 134

Vote For 1

	TOTAL	VOTE %	Election Day	Provisional	Early Vote
YES	0	0.00%	0	0	0
NO	3	100.00%	0	0	3
Total Votes Cast	3	100.00%	0	0	3
Overvotes	0		0	0	0
Undervotes	0		0	0	0
Contest Totals	3		0	0	3

Coronado 5 05.4

Proposition 135
Vote For 1

	TOTAL	VOTE %	Election Day	Provisional	Early Vote
YES	0	0.00%	0	0	0
NO	3	100.00%	0	0	3
Total Votes Cast	3	100.00%	0	0	3
Overvotes	0		0	0	0
Undervotes	0		0	0	0
Contest Totals	3		0	0	3

Proposition 136
Vote For 1

	TOTAL	VOTE %	Election Day	Provisional	Early Vote
YES	0	0.00%	0	0	0
NO	3	100.00%	0	0	3
Total Votes Cast	3	100.00%	0	0	3
Overvotes	0		0	0	0
Undervotes	0		0	0	0
Contest Totals	3		0	0	3

Proposition 137
Vote For 1

	TOTAL	VOTE %	Election Day	Provisional	Early Vote
YES	0	0.00%	0	0	0
NO	3	100.00%	0	0	3
Total Votes Cast	3	100.00%	0	0	3
Overvotes	0		0	0	0
Undervotes	0		0	0	0
Contest Totals	3		0	0	3

Proposition 138
Vote For 1

	TOTAL	VOTE %	Election Day	Provisional	Early Vote
YES	0	0.00%	0	0	0
NO	3	100.00%	0	0	3
Total Votes Cast	3	100.00%	0	0	3
Overvotes	0		0	0	0
Undervotes	0		0	0	0
Contest Totals	3		0	0	3

Coronado 5 05.4

Proposition 139

Vote For 1

	TOTAL	VOTE %	Election Day	Provisional	Early Vote
YES	3	100.00%	0	0	3
NO	0	0.00%	0	0	0
Total Votes Cast	3	100.00%	0	0	3
Overvotes	0		0	0	0
Undervotes	0		0	0	0
Contest Totals	3		0	0	3

Proposition 140

Vote For 1

	TOTAL	VOTE %	Election Day	Provisional	Early Vote
YES	3	100.00%	0	0	3
NO	0	0.00%	0	0	0
Total Votes Cast	3	100.00%	0	0	3
Overvotes	0		0	0	0
Undervotes	0		0	0	0
Contest Totals	3		0	0	3

Proposition 311

Vote For 1

	TOTAL	VOTE %	Election Day	Provisional	Early Vote
YES	1	33.33%	0	0	1
NO	2	66.67%	0	0	2
Total Votes Cast	3	100.00%	0	0	3
Overvotes	0		0	0	0
Undervotes	0		0	0	0
Contest Totals	3		0	0	3

Proposition 312




Vote For 1

	TOTAL	VOTE %	Election Day	Provisional	Early Vote
YES	1	33.33%	0	0	1
NO	2	66.67%	0	0	2
Total Votes Cast	3	100.00%	0	0	3
Overvotes	0		0	0	0
Undervotes	0		0	0	0
Contest Totals	3		0	0	3

Coronado 5 05.4




Proposition 313

Vote For 1

	TOTAL	VOTE %	Election Day	Provisional	Early Vote
YES	1	33.33% 	0	0	1
NO	2	66.67% 	0	0	2
Total Votes Cast	3	100.00% 	0	0	3
Overvotes	0		0	0	0
Undervotes	0		0	0	0
Contest Totals	3		0	0	3




Proposition 314

Vote For 1

	TOTAL	VOTE %	Election Day	Provisional	Early Vote
YES	1	33.33% 	0	0	1
NO	2	66.67% 	0	0	2
Total Votes Cast	3	100.00% 	0	0	3
Overvotes	0		0	0	0
Undervotes	0		0	0	0
Contest Totals	3		0	0	3




Proposition 315

Vote For 1

	TOTAL	VOTE %	Election Day	Provisional	Early Vote
YES	0	0.00% 	0	0	0
NO	3	100.00% 	0	0	3
Total Votes Cast	3	100.00% 	0	0	3
Overvotes	0		0	0	0
Undervotes	0		0	0	0
Contest Totals	3		0	0	3

SCV#35 Override Cont.

Vote For 1

	TOTAL	VOTE %	Election Day	Provisional	Early Vote
OVERRIDE CONT. YES	3	100.00% 	0	0	3
OVERRIDE CONT. NO	0	0.00% 	0	0	0
Total Votes Cast	3	100.00% 	0	0	3
Overvotes	0		0	0	0
Undervotes	0		0	0	0
Contest Totals	3		0	0	3

Summary Results Report
General Election
November 5, 2024

OFFICIAL RESULTS














County of Santa Cruz, State of Arizona

Elgin 6 06.1/06.2/06.3

Statistics	TOTAL	Election Day	Provisional	Early Vote
Registered Voters - Total	668			
Ballots Cast - Total	560	116	2	442
Ballots Cast - Blank	10	1	0	9
Voter Turnout - Total	83.83%			















Presidential Electors

Vote For 1

	TOTAL	VOTE %	Election Day	Provisional	Early Vote
DEM HARRIS/WALZ	199	35.73% 	15	1	183
REP TRUMP/VANCE	349	62.66% 	100	1	248
LBT OLIVER/TER MAAT	4	0.72% 	0	0	4
GRN STEIN/WARE	1	0.18% 	0	0	1
Write-In Totals	4	0.72% 	1	0	3
Write-In: Invalid Write-In	4	0.72% 	1	0	3
Write-In: CON SKOUSEN/COMBS	0	0.00% 	0	0	0
Write-In: IND AYYADURAI/ELLIS	0	0.00% 	0	0	0
Write-In: NON	0	0.00% 	0	0	0
Write-In: PSL DE LA	0	0.00% 	0	0	0
Write-In: IND SHELTON/SERRA	0	0.00% 	0	0	0
Not Assigned	0	0.00% 	0	0	0
Total Votes Cast	557	100.00% 	116	2	439
Overvotes	1		0	0	1
Undervotes	2		0	0	2
Contest Totals	560		116	2	442

U.S. Senator

Vote For 1

	TOTAL	VOTE %	Election Day	Provisional	Early Vote
DEM GALLEGOS, RUBEN	212	38.48% 	18	1	193
REP LAKE, KARI	326	59.17% 	96	1	229
GRN QUINTANA, EDUARDO	12	2.18% 	0	0	12
Write-In Totals	1	0.18% 	0	0	1
Write-In: NON PETTY, SHAWN	1	0.18% 	0	0	1
Write-In: Invalid Write-In	0	0.00% 	0	0	0
Write-In: REP PROSSER, JANNIE "JANNIE"	0	0.00% 	0	0	0
Write-In: LBT WILLIAMS, SARAH	0	0.00% 	0	0	0
Write-In: IND BECKETT,	0	0.00% 	0	0	0
Write-In: IND SANDERS,	0	0.00% 	0	0	0
Write-In: NON BOZIC, DAVID	0	0.00% 	0	0	0
Write-In: UAT RODRIGUEZ,	0	0.00% 	0	0	0
Not Assigned	0	0.00% 	0	0	0
Total Votes Cast	551	100.00% 	114	2	435
Overvotes	0		0	0	0
Undervotes	9		2	0	7
Contest Totals	560		116	2	442

Elgin 6 06.1/06.2/06.3

U.S. Representative in Congress Dist. 7

Vote For 1

	TOTAL	VOTE %	Election Day	Provisional	Early Vote
DEM GRIJALVA, RAÚL M.	190	35.19%	14	1	175
REP BUTIEREZ SR., DANIEL	350	64.81%	99	1	250
Write-In Totals	0	0.00%	0	0	0
Write-In: Invalid Write-In	0	0.00%	0	0	0
Not Assigned	0	0.00%	0	0	0
Total Votes Cast	540	100.00%	113	2	425
Overvotes	0		0	0	0
Undervotes	20		3	0	17
Contest Totals	560		116	2	442

State Senator Dist. 19

Vote For 1

	TOTAL	VOTE %	Election Day	Provisional	Early Vote
DEM KARP, BOB	185	34.64%	14	1	170
REP GOWAN, DAVID	348	65.17%	99	1	248
Write-In Totals	1	0.19%	0	0	1
Write-In: Invalid Write-In	1	0.19%	0	0	1
Not Assigned	0	0.00%	0	0	0
Total Votes Cast	534	100.00%	113	2	419
Overvotes	0		0	0	0
Undervotes	26		3	0	23
Contest Totals	560		116	2	442

State Representative Dist. 19

Vote For 2

	TOTAL	VOTE %	Election Day	Provisional	Early Vote
DEM FROSTROM JR., GREGG	191	23.12%	15	1	175
REP DIAZ, LUPE	299	36.20%	80	1	218
REP GRIFFIN, GAIL	336	40.68%	85	1	250
Write-In Totals	0	0.00%	0	0	0
Write-In: Invalid Write-In 2	0	0.00%	0	0	0
Write-In: Invalid Write-In 1	0	0.00%	0	0	0
Not Assigned	0	0.00%	0	0	0
Total Votes Cast	826	100.00%	180	3	643
Overvotes	0		0	0	0
Undervotes	294		52	1	241
Contest Totals	1,120		232	4	884

Summary Results Report
General Election
November 5, 2024

OFFICIAL RESULTS

County of Santa Cruz, State of Arizona

Elgin 6 06.1/06.2/06.3

Corporation Commissioner

Vote For 3

	TOTAL	VOTE %	Election Day	Provisional	Early Vote
DEM AGUILAR, YLENIA	167	11.49%	14	1	152
DEM HILL, JONATHON	171	11.77%	12	1	158
DEM POLACHECK, JOSHUA	163	11.22%	11	1	151
REP LOPEZ, RENE	308	21.20%	85	1	222
REP MARQUEZ PETERSON, LEA	287	19.75%	71	1	215
REP WALDEN, RACHEL	321	22.09%	86	1	234
GRN CEASE, MIKE	21	1.45%	5	0	16
GRN LUXENBERG, NINA	15	1.03%	4	0	11
Write-In Totals	0	0.00%	0	0	0
Write-In: Invalid Write-In 3	0	0.00%	0	0	0
Write-In: DEM BERTONE, FRANK	0	0.00%	0	0	0
Write-In: Invalid Write-In 1	0	0.00%	0	0	0
Write-In: Invalid Write-In 2	0	0.00%	0	0	0
Not Assigned	0	0.00%	0	0	0
Total Votes Cast	1,453	100.00%	288	6	1,159
Overvotes	3		0	0	3
Undervotes	224		60	0	164
Contest Totals	1,680		348	6	1,326

Board of Supervisors Dist. 3

Vote For 1

	TOTAL	VOTE %	Election Day	Provisional	Early Vote
DEM FANNING, JOHN	185	35.04%	11	1	173
REP JEREZ, JESUS V.	343	64.96%	99	1	243
Write-In Totals	0	0.00%	0	0	0
Write-In: Invalid Write-In	0	0.00%	0	0	0
Not Assigned	0	0.00%	0	0	0
Total Votes Cast	528	100.00%	110	2	416
Overvotes	0		0	0	0
Undervotes	32		6	0	26
Contest Totals	560		116	2	442

County Assessor

Vote For 1

	TOTAL	VOTE %	Election Day	Provisional	Early Vote
DEM RAMOS, PABLO A.	269	92.44%	41	1	227
Write-In Totals	22	7.56%	8	0	14
Write-In: Invalid Write-In	22	7.56%	8	0	14
Not Assigned	0	0.00%	0	0	0
Total Votes Cast	291	100.00%	49	1	241
Overvotes	0		0	0	0
Undervotes	269		67	1	201
Contest Totals	560		116	2	442

Summary Results Report
General Election
November 5, 2024

OFFICIAL RESULTS

County of Santa Cruz, State of Arizona

Elgin 6 06.1/06.2/06.3

County Attorney

Vote For 1

	TOTAL	VOTE %	Election Day	Provisional	Early Vote
DEM SILVA, GEORGE	267	93.03%	41	1	225
Write-In Totals	20	6.97%	8	0	12
Write-In: Invalid Write-In	20	6.97%	8	0	12
Not Assigned	0	0.00%	0	0	0
Total Votes Cast	287	100.00%	49	1	237
Overvotes	0		0	0	0
Undervotes	273		67	1	205
Contest Totals	560		116	2	442

County Recorder

Vote For 1

	TOTAL	VOTE %	Election Day	Provisional	Early Vote
DEM MORENO, ANA "ANITA"	270	93.43%	39	1	230
Write-In Totals	19	6.57%	9	0	10
Write-In: Invalid Write-In	19	6.57%	9	0	10
Not Assigned	0	0.00%	0	0	0
Total Votes Cast	289	100.00%	48	1	240
Overvotes	0		0	0	0
Undervotes	271		68	1	202
Contest Totals	560		116	2	442

County School Superintendent

Vote For 1

	TOTAL	VOTE %	Election Day	Provisional	Early Vote
DEM VELÁSQUEZ, ALFREDO I.	267	94.01%	40	1	226
Write-In Totals	17	5.99%	8	0	9
Write-In: Invalid Write-In	17	5.99%	8	0	9
Not Assigned	0	0.00%	0	0	0
Total Votes Cast	284	100.00%	48	1	235
Overvotes	0		0	0	0
Undervotes	276		68	1	207
Contest Totals	560		116	2	442

County Sheriff

Vote For 1

	TOTAL	VOTE %	Election Day	Provisional	Early Vote
DEM HATHAWAY, DAVID	193	38.60%	19	1	173
IND ARNOLD, TRAVIS	305	61.00%	78	1	226
Write-In Totals	2	0.40%	2	0	0
Write-In: Invalid Write-In	2	0.40%	2	0	0
Not Assigned	0	0.00%	0	0	0
Total Votes Cast	500	100.00%	99	2	399
Overvotes	0		0	0	0
Undervotes	60		17	0	43
Contest Totals	560		116	2	442

Elgin 6 06.1/06.2/06.3

County Treasurer

Vote For 1

	TOTAL	VOTE %	Election Day	Provisional	Early Vote
DEM PAZ, ALEJANDRO	260	87.54%	36	1	223
Write-In Totals	37	12.46%	11	0	26
Write-In: IND ROMERO, CAROLA	19	6.40%	4	0	15
Write-In: Invalid Write-In	18	6.06%	7	0	11
Not Assigned	0	0.00%	0	0	0
Total Votes Cast	297	100.00%	47	1	249
Overvotes	0		0	0	0
Undervotes	263		69	1	193
Contest Totals	560		116	2	442

Justice of the Peace

Vote For 1

	TOTAL	VOTE %	Election Day	Provisional	Early Vote
DEM OLAIZ, ADRIANA	165	35.18%	15	1	149
IND SEDGWICK, RACHAEL	299	63.75%	77	1	221
Write-In Totals	5	1.07%	3	0	2
Write-In: Invalid Write-In	5	1.07%	3	0	2
Not Assigned	0	0.00%	0	0	0
Total Votes Cast	469	100.00%	95	2	372
Overvotes	0		0	0	0
Undervotes	91		21	0	70
Contest Totals	560		116	2	442

Retain Justice Bolick

Vote For 1

	TOTAL	VOTE %	Election Day	Provisional	Early Vote
YES	285	64.33%	61	0	224
NO	158	35.67%	24	1	133
Total Votes Cast	443	100.00%	85	1	357
Overvotes	1		0	0	1
Undervotes	116		31	1	84
Contest Totals	560		116	2	442

Retain Justice King

Vote For 1

	TOTAL	VOTE %	Election Day	Provisional	Early Vote
YES	277	62.53%	59	0	218
NO	166	37.47%	25	1	140
Total Votes Cast	443	100.00%	84	1	358
Overvotes	0		0	0	0
Undervotes	117		32	1	84
Contest Totals	560		116	2	442

Elgin 6 06.1/06.2/06.3

Judge of the Superior Court Div. 2

Vote For 1

	TOTAL	VOTE %	Election Day	Provisional	Early Vote
ORTEGA, LILIANA	316	96.64%	52	1	263
Write-In Totals	11	3.36%	5	0	6
Write-In: Invalid Write-In	11	3.36%	5	0	6
Not Assigned	0	0.00%	0	0	0
Total Votes Cast	327	100.00%	57	1	269
Overvotes	0		0	0	0
Undervotes	233		59	1	173
Contest Totals	560		116	2	442

Proposition 133

Vote For 1

	TOTAL	VOTE %	Election Day	Provisional	Early Vote
YES	242	46.81%	69	0	173
NO	275	53.19%	40	2	233
Total Votes Cast	517	100.00%	109	2	406
Overvotes	0		0	0	0
Undervotes	43		7	0	36
Contest Totals	560		116	2	442

Proposition 134

Vote For 1

	TOTAL	VOTE %	Election Day	Provisional	Early Vote
YES	259	50.39%	73	0	186
NO	255	49.61%	35	2	218
Total Votes Cast	514	100.00%	108	2	404
Overvotes	0		0	0	0
Undervotes	46		8	0	38
Contest Totals	560		116	2	442

Proposition 135




Vote For 1

	TOTAL	VOTE %	Election Day	Provisional	Early Vote
YES	267	51.35%	81	0	186
NO	253	48.65%	27	2	224
Total Votes Cast	520	100.00%	108	2	410
Overvotes	0		0	0	0
Undervotes	40		8	0	32
Contest Totals	560		116	2	442

Elgin 6 06.1/06.2/06.3




Proposition 136

Vote For 1

	TOTAL	VOTE %	Election Day	Provisional	Early Vote
YES	230	45.28% 	71	0	159
NO	278	54.72% 	32	2	244
Total Votes Cast	508	100.00% 	103	2	403
Overvotes	0		0	0	0
Undervotes	52		13	0	39
Contest Totals	560		116	2	442




Proposition 137

Vote For 1

	TOTAL	VOTE %	Election Day	Provisional	Early Vote
YES	129	25.10% 	48	0	81
NO	385	74.90% 	60	2	323
Total Votes Cast	514	100.00% 	108	2	404
Overvotes	0		0	0	0
Undervotes	46		8	0	38
Contest Totals	560		116	2	442




Proposition 138

Vote For 1

	TOTAL	VOTE %	Election Day	Provisional	Early Vote
YES	155	29.58% 	45	1	109
NO	369	70.42% 	61	1	307
Total Votes Cast	524	100.00% 	106	2	416
Overvotes	0		0	0	0
Undervotes	36		10	0	26
Contest Totals	560		116	2	442

Proposition 139




Vote For 1

	TOTAL	VOTE %	Election Day	Provisional	Early Vote
YES	272	50.37% 	27	1	244
NO	268	49.63% 	85	1	182
Total Votes Cast	540	100.00% 	112	2	426
Overvotes	0		0	0	0
Undervotes	20		4	0	16
Contest Totals	560		116	2	442

Elgin 6 06.1/06.2/06.3




Proposition 140

Vote For 1

	TOTAL	VOTE %	Election Day	Provisional	Early Vote
YES	214	40.53% 	39	0	175
NO	314	59.47% 	72	2	240
Total Votes Cast	528	100.00% 	111	2	415
Overvotes	0		0	0	0
Undervotes	32		5	0	27
Contest Totals	560		116	2	442




Proposition 311

Vote For 1

	TOTAL	VOTE %	Election Day	Provisional	Early Vote
YES	360	67.04% 	81	0	279
NO	177	32.96% 	31	2	144
Total Votes Cast	537	100.00% 	112	2	423
Overvotes	0		0	0	0
Undervotes	22		4	0	18
Contest Totals	559		116	2	441




Proposition 312

Vote For 1

	TOTAL	VOTE %	Election Day	Provisional	Early Vote
YES	354	67.05% 	87	0	267
NO	174	32.95% 	23	1	150
Total Votes Cast	528	100.00% 	110	1	417
Overvotes	0		0	0	0
Undervotes	31		6	1	24
Contest Totals	559		116	2	441

Proposition 313

Vote For 1

	TOTAL	VOTE %	Election Day	Provisional	Early Vote
YES	376	70.15% 	87	1	288
NO	160	29.85% 	24	1	135
Total Votes Cast	536	100.00% 	111	2	423
Overvotes	0		0	0	0
Undervotes	23		5	0	18
Contest Totals	559		116	2	441

Elgin 6 06.1/06.2/06.3

Proposition 314
Vote For 1

	TOTAL	VOTE %	Election Day	Provisional	Early Vote
YES	373	69.85% <div><div></div></div>	94	1	278
NO	161	30.15% <div><div></div></div>	17	1	143
Total Votes Cast	534	100.00% <div><div></div></div>	111	2	421
Overvotes	0		0	0	0
Undervotes	25		5	0	20
Contest Totals	559		116	2	441

Proposition 315
Vote For 1

	TOTAL	VOTE %	Election Day	Provisional	Early Vote
YES	276	53.70% <div><div></div></div>	74	0	202
NO	238	46.30% <div><div></div></div>	33	2	203
Total Votes Cast	514	100.00% <div><div></div></div>	107	2	405
Overvotes	0		0	0	0
Undervotes	45		9	0	36
Contest Totals	559		116	2	441

Summary Results Report
General Election
November 5, 2024

OFFICIAL RESULTS

County of Santa Cruz, State of Arizona

Rio Rico 7 07.1/07.2/07.4

Statistics	TOTAL	Election Provisional	Early Vote	Day
Registered Voters - Total	4,469			
Ballots Cast - Total	3,012	658	19	2,335
Ballots Cast - Blank	96	33	0	63
Voter Turnout - Total	67.40%			

Presidential Electors

Vote For 1

	TOTAL	VOTE %	Election Provisional	Early Vote	Day
DEM HARRIS/WALZ	1,533	51.41%	248	9	1,276
REP TRUMP/VANCE	1,417	47.52%	389	10	1,018
LBT OLIVER/TER MAAT	16	0.54%	3	0	13
GRN STEIN/WARE	14	0.47%	7	0	7
Write-In Totals	2	0.07%	0	0	2
Write-In: Invalid Write-In	2	0.07%	0	0	2
Write-In: CON SKOUSEN/COMBS	0	0.00%	0	0	0
Write-In: IND AYYADURAI/ELLIS	0	0.00%	0	0	0
Write-In: NON	0	0.00%	0	0	0
Write-In: PSL DE LA	0	0.00%	0	0	0
Write-In: IND SHELTON/SERRA	0	0.00%	0	0	0
Not Assigned	0	0.00%	0	0	0
Total Votes Cast	2,982	100.00%	647	19	2,316
Overvotes	14		8	0	6
Undervotes	16		3	0	13
Contest Totals	3,012		658	19	2,335

U.S. Senator

Vote For 1

	TOTAL	VOTE %	Election Provisional	Early Vote	Day
DEM GALLEGOS, RUBEN	1,648	56.02%	311	11	1,326
REP LAKE, KARI	1,194	40.58%	308	5	881
GRN QUINTANA, EDUARDO	98	3.33%	18	3	77
Write-In Totals	2	0.07%	1	0	1
Write-In: Invalid Write-In	1	0.03%	0	0	1
Write-In: IND BECKETT,	1	0.03%	1	0	0
Write-In: REP PROSSER, JANNIE "JANNIE"	0	0.00%	0	0	0
Write-In: LBT WILLIAMS, SARAH	0	0.00%	0	0	0
Write-In: IND SANDERS,	0	0.00%	0	0	0
Write-In: NON BOZIC, DAVID	0	0.00%	0	0	0
Write-In: NON PETTY, SHAWN	0	0.00%	0	0	0
Write-In: UAT RODRIGUEZ,	0	0.00%	0	0	0
Not Assigned	0	0.00%	0	0	0
Total Votes Cast	2,942	100.00%	638	19	2,285
Overvotes	0		0	0	0
Undervotes	70		20	0	50
Contest Totals	3,012		658	19	2,335

Rio Rico 7 07.1/07.2/07.4

U.S. Representative in Congress Dist. 7

Vote For 1

	TOTAL	VOTE %	Election Day	Provisional	Early Vote
DEM GRIJALVA, RAÚL M.	1,647	56.58%	316	12	1,319
REP BUTIEREZ SR., DANIEL	1,261	43.32%	309	6	946
Write-In Totals	3	0.10%	0	0	3
Write-In: Invalid Write-In	3	0.10%	0	0	3
Not Assigned	0	0.00%	0	0	0
Total Votes Cast	2,911	100.00%	625	18	2,268
Overvotes	2		0	0	2
Undervotes	99		33	1	65
Contest Totals	3,012		658	19	2,335

State Senator Dist. 21

Vote For 1

	TOTAL	VOTE %	Election Day	Provisional	Early Vote
DEM GABALDÓN, ROSANNA	2,045	94.98%	455	15	1,575
Write-In Totals	108	5.02%	37	0	71
Write-In: Invalid Write-In	108	5.02%	37	0	71
Not Assigned	0	0.00%	0	0	0
Total Votes Cast	2,153	100.00%	492	15	1,646
Overvotes	2		1	0	1
Undervotes	857		165	4	688
Contest Totals	3,012		658	19	2,335

State Representative Dist. 21

Vote For 2

	TOTAL	VOTE %	Election Day	Provisional	Early Vote
DEM HERNANDEZ, CONSUELO	1,570	38.49%	299	8	1,263
DEM STAHL HAMILTON, STEPHANIE	1,223	29.98%	161	7	1,055
REP KIBBEY, CHRISTOPHER	1,266	31.04%	330	8	928
Write-In Totals	20	0.49%	3	0	17
Write-In: Invalid Write-In 1	19	0.47%	3	0	16
Write-In: Invalid Write-In 2	1	0.02%	0	0	1
Not Assigned	0	0.00%	0	0	0
Total Votes Cast	4,079	100.00%	793	23	3,263
Overvotes	6		2	0	4
Undervotes	1,939		521	15	1,403
Contest Totals	6,024		1,316	38	4,670

Summary Results Report
General Election
November 5, 2024

OFFICIAL RESULTS

County of Santa Cruz, State of Arizona

Rio Rico 7 07.1/07.2/07.4

Corporation Commissioner

Vote For 3

	TOTAL	VOTE %	Election Day	Provisional	Early Vote
DEM AGUILAR, YLENIA	1,417	20.78%	238	7	1,172
DEM HILL, JONATHON	1,126	16.52%	150	6	970
DEM POLACHECK, JOSHUA	1,015	14.89%	120	2	893
REP LOPEZ, RENE	1,119	16.41%	272	7	840
REP MARQUEZ PETERSON, LEA	960	14.08%	198	3	759
REP WALDEN, RACHEL	968	14.20%	204	2	762
GRN CEASE, MIKE	99	1.45%	22	1	76
GRN LUXENBERG, NINA	110	1.61%	19	1	90
Write-In Totals	4	0.06%	0	0	4
Write-In: Invalid Write-In 1	2	0.03%	0	0	2
Write-In: Invalid Write-In 3	1	0.01%	0	0	1
Write-In: Invalid Write-In 2	1	0.01%	0	0	1
Write-In: DEM BERTONE, FRANK	0	0.00%	0	0	0
Not Assigned	0	0.00%	0	0	0
Total Votes Cast	6,818	100.00%	1,223	29	5,566
Overvotes	3		0	0	3
Undervotes	2,215		751	28	1,436
Contest Totals	9,036		1,974	57	7,005

Board of Supervisors Dist. 3

Vote For 1

	TOTAL	VOTE %	Election Day	Provisional	Early Vote
DEM FANNING, JOHN	1,862	64.27%	371	8	1,483
REP JEREZ, JESUS V.	1,034	35.69%	257	9	768
Write-In Totals	1	0.03%	0	0	1
Write-In: Invalid Write-In	1	0.03%	0	0	1
Not Assigned	0	0.00%	0	0	0
Total Votes Cast	2,897	100.00%	628	17	2,252
Overvotes	2		1	0	1
Undervotes	113		29	2	82
Contest Totals	3,012		658	19	2,335

County Assessor

Vote For 1

	TOTAL	VOTE %	Election Day	Provisional	Early Vote
DEM RAMOS, PABLO A.	2,160	95.45%	491	16	1,653
Write-In Totals	103	4.55%	30	0	73
Write-In: Invalid Write-In	103	4.55%	30	0	73
Not Assigned	0	0.00%	0	0	0
Total Votes Cast	2,263	100.00%	521	16	1,726
Overvotes	0		0	0	0
Undervotes	749		137	3	609
Contest Totals	3,012		658	19	2,335

Summary Results Report
General Election
November 5, 2024

OFFICIAL RESULTS

County of Santa Cruz, State of Arizona

Rio Rico 7 07.1/07.2/07.4

County Attorney

Vote For 1

	TOTAL	VOTE %	Election Day	Provisional	Early Vote
DEM SILVA, GEORGE	2,137	95.57%	491	17	1,629
Write-In Totals	99	4.43%	35	0	64
Write-In: Invalid Write-In	99	4.43%	35	0	64
Not Assigned	0	0.00%	0	0	0
Total Votes Cast	2,236	100.00%	526	17	1,693
Overvotes	0		0	0	0
Undervotes	776		132	2	642
Contest Totals	3,012		658	19	2,335

County Recorder

Vote For 1

	TOTAL	VOTE %	Election Day	Provisional	Early Vote
DEM MORENO, ANA "ANITA"	2,211	96.17%	494	18	1,699
Write-In Totals	88	3.83%	30	0	58
Write-In: Invalid Write-In	88	3.83%	30	0	58
Not Assigned	0	0.00%	0	0	0
Total Votes Cast	2,299	100.00%	524	18	1,757
Overvotes	0		0	0	0
Undervotes	713		134	1	578
Contest Totals	3,012		658	19	2,335

County School Superintendent

Vote For 1

	TOTAL	VOTE %	Election Day	Provisional	Early Vote
DEM VELÁSQUEZ, ALFREDO I.	2,178	96.20%	498	16	1,664
Write-In Totals	86	3.80%	32	0	54
Write-In: Invalid Write-In	86	3.80%	32	0	54
Not Assigned	0	0.00%	0	0	0
Total Votes Cast	2,264	100.00%	530	16	1,718
Overvotes	1		0	0	1
Undervotes	747		128	3	616
Contest Totals	3,012		658	19	2,335

County Sheriff

Vote For 1

	TOTAL	VOTE %	Election Day	Provisional	Early Vote
DEM HATHAWAY, DAVID	1,534	54.20%	294	11	1,229
IND ARNOLD, TRAVIS	1,274	45.02%	299	5	970
Write-In Totals	22	0.78%	13	0	9
Write-In: Invalid Write-In	22	0.78%	13	0	9
Not Assigned	0	0.00%	0	0	0
Total Votes Cast	2,830	100.00%	606	16	2,208
Overvotes	1		0	0	1
Undervotes	181		52	3	126
Contest Totals	3,012		658	19	2,335

Rio Rico 7 07.1/07.2/07.4

County Treasurer

Vote For 1

	TOTAL	VOTE %	Election Day	Provisional	Early Vote
DEM PAZ, ALEJANDRO	2,132	90.38% <div><div></div></div>	480	16	1,636
Write-In Totals	227	9.62% <div><div></div></div>	58	1	168
Write-In: IND ROMERO, CAROLA	161	6.82% <div><div></div></div>	32	1	128
Write-In: Invalid Write-In	66	2.80% <div><div></div></div>	26	0	40
Not Assigned	0	0.00% <div><div></div></div>	0	0	0
Total Votes Cast	2,359	100.00% <div><div></div></div>	538	17	1,804
Overvotes	1		1	0	0
Undervotes	652		119	2	531
Contest Totals	3,012		658	19	2,335

Justice of the Peace

Vote For 1

	TOTAL	VOTE %	Election Day	Provisional	Early Vote
DEM OLAIZ, ADRIANA	1,716	62.63% <div><div></div></div>	385	8	1,323
IND SEDGWICK, RACHAEL	998	36.42% <div><div></div></div>	199	8	791
Write-In Totals	26	0.95% <div><div></div></div>	10	1	15
Write-In: Invalid Write-In	26	0.95% <div><div></div></div>	10	1	15
Not Assigned	0	0.00% <div><div></div></div>	0	0	0
Total Votes Cast	2,740	100.00% <div><div></div></div>	594	17	2,129
Overvotes	1		1	0	0
Undervotes	271		63	2	206
Contest Totals	3,012		658	19	2,335

Retain Justice Bolick

Vote For 1

	TOTAL	VOTE %	Election Day	Provisional	Early Vote
YES	1,456	57.32% <div><div></div></div>	324	9	1,123
NO	1,084	42.68% <div><div></div></div>	227	6	851
Total Votes Cast	2,540	100.00% <div><div></div></div>	551	15	1,974
Overvotes	1		1	0	0
Undervotes	471		106	4	361
Contest Totals	3,012		658	19	2,335

Retain Justice King

Vote For 1

	TOTAL	VOTE %	Election Day	Provisional	Early Vote
YES	1,515	60.29% <div><div></div></div>	342	12	1,161
NO	998	39.71% <div><div></div></div>	209	4	785
Total Votes Cast	2,513	100.00% <div><div></div></div>	551	16	1,946
Overvotes	2		1	0	1
Undervotes	497		106	3	388
Contest Totals	3,012		658	19	2,335

Rio Rico 7 07.1/07.2/07.4

Judge of the Superior Court Div. 2

Vote For 1

	TOTAL	VOTE %	Election Day	Provisional	Early Vote
ORTEGA, LILIANA	2,194	97.82%	508	16	1,670
Write-In Totals	49	2.18%	17	0	32
Write-In: Invalid Write-In	49	2.18%	17	0	32
Not Assigned	0	0.00%	0	0	0
Total Votes Cast	2,243	100.00%	525	16	1,702
Overvotes	0		0	0	0
Undervotes	769		133	3	633
Contest Totals	3,012		658	19	2,335

SCV#35 Board Member

Vote For 2

	TOTAL	VOTE %	Election Day	Provisional	Early Vote
BEACH, BRAD	1,080	26.54%	179	5	896
COOK, DOUGLAS	540	13.27%	136	2	402
FREDERICK, LARRY	677	16.64%	130	2	545
GUERRERO, BEN	937	23.03%	231	6	700
KRAMER, JOEL	800	19.66%	147	6	647
Write-In Totals	35	0.86%	10	1	24
Write-In: Invalid Write-In 1	24	0.59%	8	1	15
Write-In: Invalid Write-In 2	11	0.27%	2	0	9
Not Assigned	0	0.00%	0	0	0
Total Votes Cast	4,069	100.00%	833	22	3,214
Overvotes	42		10	0	32
Undervotes	1,913		473	16	1,424
Contest Totals	6,024		1,316	38	4,670

Proposition 133

Vote For 1

	TOTAL	VOTE %	Election Day	Provisional	Early Vote
YES	1,173	42.10%	279	7	887
NO	1,613	57.90%	308	8	1,297
Total Votes Cast	2,786	100.00%	587	15	2,184
Overvotes	0		0	0	0
Undervotes	226		71	4	151
Contest Totals	3,012		658	19	2,335

Proposition 134




Vote For 1

	TOTAL	VOTE %	Election Day	Provisional	Early Vote
YES	1,160	41.95%	295	8	857
NO	1,605	58.05%	285	7	1,313
Total Votes Cast	2,765	100.00%	580	15	2,170
Overvotes	1		0	0	1
Undervotes	246		78	4	164
Contest Totals	3,012		658	19	2,335

Rio Rico 7 07.1/07.2/07.4




Proposition 135

Vote For 1

	TOTAL	VOTE %	Election Day	Provisional	Early Vote
YES	1,274	46.23% 	301	9	964
NO	1,482	53.77% 	274	5	1,203
Total Votes Cast	2,756	100.00% 	575	14	2,167
Overvotes	0		0	0	0
Undervotes	256		83	5	168
Contest Totals	3,012		658	19	2,335




Proposition 136

Vote For 1

	TOTAL	VOTE %	Election Day	Provisional	Early Vote
YES	1,069	38.76% 	287	8	774
NO	1,689	61.24% 	295	8	1,386
Total Votes Cast	2,758	100.00% 	582	16	2,160
Overvotes	0		0	0	0
Undervotes	254		76	3	175
Contest Totals	3,012		658	19	2,335




Proposition 137

Vote For 1

	TOTAL	VOTE %	Election Day	Provisional	Early Vote
YES	700	25.35% 	192	2	506
NO	2,061	74.65% 	389	14	1,658
Total Votes Cast	2,761	100.00% 	581	16	2,164
Overvotes	0		0	0	0
Undervotes	251		77	3	171
Contest Totals	3,012		658	19	2,335

Proposition 138




Vote For 1

	TOTAL	VOTE %	Election Day	Provisional	Early Vote
YES	691	24.52% 	170	4	517
NO	2,127	75.48% 	435	13	1,679
Total Votes Cast	2,818	100.00% 	605	17	2,196
Overvotes	1		0	0	1
Undervotes	193		53	2	138
Contest Totals	3,012		658	19	2,335

Rio Rico 7 07.1/07.2/07.4




Proposition 139

Vote For 1

	TOTAL	VOTE %	Election Day	Provisional	Early Vote
YES	1,814	63.45% 	345	14	1,455
NO	1,045	36.55% 	270	4	771
Total Votes Cast	2,859	100.00% 	615	18	2,226
Overvotes	0		0	0	0
Undervotes	153		43	1	109
Contest Totals	3,012		658	19	2,335




Proposition 140

Vote For 1

	TOTAL	VOTE %	Election Day	Provisional	Early Vote
YES	1,434	51.49% 	328	11	1,095
NO	1,351	48.51% 	262	5	1,084
Total Votes Cast	2,785	100.00% 	590	16	2,179
Overvotes	0		0	0	0
Undervotes	227		68	3	156
Contest Totals	3,012		658	19	2,335




Proposition 311

Vote For 1

	TOTAL	VOTE %	Election Day	Provisional	Early Vote
YES	2,021	70.79% 	463	15	1,543
NO	834	29.21% 	150	4	680
Total Votes Cast	2,855	100.00% 	613	19	2,223
Overvotes	0		0	0	0
Undervotes	141		45	0	96
Contest Totals	2,996		658	19	2,319

Proposition 312




Vote For 1

	TOTAL	VOTE %	Election Day	Provisional	Early Vote
YES	1,673	59.79% 	402	14	1,257
NO	1,125	40.21% 	194	4	927
Total Votes Cast	2,798	100.00% 	596	18	2,184
Overvotes	1		1	0	0
Undervotes	197		61	1	135
Contest Totals	2,996		658	19	2,319

Rio Rico 7 07.1/07.2/07.4




Proposition 313

Vote For 1

	TOTAL	VOTE %	Election Day	Provisional	Early Vote
YES	1,943	68.44% 	431	15	1,497
NO	896	31.56% 	180	4	712
Total Votes Cast	2,839	100.00% 	611	19	2,209
Overvotes	1		0	0	1
Undervotes	156		47	0	109
Contest Totals	2,996		658	19	2,319




Proposition 314

Vote For 1

	TOTAL	VOTE %	Election Day	Provisional	Early Vote
YES	1,719	60.55% 	399	11	1,309
NO	1,120	39.45% 	205	7	908
Total Votes Cast	2,839	100.00% 	604	18	2,217
Overvotes	0		0	0	0
Undervotes	157		54	1	102
Contest Totals	2,996		658	19	2,319




Proposition 315

Vote For 1

	TOTAL	VOTE %	Election Day	Provisional	Early Vote
YES	1,189	43.08% 	285	9	895
NO	1,571	56.92% 	306	9	1,256
Total Votes Cast	2,760	100.00% 	591	18	2,151
Overvotes	0		0	0	0
Undervotes	236		67	1	168
Contest Totals	2,996		658	19	2,319

SCV#35 Override Cont.

Vote For 1

	TOTAL	VOTE %	Election Day	Provisional	Early Vote
OVERRIDE CONT. YES	1,419	51.47% 	342	10	1,067
OVERRIDE CONT. NO	1,338	48.53% 	253	8	1,077
Total Votes Cast	2,757	100.00% 	595	18	2,144
Overvotes	0		0	0	0
Undervotes	239		63	1	175
Contest Totals	2,996		658	19	2,319

Summary Results Report
General Election
November 5, 2024

OFFICIAL RESULTS

County of Santa Cruz, State of Arizona

Rio Rico 7 07.3/07.5

Statistics	TOTAL	Election Day	Provisional	Early Vote
Registered Voters - Total	28			
Ballots Cast - Total	26	1	0	25
Ballots Cast - Blank	1	0	0	1
Voter Turnout - Total	92.86%			

Presidential Electors

Vote For 1

	TOTAL	VOTE %	Election Day	Provisional	Early Vote
DEM HARRIS/WALZ	9	36.00%	0	0	9
REP TRUMP/VANCE	16	64.00%	1	0	15
LBT OLIVER/TER MAAT	0	0.00%	0	0	0
GRN STEIN/WARE	0	0.00%	0	0	0
Write-In Totals	0	0.00%	0	0	0
Write-In: CON SKOUSEN/COMBS	0	0.00%	0	0	0
Write-In: Invalid Write-In	0	0.00%	0	0	0
Write-In: IND AYYADURAI/ELLIS	0	0.00%	0	0	0
Write-In: NON	0	0.00%	0	0	0
Write-In: PSL DE LA	0	0.00%	0	0	0
Write-In: IND SHELTON/SERRA	0	0.00%	0	0	0
Not Assigned	0	0.00%	0	0	0
Total Votes Cast	25	100.00%	1	0	24
Overvotes	0		0	0	0
Undervotes	1		0	0	1
Contest Totals	26		1	0	25

U.S. Senator

Vote For 1

	TOTAL	VOTE %	Election Day	Provisional	Early Vote
DEM GALLEGOS, RUBEN	11	42.31%	0	0	11
REP LAKE, KARI	15	57.69%	1	0	14
GRN QUINTANA, EDUARDO	0	0.00%	0	0	0
Write-In Totals	0	0.00%	0	0	0
Write-In: Invalid Write-In	0	0.00%	0	0	0
Write-In: REP PROSSER, JANNIE "JANNIE"	0	0.00%	0	0	0
Write-In: LBT WILLIAMS, SARAH	0	0.00%	0	0	0
Write-In: IND BECKETT,	0	0.00%	0	0	0
Write-In: IND SANDERS,	0	0.00%	0	0	0
Write-In: NON BOZIC, DAVID	0	0.00%	0	0	0
Write-In: NON PETTY, SHAWN	0	0.00%	0	0	0
Write-In: UAT RODRIGUEZ,	0	0.00%	0	0	0
Not Assigned	0	0.00%	0	0	0
Total Votes Cast	26	100.00%	1	0	25
Overvotes	0		0	0	0
Undervotes	0		0	0	0
Contest Totals	26		1	0	25

Rio Rico 7 07.3/07.5

U.S. Representative in Congress Dist. 7

Vote For 1

	TOTAL	VOTE %	Election Day	Provisional	Early Vote
DEM GRIJALVA, RAÚL M.	10	38.46%	0	0	10
REP BUTIEREZ SR., DANIEL	16	61.54%	1	0	15
Write-In Totals	0	0.00%	0	0	0
Write-In: Invalid Write-In	0	0.00%	0	0	0
Not Assigned	0	0.00%	0	0	0
Total Votes Cast	26	100.00%	1	0	25
Overvotes	0		0	0	0
Undervotes	0		0	0	0
Contest Totals	26		1	0	25

State Senator Dist. 21

Vote For 1

	TOTAL	VOTE %	Election Day	Provisional	Early Vote
DEM GABALDÓN, ROSANNA	14	100.00%	1	0	13
Write-In Totals	0	0.00%	0	0	0
Write-In: Invalid Write-In	0	0.00%	0	0	0
Not Assigned	0	0.00%	0	0	0
Total Votes Cast	14	100.00%	1	0	13
Overvotes	0		0	0	0
Undervotes	12		0	0	12
Contest Totals	26		1	0	25

State Representative Dist. 21

Vote For 2

	TOTAL	VOTE %	Election Day	Provisional	Early Vote
DEM HERNANDEZ, CONSUELO	10	27.78%	0	0	10
DEM STAHL HAMILTON, STEPHANIE	11	30.56%	0	0	11
REP KIBBEY, CHRISTOPHER	15	41.67%	1	0	14
Write-In Totals	0	0.00%	0	0	0
Write-In: Invalid Write-In 1	0	0.00%	0	0	0
Write-In: Invalid Write-In 2	0	0.00%	0	0	0
Not Assigned	0	0.00%	0	0	0
Total Votes Cast	36	100.00%	1	0	35
Overvotes	0		0	0	0
Undervotes	16		1	0	15
Contest Totals	52		2	0	50

Summary Results Report
General Election
November 5, 2024

OFFICIAL RESULTS

County of Santa Cruz, State of Arizona

Rio Rico 7 07.3/07.5

Corporation Commissioner

Vote For 3

	TOTAL	VOTE %	Election Day	Provisional	Early Vote
DEM AGUILAR, YLENIA	8	11.94%	0	0	8
DEM HILL, JONATHON	10	14.93%	0	0	10
DEM POLACHECK, JOSHUA	7	10.45%	0	0	7
REP LOPEZ, RENE	14	20.90%	1	0	13
REP MARQUEZ PETERSON, LEA	10	14.93%	0	0	10
REP WALDEN, RACHEL	14	20.90%	0	0	14
GRN CEASE, MIKE	2	2.99%	0	0	2
GRN LUXENBERG, NINA	2	2.99%	0	0	2
Write-In Totals	0	0.00%	0	0	0
Write-In: Invalid Write-In 3	0	0.00%	0	0	0
Write-In: DEM BERTONE, FRANK	0	0.00%	0	0	0
Write-In: Invalid Write-In 1	0	0.00%	0	0	0
Write-In: Invalid Write-In 2	0	0.00%	0	0	0
Not Assigned	0	0.00%	0	0	0
Total Votes Cast	67	100.00%	1	0	66
Overvotes	0		0	0	0
Undervotes	11		2	0	9
Contest Totals	78		3	0	75

Board of Supervisors Dist. 3

Vote For 1

	TOTAL	VOTE %	Election Day	Provisional	Early Vote
DEM FANNING, JOHN	11	44.00%	0	0	11
REP JEREZ, JESUS V.	14	56.00%	1	0	13
Write-In Totals	0	0.00%	0	0	0
Write-In: Invalid Write-In	0	0.00%	0	0	0
Not Assigned	0	0.00%	0	0	0
Total Votes Cast	25	100.00%	1	0	24
Overvotes	0		0	0	0
Undervotes	1		0	0	1
Contest Totals	26		1	0	25

County Assessor

Vote For 1

	TOTAL	VOTE %	Election Day	Provisional	Early Vote
DEM RAMOS, PABLO A.	15	100.00%	1	0	14
Write-In Totals	0	0.00%	0	0	0
Write-In: Invalid Write-In	0	0.00%	0	0	0
Not Assigned	0	0.00%	0	0	0
Total Votes Cast	15	100.00%	1	0	14
Overvotes	0		0	0	0
Undervotes	11		0	0	11
Contest Totals	26		1	0	25

Summary Results Report
General Election
November 5, 2024

OFFICIAL RESULTS

County of Santa Cruz, State of Arizona

Rio Rico 7 07.3/07.5

County Attorney

Vote For 1

	TOTAL	VOTE %	Election Day	Provisional	Early Vote
DEM SILVA, GEORGE	14	100.00%	1	0	13
Write-In Totals	0	0.00%	0	0	0
Write-In: Invalid Write-In	0	0.00%	0	0	0
Not Assigned	0	0.00%	0	0	0
Total Votes Cast	14	100.00%	1	0	13
Overvotes	0		0	0	0
Undervotes	12		0	0	12
Contest Totals	26		1	0	25

County Recorder

Vote For 1

	TOTAL	VOTE %	Election Day	Provisional	Early Vote
DEM MORENO, ANA "ANITA"	15	100.00%	1	0	14
Write-In Totals	0	0.00%	0	0	0
Write-In: Invalid Write-In	0	0.00%	0	0	0
Not Assigned	0	0.00%	0	0	0
Total Votes Cast	15	100.00%	1	0	14
Overvotes	0		0	0	0
Undervotes	11		0	0	11
Contest Totals	26		1	0	25

County School Superintendent

Vote For 1

	TOTAL	VOTE %	Election Day	Provisional	Early Vote
DEM VELÁSQUEZ, ALFREDO I.	14	100.00%	1	0	13
Write-In Totals	0	0.00%	0	0	0
Write-In: Invalid Write-In	0	0.00%	0	0	0
Not Assigned	0	0.00%	0	0	0
Total Votes Cast	14	100.00%	1	0	13
Overvotes	0		0	0	0
Undervotes	12		0	0	12
Contest Totals	26		1	0	25

County Sheriff

Vote For 1

	TOTAL	VOTE %	Election Day	Provisional	Early Vote
DEM HATHAWAY, DAVID	9	36.00%	0	0	9
IND ARNOLD, TRAVIS	16	64.00%	1	0	15
Write-In Totals	0	0.00%	0	0	0
Write-In: Invalid Write-In	0	0.00%	0	0	0
Not Assigned	0	0.00%	0	0	0
Total Votes Cast	25	100.00%	1	0	24
Overvotes	0		0	0	0
Undervotes	1		0	0	1
Contest Totals	26		1	0	25

Summary Results Report
General Election
November 5, 2024







OFFICIAL RESULTS

County of Santa Cruz, State of Arizona

Rio Rico 7 07.3/07.5







County Treasurer

Vote For 1

	TOTAL	VOTE %	Election Day	Provisional	Early Vote
DEM PAZ, ALEJANDRO	13	92.86% 	1	0	12
Write-In Totals	1	7.14% 	0	0	1
Write-In: Invalid Write-In	1	7.14% 	0	0	1
Write-In: IND ROMERO, CAROLA	0	0.00% 	0	0	0
Not Assigned	0	0.00% 	0	0	0
Total Votes Cast	14	100.00% 	1	0	13
Overvotes	0		0	0	0
Undervotes	12		0	0	12
Contest Totals	26		1	0	25




Justice of the Peace

Vote For 1

	TOTAL	VOTE %	Election Day	Provisional	Early Vote
DEM OLAIZ, ADRIANA	7	31.82% 	0	0	7
IND SEDGWICK, RACHAEL	15	68.18% 	1	0	14
Write-In Totals	0	0.00% 	0	0	0
Write-In: Invalid Write-In	0	0.00% 	0	0	0
Not Assigned	0	0.00% 	0	0	0
Total Votes Cast	22	100.00% 	1	0	21
Overvotes	0		0	0	0
Undervotes	4		0	0	4
Contest Totals	26		1	0	25




Retain Justice Bolick

Vote For 1

	TOTAL	VOTE %	Election Day	Provisional	Early Vote
YES	13	65.00% 	1	0	12
NO	7	35.00% 	0	0	7
Total Votes Cast	20	100.00% 	1	0	19
Overvotes	0		0	0	0
Undervotes	6		0	0	6
Contest Totals	26		1	0	25

Retain Justice King

Vote For 1

	TOTAL	VOTE %	Election Day	Provisional	Early Vote
YES	13	65.00% 	1	0	12
NO	7	35.00% 	0	0	7
Total Votes Cast	20	100.00% 	1	0	19
Overvotes	0		0	0	0
Undervotes	6		0	0	6
Contest Totals	26		1	0	25

Rio Rico 7 07.3/07.5

Judge of the Superior Court Div. 2

Vote For 1

	TOTAL	VOTE %		Election Day	Provisional	Early Vote
ORTEGA, LILIANA	14	100.00%	<div><div></div></div>	1	0	13
Write-In Totals	0	0.00%	<div><div></div></div>	0	0	0
Write-In: Invalid Write-In	0	0.00%	<div><div></div></div>	0	0	0
Not Assigned	0	0.00%	<div><div></div></div>	0	0	0
Total Votes Cast	14	100.00%	<div><div></div></div>	1	0	13
Overvotes	0			0	0	0
Undervotes	12			0	0	12
Contest Totals	26			1	0	25

Proposition 133

Vote For 1

	TOTAL	VOTE %		Election Day	Provisional	Early Vote
YES	15	65.22%	<div><div></div></div>	1	0	14
NO	8	34.78%	<div><div></div></div>	0	0	8
Total Votes Cast	23	100.00%	<div><div></div></div>	1	0	22
Overvotes	0			0	0	0
Undervotes	3			0	0	3
Contest Totals	26			1	0	25

Proposition 134

Vote For 1

	TOTAL	VOTE %		Election Day	Provisional	Early Vote
YES	14	56.00%	<div><div></div></div>	1	0	13
NO	11	44.00%	<div><div></div></div>	0	0	11
Total Votes Cast	25	100.00%	<div><div></div></div>	1	0	24
Overvotes	0			0	0	0
Undervotes	1			0	0	1
Contest Totals	26			1	0	25

Proposition 135




Vote For 1

	TOTAL	VOTE %		Election Day	Provisional	Early Vote
YES	13	52.00%	<div><div></div></div>	1	0	12
NO	12	48.00%	<div><div></div></div>	0	0	12
Total Votes Cast	25	100.00%	<div><div></div></div>	1	0	24
Overvotes	0			0	0	0
Undervotes	1			0	0	1
Contest Totals	26			1	0	25

Rio Rico 7 07.3/07.5




Proposition 136

Vote For 1

	TOTAL	VOTE %	Election Day	Provisional	Early Vote
YES	10	41.67% 	1	0	9
NO	14	58.33% 	0	0	14
Total Votes Cast	24	100.00% 	1	0	23
Overvotes	0		0	0	0
Undervotes	2		0	0	2
Contest Totals	26		1	0	25




Proposition 137

Vote For 1

	TOTAL	VOTE %	Election Day	Provisional	Early Vote
YES	7	28.00% 	1	0	6
NO	18	72.00% 	0	0	18
Total Votes Cast	25	100.00% 	1	0	24
Overvotes	0		0	0	0
Undervotes	1		0	0	1
Contest Totals	26		1	0	25




Proposition 138

Vote For 1

	TOTAL	VOTE %	Election Day	Provisional	Early Vote
YES	6	24.00% 	1	0	5
NO	19	76.00% 	0	0	19
Total Votes Cast	25	100.00% 	1	0	24
Overvotes	0		0	0	0
Undervotes	1		0	0	1
Contest Totals	26		1	0	25

Proposition 139




Vote For 1

	TOTAL	VOTE %	Election Day	Provisional	Early Vote
YES	12	48.00% 	1	0	11
NO	13	52.00% 	0	0	13
Total Votes Cast	25	100.00% 	1	0	24
Overvotes	0		0	0	0
Undervotes	1		0	0	1
Contest Totals	26		1	0	25

Rio Rico 7 07.3/07.5




Proposition 140

Vote For 1

	TOTAL	VOTE %	Election Day	Provisional	Early Vote
YES	10	41.67% 	1	0	9
NO	14	58.33% 	0	0	14
Total Votes Cast	24	100.00% 	1	0	23
Overvotes	0		0	0	0
Undervotes	2		0	0	2
Contest Totals	26		1	0	25




Proposition 311

Vote For 1

	TOTAL	VOTE %	Election Day	Provisional	Early Vote
YES	17	70.83% 	1	0	16
NO	7	29.17% 	0	0	7
Total Votes Cast	24	100.00% 	1	0	23
Overvotes	0		0	0	0
Undervotes	2		0	0	2
Contest Totals	26		1	0	25




Proposition 312

Vote For 1

	TOTAL	VOTE %	Election Day	Provisional	Early Vote
YES	17	70.83% 	1	0	16
NO	7	29.17% 	0	0	7
Total Votes Cast	24	100.00% 	1	0	23
Overvotes	0		0	0	0
Undervotes	2		0	0	2
Contest Totals	26		1	0	25

Proposition 313

Vote For 1

	TOTAL	VOTE %	Election Day	Provisional	Early Vote
YES	19	79.17% 	1	0	18
NO	5	20.83% 	0	0	5
Total Votes Cast	24	100.00% 	1	0	23
Overvotes	0		0	0	0
Undervotes	2		0	0	2
Contest Totals	26		1	0	25

Rio Rico 7 07.3/07.5

Proposition 314
Vote For 1

	TOTAL	VOTE %	Election Day	Provisional	Early Vote
YES	21	84.00% <div><div></div></div>	1	0	20
NO	4	16.00% <div><div></div></div>	0	0	4
Total Votes Cast	25	100.00% <div><div></div></div>	1	0	24
Overvotes	0		0	0	0
Undervotes	1		0	0	1
Contest Totals	26		1	0	25

Proposition 315
Vote For 1














	TOTAL	VOTE %	Election Day	Provisional	Early Vote
YES	17	68.00% <div><div></div></div>	1	0	16
NO	8	32.00% <div><div></div></div>	0	0	8
Total Votes Cast	25	100.00% <div><div></div></div>	1	0	24
Overvotes	0		0	0	0
Undervotes	1		0	0	1
Contest Totals	26		1	0	25

Nogales 8 08.1

Statistics	TOTAL	Election Day	Provisional	Early Vote
Registered Voters - Total	2,265			
Ballots Cast - Total	1,274	338	9	927
Ballots Cast - Blank	79	36	2	41
Voter Turnout - Total	56.25%			















Presidential Electors

Vote For 1

	TOTAL	VOTE %	Election Day	Provisional	Early Vote
DEM HARRIS/WALZ	864	69.23% 	214	3	647
REP TRUMP/VANCE	374	29.97% 	114	5	255
LBT OLIVER/TER MAAT	5	0.40% 	0	1	4
GRN STEIN/WARE	4	0.32% 	1	0	3
Write-In Totals	1	0.08% 	0	0	1
Write-In: Invalid Write-In	1	0.08% 	0	0	1
Write-In: CON SKOUSEN/COMBS	0	0.00% 	0	0	0
Write-In: IND AYYADURAI/ELLIS	0	0.00% 	0	0	0
Write-In: NON	0	0.00% 	0	0	0
Write-In: PSL DE LA	0	0.00% 	0	0	0
Write-In: IND SHELTON/SERRA	0	0.00% 	0	0	0
Not Assigned	0	0.00% 	0	0	0
Total Votes Cast	1,248	100.00% 	329	9	910
Overvotes	21		7	0	14
Undervotes	5		2	0	3
Contest Totals	1,274		338	9	927

U.S. Senator

Vote For 1

	TOTAL	VOTE %	Election Day	Provisional	Early Vote
DEM GALLEGO, RUBEN	895	72.47% 	218	5	672
REP LAKE, KARI	296	23.97% 	90	4	202
GRN QUINTANA, EDUARDO	44	3.56% 	14	0	30
Write-In Totals	0	0.00% 	0	0	0
Write-In: Invalid Write-In	0	0.00% 	0	0	0
Write-In: REP PROSSER, JANNIE "JANNIE"	0	0.00% 	0	0	0
Write-In: LBT WILLIAMS, SARAH	0	0.00% 	0	0	0
Write-In: IND BECKETT,	0	0.00% 	0	0	0
Write-In: IND SANDERS,	0	0.00% 	0	0	0
Write-In: NON BOZIC, DAVID	0	0.00% 	0	0	0
Write-In: NON PETTY, SHAWN	0	0.00% 	0	0	0
Write-In: UAT RODRIGUEZ,	0	0.00% 	0	0	0
Not Assigned	0	0.00% 	0	0	0
Total Votes Cast	1,235	100.00% 	322	9	904
Overvotes	1		1	0	0
Undervotes	38		15	0	23
Contest Totals	1,274		338	9	927

Nogales 8 08.1

U.S. Representative in Congress Dist. 7

Vote For 1

	TOTAL	VOTE %	Election Day	Provisional	Early Vote
DEM GRIJALVA, RAÚL M.	926	75.16%	230	5	691
REP BUTIEREZ SR., DANIEL	300	24.35%	92	4	204
Write-In Totals	6	0.49%	2	0	4
Write-In: Invalid Write-In	6	0.49%	2	0	4
Not Assigned	0	0.00%	0	0	0
Total Votes Cast	1,232	100.00%	324	9	899
Overvotes	0		0	0	0
Undervotes	42		14	0	28
Contest Totals	1,274		338	9	927

State Senator Dist. 21

Vote For 1

	TOTAL	VOTE %	Election Day	Provisional	Early Vote
DEM GABALDÓN, ROSANNA	1,075	98.35%	264	6	805
Write-In Totals	18	1.65%	10	1	7
Write-In: Invalid Write-In	18	1.65%	10	1	7
Not Assigned	0	0.00%	0	0	0
Total Votes Cast	1,093	100.00%	274	7	812
Overvotes	0		0	0	0
Undervotes	181		64	2	115
Contest Totals	1,274		338	9	927

State Representative Dist. 21

Vote For 2

	TOTAL	VOTE %	Election Day	Provisional	Early Vote
DEM HERNANDEZ, CONSUELO	860	48.78%	197	5	658
DEM STAHL HAMILTON, STEPHANIE	604	34.26%	136	2	466
REP KIBBEY, CHRISTOPHER	298	16.90%	86	4	208
Write-In Totals	1	0.06%	1	0	0
Write-In: Invalid Write-In 1	1	0.06%	1	0	0
Write-In: Invalid Write-In 2	0	0.00%	0	0	0
Not Assigned	0	0.00%	0	0	0
Total Votes Cast	1,763	100.00%	420	11	1,332
Overvotes	0		0	0	0
Undervotes	785		256	7	522
Contest Totals	2,548		676	18	1,854

Summary Results Report
General Election
November 5, 2024

OFFICIAL RESULTS

County of Santa Cruz, State of Arizona

Nogales 8 08.1

Corporation Commissioner

Vote For 3

	TOTAL	VOTE %	Election Day	Provisional	Early Vote
DEM AGUILAR, YLENIA	812	29.58%	179	5	628
DEM HILL, JONATHON	561	20.44%	111	1	449
DEM POLACHECK, JOSHUA	541	19.71%	102	2	437
REP LOPEZ, RENE	336	12.24%	103	4	229
REP MARQUEZ PETERSON, LEA	234	8.52%	61	1	172
REP WALDEN, RACHEL	199	7.25%	56	1	142
GRN CEASE, MIKE	30	1.09%	12	0	18
GRN LUXENBERG, NINA	31	1.13%	11	0	20
Write-In Totals	1	0.04%	1	0	0
Write-In: Invalid Write-In 1	1	0.04%	1	0	0
Write-In: Invalid Write-In 3	0	0.00%	0	0	0
Write-In: DEM BERTONE, FRANK	0	0.00%	0	0	0
Write-In: Invalid Write-In 2	0	0.00%	0	0	0
Not Assigned	0	0.00%	0	0	0
Total Votes Cast	2,745	100.00%	636	14	2,095
Overvotes	0		0	0	0
Undervotes	1,077		378	13	686
Contest Totals	3,822		1,014	27	2,781

Board of Supervisors Dist. 1

Vote For 1

	TOTAL	VOTE %	Election Day	Provisional	Early Vote
DEM DAVIS, LUIS CARLOS	770	63.32%	192	4	574
REP MELENDEZ, MIKE	267	21.96%	86	4	177
IND PARRA JR., LUIS "LOUIE"	175	14.39%	48	0	127
Write-In Totals	4	0.33%	0	0	4
Write-In: Invalid Write-In	4	0.33%	0	0	4
Not Assigned	0	0.00%	0	0	0
Total Votes Cast	1,216	100.00%	326	8	882
Overvotes	5		3	1	1
Undervotes	53		9	0	44
Contest Totals	1,274		338	9	927

County Assessor

Vote For 1

	TOTAL	VOTE %	Election Day	Provisional	Early Vote
DEM RAMOS, PABLO A.	1,104	98.48%	283	6	815
Write-In Totals	17	1.52%	7	1	9
Write-In: Invalid Write-In	17	1.52%	7	1	9
Not Assigned	0	0.00%	0	0	0
Total Votes Cast	1,121	100.00%	290	7	824
Overvotes	0		0	0	0
Undervotes	153		48	2	103
Contest Totals	1,274		338	9	927

Summary Results Report
General Election
November 5, 2024

OFFICIAL RESULTS

County of Santa Cruz, State of Arizona

Nogales 8 08.1

County Attorney

Vote For 1

	TOTAL	VOTE %	Election Day	Provisional	Early Vote
DEM SILVA, GEORGE	1,093	98.74%	279	6	808
Write-In Totals	14	1.26%	7	0	7
Write-In: Invalid Write-In	14	1.26%	7	0	7
Not Assigned	0	0.00%	0	0	0
Total Votes Cast	1,107	100.00%	286	6	815
Overvotes	0		0	0	0
Undervotes	167		52	3	112
Contest Totals	1,274		338	9	927

County Recorder

Vote For 1

	TOTAL	VOTE %	Election Day	Provisional	Early Vote
DEM MORENO, ANA "ANITA"	1,138	98.96%	290	6	842
Write-In Totals	12	1.04%	6	0	6
Write-In: Invalid Write-In	12	1.04%	6	0	6
Not Assigned	0	0.00%	0	0	0
Total Votes Cast	1,150	100.00%	296	6	848
Overvotes	1		0	0	1
Undervotes	123		42	3	78
Contest Totals	1,274		338	9	927

County School Superintendent

Vote For 1

	TOTAL	VOTE %	Election Day	Provisional	Early Vote
DEM VELÁSQUEZ, ALFREDO I.	1,119	99.03%	284	6	829
Write-In Totals	11	0.97%	4	0	7
Write-In: Invalid Write-In	11	0.97%	4	0	7
Not Assigned	0	0.00%	0	0	0
Total Votes Cast	1,130	100.00%	288	6	836
Overvotes	0		0	0	0
Undervotes	144		50	3	91
Contest Totals	1,274		338	9	927

County Sheriff

Vote For 1

	TOTAL	VOTE %	Election Day	Provisional	Early Vote
DEM HATHAWAY, DAVID	891	73.33%	218	6	667
IND ARNOLD, TRAVIS	318	26.17%	95	1	222
Write-In Totals	6	0.49%	2	1	3
Write-In: Invalid Write-In	6	0.49%	2	1	3
Not Assigned	0	0.00%	0	0	0
Total Votes Cast	1,215	100.00%	315	8	892
Overvotes	0		0	0	0
Undervotes	59		23	1	35
Contest Totals	1,274		338	9	927

Summary Results Report
General Election
November 5, 2024

OFFICIAL RESULTS

County of Santa Cruz, State of Arizona

Nogales 8 08.1

County Treasurer

Vote For 1

	TOTAL	VOTE %	Election Day	Provisional	Early Vote
DEM PAZ, ALEJANDRO	1,088	95.02%	274	6	808
Write-In Totals	57	4.98%	18	1	38
Write-In: IND ROMERO, CAROLA	45	3.93%	12	0	33
Write-In: Invalid Write-In	12	1.05%	6	1	5
Not Assigned	0	0.00%	0	0	0
Total Votes Cast	1,145	100.00%	292	7	846
Overvotes	1		0	0	1
Undervotes	128		46	2	80
Contest Totals	1,274		338	9	927

Justice of the Peace

Vote For 1

	TOTAL	VOTE %	Election Day	Provisional	Early Vote
DEM OLAIZ, ADRIANA	944	79.26%	234	6	704
IND SEDGWICK, RACHAEL	237	19.90%	62	0	175
Write-In Totals	10	0.84%	5	1	4
Write-In: Invalid Write-In	10	0.84%	5	1	4
Not Assigned	0	0.00%	0	0	0
Total Votes Cast	1,191	100.00%	301	7	883
Overvotes	0		0	0	0
Undervotes	83		37	2	44
Contest Totals	1,274		338	9	927

Retain Justice Bolick

Vote For 1

	TOTAL	VOTE %	Election Day	Provisional	Early Vote
YES	682	61.72%	163	5	514
NO	423	38.28%	122	3	298
Total Votes Cast	1,105	100.00%	285	8	812
Overvotes	0		0	0	0
Undervotes	169		53	1	115
Contest Totals	1,274		338	9	927

Retain Justice King

Vote For 1

	TOTAL	VOTE %	Election Day	Provisional	Early Vote
YES	718	65.63%	178	6	534
NO	376	34.37%	109	2	265
Total Votes Cast	1,094	100.00%	287	8	799
Overvotes	0		0	0	0
Undervotes	180		51	1	128
Contest Totals	1,274		338	9	927

Nogales 8 08.1

Judge of the Superior Court Div. 2

Vote For 1

	TOTAL	VOTE %	Election Day	Provisional	Early Vote
ORTEGA, LILIANA	1,064	98.79%	263	7	794
Write-In Totals	13	1.21%	7	0	6
Write-In: Invalid Write-In	13	1.21%	7	0	6
Not Assigned	0	0.00%	0	0	0
Total Votes Cast	1,077	100.00%	270	7	800
Overvotes	0		0	0	0
Undervotes	197		68	2	127
Contest Totals	1,274		338	9	927

NUSD#1 Board Member

Vote For 3

	TOTAL	VOTE %	Election Day	Provisional	Early Vote
DOYLE, JOHN	432	16.28%	100	3	329
HOLMAN, DIANNA	432	16.28%	80	0	352
LÓPEZ, CÉSAR	428	16.13%	107	1	320
LUCERO, GREG	290	10.93%	48	1	241
QUINTERO, MAYRA	515	19.40%	126	0	389
RUIZ, MANUEL "MANNY"	549	20.69%	140	6	403
Write-In Totals	8	0.30%	3	0	5
Write-In: Invalid Write-In 1	8	0.30%	3	0	5
Write-In: Invalid Write-In 2	0	0.00%	0	0	0
Write-In: Invalid Write-In 3	0	0.00%	0	0	0
Not Assigned	0	0.00%	0	0	0
Total Votes Cast	2,654	100.00%	604	11	2,039
Overvotes	18		9	0	9
Undervotes	1,150		401	16	733
Contest Totals	3,822		1,014	27	2,781

Proposition 133




Vote For 1

	TOTAL	VOTE %	Election Day	Provisional	Early Vote
YES	469	41.21%	143	2	324
NO	669	58.79%	146	5	518
Total Votes Cast	1,138	100.00%	289	7	842
Overvotes	2		1	0	1
Undervotes	134		48	2	84
Contest Totals	1,274		338	9	927

Nogales 8 08.1




Proposition 134

Vote For 1

	TOTAL	VOTE %	Election Day	Provisional	Early Vote
YES	462	40.99% 	140	1	321
NO	665	59.01% 	147	7	511
Total Votes Cast	1,127	100.00% 	287	8	832
Overvotes	1		1	0	0
Undervotes	146		50	1	95
Contest Totals	1,274		338	9	927




Proposition 135

Vote For 1

	TOTAL	VOTE %	Election Day	Provisional	Early Vote
YES	486	43.70% 	148	3	335
NO	626	56.30% 	132	4	490
Total Votes Cast	1,112	100.00% 	280	7	825
Overvotes	0		0	0	0
Undervotes	162		58	2	102
Contest Totals	1,274		338	9	927




Proposition 136

Vote For 1

	TOTAL	VOTE %	Election Day	Provisional	Early Vote
YES	432	38.54% 	146	1	285
NO	689	61.46% 	140	6	543
Total Votes Cast	1,121	100.00% 	286	7	828
Overvotes	0		0	0	0
Undervotes	153		52	2	99
Contest Totals	1,274		338	9	927

Proposition 137




Vote For 1

	TOTAL	VOTE %	Election Day	Provisional	Early Vote
YES	375	33.27% 	126	1	248
NO	752	66.73% 	159	6	587
Total Votes Cast	1,127	100.00% 	285	7	835
Overvotes	2		0	1	1
Undervotes	145		53	1	91
Contest Totals	1,274		338	9	927

Nogales 8 08.1




Proposition 138

Vote For 1

	TOTAL	VOTE %	Election Day	Provisional	Early Vote
YES	269	23.27% 	103	3	163
NO	887	76.73% 	191	4	692
Total Votes Cast	1,156	100.00% 	294	7	855
Overvotes	0		0	0	0
Undervotes	118		44	2	72
Contest Totals	1,274		338	9	927




Proposition 139

Vote For 1

	TOTAL	VOTE %	Election Day	Provisional	Early Vote
YES	714	61.03% 	171	3	540
NO	456	38.97% 	127	3	326
Total Votes Cast	1,170	100.00% 	298	6	866
Overvotes	1		0	1	0
Undervotes	103		40	2	61
Contest Totals	1,274		338	9	927




Proposition 140

Vote For 1

	TOTAL	VOTE %	Election Day	Provisional	Early Vote
YES	618	54.31% 	175	3	440
NO	520	45.69% 	114	5	401
Total Votes Cast	1,138	100.00% 	289	8	841
Overvotes	1		1	0	0
Undervotes	135		48	1	86
Contest Totals	1,274		338	9	927

Proposition 311




Vote For 1

	TOTAL	VOTE %	Election Day	Provisional	Early Vote
YES	851	73.43% 	230	5	616
NO	308	26.57% 	64	2	242
Total Votes Cast	1,159	100.00% 	294	7	858
Overvotes	2		1	0	1
Undervotes	101		43	2	56
Contest Totals	1,262		338	9	915

Nogales 8 08.1




Proposition 312

Vote For 1

	TOTAL	VOTE %	Election Day	Provisional	Early Vote
YES	638	56.11% 	176	3	459
NO	499	43.89% 	113	3	383
Total Votes Cast	1,137	100.00% 	289	6	842
Overvotes	1		0	0	1
Undervotes	124		49	3	72
Contest Totals	1,262		338	9	915




Proposition 313

Vote For 1

	TOTAL	VOTE %	Election Day	Provisional	Early Vote
YES	763	65.38% 	201	3	559
NO	404	34.62% 	95	4	305
Total Votes Cast	1,167	100.00% 	296	7	864
Overvotes	1		1	0	0
Undervotes	94		41	2	51
Contest Totals	1,262		338	9	915




Proposition 314

Vote For 1

	TOTAL	VOTE %	Election Day	Provisional	Early Vote
YES	635	55.07% 	175	3	457
NO	518	44.93% 	116	4	398
Total Votes Cast	1,153	100.00% 	291	7	855
Overvotes	2		1	0	1
Undervotes	107		46	2	59
Contest Totals	1,262		338	9	915

Proposition 315

Vote For 1

	TOTAL	VOTE %	Election Day	Provisional	Early Vote
YES	443	39.00% 	146	3	294
NO	693	61.00% 	145	4	544
Total Votes Cast	1,136	100.00% 	291	7	838
Overvotes	0		0	0	0
Undervotes	126		47	2	77
Contest Totals	1,262		338	9	915

Summary Results Report
General Election
November 5, 2024

OFFICIAL RESULTS

County of Santa Cruz, State of Arizona

Nogales 9 09.1

Statistics	TOTAL	Election Day	Provisional	Early Vote
Registered Voters - Total	361			
Ballots Cast - Total	245	60	2	183
Ballots Cast - Blank	17	7	0	10
Voter Turnout - Total	67.87%			

Presidential Electors

Vote For 1

	TOTAL	VOTE %	Election Day	Provisional	Early Vote
DEM HARRIS/WALZ	151	62.92%	35	1	115
REP TRUMP/VANCE	85	35.42%	23	0	62
LBT OLIVER/TER MAAT	1	0.42%	1	0	0
GRN STEIN/WARE	3	1.25%	0	0	3
Write-In Totals	0	0.00%	0	0	0
Write-In: CON SKOUSEN/COMBS	0	0.00%	0	0	0
Write-In: Invalid Write-In	0	0.00%	0	0	0
Write-In: IND AYYADURAI/ELLIS	0	0.00%	0	0	0
Write-In: NON	0	0.00%	0	0	0
Write-In: PSL DE LA	0	0.00%	0	0	0
Write-In: IND SHELTON/SERRA	0	0.00%	0	0	0
Not Assigned	0	0.00%	0	0	0
Total Votes Cast	240	100.00%	59	1	180
Overvotes	5		1	1	3
Undervotes	0		0	0	0
Contest Totals	245		60	2	183

U.S. Senator

Vote For 1

	TOTAL	VOTE %	Election Day	Provisional	Early Vote
DEM GALLEGOS, RUBEN	165	69.62%	39	1	125
REP LAKE, KARI	65	27.43%	18	0	47
GRN QUINTANA, EDUARDO	7	2.95%	1	0	6
Write-In Totals	0	0.00%	0	0	0
Write-In: Invalid Write-In	0	0.00%	0	0	0
Write-In: REP PROSSER, JANNIE "JANNIE"	0	0.00%	0	0	0
Write-In: LBT WILLIAMS, SARAH	0	0.00%	0	0	0
Write-In: IND BECKETT,	0	0.00%	0	0	0
Write-In: IND SANDERS,	0	0.00%	0	0	0
Write-In: NON BOZIC, DAVID	0	0.00%	0	0	0
Write-In: NON PETTY, SHAWN	0	0.00%	0	0	0
Write-In: UAT RODRIGUEZ,	0	0.00%	0	0	0
Not Assigned	0	0.00%	0	0	0
Total Votes Cast	237	100.00%	58	1	178
Overvotes	0		0	0	0
Undervotes	8		2	1	5
Contest Totals	245		60	2	183

Nogales 9 09.1

U.S. Representative in Congress Dist. 7

Vote For 1

	TOTAL	VOTE %	Election Day	Provisional	Early Vote
DEM GRIJALVA, RAÚL M.	158	67.52%	39	1	118
REP BUTIEREZ SR., DANIEL	75	32.05%	19	0	56
Write-In Totals	1	0.43%	1	0	0
Write-In: Invalid Write-In	1	0.43%	1	0	0
Not Assigned	0	0.00%	0	0	0
Total Votes Cast	234	100.00%	59	1	174
Overvotes	0		0	0	0
Undervotes	11		1	1	9
Contest Totals	245		60	2	183

State Senator Dist. 21

Vote For 1

	TOTAL	VOTE %	Election Day	Provisional	Early Vote
DEM GABALDÓN, ROSANNA	184	98.92%	45	1	138
Write-In Totals	2	1.08%	0	0	2
Write-In: Invalid Write-In	2	1.08%	0	0	2
Not Assigned	0	0.00%	0	0	0
Total Votes Cast	186	100.00%	45	1	140
Overvotes	0		0	0	0
Undervotes	59		15	1	43
Contest Totals	245		60	2	183

State Representative Dist. 21

Vote For 2

	TOTAL	VOTE %	Election Day	Provisional	Early Vote
DEM HERNANDEZ, CONSUELO	144	42.23%	34	1	109
DEM STAHL HAMILTON, STEPHANIE	112	32.84%	21	1	90
REP KIBBEY, CHRISTOPHER	85	24.93%	26	0	59
Write-In Totals	0	0.00%	0	0	0
Write-In: Invalid Write-In 1	0	0.00%	0	0	0
Write-In: Invalid Write-In 2	0	0.00%	0	0	0
Not Assigned	0	0.00%	0	0	0
Total Votes Cast	341	100.00%	81	2	258
Overvotes	0		0	0	0
Undervotes	149		39	2	108
Contest Totals	490		120	4	366

Summary Results Report
General Election
November 5, 2024

OFFICIAL RESULTS

County of Santa Cruz, State of Arizona

Nogales 9 09.1

Corporation Commissioner

Vote For 3

	TOTAL	VOTE %	Election Day	Provisional	Early Vote
DEM AGUILAR, YLENIA	114	21.84%	27	1	86
DEM HILL, JONATHON	103	19.73%	24	0	79
DEM POLACHECK, JOSHUA	101	19.35%	20	0	81
REP LOPEZ, RENE	72	13.79%	19	0	53
REP MARQUEZ PETERSON, LEA	59	11.30%	11	1	47
REP WALDEN, RACHEL	64	12.26%	14	0	50
GRN CEASE, MIKE	5	0.96%	1	0	4
GRN LUXENBERG, NINA	4	0.77%	0	0	4
Write-In Totals	0	0.00%	0	0	0
Write-In: Invalid Write-In 3	0	0.00%	0	0	0
Write-In: DEM BERTONE, FRANK	0	0.00%	0	0	0
Write-In: Invalid Write-In 1	0	0.00%	0	0	0
Write-In: Invalid Write-In 2	0	0.00%	0	0	0
Not Assigned	0	0.00%	0	0	0
Total Votes Cast	522	100.00%	116	2	404
Overvotes	0		0	0	0
Undervotes	213		64	4	145
Contest Totals	735		180	6	549

Board of Supervisors Dist. 1

Vote For 1

	TOTAL	VOTE %	Election Day	Provisional	Early Vote
DEM DAVIS, LUIS CARLOS	118	50.64%	24	2	92
REP MELENDEZ, MIKE	49	21.03%	14	0	35
IND PARRA JR., LUIS "LOUIE"	66	28.33%	22	0	44
Write-In Totals	0	0.00%	0	0	0
Write-In: Invalid Write-In	0	0.00%	0	0	0
Not Assigned	0	0.00%	0	0	0
Total Votes Cast	233	100.00%	60	2	171
Overvotes	0		0	0	0
Undervotes	12		0	0	12
Contest Totals	245		60	2	183

County Assessor

Vote For 1

	TOTAL	VOTE %	Election Day	Provisional	Early Vote
DEM RAMOS, PABLO A.	194	97.49%	50	2	142
Write-In Totals	5	2.51%	1	0	4
Write-In: Invalid Write-In	5	2.51%	1	0	4
Not Assigned	0	0.00%	0	0	0
Total Votes Cast	199	100.00%	51	2	146
Overvotes	0		0	0	0
Undervotes	46		9	0	37
Contest Totals	245		60	2	183

Summary Results Report
General Election
November 5, 2024

OFFICIAL RESULTS

County of Santa Cruz, State of Arizona

Nogales 9 09.1

County Attorney

Vote For 1

	TOTAL	VOTE %	Election Day	Provisional	Early Vote
DEM SILVA, GEORGE	197	98.50%	47	1	149
Write-In Totals	3	1.50%	2	0	1
Write-In: Invalid Write-In	3	1.50%	2	0	1
Not Assigned	0	0.00%	0	0	0
Total Votes Cast	200	100.00%	49	1	150
Overvotes	0		0	0	0
Undervotes	45		11	1	33
Contest Totals	245		60	2	183

County Recorder

Vote For 1

	TOTAL	VOTE %	Election Day	Provisional	Early Vote
DEM MORENO, ANA "ANITA"	207	98.57%	47	2	158
Write-In Totals	3	1.43%	1	0	2
Write-In: Invalid Write-In	3	1.43%	1	0	2
Not Assigned	0	0.00%	0	0	0
Total Votes Cast	210	100.00%	48	2	160
Overvotes	0		0	0	0
Undervotes	35		12	0	23
Contest Totals	245		60	2	183

County School Superintendent

Vote For 1

	TOTAL	VOTE %	Election Day	Provisional	Early Vote
DEM VELÁSQUEZ, ALFREDO I.	213	100.00%	52	2	159
Write-In Totals	0	0.00%	0	0	0
Write-In: Invalid Write-In	0	0.00%	0	0	0
Not Assigned	0	0.00%	0	0	0
Total Votes Cast	213	100.00%	52	2	159
Overvotes	0		0	0	0
Undervotes	32		8	0	24
Contest Totals	245		60	2	183

County Sheriff

Vote For 1

	TOTAL	VOTE %	Election Day	Provisional	Early Vote
DEM HATHAWAY, DAVID	187	81.66%	41	1	145
IND ARNOLD, TRAVIS	41	17.90%	17	1	23
Write-In Totals	1	0.44%	0	0	1
Write-In: Invalid Write-In	1	0.44%	0	0	1
Not Assigned	0	0.00%	0	0	0
Total Votes Cast	229	100.00%	58	2	169
Overvotes	0		0	0	0
Undervotes	16		2	0	14
Contest Totals	245		60	2	183

Summary Results Report
General Election
November 5, 2024







OFFICIAL RESULTS

County of Santa Cruz, State of Arizona

Nogales 9 09.1







County Treasurer

Vote For 1

	TOTAL	VOTE %	Election Day	Provisional	Early Vote
DEM PAZ, ALEJANDRO	203	96.21% 	49	1	153
Write-In Totals	8	3.79% 	3	0	5
Write-In: IND ROMERO, CAROLA	5	2.37% 	3	0	2
Write-In: Invalid Write-In	3	1.42% 	0	0	3
Not Assigned	0	0.00% 	0	0	0
Total Votes Cast	211	100.00% 	52	1	158
Overvotes	0		0	0	0
Undervotes	34		8	1	25
Contest Totals	245		60	2	183




Justice of the Peace

Vote For 1

	TOTAL	VOTE %	Election Day	Provisional	Early Vote
DEM OLAIZ, ADRIANA	177	76.62% 	43	1	133
IND SEDGWICK, RACHAEL	52	22.51% 	13	1	38
Write-In Totals	2	0.87% 	2	0	0
Write-In: Invalid Write-In	2	0.87% 	2	0	0
Not Assigned	0	0.00% 	0	0	0
Total Votes Cast	231	100.00% 	58	2	171
Overvotes	0		0	0	0
Undervotes	14		2	0	12
Contest Totals	245		60	2	183




Retain Justice Bolick

Vote For 1

	TOTAL	VOTE %	Election Day	Provisional	Early Vote
YES	129	63.55% 	32	2	95
NO	74	36.45% 	19	0	55
Total Votes Cast	203	100.00% 	51	2	150
Overvotes	0		0	0	0
Undervotes	42		9	0	33
Contest Totals	245		60	2	183

Retain Justice King

Vote For 1

	TOTAL	VOTE %	Election Day	Provisional	Early Vote
YES	132	65.35% 	34	1	97
NO	70	34.65% 	18	0	52
Total Votes Cast	202	100.00% 	52	1	149
Overvotes	0		0	0	0
Undervotes	43		8	1	34
Contest Totals	245		60	2	183

Nogales 9 09.1

Judge of the Superior Court Div. 2

Vote For 1

	TOTAL	VOTE %	Election Day	Provisional	Early Vote
ORTEGA, LILIANA	183	98.39%	46	2	135
Write-In Totals	3	1.61%	0	0	3
Write-In: Invalid Write-In	3	1.61%	0	0	3
Not Assigned	0	0.00%	0	0	0
Total Votes Cast	186	100.00%	46	2	138
Overvotes	0		0	0	0
Undervotes	59		14	0	45
Contest Totals	245		60	2	183

NUSD#1 Board Member

Vote For 3

	TOTAL	VOTE %	Election Day	Provisional	Early Vote
DOYLE, JOHN	102	19.81%	28	0	74
HOLMAN, DIANNA	83	16.12%	12	0	71
LÓPEZ, CÉSAR	53	10.29%	15	1	37
LUCERO, GREG	90	17.48%	22	0	68
QUINTERO, MAYRA	87	16.89%	15	2	70
RUIZ, MANUEL "MANNY"	100	19.42%	19	0	81
Write-In Totals	0	0.00%	0	0	0
Write-In: Invalid Write-In 1	0	0.00%	0	0	0
Write-In: Invalid Write-In 2	0	0.00%	0	0	0
Write-In: Invalid Write-In 3	0	0.00%	0	0	0
Not Assigned	0	0.00%	0	0	0
Total Votes Cast	515	100.00%	111	3	401
Overvotes	0		0	0	0
Undervotes	220		69	3	148
Contest Totals	735		180	6	549

Proposition 133




Vote For 1

	TOTAL	VOTE %	Election Day	Provisional	Early Vote
YES	82	37.27%	23	1	58
NO	138	62.73%	30	0	108
Total Votes Cast	220	100.00%	53	1	166
Overvotes	0		0	0	0
Undervotes	25		7	1	17
Contest Totals	245		60	2	183

Nogales 9 09.1




Proposition 134

Vote For 1

	TOTAL	VOTE %	Election Day	Provisional	Early Vote
YES	77	36.32% 	17	1	59
NO	135	63.68% 	32	0	103
Total Votes Cast	212	100.00% 	49	1	162
Overvotes	0		0	0	0
Undervotes	33		11	1	21
Contest Totals	245		60	2	183




Proposition 135

Vote For 1

	TOTAL	VOTE %	Election Day	Provisional	Early Vote
YES	92	43.60% 	23	1	68
NO	119	56.40% 	26	0	93
Total Votes Cast	211	100.00% 	49	1	161
Overvotes	0		0	0	0
Undervotes	34		11	1	22
Contest Totals	245		60	2	183




Proposition 136

Vote For 1

	TOTAL	VOTE %	Election Day	Provisional	Early Vote
YES	57	27.54% 	21	1	35
NO	150	72.46% 	27	0	123
Total Votes Cast	207	100.00% 	48	1	158
Overvotes	0		0	0	0
Undervotes	38		12	1	25
Contest Totals	245		60	2	183

Proposition 137




Vote For 1

	TOTAL	VOTE %	Election Day	Provisional	Early Vote
YES	56	26.92% 	19	1	36
NO	152	73.08% 	29	0	123
Total Votes Cast	208	100.00% 	48	1	159
Overvotes	1		0	0	1
Undervotes	36		12	1	23
Contest Totals	245		60	2	183

Nogales 9 09.1




Proposition 138

Vote For 1

	TOTAL	VOTE %	Election Day	Provisional	Early Vote
YES	46	21.30% 	14	0	32
NO	170	78.70% 	36	1	133
Total Votes Cast	216	100.00% 	50	1	165
Overvotes	0		0	0	0
Undervotes	29		10	1	18
Contest Totals	245		60	2	183




Proposition 139

Vote For 1

	TOTAL	VOTE %	Election Day	Provisional	Early Vote
YES	153	69.55% 	34	0	119
NO	67	30.45% 	17	0	50
Total Votes Cast	220	100.00% 	51	0	169
Overvotes	0		0	0	0
Undervotes	25		9	2	14
Contest Totals	245		60	2	183




Proposition 140

Vote For 1

	TOTAL	VOTE %	Election Day	Provisional	Early Vote
YES	118	53.88% 	29	0	89
NO	101	46.12% 	20	0	81
Total Votes Cast	219	100.00% 	49	0	170
Overvotes	0		0	0	0
Undervotes	26		11	2	13
Contest Totals	245		60	2	183

Proposition 311




Vote For 1

	TOTAL	VOTE %	Election Day	Provisional	Early Vote
YES	151	67.71% 	37	2	112
NO	72	32.29% 	15	0	57
Total Votes Cast	223	100.00% 	52	2	169
Overvotes	0		0	0	0
Undervotes	20		8	0	12
Contest Totals	243		60	2	181

Nogales 9 09.1




Proposition 312

Vote For 1

	TOTAL	VOTE %	Election Day	Provisional	Early Vote
YES	117	53.42% 	34	2	81
NO	102	46.58% 	18	0	84
Total Votes Cast	219	100.00% 	52	2	165
Overvotes	0		0	0	0
Undervotes	24		8	0	16
Contest Totals	243		60	2	181




Proposition 313

Vote For 1

	TOTAL	VOTE %	Election Day	Provisional	Early Vote
YES	147	65.62% 	35	2	110
NO	77	34.38% 	17	0	60
Total Votes Cast	224	100.00% 	52	2	170
Overvotes	1		0	0	1
Undervotes	18		8	0	10
Contest Totals	243		60	2	181




Proposition 314

Vote For 1

	TOTAL	VOTE %	Election Day	Provisional	Early Vote
YES	109	49.10% 	24	1	84
NO	113	50.90% 	27	1	85
Total Votes Cast	222	100.00% 	51	2	169
Overvotes	0		0	0	0
Undervotes	21		9	0	12
Contest Totals	243		60	2	181

Proposition 315

Vote For 1

	TOTAL	VOTE %	Election Day	Provisional	Early Vote
YES	57	26.39% 	16	0	41
NO	159	73.61% 	35	2	122
Total Votes Cast	216	100.00% 	51	2	163
Overvotes	0		0	0	0
Undervotes	27		9	0	18
Contest Totals	243		60	2	181

Summary Results Report
General Election
November 5, 2024

OFFICIAL RESULTS

County of Santa Cruz, State of Arizona

Nogales 10 10.1

Statistics	TOTAL	Election Day	Provisional	Early Vote
Registered Voters - Total	1,217			
Ballots Cast - Total	666	176	9	481
Ballots Cast - Blank	48	23	2	23
Voter Turnout - Total	54.72%			

Presidential Electors

Vote For 1

	TOTAL	VOTE %	Election Day	Provisional	Early Vote
DEM HARRIS/WALZ	418	63.91%	93	2	323
REP TRUMP/VANCE	224	34.25%	79	5	140
LBT OLIVER/TER MAAT	3	0.46%	0	0	3
GRN STEIN/WARE	6	0.92%	1	0	5
Write-In Totals	3	0.46%	1	0	2
Write-In: Invalid Write-In	3	0.46%	1	0	2
Write-In: CON SKOUSEN/COMBS	0	0.00%	0	0	0
Write-In: IND AYYADURAI/ELLIS	0	0.00%	0	0	0
Write-In: NON	0	0.00%	0	0	0
Write-In: PSL DE LA	0	0.00%	0	0	0
Write-In: IND SHELTON/SERRA	0	0.00%	0	0	0
Not Assigned	0	0.00%	0	0	0
Total Votes Cast	654	100.00%	174	7	473
Overvotes	7		2	1	4
Undervotes	5		0	1	4
Contest Totals	666		176	9	481

U.S. Senator

Vote For 1

	TOTAL	VOTE %	Election Day	Provisional	Early Vote
DEM GALLEGOS, RUBEN	447	69.73%	99	3	345
REP LAKE, KARI	171	26.68%	57	4	110
GRN QUINTANA, EDUARDO	23	3.59%	10	1	12
Write-In Totals	0	0.00%	0	0	0
Write-In: Invalid Write-In	0	0.00%	0	0	0
Write-In: REP PROSSER, JANNIE "JANNIE"	0	0.00%	0	0	0
Write-In: LBT WILLIAMS, SARAH	0	0.00%	0	0	0
Write-In: IND BECKETT,	0	0.00%	0	0	0
Write-In: IND SANDERS,	0	0.00%	0	0	0
Write-In: NON BOZIC, DAVID	0	0.00%	0	0	0
Write-In: NON PETTY, SHAWN	0	0.00%	0	0	0
Write-In: UAT RODRIGUEZ,	0	0.00%	0	0	0
Not Assigned	0	0.00%	0	0	0
Total Votes Cast	641	100.00%	166	8	467
Overvotes	2		1	0	1
Undervotes	23		9	1	13
Contest Totals	666		176	9	481

Summary Results Report
General Election
November 5, 2024

OFFICIAL RESULTS

County of Santa Cruz, State of Arizona

Nogales 10 10.1

U.S. Representative in Congress Dist. 7

Vote For 1

	TOTAL	VOTE %	Election Day	Provisional	Early Vote
DEM GRIJALVA, RAÚL M.	449	70.93%	93	3	353
REP BUTIEREZ SR., DANIEL	180	28.44%	68	5	107
Write-In Totals	4	0.63%	1	0	3
Write-In: Invalid Write-In	4	0.63%	1	0	3
Not Assigned	0	0.00%	0	0	0
Total Votes Cast	633	100.00%	162	8	463
Overvotes	1		1	0	0
Undervotes	32		13	1	18
Contest Totals	666		176	9	481

State Senator Dist. 21

Vote For 1

	TOTAL	VOTE %	Election Day	Provisional	Early Vote
DEM GABALDÓN, ROSANNA	538	97.82%	135	4	399
Write-In Totals	12	2.18%	4	1	7
Write-In: Invalid Write-In	12	2.18%	4	1	7
Not Assigned	0	0.00%	0	0	0
Total Votes Cast	550	100.00%	139	5	406
Overvotes	0		0	0	0
Undervotes	116		37	4	75
Contest Totals	666		176	9	481

State Representative Dist. 21

Vote For 2

	TOTAL	VOTE %	Election Day	Provisional	Early Vote
DEM HERNANDEZ, CONSUELO	426	46.30%	91	2	333
DEM STAHL HAMILTON, STEPHANIE	296	32.17%	60	2	234
REP KIBBEY, CHRISTOPHER	191	20.76%	68	4	119
Write-In Totals	7	0.76%	3	0	4
Write-In: Invalid Write-In 1	4	0.43%	2	0	2
Write-In: Invalid Write-In 2	3	0.33%	1	0	2
Not Assigned	0	0.00%	0	0	0
Total Votes Cast	920	100.00%	222	8	690
Overvotes	0		0	0	0
Undervotes	412		130	10	272
Contest Totals	1,332		352	18	962

Summary Results Report
General Election
November 5, 2024

OFFICIAL RESULTS

County of Santa Cruz, State of Arizona

Nogales 10 10.1

Corporation Commissioner

Vote For 3

	TOTAL	VOTE %	Election Day	Provisional	Early Vote
DEM AGUILAR, YLENIA	374	25.65%	73	3	298
DEM HILL, JONATHON	299	20.51%	48	1	250
DEM POLACHECK, JOSHUA	254	17.42%	41	1	212
REP LOPEZ, RENE	181	12.41%	65	3	113
REP MARQUEZ PETERSON, LEA	158	10.84%	57	3	98
REP WALDEN, RACHEL	144	9.88%	46	2	96
GRN CEASE, MIKE	23	1.58%	9	0	14
GRN LUXENBERG, NINA	24	1.65%	9	0	15
Write-In Totals	1	0.07%	0	0	1
Write-In: DEM BERTONE, FRANK	1	0.07%	0	0	1
Write-In: Invalid Write-In 3	0	0.00%	0	0	0
Write-In: Invalid Write-In 1	0	0.00%	0	0	0
Write-In: Invalid Write-In 2	0	0.00%	0	0	0
Not Assigned	0	0.00%	0	0	0
Total Votes Cast	1,458	100.00%	348	13	1,097
Overvotes	6		6	0	0
Undervotes	534		174	14	346
Contest Totals	1,998		528	27	1,443

Board of Supervisors Dist. 2

Vote For 1

	TOTAL	VOTE %	Election Day	Provisional	Early Vote
DEM MOLERA, RUDY "BUGS"	331	54.00%	76	3	252
REP NAVARRO, GERARD "GERRY"	205	33.44%	68	4	133
IND LUCERO, GREG	77	12.56%	13	0	64
Write-In Totals	0	0.00%	0	0	0
Write-In: Invalid Write-In	0	0.00%	0	0	0
Write-In: IND BENOIST,	0	0.00%	0	0	0
Not Assigned	0	0.00%	0	0	0
Total Votes Cast	613	100.00%	157	7	449
Overvotes	12		4	0	8
Undervotes	41		15	2	24
Contest Totals	666		176	9	481

County Assessor

Vote For 1

	TOTAL	VOTE %	Election Day	Provisional	Early Vote
DEM RAMOS, PABLO A.	547	97.85%	139	6	402
Write-In Totals	12	2.15%	5	1	6
Write-In: Invalid Write-In	12	2.15%	5	1	6
Not Assigned	0	0.00%	0	0	0
Total Votes Cast	559	100.00%	144	7	408
Overvotes	0		0	0	0
Undervotes	107		32	2	73
Contest Totals	666		176	9	481

Summary Results Report
General Election
November 5, 2024

OFFICIAL RESULTS

County of Santa Cruz, State of Arizona

Nogales 10 10.1

County Attorney

Vote For 1

	TOTAL	VOTE %	Election Day	Provisional	Early Vote
DEM SILVA, GEORGE	546	97.85%	144	6	396
Write-In Totals	12	2.15%	5	1	6
Write-In: Invalid Write-In	12	2.15%	5	1	6
Not Assigned	0	0.00%	0	0	0
Total Votes Cast	558	100.00%	149	7	402
Overvotes	0		0	0	0
Undervotes	108		27	2	79
Contest Totals	666		176	9	481

County Recorder

Vote For 1

	TOTAL	VOTE %	Election Day	Provisional	Early Vote
DEM MORENO, ANA "ANITA"	553	98.05%	136	4	413
Write-In Totals	11	1.95%	5	1	5
Write-In: Invalid Write-In	11	1.95%	5	1	5
Not Assigned	0	0.00%	0	0	0
Total Votes Cast	564	100.00%	141	5	418
Overvotes	0		0	0	0
Undervotes	102		35	4	63
Contest Totals	666		176	9	481

County School Superintendent

Vote For 1

	TOTAL	VOTE %	Election Day	Provisional	Early Vote
DEM VELÁSQUEZ, ALFREDO I.	568	98.61%	146	5	417
Write-In Totals	8	1.39%	4	1	3
Write-In: Invalid Write-In	8	1.39%	4	1	3
Not Assigned	0	0.00%	0	0	0
Total Votes Cast	576	100.00%	150	6	420
Overvotes	1		0	0	1
Undervotes	89		26	3	60
Contest Totals	666		176	9	481

County Sheriff

Vote For 1

	TOTAL	VOTE %	Election Day	Provisional	Early Vote
DEM HATHAWAY, DAVID	457	72.66%	109	3	345
IND ARNOLD, TRAVIS	170	27.03%	55	3	112
Write-In Totals	2	0.32%	0	1	1
Write-In: Invalid Write-In	2	0.32%	0	1	1
Not Assigned	0	0.00%	0	0	0
Total Votes Cast	629	100.00%	164	7	458
Overvotes	0		0	0	0
Undervotes	37		12	2	23
Contest Totals	666		176	9	481

Summary Results Report
General Election
November 5, 2024

OFFICIAL RESULTS

County of Santa Cruz, State of Arizona

Nogales 10 10.1

County Treasurer

Vote For 1

	TOTAL	VOTE %	Election Day	Provisional	Early Vote
DEM PAZ, ALEJANDRO	552	94.20%	146	6	400
Write-In Totals	34	5.80%	11	1	22
Write-In: IND ROMERO, CAROLA	24	4.10%	8	0	16
Write-In: Invalid Write-In	10	1.71%	3	1	6
Not Assigned	0	0.00%	0	0	0
Total Votes Cast	586	100.00%	157	7	422
Overvotes	0		0	0	0
Undervotes	80		19	2	59
Contest Totals	666		176	9	481

Justice of the Peace

Vote For 1

	TOTAL	VOTE %	Election Day	Provisional	Early Vote
DEM OLAIZ, ADRIANA	461	74.12%	115	5	341
IND SEDGWICK, RACHAEL	155	24.92%	40	2	113
Write-In Totals	6	0.96%	1	1	4
Write-In: Invalid Write-In	6	0.96%	1	1	4
Not Assigned	0	0.00%	0	0	0
Total Votes Cast	622	100.00%	156	8	458
Overvotes	1		1	0	0
Undervotes	43		19	1	23
Contest Totals	666		176	9	481

Retain Justice Bolick

Vote For 1

	TOTAL	VOTE %	Election Day	Provisional	Early Vote
YES	351	60.41%	91	6	254
NO	230	39.59%	62	1	167
Total Votes Cast	581	100.00%	153	7	421
Overvotes	0		0	0	0
Undervotes	85		23	2	60
Contest Totals	666		176	9	481

Retain Justice King

Vote For 1

	TOTAL	VOTE %	Election Day	Provisional	Early Vote
YES	360	62.50%	100	6	254
NO	216	37.50%	53	1	162
Total Votes Cast	576	100.00%	153	7	416
Overvotes	0		0	0	0
Undervotes	90		23	2	65
Contest Totals	666		176	9	481

Nogales 10 10.1

Judge of the Superior Court Div. 2

Vote For 1

	TOTAL	VOTE %	Election Day	Provisional	Early Vote
ORTEGA, LILIANA	552	99.10%	143	7	402
Write-In Totals	5	0.90%	2	0	3
Write-In: Invalid Write-In	5	0.90%	2	0	3
Not Assigned	0	0.00%	0	0	0
Total Votes Cast	557	100.00%	145	7	405
Overvotes	0		0	0	0
Undervotes	109		31	2	76
Contest Totals	666		176	9	481

NUSD#1 Board Member

Vote For 3

	TOTAL	VOTE %	Election Day	Provisional	Early Vote
DOYLE, JOHN	208	15.03%	49	4	155
HOLMAN, DIANNA	258	18.64%	54	2	202
LÓPEZ, CÉSAR	254	18.35%	66	2	186
LUCERO, GREG	179	12.93%	37	1	141
QUINTERO, MAYRA	232	16.76%	55	0	177
RUIZ, MANUEL "MANNY"	246	17.77%	67	2	177
Write-In Totals	7	0.51%	2	0	5
Write-In: Invalid Write-In 1	5	0.36%	2	0	3
Write-In: Invalid Write-In 2	1	0.07%	0	0	1
Write-In: Invalid Write-In 3	1	0.07%	0	0	1
Not Assigned	0	0.00%	0	0	0
Total Votes Cast	1,384	100.00%	330	11	1,043
Overvotes	12		12	0	0
Undervotes	602		186	16	400
Contest Totals	1,998		528	27	1,443

Proposition 133




Vote For 1

	TOTAL	VOTE %	Election Day	Provisional	Early Vote
YES	260	44.22%	75	4	181
NO	328	55.78%	71	3	254
Total Votes Cast	588	100.00%	146	7	435
Overvotes	2		0	0	2
Undervotes	76		30	2	44
Contest Totals	666		176	9	481

Nogales 10 10.1




Proposition 134

Vote For 1

	TOTAL	VOTE %	Election Day	Provisional	Early Vote
YES	257	44.31% 	72	3	182
NO	323	55.69% 	73	2	248
Total Votes Cast	580	100.00% 	145	5	430
Overvotes	2		0	0	2
Undervotes	84		31	4	49
Contest Totals	666		176	9	481




Proposition 135

Vote For 1

	TOTAL	VOTE %	Election Day	Provisional	Early Vote
YES	265	45.30% 	75	5	185
NO	320	54.70% 	73	1	246
Total Votes Cast	585	100.00% 	148	6	431
Overvotes	2		0	0	2
Undervotes	79		28	3	48
Contest Totals	666		176	9	481




Proposition 136

Vote For 1

	TOTAL	VOTE %	Election Day	Provisional	Early Vote
YES	205	35.28% 	57	3	145
NO	376	64.72% 	88	4	284
Total Votes Cast	581	100.00% 	145	7	429
Overvotes	2		0	0	2
Undervotes	83		31	2	50
Contest Totals	666		176	9	481

Proposition 137




Vote For 1

	TOTAL	VOTE %	Election Day	Provisional	Early Vote
YES	179	30.55% 	55	5	119
NO	407	69.45% 	93	2	312
Total Votes Cast	586	100.00% 	148	7	431
Overvotes	2		0	0	2
Undervotes	78		28	2	48
Contest Totals	666		176	9	481

Nogales 10 10.1




Proposition 138

Vote For 1

	TOTAL	VOTE %	Election Day	Provisional	Early Vote
YES	139	23.21% 	34	3	102
NO	460	76.79% 	114	4	342
Total Votes Cast	599	100.00% 	148	7	444
Overvotes	1		0	0	1
Undervotes	66		28	2	36
Contest Totals	666		176	9	481




Proposition 139

Vote For 1

	TOTAL	VOTE %	Election Day	Provisional	Early Vote
YES	379	61.13% 	79	5	295
NO	241	38.87% 	74	2	165
Total Votes Cast	620	100.00% 	153	7	460
Overvotes	0		0	0	0
Undervotes	46		23	2	21
Contest Totals	666		176	9	481




Proposition 140

Vote For 1

	TOTAL	VOTE %	Election Day	Provisional	Early Vote
YES	334	56.42% 	80	4	250
NO	258	43.58% 	64	3	191
Total Votes Cast	592	100.00% 	144	7	441
Overvotes	0		0	0	0
Undervotes	74		32	2	40
Contest Totals	666		176	9	481

Proposition 311




Vote For 1

	TOTAL	VOTE %	Election Day	Provisional	Early Vote
YES	451	74.67% 	104	8	339
NO	153	25.33% 	47	0	106
Total Votes Cast	604	100.00% 	151	8	445
Overvotes	2		0	0	2
Undervotes	58		25	1	32
Contest Totals	664		176	9	479

Nogales 10 10.1




Proposition 312

Vote For 1

	TOTAL	VOTE %	Election Day	Provisional	Early Vote
YES	336	55.72% 	88	7	241
NO	267	44.28% 	62	1	204
Total Votes Cast	603	100.00% 	150	8	445
Overvotes	0		0	0	0
Undervotes	61		26	1	34
Contest Totals	664		176	9	479




Proposition 313

Vote For 1

	TOTAL	VOTE %	Election Day	Provisional	Early Vote
YES	399	65.52% 	106	7	286
NO	210	34.48% 	45	1	164
Total Votes Cast	609	100.00% 	151	8	450
Overvotes	1		0	0	1
Undervotes	54		25	1	28
Contest Totals	664		176	9	479




Proposition 314

Vote For 1

	TOTAL	VOTE %	Election Day	Provisional	Early Vote
YES	311	51.15% 	79	5	227
NO	297	48.85% 	69	2	226
Total Votes Cast	608	100.00% 	148	7	453
Overvotes	0		0	0	0
Undervotes	56		28	2	26
Contest Totals	664		176	9	479

Proposition 315

Vote For 1

	TOTAL	VOTE %	Election Day	Provisional	Early Vote
YES	250	42.23% 	65	6	179
NO	342	57.77% 	83	2	257
Total Votes Cast	592	100.00% 	148	8	436
Overvotes	2		0	0	2
Undervotes	70		28	1	41
Contest Totals	664		176	9	479

Tubac 11 11.1/11.2/11.3

Statistics

	TOTAL	Election Day	Provisional	Early Vote
Registered Voters - Total	2,059			
Ballots Cast - Total	1,716	245	5	1,466
Ballots Cast - Blank	68	15	0	53
Voter Turnout - Total	83.34%			

Presidential Electors

Vote For 1

	TOTAL	VOTE %	Election Day	Provisional	Early Vote
DEM HARRIS/WALZ	1,047	61.44%	103	4	940
REP TRUMP/VANCE	645	37.85%	140	1	504
LBT OLIVER/TER MAAT	2	0.12%	0	0	2
GRN STEIN/WARE	2	0.12%	0	0	2
Write-In Totals	8	0.47%	2	0	6
Write-In: Invalid Write-In	8	0.47%	2	0	6
Write-In: CON SKOUSEN/COMBS	0	0.00%	0	0	0
Write-In: IND AYYADURAI/ELLIS	0	0.00%	0	0	0
Write-In: NON	0	0.00%	0	0	0
Write-In: PSL DE LA	0	0.00%	0	0	0
Write-In: IND SHELTON/SERRA	0	0.00%	0	0	0
Not Assigned	0	0.00%	0	0	0
Total Votes Cast	1,704	100.00%	245	5	1,454
Overvotes	2		0	0	2
Undervotes	10		0	0	10
Contest Totals	1,716		245	5	1,466

U.S. Senator

Vote For 1

	TOTAL	VOTE %	Election Day	Provisional	Early Vote
DEM GALLEGO, RUBEN	1,059	62.74%	104	4	951
REP LAKE, KARI	606	35.90%	132	1	473
GRN QUINTANA, EDUARDO	22	1.30%	6	0	16
Write-In Totals	1	0.06%	0	0	1
Write-In: Invalid Write-In	1	0.06%	0	0	1
Write-In: REP PROSSER, JANNIE "JANNIE"	0	0.00%	0	0	0
Write-In: LBT WILLIAMS, SARAH	0	0.00%	0	0	0
Write-In: IND BECKETT,	0	0.00%	0	0	0
Write-In: IND SANDERS,	0	0.00%	0	0	0
Write-In: NON BOZIC, DAVID	0	0.00%	0	0	0
Write-In: NON PETTY, SHAWN	0	0.00%	0	0	0
Write-In: UAT RODRIGUEZ,	0	0.00%	0	0	0
Not Assigned	0	0.00%	0	0	0
Total Votes Cast	1,688	100.00%	242	5	1,441
Overvotes	0		0	0	0
Undervotes	28		3	0	25
Contest Totals	1,716		245	5	1,466

Summary Results Report
General Election
November 5, 2024

OFFICIAL RESULTS

County of Santa Cruz, State of Arizona

Tubac 11 11.1/11.2/11.3

U.S. Representative in Congress Dist. 7

Vote For 1

	TOTAL	VOTE %	Election Day	Provisional	Early Vote
DEM GRIJALVA, RAÚL M.	998	60.01%	101	2	895
REP BUTIEREZ SR., DANIEL	664	39.93%	138	2	524
Write-In Totals	1	0.06%	1	0	0
Write-In: Invalid Write-In	1	0.06%	1	0	0
Not Assigned	0	0.00%	0	0	0
Total Votes Cast	1,663	100.00%	240	4	1,419
Overvotes	0		0	0	0
Undervotes	53		5	1	47
Contest Totals	1,716		245	5	1,466

State Senator Dist. 21

Vote For 1

	TOTAL	VOTE %	Election Day	Provisional	Early Vote
DEM GABALDÓN, ROSANNA	1,149	97.54%	139	3	1,007
Write-In Totals	29	2.46%	4	0	25
Write-In: Invalid Write-In	29	2.46%	4	0	25
Not Assigned	0	0.00%	0	0	0
Total Votes Cast	1,178	100.00%	143	3	1,032
Overvotes	0		0	0	0
Undervotes	538		102	2	434
Contest Totals	1,716		245	5	1,466

State Representative Dist. 21

Vote For 2

	TOTAL	VOTE %	Election Day	Provisional	Early Vote
DEM HERNANDEZ, CONSUELO	916	37.51%	93	2	821
DEM STAHL HAMILTON, STEPHANIE	869	35.59%	76	2	791
REP KIBBEY, CHRISTOPHER	651	26.66%	134	1	516
Write-In Totals	6	0.25%	0	0	6
Write-In: Invalid Write-In 1	6	0.25%	0	0	6
Write-In: Invalid Write-In 2	0	0.00%	0	0	0
Not Assigned	0	0.00%	0	0	0
Total Votes Cast	2,442	100.00%	303	5	2,134
Overvotes	2		0	0	2
Undervotes	988		187	5	796
Contest Totals	3,432		490	10	2,932

Tubac 11 11.1/11.2/11.3

Corporation Commissioner

Vote For 3

	TOTAL	VOTE %	Election Day	Provisional	Early Vote
DEM AGUILAR, YLENIA	861	19.98%	77	2	782
DEM HILL, JONATHON	835	19.38%	71	2	762
DEM POLACHECK, JOSHUA	829	19.24%	73	0	756
REP LOPEZ, RENE	553	12.83%	112	0	441
REP MARQUEZ PETERSON, LEA	539	12.51%	103	0	436
REP WALDEN, RACHEL	586	13.60%	115	0	471
GRN CEASE, MIKE	44	1.02%	5	0	39
GRN LUXENBERG, NINA	62	1.44%	6	1	55
Write-In Totals	0	0.00%	0	0	0
Write-In: Invalid Write-In 3	0	0.00%	0	0	0
Write-In: DEM BERTONE, FRANK	0	0.00%	0	0	0
Write-In: Invalid Write-In 1	0	0.00%	0	0	0
Write-In: Invalid Write-In 2	0	0.00%	0	0	0
Not Assigned	0	0.00%	0	0	0
Total Votes Cast	4,309	100.00%	562	5	3,742
Overvotes	6		0	0	6
Undervotes	833		173	10	650
Contest Totals	5,148		735	15	4,398

Board of Supervisors Dist. 3

Vote For 1

	TOTAL	VOTE %	Election Day	Provisional	Early Vote
DEM FANNING, JOHN	1,058	64.47%	118	3	937
REP JEREZ, JESUS V.	582	35.47%	119	2	461
Write-In Totals	1	0.06%	0	0	1
Write-In: Invalid Write-In	1	0.06%	0	0	1
Not Assigned	0	0.00%	0	0	0
Total Votes Cast	1,641	100.00%	237	5	1,399
Overvotes	0		0	0	0
Undervotes	75		8	0	67
Contest Totals	1,716		245	5	1,466

County Assessor

Vote For 1

	TOTAL	VOTE %	Election Day	Provisional	Early Vote
DEM RAMOS, PABLO A.	1,165	97.57%	143	4	1,018
Write-In Totals	29	2.43%	7	0	22
Write-In: Invalid Write-In	29	2.43%	7	0	22
Not Assigned	0	0.00%	0	0	0
Total Votes Cast	1,194	100.00%	150	4	1,040
Overvotes	1		0	0	1
Undervotes	521		95	1	425
Contest Totals	1,716		245	5	1,466

Summary Results Report
General Election
November 5, 2024

OFFICIAL RESULTS

County of Santa Cruz, State of Arizona

Tubac 11 11.1/11.2/11.3

County Attorney

Vote For 1

	TOTAL	VOTE %	Election Day	Provisional	Early Vote
DEM SILVA, GEORGE	1,144	97.69%	140	5	999
Write-In Totals	27	2.31%	6	0	21
Write-In: Invalid Write-In	27	2.31%	6	0	21
Not Assigned	0	0.00%	0	0	0
Total Votes Cast	1,171	100.00%	146	5	1,020
Overvotes	0		0	0	0
Undervotes	545		99	0	446
Contest Totals	1,716		245	5	1,466

County Recorder

Vote For 1

	TOTAL	VOTE %	Election Day	Provisional	Early Vote
DEM MORENO, ANA "ANITA"	1,197	98.52%	145	4	1,048
Write-In Totals	18	1.48%	6	0	12
Write-In: Invalid Write-In	18	1.48%	6	0	12
Not Assigned	0	0.00%	0	0	0
Total Votes Cast	1,215	100.00%	151	4	1,060
Overvotes	1		0	0	1
Undervotes	500		94	1	405
Contest Totals	1,716		245	5	1,466

County School Superintendent

Vote For 1

	TOTAL	VOTE %	Election Day	Provisional	Early Vote
DEM VELÁSQUEZ, ALFREDO I.	1,170	98.48%	142	5	1,023
Write-In Totals	18	1.52%	5	0	13
Write-In: Invalid Write-In	18	1.52%	5	0	13
Not Assigned	0	0.00%	0	0	0
Total Votes Cast	1,188	100.00%	147	5	1,036
Overvotes	0		0	0	0
Undervotes	528		98	0	430
Contest Totals	1,716		245	5	1,466

County Sheriff

Vote For 1

	TOTAL	VOTE %	Election Day	Provisional	Early Vote
DEM HATHAWAY, DAVID	908	57.95%	100	4	804
IND ARNOLD, TRAVIS	656	41.86%	115	1	540
Write-In Totals	3	0.19%	1	0	2
Write-In: Invalid Write-In	3	0.19%	1	0	2
Not Assigned	0	0.00%	0	0	0
Total Votes Cast	1,567	100.00%	216	5	1,346
Overvotes	0		0	0	0
Undervotes	149		29	0	120
Contest Totals	1,716		245	5	1,466

Tubac 11 11.1/11.2/11.3

County Treasurer

Vote For 1

	TOTAL	VOTE %	Election Day	Provisional	Early Vote
DEM PAZ, ALEJANDRO	1,175	93.70%	141	5	1,029
Write-In Totals	79	6.30%	21	0	58
Write-In: IND ROMERO, CAROLA	63	5.02%	16	0	47
Write-In: Invalid Write-In	16	1.28%	5	0	11
Not Assigned	0	0.00%	0	0	0
Total Votes Cast	1,254	100.00%	162	5	1,087
Overvotes	0		0	0	0
Undervotes	462		83	0	379
Contest Totals	1,716		245	5	1,466

Justice of the Peace

Vote For 1

	TOTAL	VOTE %	Election Day	Provisional	Early Vote
DEM OLAIZ, ADRIANA	957	62.84%	105	2	850
IND SEDGWICK, RACHAEL	563	36.97%	99	1	463
Write-In Totals	3	0.20%	1	0	2
Write-In: Invalid Write-In	3	0.20%	1	0	2
Not Assigned	0	0.00%	0	0	0
Total Votes Cast	1,523	100.00%	205	3	1,315
Overvotes	0		0	0	0
Undervotes	193		40	2	151
Contest Totals	1,716		245	5	1,466

Retain Justice Bolick

Vote For 1

	TOTAL	VOTE %	Election Day	Provisional	Early Vote
YES	744	53.99%	113	1	630
NO	634	46.01%	77	1	556
Total Votes Cast	1,378	100.00%	190	2	1,186
Overvotes	0		0	0	0
Undervotes	338		55	3	280
Contest Totals	1,716		245	5	1,466

Retain Justice King

Vote For 1

	TOTAL	VOTE %	Election Day	Provisional	Early Vote
YES	739	54.66%	117	2	620
NO	613	45.34%	72	1	540
Total Votes Cast	1,352	100.00%	189	3	1,160
Overvotes	0		0	0	0
Undervotes	364		56	2	306
Contest Totals	1,716		245	5	1,466

Tubac 11 11.1/11.2/11.3

Judge of the Superior Court Div. 2

Vote For 1

	TOTAL	VOTE %	Election Day	Provisional	Early Vote
ORTEGA, LILIANA	1,136	98.78%	147	4	985
Write-In Totals	14	1.22%	3	0	11
Write-In: Invalid Write-In	14	1.22%	3	0	11
Not Assigned	0	0.00%	0	0	0
Total Votes Cast	1,150	100.00%	150	4	996
Overvotes	0		0	0	0
Undervotes	566		95	1	470
Contest Totals	1,716		245	5	1,466

SCV#35 Board Member

Vote For 2

	TOTAL	VOTE %	Election Day	Provisional	Early Vote
BEACH, BRAD	448	22.41%	60	0	388
COOK, DOUGLAS	257	12.86%	45	0	212
FREDERICK, LARRY	434	21.71%	43	0	391
GUERRERO, BEN	502	25.11%	64	2	436
KRAMER, JOEL	352	17.61%	48	0	304
Write-In Totals	6	0.30%	2	0	4
Write-In: Invalid Write-In 1	6	0.30%	2	0	4
Write-In: Invalid Write-In 2	0	0.00%	0	0	0
Not Assigned	0	0.00%	0	0	0
Total Votes Cast	1,999	100.00%	262	2	1,735
Overvotes	18		2	0	16
Undervotes	1,415		226	8	1,181
Contest Totals	3,432		490	10	2,932

Proposition 133

Vote For 1

	TOTAL	VOTE %	Election Day	Provisional	Early Vote
YES	514	33.08%	96	0	418
NO	1,040	66.92%	124	3	913
Total Votes Cast	1,554	100.00%	220	3	1,331
Overvotes	1		0	0	1
Undervotes	161		25	2	134
Contest Totals	1,716		245	5	1,466

Proposition 134




Vote For 1

	TOTAL	VOTE %	Election Day	Provisional	Early Vote
YES	512	32.95%	93	0	419
NO	1,042	67.05%	128	3	911
Total Votes Cast	1,554	100.00%	221	3	1,330
Overvotes	0		0	0	0
Undervotes	162		24	2	136
Contest Totals	1,716		245	5	1,466

Tubac 11 11.1/11.2/11.3




Proposition 135

Vote For 1

	TOTAL	VOTE %	Election Day	Provisional	Early Vote
YES	547	35.29% 	102	0	445
NO	1,003	64.71% 	116	3	884
Total Votes Cast	1,550	100.00% 	218	3	1,329
Overvotes	0		0	0	0
Undervotes	166		27	2	137
Contest Totals	1,716		245	5	1,466




Proposition 136

Vote For 1

	TOTAL	VOTE %	Election Day	Provisional	Early Vote
YES	381	24.68% 	81	1	299
NO	1,163	75.32% 	136	2	1,025
Total Votes Cast	1,544	100.00% 	217	3	1,324
Overvotes	0		0	0	0
Undervotes	172		28	2	142
Contest Totals	1,716		245	5	1,466




Proposition 137

Vote For 1

	TOTAL	VOTE %	Election Day	Provisional	Early Vote
YES	263	16.82% 	58	1	204
NO	1,301	83.18% 	158	2	1,141
Total Votes Cast	1,564	100.00% 	216	3	1,345
Overvotes	0		0	0	0
Undervotes	152		29	2	121
Contest Totals	1,716		245	5	1,466

Proposition 138




Vote For 1

	TOTAL	VOTE %	Election Day	Provisional	Early Vote
YES	309	19.58% 	68	0	241
NO	1,269	80.42% 	155	5	1,109
Total Votes Cast	1,578	100.00% 	223	5	1,350
Overvotes	0		0	0	0
Undervotes	138		22	0	116
Contest Totals	1,716		245	5	1,466

Tubac 11 11.1/11.2/11.3




Proposition 139

Vote For 1

	TOTAL	VOTE %	Election Day	Provisional	Early Vote
YES	1,173	72.68% 	124	4	1,045
NO	441	27.32% 	103	1	337
Total Votes Cast	1,614	100.00% 	227	5	1,382
Overvotes	0		0	0	0
Undervotes	102		18	0	84
Contest Totals	1,716		245	5	1,466




Proposition 140

Vote For 1

	TOTAL	VOTE %	Election Day	Provisional	Early Vote
YES	779	49.09% 	104	1	674
NO	808	50.91% 	118	3	687
Total Votes Cast	1,587	100.00% 	222	4	1,361
Overvotes	1		1	0	0
Undervotes	128		22	1	105
Contest Totals	1,716		245	5	1,466




Proposition 311

Vote For 1

	TOTAL	VOTE %	Election Day	Provisional	Early Vote
YES	1,002	62.98% 	144	3	855
NO	589	37.02% 	81	2	506
Total Votes Cast	1,591	100.00% 	225	5	1,361
Overvotes	0		0	0	0
Undervotes	113		21	0	92
Contest Totals	1,704		246	5	1,453

Proposition 312




Vote For 1

	TOTAL	VOTE %	Election Day	Provisional	Early Vote
YES	763	48.48% 	126	2	635
NO	811	51.52% 	93	2	716
Total Votes Cast	1,574	100.00% 	219	4	1,351
Overvotes	0		0	0	0
Undervotes	130		27	1	102
Contest Totals	1,704		246	5	1,453

Tubac 11 11.1/11.2/11.3




Proposition 313

Vote For 1

	TOTAL	VOTE %	Election Day	Provisional	Early Vote
YES	808	51.07% 	134	4	670
NO	774	48.93% 	89	1	684
Total Votes Cast	1,582	100.00% 	223	5	1,354
Overvotes	2		1	0	1
Undervotes	120		22	0	98
Contest Totals	1,704		246	5	1,453




Proposition 314

Vote For 1

	TOTAL	VOTE %	Election Day	Provisional	Early Vote
YES	797	50.16% 	141	1	655
NO	792	49.84% 	84	3	705
Total Votes Cast	1,589	100.00% 	225	4	1,360
Overvotes	0		0	0	0
Undervotes	115		21	1	93
Contest Totals	1,704		246	5	1,453




Proposition 315

Vote For 1

	TOTAL	VOTE %	Election Day	Provisional	Early Vote
YES	551	35.90% 	95	0	456
NO	984	64.10% 	123	3	858
Total Votes Cast	1,535	100.00% 	218	3	1,314
Overvotes	0		0	0	0
Undervotes	169		28	2	139
Contest Totals	1,704		246	5	1,453

SCV#35 Override Cont.

Vote For 1

	TOTAL	VOTE %	Election Day	Provisional	Early Vote
OVERRIDE CONT. YES	784	51.04% 	88	0	696
OVERRIDE CONT. NO	752	48.96% 	124	3	625
Total Votes Cast	1,536	100.00% 	212	3	1,321
Overvotes	0		0	0	0
Undervotes	168		34	2	132
Contest Totals	1,704		246	5	1,453

Summary Results Report
General Election
November 5, 2024

OFFICIAL RESULTS

County of Santa Cruz, State of Arizona

Tubac 11 11.4

Statistics	TOTAL	Election Day	Provisional	Early Vote
Registered Voters - Total	34			
Ballots Cast - Total	28	5	0	23
Ballots Cast - Blank	1	1	0	0
Voter Turnout - Total	82.35%			

Presidential Electors

Vote For 1

	TOTAL	VOTE %	Election Day	Provisional	Early Vote
DEM HARRIS/WALZ	14	50.00%	0	0	14
REP TRUMP/VANCE	13	46.43%	5	0	8
LBT OLIVER/TER MAAT	0	0.00%	0	0	0
GRN STEIN/WARE	1	3.57%	0	0	1
Write-In Totals	0	0.00%	0	0	0
Write-In: CON SKOUSEN/COMBS	0	0.00%	0	0	0
Write-In: Invalid Write-In	0	0.00%	0	0	0
Write-In: IND AYYADURAI/ELLIS	0	0.00%	0	0	0
Write-In: NON	0	0.00%	0	0	0
Write-In: PSL DE LA	0	0.00%	0	0	0
Write-In: IND SHELTON/SERRA	0	0.00%	0	0	0
Not Assigned	0	0.00%	0	0	0
Total Votes Cast	28	100.00%	5	0	23
Overvotes	0		0	0	0
Undervotes	0		0	0	0
Contest Totals	28		5	0	23

U.S. Senator

Vote For 1

	TOTAL	VOTE %	Election Day	Provisional	Early Vote
DEM GALLEGOS, RUBEN	14	50.00%	0	0	14
REP LAKE, KARI	13	46.43%	5	0	8
GRN QUINTANA, EDUARDO	1	3.57%	0	0	1
Write-In Totals	0	0.00%	0	0	0
Write-In: Invalid Write-In	0	0.00%	0	0	0
Write-In: REP PROSSER, JANNIE "JANNIE"	0	0.00%	0	0	0
Write-In: LBT WILLIAMS, SARAH	0	0.00%	0	0	0
Write-In: IND BECKETT,	0	0.00%	0	0	0
Write-In: IND SANDERS,	0	0.00%	0	0	0
Write-In: NON BOZIC, DAVID	0	0.00%	0	0	0
Write-In: NON PETTY, SHAWN	0	0.00%	0	0	0
Write-In: UAT RODRIGUEZ,	0	0.00%	0	0	0
Not Assigned	0	0.00%	0	0	0
Total Votes Cast	28	100.00%	5	0	23
Overvotes	0		0	0	0
Undervotes	0		0	0	0
Contest Totals	28		5	0	23

Summary Results Report
General Election
November 5, 2024

OFFICIAL RESULTS

County of Santa Cruz, State of Arizona

Tubac 11 11.4

U.S. Representative in Congress Dist. 7

Vote For 1

	TOTAL	VOTE %	Election Day	Provisional	Early Vote
DEM GRIJALVA, RAÚL M.	15	55.56%	0	0	15
REP BUTIEREZ SR., DANIEL	12	44.44%	4	0	8
Write-In Totals	0	0.00%	0	0	0
Write-In: Invalid Write-In	0	0.00%	0	0	0
Not Assigned	0	0.00%	0	0	0
Total Votes Cast	27	100.00%	4	0	23
Overvotes	0		0	0	0
Undervotes	1		1	0	0
Contest Totals	28		5	0	23

State Senator Dist. 21

Vote For 1

	TOTAL	VOTE %	Election Day	Provisional	Early Vote
DEM GABALDÓN, ROSANNA	16	100.00%	1	0	15
Write-In Totals	0	0.00%	0	0	0
Write-In: Invalid Write-In	0	0.00%	0	0	0
Not Assigned	0	0.00%	0	0	0
Total Votes Cast	16	100.00%	1	0	15
Overvotes	0		0	0	0
Undervotes	12		4	0	8
Contest Totals	28		5	0	23

State Representative Dist. 21

Vote For 2

	TOTAL	VOTE %	Election Day	Provisional	Early Vote
DEM HERNANDEZ, CONSUELO	14	35.90%	0	0	14
DEM STAHL HAMILTON, STEPHANIE	12	30.77%	0	0	12
REP KIBBEY, CHRISTOPHER	13	33.33%	5	0	8
Write-In Totals	0	0.00%	0	0	0
Write-In: Invalid Write-In 1	0	0.00%	0	0	0
Write-In: Invalid Write-In 2	0	0.00%	0	0	0
Not Assigned	0	0.00%	0	0	0
Total Votes Cast	39	100.00%	5	0	34
Overvotes	0		0	0	0
Undervotes	17		5	0	12
Contest Totals	56		10	0	46

Summary Results Report
General Election
November 5, 2024

OFFICIAL RESULTS

County of Santa Cruz, State of Arizona

Tubac 11 11.4

Corporation Commissioner

Vote For 3

	TOTAL	VOTE %	Election Day	Provisional	Early Vote
DEM AGUILAR, YLENIA	12	16.90%	0	0	12
DEM HILL, JONATHON	14	19.72%	0	0	14
DEM POLACHECK, JOSHUA	10	14.08%	0	0	10
REP LOPEZ, RENE	10	14.08%	2	0	8
REP MARQUEZ PETERSON, LEA	10	14.08%	2	0	8
REP WALDEN, RACHEL	13	18.31%	5	0	8
GRN CEASE, MIKE	1	1.41%	0	0	1
GRN LUXENBERG, NINA	1	1.41%	0	0	1
Write-In Totals	0	0.00%	0	0	0
Write-In: Invalid Write-In 3	0	0.00%	0	0	0
Write-In: DEM BERTONE, FRANK	0	0.00%	0	0	0
Write-In: Invalid Write-In 1	0	0.00%	0	0	0
Write-In: Invalid Write-In 2	0	0.00%	0	0	0
Not Assigned	0	0.00%	0	0	0
Total Votes Cast	71	100.00%	9	0	62
Overvotes	0		0	0	0
Undervotes	13		6	0	7
Contest Totals	84		15	0	69

Board of Supervisors Dist. 3

Vote For 1

	TOTAL	VOTE %	Election Day	Provisional	Early Vote
DEM FANNING, JOHN	15	53.57%	0	0	15
REP JEREZ, JESUS V.	13	46.43%	5	0	8
Write-In Totals	0	0.00%	0	0	0
Write-In: Invalid Write-In	0	0.00%	0	0	0
Not Assigned	0	0.00%	0	0	0
Total Votes Cast	28	100.00%	5	0	23
Overvotes	0		0	0	0
Undervotes	0		0	0	0
Contest Totals	28		5	0	23

County Assessor

Vote For 1

	TOTAL	VOTE %	Election Day	Provisional	Early Vote
DEM RAMOS, PABLO A.	15	93.75%	0	0	15
Write-In Totals	1	6.25%	1	0	0
Write-In: Invalid Write-In	1	6.25%	1	0	0
Not Assigned	0	0.00%	0	0	0
Total Votes Cast	16	100.00%	1	0	15
Overvotes	0		0	0	0
Undervotes	12		4	0	8
Contest Totals	28		5	0	23

Summary Results Report
General Election
November 5, 2024

OFFICIAL RESULTS

County of Santa Cruz, State of Arizona

Tubac 11 11.4

County Attorney

Vote For 1

	TOTAL	VOTE %	Election Day	Provisional	Early Vote
DEM SILVA, GEORGE	14	93.33%	0	0	14
Write-In Totals	1	6.67%	1	0	0
Write-In: Invalid Write-In	1	6.67%	1	0	0
Not Assigned	0	0.00%	0	0	0
Total Votes Cast	15	100.00%	1	0	14
Overvotes	0		0	0	0
Undervotes	13		4	0	9
Contest Totals	28		5	0	23

County Recorder

Vote For 1

	TOTAL	VOTE %	Election Day	Provisional	Early Vote
DEM MORENO, ANA "ANITA"	15	93.75%	0	0	15
Write-In Totals	1	6.25%	1	0	0
Write-In: Invalid Write-In	1	6.25%	1	0	0
Not Assigned	0	0.00%	0	0	0
Total Votes Cast	16	100.00%	1	0	15
Overvotes	0		0	0	0
Undervotes	12		4	0	8
Contest Totals	28		5	0	23

County School Superintendent

Vote For 1

	TOTAL	VOTE %	Election Day	Provisional	Early Vote
DEM VELÁSQUEZ, ALFREDO I.	16	94.12%	1	0	15
Write-In Totals	1	5.88%	1	0	0
Write-In: Invalid Write-In	1	5.88%	1	0	0
Not Assigned	0	0.00%	0	0	0
Total Votes Cast	17	100.00%	2	0	15
Overvotes	0		0	0	0
Undervotes	11		3	0	8
Contest Totals	28		5	0	23

County Sheriff

Vote For 1

	TOTAL	VOTE %	Election Day	Provisional	Early Vote
DEM HATHAWAY, DAVID	14	51.85%	1	0	13
IND ARNOLD, TRAVIS	11	40.74%	2	0	9
Write-In Totals	2	7.41%	1	0	1
Write-In: Invalid Write-In	2	7.41%	1	0	1
Not Assigned	0	0.00%	0	0	0
Total Votes Cast	27	100.00%	4	0	23
Overvotes	0		0	0	0
Undervotes	1		1	0	0
Contest Totals	28		5	0	23

Summary Results Report
General Election
November 5, 2024

OFFICIAL RESULTS

County of Santa Cruz, State of Arizona

Tubac 11 11.4

County Treasurer

Vote For 1

	TOTAL	VOTE %	Election Day	Provisional	Early Vote
DEM PAZ, ALEJANDRO	16	94.12%	0	0	16
Write-In Totals	1	5.88%	0	0	1
Write-In: IND ROMERO, CAROLA	1	5.88%	0	0	1
Write-In: Invalid Write-In	0	0.00%	0	0	0
Not Assigned	0	0.00%	0	0	0
Total Votes Cast	17	100.00%	0	0	17
Overvotes	0		0	0	0
Undervotes	11		5	0	6
Contest Totals	28		5	0	23

Justice of the Peace

Vote For 1

	TOTAL	VOTE %	Election Day	Provisional	Early Vote
DEM OLAIZ, ADRIANA	12	48.00%	0	0	12
IND SEDGWICK, RACHAEL	13	52.00%	4	0	9
Write-In Totals	0	0.00%	0	0	0
Write-In: Invalid Write-In	0	0.00%	0	0	0
Not Assigned	0	0.00%	0	0	0
Total Votes Cast	25	100.00%	4	0	21
Overvotes	0		0	0	0
Undervotes	3		1	0	2
Contest Totals	28		5	0	23

Retain Justice Bolick

Vote For 1

	TOTAL	VOTE %	Election Day	Provisional	Early Vote
YES	16	72.73%	2	0	14
NO	6	27.27%	1	0	5
Total Votes Cast	22	100.00%	3	0	19
Overvotes	0		0	0	0
Undervotes	6		2	0	4
Contest Totals	28		5	0	23

Retain Justice King

Vote For 1

	TOTAL	VOTE %	Election Day	Provisional	Early Vote
YES	16	72.73%	2	0	14
NO	6	27.27%	1	0	5
Total Votes Cast	22	100.00%	3	0	19
Overvotes	0		0	0	0
Undervotes	6		2	0	4
Contest Totals	28		5	0	23

Tubac 11 11.4

Judge of the Superior Court Div. 2

Vote For 1

	TOTAL	VOTE %	Election Day	Provisional	Early Vote
ORTEGA, LILIANA	19	95.00%	1	0	18
Write-In Totals	1	5.00%	1	0	0
Write-In: Invalid Write-In	1	5.00%	1	0	0
Not Assigned	0	0.00%	0	0	0
Total Votes Cast	20	100.00%	2	0	18
Overvotes	0		0	0	0
Undervotes	8		3	0	5
Contest Totals	28		5	0	23

Proposition 133

Vote For 1

	TOTAL	VOTE %	Election Day	Provisional	Early Vote
YES	12	44.44%	1	0	11
NO	15	55.56%	3	0	12
Total Votes Cast	27	100.00%	4	0	23
Overvotes	0		0	0	0
Undervotes	1		1	0	0
Contest Totals	28		5	0	23

Proposition 134

Vote For 1

	TOTAL	VOTE %	Election Day	Provisional	Early Vote
YES	9	33.33%	3	0	6
NO	18	66.67%	1	0	17
Total Votes Cast	27	100.00%	4	0	23
Overvotes	0		0	0	0
Undervotes	1		1	0	0
Contest Totals	28		5	0	23

Proposition 135




Vote For 1

	TOTAL	VOTE %	Election Day	Provisional	Early Vote
YES	12	44.44%	2	0	10
NO	15	55.56%	2	0	13
Total Votes Cast	27	100.00%	4	0	23
Overvotes	0		0	0	0
Undervotes	1		1	0	0
Contest Totals	28		5	0	23

Tubac 11 11.4




Proposition 136

Vote For 1

	TOTAL	VOTE %	Election Day	Provisional	Early Vote
YES	11	40.74% 	3	0	8
NO	16	59.26% 	1	0	15
Total Votes Cast	27	100.00% 	4	0	23
Overvotes	0		0	0	0
Undervotes	1		1	0	0
Contest Totals	28		5	0	23




Proposition 137

Vote For 1

	TOTAL	VOTE %	Election Day	Provisional	Early Vote
YES	7	25.93% 	1	0	6
NO	20	74.07% 	3	0	17
Total Votes Cast	27	100.00% 	4	0	23
Overvotes	0		0	0	0
Undervotes	1		1	0	0
Contest Totals	28		5	0	23




Proposition 138

Vote For 1

	TOTAL	VOTE %	Election Day	Provisional	Early Vote
YES	3	11.11% 	2	0	1
NO	24	88.89% 	2	0	22
Total Votes Cast	27	100.00% 	4	0	23
Overvotes	0		0	0	0
Undervotes	1		1	0	0
Contest Totals	28		5	0	23

Proposition 139




Vote For 1

	TOTAL	VOTE %	Election Day	Provisional	Early Vote
YES	16	59.26% 	2	0	14
NO	11	40.74% 	2	0	9
Total Votes Cast	27	100.00% 	4	0	23
Overvotes	0		0	0	0
Undervotes	1		1	0	0
Contest Totals	28		5	0	23

Tubac 11 11.4




Proposition 140

Vote For 1

	TOTAL	VOTE %	Election Day	Provisional	Early Vote
YES	11	40.74% 	1	0	10
NO	16	59.26% 	3	0	13
Total Votes Cast	27	100.00% 	4	0	23
Overvotes	0		0	0	0
Undervotes	1		1	0	0
Contest Totals	28		5	0	23




Proposition 311

Vote For 1

	TOTAL	VOTE %	Election Day	Provisional	Early Vote
YES	21	77.78% 	3	0	18
NO	6	22.22% 	1	0	5
Total Votes Cast	27	100.00% 	4	0	23
Overvotes	0		0	0	0
Undervotes	1		1	0	0
Contest Totals	28		5	0	23




Proposition 312

Vote For 1

	TOTAL	VOTE %	Election Day	Provisional	Early Vote
YES	17	62.96% 	3	0	14
NO	10	37.04% 	1	0	9
Total Votes Cast	27	100.00% 	4	0	23
Overvotes	0		0	0	0
Undervotes	1		1	0	0
Contest Totals	28		5	0	23

Proposition 313

Vote For 1

	TOTAL	VOTE %	Election Day	Provisional	Early Vote
YES	12	44.44% 	3	0	9
NO	15	55.56% 	1	0	14
Total Votes Cast	27	100.00% 	4	0	23
Overvotes	0		0	0	0
Undervotes	1		1	0	0
Contest Totals	28		5	0	23

Tubac 11 11.4

Proposition 314
Vote For 1

	TOTAL	VOTE %		Election Day	Provisional	Early Vote
YES	14	51.85%	<div><div></div></div>	3	0	11
NO	13	48.15%	<div><div></div></div>	1	0	12
Total Votes Cast	27	100.00%	<div><div></div></div>	4	0	23
Overvotes	0			0	0	0
Undervotes	1			1	0	0
Contest Totals	28			5	0	23

Proposition 315
Vote For 1

	TOTAL	VOTE %		Election Day	Provisional	Early Vote
YES	13	48.15%	<div><div></div></div>	2	0	11
NO	14	51.85%	<div><div></div></div>	2	0	12
Total Votes Cast	27	100.00%	<div><div></div></div>	4	0	23
Overvotes	0			0	0	0
Undervotes	1			1	0	0
Contest Totals	28			5	0	23

Summary Results Report
General Election
November 5, 2024

OFFICIAL RESULTS














County of Santa Cruz, State of Arizona

Nogales 12 12.1

Statistics	TOTAL	Election Day	Provisional	Early Vote
Registered Voters - Total	743			
Ballots Cast - Total	341	110	1	230
Ballots Cast - Blank	21	7	0	14
Voter Turnout - Total	45.90%			















Presidential Electors

Vote For 1

	TOTAL	VOTE %	Election Day	Provisional	Early Vote
DEM HARRIS/WALZ	235	70.57% 	67	0	168
REP TRUMP/VANCE	96	28.83% 	37	1	58
LBT OLIVER/TER MAAT	0	0.00% 	0	0	0
GRN STEIN/WARE	2	0.60% 	0	0	2
Write-In Totals	0	0.00% 	0	0	0
Write-In: CON SKOUSEN/COMBS	0	0.00% 	0	0	0
Write-In: Invalid Write-In	0	0.00% 	0	0	0
Write-In: IND AYYADURAI/ELLIS	0	0.00% 	0	0	0
Write-In: NON	0	0.00% 	0	0	0
Write-In: PSL DE LA	0	0.00% 	0	0	0
Write-In: IND SHELTON/SERRA	0	0.00% 	0	0	0
Not Assigned	0	0.00% 	0	0	0
Total Votes Cast	333	100.00% 	104	1	228
Overvotes	7		5	0	2
Undervotes	1		1	0	0
Contest Totals	341		110	1	230

U.S. Senator

Vote For 1

	TOTAL	VOTE %	Election Day	Provisional	Early Vote
DEM GALLEGOS, RUBEN	246	73.87% 	81	0	165
REP LAKE, KARI	76	22.82% 	23	1	52
GRN QUINTANA, EDUARDO	11	3.30% 	3	0	8
Write-In Totals	0	0.00% 	0	0	0
Write-In: Invalid Write-In	0	0.00% 	0	0	0
Write-In: REP PROSSER, JANNIE "JANNIE"	0	0.00% 	0	0	0
Write-In: LBT WILLIAMS, SARAH	0	0.00% 	0	0	0
Write-In: IND BECKETT,	0	0.00% 	0	0	0
Write-In: IND SANDERS,	0	0.00% 	0	0	0
Write-In: NON BOZIC, DAVID	0	0.00% 	0	0	0
Write-In: NON PETTY, SHAWN	0	0.00% 	0	0	0
Write-In: UAT RODRIGUEZ,	0	0.00% 	0	0	0
Not Assigned	0	0.00% 	0	0	0
Total Votes Cast	333	100.00% 	107	1	225
Overvotes	0		0	0	0
Undervotes	8		3	0	5
Contest Totals	341		110	1	230

Nogales 12 12.1

U.S. Representative in Congress Dist. 7

Vote For 1

	TOTAL	VOTE %	Election Day	Provisional	Early Vote
DEM GRIJALVA, RAÚL M.	249	76.62%	82	0	167
REP BUTIEREZ SR., DANIEL	76	23.38%	24	1	51
Write-In Totals	0	0.00%	0	0	0
Write-In: Invalid Write-In	0	0.00%	0	0	0
Not Assigned	0	0.00%	0	0	0
Total Votes Cast	325	100.00%	106	1	218
Overvotes	0		0	0	0
Undervotes	16		4	0	12
Contest Totals	341		110	1	230

State Senator Dist. 21

Vote For 1

	TOTAL	VOTE %	Election Day	Provisional	Early Vote
DEM GABALDÓN, ROSANNA	277	98.93%	94	1	182
Write-In Totals	3	1.07%	1	0	2
Write-In: Invalid Write-In	3	1.07%	1	0	2
Not Assigned	0	0.00%	0	0	0
Total Votes Cast	280	100.00%	95	1	184
Overvotes	0		0	0	0
Undervotes	61		15	0	46
Contest Totals	341		110	1	230

State Representative Dist. 21

Vote For 2

	TOTAL	VOTE %	Election Day	Provisional	Early Vote
DEM HERNANDEZ, CONSUELO	239	48.98%	77	0	162
DEM STAHL HAMILTON, STEPHANIE	168	34.43%	43	0	125
REP KIBBEY, CHRISTOPHER	78	15.98%	27	1	50
Write-In Totals	3	0.61%	1	0	2
Write-In: Invalid Write-In 1	3	0.61%	1	0	2
Write-In: Invalid Write-In 2	0	0.00%	0	0	0
Not Assigned	0	0.00%	0	0	0
Total Votes Cast	488	100.00%	148	1	339
Overvotes	0		0	0	0
Undervotes	194		72	1	121
Contest Totals	682		220	2	460

Summary Results Report
General Election
November 5, 2024

OFFICIAL RESULTS

County of Santa Cruz, State of Arizona

Nogales 12 12.1

Corporation Commissioner

Vote For 3

	TOTAL	VOTE %	Election Day	Provisional	Early Vote
DEM AGUILAR, YLENIA	212	28.01%	68	0	144
DEM HILL, JONATHON	171	22.59%	42	0	129
DEM POLACHECK, JOSHUA	159	21.00%	41	0	118
REP LOPEZ, RENE	79	10.44%	28	1	50
REP MARQUEZ PETERSON, LEA	61	8.06%	16	0	45
REP WALDEN, RACHEL	54	7.13%	15	0	39
GRN CEASE, MIKE	8	1.06%	0	0	8
GRN LUXENBERG, NINA	11	1.45%	1	0	10
Write-In Totals	2	0.26%	2	0	0
Write-In: Invalid Write-In 1	1	0.13%	1	0	0
Write-In: Invalid Write-In 2	1	0.13%	1	0	0
Write-In: Invalid Write-In 3	0	0.00%	0	0	0
Write-In: DEM BERTONE, FRANK	0	0.00%	0	0	0
Not Assigned	0	0.00%	0	0	0
Total Votes Cast	757	100.00%	213	1	543
Overvotes	0		0	0	0
Undervotes	266		117	2	147
Contest Totals	1,023		330	3	690

Board of Supervisors Dist. 1

Vote For 1

	TOTAL	VOTE %	Election Day	Provisional	Early Vote
DEM DAVIS, LUIS CARLOS	217	65.76%	64	0	153
REP MELENDEZ, MIKE	55	16.67%	20	0	35
IND PARRA JR., LUIS "LOUIE"	57	17.27%	22	0	35
Write-In Totals	1	0.30%	1	0	0
Write-In: Invalid Write-In	1	0.30%	1	0	0
Not Assigned	0	0.00%	0	0	0
Total Votes Cast	330	100.00%	107	0	223
Overvotes	2		1	1	0
Undervotes	9		2	0	7
Contest Totals	341		110	1	230

County Assessor

Vote For 1

	TOTAL	VOTE %	Election Day	Provisional	Early Vote
DEM RAMOS, PABLO A.	284	98.27%	86	1	197
Write-In Totals	5	1.73%	4	0	1
Write-In: Invalid Write-In	5	1.73%	4	0	1
Not Assigned	0	0.00%	0	0	0
Total Votes Cast	289	100.00%	90	1	198
Overvotes	0		0	0	0
Undervotes	52		20	0	32
Contest Totals	341		110	1	230

Summary Results Report
General Election
November 5, 2024

OFFICIAL RESULTS

County of Santa Cruz, State of Arizona

Nogales 12 12.1

County Attorney

Vote For 1

	TOTAL	VOTE %	Election Day	Provisional	Early Vote
DEM SILVA, GEORGE	278	97.89%	87	1	190
Write-In Totals	6	2.11%	5	0	1
Write-In: Invalid Write-In	6	2.11%	5	0	1
Not Assigned	0	0.00%	0	0	0
Total Votes Cast	284	100.00%	92	1	191
Overvotes	0		0	0	0
Undervotes	57		18	0	39
Contest Totals	341		110	1	230

County Recorder

Vote For 1

	TOTAL	VOTE %	Election Day	Provisional	Early Vote
DEM MORENO, ANA "ANITA"	293	99.32%	92	1	200
Write-In Totals	2	0.68%	2	0	0
Write-In: Invalid Write-In	2	0.68%	2	0	0
Not Assigned	0	0.00%	0	0	0
Total Votes Cast	295	100.00%	94	1	200
Overvotes	0		0	0	0
Undervotes	46		16	0	30
Contest Totals	341		110	1	230

County School Superintendent

Vote For 1

	TOTAL	VOTE %	Election Day	Provisional	Early Vote
DEM VELÁSQUEZ, ALFREDO I.	285	97.94%	91	1	193
Write-In Totals	6	2.06%	2	0	4
Write-In: Invalid Write-In	6	2.06%	2	0	4
Not Assigned	0	0.00%	0	0	0
Total Votes Cast	291	100.00%	93	1	197
Overvotes	0		0	0	0
Undervotes	50		17	0	33
Contest Totals	341		110	1	230

County Sheriff

Vote For 1

	TOTAL	VOTE %	Election Day	Provisional	Early Vote
DEM HATHAWAY, DAVID	249	77.57%	80	1	168
IND ARNOLD, TRAVIS	70	21.81%	21	0	49
Write-In Totals	2	0.62%	0	0	2
Write-In: Invalid Write-In	2	0.62%	0	0	2
Not Assigned	0	0.00%	0	0	0
Total Votes Cast	321	100.00%	101	1	219
Overvotes	1		0	0	1
Undervotes	19		9	0	10
Contest Totals	341		110	1	230

Nogales 12 12.1

County Treasurer

Vote For 1

	TOTAL	VOTE %	Election Day	Provisional	Early Vote
DEM PAZ, ALEJANDRO	286	94.08%	91	1	194
Write-In Totals	18	5.92%	7	0	11
Write-In: IND ROMERO, CAROLA	13	4.28%	5	0	8
Write-In: Invalid Write-In	5	1.64%	2	0	3
Not Assigned	0	0.00%	0	0	0
Total Votes Cast	304	100.00%	98	1	205
Overvotes	0		0	0	0
Undervotes	37		12	0	25
Contest Totals	341		110	1	230

Justice of the Peace

Vote For 1

	TOTAL	VOTE %	Election Day	Provisional	Early Vote
DEM OLAIZ, ADRIANA	241	75.08%	86	1	154
IND SEDGWICK, RACHAEL	76	23.68%	15	0	61
Write-In Totals	4	1.25%	1	0	3
Write-In: Invalid Write-In	4	1.25%	1	0	3
Not Assigned	0	0.00%	0	0	0
Total Votes Cast	321	100.00%	102	1	218
Overvotes	0		0	0	0
Undervotes	20		8	0	12
Contest Totals	341		110	1	230

Retain Justice Bolick

Vote For 1

	TOTAL	VOTE %	Election Day	Provisional	Early Vote
YES	177	59.60%	61	0	116
NO	120	40.40%	36	1	83
Total Votes Cast	297	100.00%	97	1	199
Overvotes	0		0	0	0
Undervotes	44		13	0	31
Contest Totals	341		110	1	230

Retain Justice King

Vote For 1

	TOTAL	VOTE %	Election Day	Provisional	Early Vote
YES	178	61.59%	63	0	115
NO	111	38.41%	34	1	76
Total Votes Cast	289	100.00%	97	1	191
Overvotes	0		0	0	0
Undervotes	52		13	0	39
Contest Totals	341		110	1	230

Nogales 12 12.1

Judge of the Superior Court Div. 2

Vote For 1

	TOTAL	VOTE %	Election Day	Provisional	Early Vote
ORTEGA, LILIANA	266	98.16% <div><div></div></div>	88	1	177
Write-In Totals	5	1.84% <div><div></div></div>	4	0	1
Write-In: Invalid Write-In	5	1.84% <div><div></div></div>	4	0	1
Not Assigned	0	0.00% <div><div></div></div>	0	0	0
Total Votes Cast	271	100.00% <div><div></div></div>	92	1	178
Overvotes	0		0	0	0
Undervotes	70		18	0	52
Contest Totals	341		110	1	230

NUSD#1 Board Member

Vote For 3

	TOTAL	VOTE %	Election Day	Provisional	Early Vote
DOYLE, JOHN	92	12.35% <div><div></div></div>	23	0	69
HOLMAN, DIANNA	106	14.23% <div><div></div></div>	30	0	76
LÓPEZ, CÉSAR	156	20.94% <div><div></div></div>	55	0	101
LUCERO, GREG	106	14.23% <div><div></div></div>	19	0	87
QUINTERO, MAYRA	154	20.67% <div><div></div></div>	47	0	107
RUIZ, MANUEL "MANNY"	127	17.05% <div><div></div></div>	39	1	87
Write-In Totals	4	0.54% <div><div></div></div>	3	0	1
Write-In: Invalid Write-In 1	3	0.40% <div><div></div></div>	2	0	1
Write-In: Invalid Write-In 2	1	0.13% <div><div></div></div>	1	0	0
Write-In: Invalid Write-In 3	0	0.00% <div><div></div></div>	0	0	0
Not Assigned	0	0.00% <div><div></div></div>	0	0	0
Total Votes Cast	745	100.00% <div><div></div></div>	216	1	528
Overvotes	3		3	0	0
Undervotes	275		111	2	162
Contest Totals	1,023		330	3	690

Proposition 133




Vote For 1

	TOTAL	VOTE %	Election Day	Provisional	Early Vote
YES	130	42.35% <div><div></div></div>	46	0	84
NO	177	57.65% <div><div></div></div>	53	1	123
Total Votes Cast	307	100.00% <div><div></div></div>	99	1	207
Overvotes	1		0	0	1
Undervotes	33		11	0	22
Contest Totals	341		110	1	230

Nogales 12 12.1




Proposition 134

Vote For 1

	TOTAL	VOTE %	Election Day	Provisional	Early Vote
YES	128	42.52% 	45	1	82
NO	173	57.48% 	49	0	124
Total Votes Cast	301	100.00% 	94	1	206
Overvotes	1		1	0	0
Undervotes	39		15	0	24
Contest Totals	341		110	1	230




Proposition 135

Vote For 1

	TOTAL	VOTE %	Election Day	Provisional	Early Vote
YES	139	46.49% 	48	1	90
NO	160	53.51% 	46	0	114
Total Votes Cast	299	100.00% 	94	1	204
Overvotes	0		0	0	0
Undervotes	42		16	0	26
Contest Totals	341		110	1	230




Proposition 136

Vote For 1

	TOTAL	VOTE %	Election Day	Provisional	Early Vote
YES	126	41.45% 	50	1	75
NO	178	58.55% 	48	0	130
Total Votes Cast	304	100.00% 	98	1	205
Overvotes	0		0	0	0
Undervotes	37		12	0	25
Contest Totals	341		110	1	230

Proposition 137




Vote For 1

	TOTAL	VOTE %	Election Day	Provisional	Early Vote
YES	99	32.89% 	34	1	64
NO	202	67.11% 	61	0	141
Total Votes Cast	301	100.00% 	95	1	205
Overvotes	0		0	0	0
Undervotes	40		15	0	25
Contest Totals	341		110	1	230

Nogales 12 12.1




Proposition 138

Vote For 1

	TOTAL	VOTE %	Election Day	Provisional	Early Vote
YES	61	19.87% 	28	0	33
NO	246	80.13% 	70	1	175
Total Votes Cast	307	100.00% 	98	1	208
Overvotes	0		0	0	0
Undervotes	34		12	0	22
Contest Totals	341		110	1	230




Proposition 139

Vote For 1

	TOTAL	VOTE %	Election Day	Provisional	Early Vote
YES	204	65.81% 	59	1	144
NO	106	34.19% 	40	0	66
Total Votes Cast	310	100.00% 	99	1	210
Overvotes	0		0	0	0
Undervotes	31		11	0	20
Contest Totals	341		110	1	230




Proposition 140

Vote For 1

	TOTAL	VOTE %	Election Day	Provisional	Early Vote
YES	137	45.21% 	50	1	86
NO	166	54.79% 	47	0	119
Total Votes Cast	303	100.00% 	97	1	205
Overvotes	0		0	0	0
Undervotes	38		13	0	25
Contest Totals	341		110	1	230

Proposition 311




Vote For 1

	TOTAL	VOTE %	Election Day	Provisional	Early Vote
YES	205	65.92% 	74	1	130
NO	106	34.08% 	28	0	78
Total Votes Cast	311	100.00% 	102	1	208
Overvotes	0		0	0	0
Undervotes	29		8	0	21
Contest Totals	340		110	1	229

Nogales 12 12.1




Proposition 312

Vote For 1

	TOTAL	VOTE %	Election Day	Provisional	Early Vote
YES	164	54.13% 	59	1	104
NO	139	45.87% 	40	0	99
Total Votes Cast	303	100.00% 	99	1	203
Overvotes	0		0	0	0
Undervotes	37		11	0	26
Contest Totals	340		110	1	229




Proposition 313

Vote For 1

	TOTAL	VOTE %	Election Day	Provisional	Early Vote
YES	192	61.94% 	70	1	121
NO	118	38.06% 	31	0	87
Total Votes Cast	310	100.00% 	101	1	208
Overvotes	1		0	0	1
Undervotes	29		9	0	20
Contest Totals	340		110	1	229




Proposition 314

Vote For 1

	TOTAL	VOTE %	Election Day	Provisional	Early Vote
YES	153	49.35% 	55	0	98
NO	157	50.65% 	47	1	109
Total Votes Cast	310	100.00% 	102	1	207
Overvotes	0		0	0	0
Undervotes	30		8	0	22
Contest Totals	340		110	1	229

Proposition 315

Vote For 1

	TOTAL	VOTE %	Election Day	Provisional	Early Vote
YES	120	39.22% 	48	0	72
NO	186	60.78% 	52	1	133
Total Votes Cast	306	100.00% 	100	1	205
Overvotes	0		0	0	0
Undervotes	34		10	0	24
Contest Totals	340		110	1	229

Santa Cruz 13 13.1

Statistics

	TOTAL	Election Day	Provisional	Early Vote
Registered Voters - Total	14			
Ballots Cast - Total	13	3	0	10
Ballots Cast - Blank	0	0	0	0
Voter Turnout - Total	92.86%			

Presidential Electors

Vote For 1

	TOTAL	VOTE %	Election Day	Provisional	Early Vote
DEM HARRIS/WALZ	6	54.55% <div><div></div></div>	1	0	5
REP TRUMP/VANCE	4	36.36% <div><div></div></div>	2	0	2
LBT OLIVER/TER MAAT	0	0.00% <div><div></div></div>	0	0	0
GRN STEIN/WARE	0	0.00% <div><div></div></div>	0	0	0
Write-In Totals	1	9.09% <div><div></div></div>	0	0	1
Write-In: Invalid Write-In	1	9.09% <div><div></div></div>	0	0	1
Write-In: CON SKOUSEN/COMBS	0	0.00% <div><div></div></div>	0	0	0
Write-In: IND AYYADURAI/ELLIS	0	0.00% <div><div></div></div>	0	0	0
Write-In: NON	0	0.00% <div><div></div></div>	0	0	0
Write-In: PSL DE LA	0	0.00% <div><div></div></div>	0	0	0
Write-In: IND SHELTON/SERRA	0	0.00% <div><div></div></div>	0	0	0
Not Assigned	0	0.00% <div><div></div></div>	0	0	0
Total Votes Cast	11	100.00% <div><div></div></div>	3	0	8
Overvotes	1		0	0	1
Undervotes	1		0	0	1
Contest Totals	13		3	0	10

U.S. Senator

Vote For 1

	TOTAL	VOTE %	Election Day	Provisional	Early Vote
DEM GALLEGOS, RUBEN	8	72.73% <div><div></div></div>	2	0	6
REP LAKE, KARI	2	18.18% <div><div></div></div>	1	0	1
GRN QUINTANA, EDUARDO	1	9.09% <div><div></div></div>	0	0	1
Write-In Totals	0	0.00% <div><div></div></div>	0	0	0
Write-In: Invalid Write-In	0	0.00% <div><div></div></div>	0	0	0
Write-In: REP PROSSER, JANNIE "JANNIE"	0	0.00% <div><div></div></div>	0	0	0
Write-In: LBT WILLIAMS, SARAH	0	0.00% <div><div></div></div>	0	0	0
Write-In: IND BECKETT,	0	0.00% <div><div></div></div>	0	0	0
Write-In: IND SANDERS,	0	0.00% <div><div></div></div>	0	0	0
Write-In: NON BOZIC, DAVID	0	0.00% <div><div></div></div>	0	0	0
Write-In: NON PETTY, SHAWN	0	0.00% <div><div></div></div>	0	0	0
Write-In: UAT RODRIGUEZ,	0	0.00% <div><div></div></div>	0	0	0
Not Assigned	0	0.00% <div><div></div></div>	0	0	0
Total Votes Cast	11	100.00% <div><div></div></div>	3	0	8
Overvotes	0		0	0	0
Undervotes	2		0	0	2
Contest Totals	13		3	0	10

Santa Cruz 13 13.1

U.S. Representative in Congress Dist. 7

Vote For 1

	TOTAL	VOTE %	Election Day	Provisional	Early Vote
DEM GRIJALVA, RAÚL M.	9	81.82% <div><div></div></div>	2	0	7
REP BUTIEREZ SR., DANIEL	2	18.18% <div><div></div></div>	1	0	1
Write-In Totals	0	0.00% <div><div></div></div>	0	0	0
Write-In: Invalid Write-In	0	0.00% <div><div></div></div>	0	0	0
Not Assigned	0	0.00% <div><div></div></div>	0	0	0
Total Votes Cast	11	100.00% <div><div></div></div>	3	0	8
Overvotes	0		0	0	0
Undervotes	2		0	0	2
Contest Totals	13		3	0	10

State Senator Dist. 21

Vote For 1

	TOTAL	VOTE %	Election Day	Provisional	Early Vote
DEM GABALDÓN, ROSANNA	9	100.00% <div><div></div></div>	2	0	7
Write-In Totals	0	0.00% <div><div></div></div>	0	0	0
Write-In: Invalid Write-In	0	0.00% <div><div></div></div>	0	0	0
Not Assigned	0	0.00% <div><div></div></div>	0	0	0
Total Votes Cast	9	100.00% <div><div></div></div>	2	0	7
Overvotes	0		0	0	0
Undervotes	4		1	0	3
Contest Totals	13		3	0	10

State Representative Dist. 21

Vote For 2

	TOTAL	VOTE %	Election Day	Provisional	Early Vote
DEM HERNANDEZ, CONSUELO	10	52.63% <div><div></div></div>	2	0	8
DEM STAHL HAMILTON, STEPHANIE	7	36.84% <div><div></div></div>	1	0	6
REP KIBBEY, CHRISTOPHER	2	10.53% <div><div></div></div>	1	0	1
Write-In Totals	0	0.00% <div><div></div></div>	0	0	0
Write-In: Invalid Write-In 1	0	0.00% <div><div></div></div>	0	0	0
Write-In: Invalid Write-In 2	0	0.00% <div><div></div></div>	0	0	0
Not Assigned	0	0.00% <div><div></div></div>	0	0	0
Total Votes Cast	19	100.00% <div><div></div></div>	4	0	15
Overvotes	0		0	0	0
Undervotes	7		2	0	5
Contest Totals	26		6	0	20

Summary Results Report
General Election
November 5, 2024

OFFICIAL RESULTS

County of Santa Cruz, State of Arizona

Santa Cruz 13 13.1

Corporation Commissioner

Vote For 3

	TOTAL	VOTE %	Election Day	Provisional	Early Vote
DEM AGUILAR, YLENIA	7	25.93%	1	0	6
DEM HILL, JONATHON	5	18.52%	1	0	4
DEM POLACHECK, JOSHUA	5	18.52%	1	0	4
REP LOPEZ, RENE	4	14.81%	1	0	3
REP MARQUEZ PETERSON, LEA	1	3.70%	0	0	1
REP WALDEN, RACHEL	3	11.11%	0	0	3
GRN CEASE, MIKE	1	3.70%	0	0	1
GRN LUXENBERG, NINA	1	3.70%	1	0	0
Write-In Totals	0	0.00%	0	0	0
Write-In: Invalid Write-In 3	0	0.00%	0	0	0
Write-In: DEM BERTONE, FRANK	0	0.00%	0	0	0
Write-In: Invalid Write-In 1	0	0.00%	0	0	0
Write-In: Invalid Write-In 2	0	0.00%	0	0	0
Not Assigned	0	0.00%	0	0	0
Total Votes Cast	27	100.00%	5	0	22
Overvotes	0		0	0	0
Undervotes	12		4	0	8
Contest Totals	39		9	0	30

Board of Supervisors Dist. 1

Vote For 1

	TOTAL	VOTE %	Election Day	Provisional	Early Vote
DEM DAVIS, LUIS CARLOS	9	75.00%	2	0	7
REP MELENDEZ, MIKE	0	0.00%	0	0	0
IND PARRA JR., LUIS "LOUIE"	3	25.00%	1	0	2
Write-In Totals	0	0.00%	0	0	0
Write-In: Invalid Write-In	0	0.00%	0	0	0
Not Assigned	0	0.00%	0	0	0
Total Votes Cast	12	100.00%	3	0	9
Overvotes	0		0	0	0
Undervotes	1		0	0	1
Contest Totals	13		3	0	10

County Assessor

Vote For 1

	TOTAL	VOTE %	Election Day	Provisional	Early Vote
DEM RAMOS, PABLO A.	12	100.00%	3	0	9
Write-In Totals	0	0.00%	0	0	0
Write-In: Invalid Write-In	0	0.00%	0	0	0
Not Assigned	0	0.00%	0	0	0
Total Votes Cast	12	100.00%	3	0	9
Overvotes	0		0	0	0
Undervotes	1		0	0	1
Contest Totals	13		3	0	10

Summary Results Report
General Election
November 5, 2024

OFFICIAL RESULTS

County of Santa Cruz, State of Arizona

Santa Cruz 13 13.1

County Attorney

Vote For 1

	TOTAL	VOTE %	Election Day	Provisional	Early Vote
DEM SILVA, GEORGE	12	100.00%	3	0	9
Write-In Totals	0	0.00%	0	0	0
Write-In: Invalid Write-In	0	0.00%	0	0	0
Not Assigned	0	0.00%	0	0	0
Total Votes Cast	12	100.00%	3	0	9
Overvotes	0		0	0	0
Undervotes	1		0	0	1
Contest Totals	13		3	0	10

County Recorder

Vote For 1

	TOTAL	VOTE %	Election Day	Provisional	Early Vote
DEM MORENO, ANA "ANITA"	12	100.00%	3	0	9
Write-In Totals	0	0.00%	0	0	0
Write-In: Invalid Write-In	0	0.00%	0	0	0
Not Assigned	0	0.00%	0	0	0
Total Votes Cast	12	100.00%	3	0	9
Overvotes	0		0	0	0
Undervotes	1		0	0	1
Contest Totals	13		3	0	10

County School Superintendent

Vote For 1

	TOTAL	VOTE %	Election Day	Provisional	Early Vote
DEM VELÁSQUEZ, ALFREDO I.	12	100.00%	3	0	9
Write-In Totals	0	0.00%	0	0	0
Write-In: Invalid Write-In	0	0.00%	0	0	0
Not Assigned	0	0.00%	0	0	0
Total Votes Cast	12	100.00%	3	0	9
Overvotes	0		0	0	0
Undervotes	1		0	0	1
Contest Totals	13		3	0	10

County Sheriff







Vote For 1

	TOTAL	VOTE %	Election Day	Provisional	Early Vote
DEM HATHAWAY, DAVID	10	76.92%	3	0	7
IND ARNOLD, TRAVIS	3	23.08%	0	0	3
Write-In Totals	0	0.00%	0	0	0
Write-In: Invalid Write-In	0	0.00%	0	0	0
Not Assigned	0	0.00%	0	0	0
Total Votes Cast	13	100.00%	3	0	10
Overvotes	0		0	0	0
Undervotes	0		0	0	0
Contest Totals	13		3	0	10

Santa Cruz 13 13.1







County Treasurer

Vote For 1

	TOTAL	VOTE %	Election Day	Provisional	Early Vote
DEM PAZ, ALEJANDRO	11	91.67% 	3	0	8
Write-In Totals	1	8.33% 	0	0	1
Write-In: IND ROMERO, CAROLA	1	8.33% 	0	0	1
Write-In: Invalid Write-In	0	0.00% 	0	0	0
Not Assigned	0	0.00% 	0	0	0
Total Votes Cast	12	100.00% 	3	0	9
Overvotes	0		0	0	0
Undervotes	1		0	0	1
Contest Totals	13		3	0	10




Justice of the Peace

Vote For 1

	TOTAL	VOTE %	Election Day	Provisional	Early Vote
DEM OLAIZ, ADRIANA	4	30.77% 	1	0	3
IND SEDGWICK, RACHAEL	9	69.23% 	2	0	7
Write-In Totals	0	0.00% 	0	0	0
Write-In: Invalid Write-In	0	0.00% 	0	0	0
Not Assigned	0	0.00% 	0	0	0
Total Votes Cast	13	100.00% 	3	0	10
Overvotes	0		0	0	0
Undervotes	0		0	0	0
Contest Totals	13		3	0	10




Retain Justice Bolick

Vote For 1

	TOTAL	VOTE %	Election Day	Provisional	Early Vote
YES	6	50.00% 	2	0	4
NO	6	50.00% 	0	0	6
Total Votes Cast	12	100.00% 	2	0	10
Overvotes	0		0	0	0
Undervotes	1		1	0	0
Contest Totals	13		3	0	10

Retain Justice King

Vote For 1

	TOTAL	VOTE %	Election Day	Provisional	Early Vote
YES	6	50.00% 	2	0	4
NO	6	50.00% 	0	0	6
Total Votes Cast	12	100.00% 	2	0	10
Overvotes	0		0	0	0
Undervotes	1		1	0	0
Contest Totals	13		3	0	10

Santa Cruz 13 13.1

Judge of the Superior Court Div. 2

Vote For 1

	TOTAL	VOTE %	Election Day	Provisional	Early Vote
ORTEGA, LILIANA	11	100.00%	2	0	9
Write-In Totals	0	0.00%	0	0	0
Write-In: Invalid Write-In	0	0.00%	0	0	0
Not Assigned	0	0.00%	0	0	0
Total Votes Cast	11	100.00%	2	0	9
Overvotes	0		0	0	0
Undervotes	2		1	0	1
Contest Totals	13		3	0	10

NUSD#1 Board Member

Vote For 3

	TOTAL	VOTE %	Election Day	Provisional	Early Vote
DOYLE, JOHN	4	16.00%	2	0	2
HOLMAN, DIANNA	1	4.00%	1	0	0
LÓPEZ, CÉSAR	4	16.00%	0	0	4
LUCERO, GREG	9	36.00%	0	0	9
QUINTERO, MAYRA	3	12.00%	1	0	2
RUIZ, MANUEL "MANNY"	4	16.00%	1	0	3
Write-In Totals	0	0.00%	0	0	0
Write-In: Invalid Write-In 1	0	0.00%	0	0	0
Write-In: Invalid Write-In 2	0	0.00%	0	0	0
Write-In: Invalid Write-In 3	0	0.00%	0	0	0
Not Assigned	0	0.00%	0	0	0
Total Votes Cast	25	100.00%	5	0	20
Overvotes	0		0	0	0
Undervotes	14		4	0	10
Contest Totals	39		9	0	30

Proposition 133




Vote For 1

	TOTAL	VOTE %	Election Day	Provisional	Early Vote
YES	7	58.33%	1	0	6
NO	5	41.67%	1	0	4
Total Votes Cast	12	100.00%	2	0	10
Overvotes	0		0	0	0
Undervotes	1		1	0	0
Contest Totals	13		3	0	10

Santa Cruz 13 13.1




Proposition 134

Vote For 1

	TOTAL	VOTE %	Election Day	Provisional	Early Vote
YES	8	66.67% 	1	0	7
NO	4	33.33% 	1	0	3
Total Votes Cast	12	100.00% 	2	0	10
Overvotes	0		0	0	0
Undervotes	1		1	0	0
Contest Totals	13		3	0	10




Proposition 135

Vote For 1

	TOTAL	VOTE %	Election Day	Provisional	Early Vote
YES	6	50.00% 	1	0	5
NO	6	50.00% 	1	0	5
Total Votes Cast	12	100.00% 	2	0	10
Overvotes	0		0	0	0
Undervotes	1		1	0	0
Contest Totals	13		3	0	10




Proposition 136

Vote For 1

	TOTAL	VOTE %	Election Day	Provisional	Early Vote
YES	7	58.33% 	1	0	6
NO	5	41.67% 	1	0	4
Total Votes Cast	12	100.00% 	2	0	10
Overvotes	0		0	0	0
Undervotes	1		1	0	0
Contest Totals	13		3	0	10

Proposition 137




Vote For 1

	TOTAL	VOTE %	Election Day	Provisional	Early Vote
YES	6	50.00% 	1	0	5
NO	6	50.00% 	1	0	5
Total Votes Cast	12	100.00% 	2	0	10
Overvotes	0		0	0	0
Undervotes	1		1	0	0
Contest Totals	13		3	0	10

Santa Cruz 13 13.1




Proposition 138

Vote For 1

	TOTAL	VOTE %	Election Day	Provisional	Early Vote
YES	4	33.33% 	1	0	3
NO	8	66.67% 	1	0	7
Total Votes Cast	12	100.00% 	2	0	10
Overvotes	0		0	0	0
Undervotes	1		1	0	0
Contest Totals	13		3	0	10




Proposition 139

Vote For 1

	TOTAL	VOTE %	Election Day	Provisional	Early Vote
YES	9	81.82% 	1	0	8
NO	2	18.18% 	1	0	1
Total Votes Cast	11	100.00% 	2	0	9
Overvotes	0		0	0	0
Undervotes	2		1	0	1
Contest Totals	13		3	0	10




Proposition 140

Vote For 1

	TOTAL	VOTE %	Election Day	Provisional	Early Vote
YES	8	72.73% 	1	0	7
NO	3	27.27% 	1	0	2
Total Votes Cast	11	100.00% 	2	0	9
Overvotes	0		0	0	0
Undervotes	2		1	0	1
Contest Totals	13		3	0	10

Proposition 311




Vote For 1

	TOTAL	VOTE %	Election Day	Provisional	Early Vote
YES	10	76.92% 	3	0	7
NO	3	23.08% 	0	0	3
Total Votes Cast	13	100.00% 	3	0	10
Overvotes	0		0	0	0
Undervotes	0		0	0	0
Contest Totals	13		3	0	10

Santa Cruz 13 13.1




Proposition 312

Vote For 1

	TOTAL	VOTE %	Election Day	Provisional	Early Vote
YES	10	76.92% 	3	0	7
NO	3	23.08% 	0	0	3
Total Votes Cast	13	100.00% 	3	0	10
Overvotes	0		0	0	0
Undervotes	0		0	0	0
Contest Totals	13		3	0	10




Proposition 313

Vote For 1

	TOTAL	VOTE %	Election Day	Provisional	Early Vote
YES	11	91.67% 	2	0	9
NO	1	8.33% 	1	0	0
Total Votes Cast	12	100.00% 	3	0	9
Overvotes	0		0	0	0
Undervotes	1		0	0	1
Contest Totals	13		3	0	10




Proposition 314

Vote For 1

	TOTAL	VOTE %	Election Day	Provisional	Early Vote
YES	11	84.62% 	3	0	8
NO	2	15.38% 	0	0	2
Total Votes Cast	13	100.00% 	3	0	10
Overvotes	0		0	0	0
Undervotes	0		0	0	0
Contest Totals	13		3	0	10

Proposition 315

Vote For 1

	TOTAL	VOTE %	Election Day	Provisional	Early Vote
YES	9	69.23% 	2	0	7
NO	4	30.77% 	1	0	3
Total Votes Cast	13	100.00% 	3	0	10
Overvotes	0		0	0	0
Undervotes	0		0	0	0
Contest Totals	13		3	0	10

Santa Cruz 13 13.2/13.3/13.4

Statistics

	TOTAL	Election Day	Provisional	Early Vote
Registered Voters - Total	449			
Ballots Cast - Total	294	101	2	191
Ballots Cast - Blank	20	15	1	4
Voter Turnout - Total	65.48%			

Presidential Electors

Vote For 1

	TOTAL	VOTE %	Election Day	Provisional	Early Vote
DEM HARRIS/WALZ	151	52.25%	36	0	115
REP TRUMP/VANCE	134	46.37%	61	2	71
LBT OLIVER/TER MAAT	1	0.35%	1	0	0
GRN STEIN/WARE	3	1.04%	0	0	3
Write-In Totals	0	0.00%	0	0	0
Write-In: CON SKOUSEN/COMBS	0	0.00%	0	0	0
Write-In: Invalid Write-In	0	0.00%	0	0	0
Write-In: IND AYYADURAI/ELLIS	0	0.00%	0	0	0
Write-In: NON	0	0.00%	0	0	0
Write-In: PSL DE LA	0	0.00%	0	0	0
Write-In: IND SHELTON/SERRA	0	0.00%	0	0	0
Not Assigned	0	0.00%	0	0	0
Total Votes Cast	289	100.00%	98	2	189
Overvotes	2		1	0	1
Undervotes	3		2	0	1
Contest Totals	294		101	2	191

U.S. Senator

Vote For 1

	TOTAL	VOTE %	Election Day	Provisional	Early Vote
DEM GALLEGOS, RUBEN	159	56.18%	37	0	122
REP LAKE, KARI	111	39.22%	57	1	53
GRN QUINTANA, EDUARDO	13	4.59%	3	0	10
Write-In Totals	0	0.00%	0	0	0
Write-In: Invalid Write-In	0	0.00%	0	0	0
Write-In: REP PROSSER, JANNIE "JANNIE"	0	0.00%	0	0	0
Write-In: LBT WILLIAMS, SARAH	0	0.00%	0	0	0
Write-In: IND BECKETT,	0	0.00%	0	0	0
Write-In: IND SANDERS,	0	0.00%	0	0	0
Write-In: NON BOZIC, DAVID	0	0.00%	0	0	0
Write-In: NON PETTY, SHAWN	0	0.00%	0	0	0
Write-In: UAT RODRIGUEZ,	0	0.00%	0	0	0
Not Assigned	0	0.00%	0	0	0
Total Votes Cast	283	100.00%	97	1	185
Overvotes	0		0	0	0
Undervotes	11		4	1	6
Contest Totals	294		101	2	191

Santa Cruz 13 13.2/13.3/13.4

U.S. Representative in Congress Dist. 7

Vote For 1

	TOTAL	VOTE %	Election Day	Provisional	Early Vote
DEM GRIJALVA, RAÚL M.	157	56.88%	41	0	116
REP BUTIEREZ SR., DANIEL	118	42.75%	52	1	65
Write-In Totals	1	0.36%	1	0	0
Write-In: Invalid Write-In	1	0.36%	1	0	0
Not Assigned	0	0.00%	0	0	0
Total Votes Cast	276	100.00%	94	1	181
Overvotes	0		0	0	0
Undervotes	18		7	1	10
Contest Totals	294		101	2	191

State Senator Dist. 21

Vote For 1

	TOTAL	VOTE %	Election Day	Provisional	Early Vote
DEM GABALDÓN, ROSANNA	192	95.05%	61	0	131
Write-In Totals	10	4.95%	5	0	5
Write-In: Invalid Write-In	10	4.95%	5	0	5
Not Assigned	0	0.00%	0	0	0
Total Votes Cast	202	100.00%	66	0	136
Overvotes	0		0	0	0
Undervotes	92		35	2	55
Contest Totals	294		101	2	191

State Representative Dist. 21

Vote For 2

	TOTAL	VOTE %	Election Day	Provisional	Early Vote
DEM HERNANDEZ, CONSUELO	136	35.88%	34	0	102
DEM STAHL HAMILTON, STEPHANIE	127	33.51%	27	0	100
REP KIBBEY, CHRISTOPHER	116	30.61%	52	2	62
Write-In Totals	0	0.00%	0	0	0
Write-In: Invalid Write-In 1	0	0.00%	0	0	0
Write-In: Invalid Write-In 2	0	0.00%	0	0	0
Not Assigned	0	0.00%	0	0	0
Total Votes Cast	379	100.00%	113	2	264
Overvotes	0		0	0	0
Undervotes	209		89	2	118
Contest Totals	588		202	4	382

Santa Cruz 13 13.2/13.3/13.4

Corporation Commissioner

Vote For 3

	TOTAL	VOTE %	Election Day	Provisional	Early Vote
DEM AGUILAR, YLENIA	132	21.53%	29	0	103
DEM HILL, JONATHON	98	15.99%	14	0	84
DEM POLACHECK, JOSHUA	90	14.68%	15	0	75
REP LOPEZ, RENE	104	16.97%	49	2	53
REP MARQUEZ PETERSON, LEA	81	13.21%	34	1	46
REP WALDEN, RACHEL	76	12.40%	26	1	49
GRN CEASE, MIKE	17	2.77%	6	0	11
GRN LUXENBERG, NINA	14	2.28%	0	0	14
Write-In Totals	1	0.16%	1	0	0
Write-In: Invalid Write-In 1	1	0.16%	1	0	0
Write-In: Invalid Write-In 3	0	0.00%	0	0	0
Write-In: DEM BERTONE, FRANK	0	0.00%	0	0	0
Write-In: Invalid Write-In 2	0	0.00%	0	0	0
Not Assigned	0	0.00%	0	0	0
Total Votes Cast	613	100.00%	174	4	435
Overvotes	0		0	0	0
Undervotes	269		129	2	138
Contest Totals	882		303	6	573

Board of Supervisors Dist. 1

Vote For 1

	TOTAL	VOTE %	Election Day	Provisional	Early Vote
DEM DAVIS, LUIS CARLOS	136	48.75%	35	0	101
REP MELENDEZ, MIKE	85	30.47%	40	2	43
IND PARRA JR., LUIS "LOUIE"	57	20.43%	21	0	36
Write-In Totals	1	0.36%	1	0	0
Write-In: Invalid Write-In	1	0.36%	1	0	0
Not Assigned	0	0.00%	0	0	0
Total Votes Cast	279	100.00%	97	2	180
Overvotes	2		0	0	2
Undervotes	13		4	0	9
Contest Totals	294		101	2	191

County Assessor

Vote For 1

	TOTAL	VOTE %	Election Day	Provisional	Early Vote
DEM RAMOS, PABLO A.	222	97.80%	72	0	150
Write-In Totals	5	2.20%	3	0	2
Write-In: Invalid Write-In	5	2.20%	3	0	2
Not Assigned	0	0.00%	0	0	0
Total Votes Cast	227	100.00%	75	0	152
Overvotes	0		0	0	0
Undervotes	67		26	2	39
Contest Totals	294		101	2	191

Santa Cruz 13 13.2/13.3/13.4

County Attorney

Vote For 1

	TOTAL	VOTE %	Election Day	Provisional	Early Vote
DEM SILVA, GEORGE	219	97.77%	73	0	146
Write-In Totals	5	2.23%	3	0	2
Write-In: Invalid Write-In	5	2.23%	3	0	2
Not Assigned	0	0.00%	0	0	0
Total Votes Cast	224	100.00%	76	0	148
Overvotes	0		0	0	0
Undervotes	70		25	2	43
Contest Totals	294		101	2	191

County Recorder

Vote For 1

	TOTAL	VOTE %	Election Day	Provisional	Early Vote
DEM MORENO, ANA "ANITA"	231	97.88%	76	0	155
Write-In Totals	5	2.12%	3	0	2
Write-In: Invalid Write-In	5	2.12%	3	0	2
Not Assigned	0	0.00%	0	0	0
Total Votes Cast	236	100.00%	79	0	157
Overvotes	0		0	0	0
Undervotes	58		22	2	34
Contest Totals	294		101	2	191

County School Superintendent

Vote For 1

	TOTAL	VOTE %	Election Day	Provisional	Early Vote
DEM VELÁSQUEZ, ALFREDO I.	223	97.38%	75	0	148
Write-In Totals	6	2.62%	3	0	3
Write-In: Invalid Write-In	6	2.62%	3	0	3
Not Assigned	0	0.00%	0	0	0
Total Votes Cast	229	100.00%	78	0	151
Overvotes	0		0	0	0
Undervotes	65		23	2	40
Contest Totals	294		101	2	191

County Sheriff

Vote For 1

	TOTAL	VOTE %	Election Day	Provisional	Early Vote
DEM HATHAWAY, DAVID	175	62.72%	54	0	121
IND ARNOLD, TRAVIS	102	36.56%	38	2	62
Write-In Totals	2	0.72%	2	0	0
Write-In: Invalid Write-In	2	0.72%	2	0	0
Not Assigned	0	0.00%	0	0	0
Total Votes Cast	279	100.00%	94	2	183
Overvotes	0		0	0	0
Undervotes	15		7	0	8
Contest Totals	294		101	2	191

Santa Cruz 13 13.2/13.3/13.4

County Treasurer

Vote For 1

	TOTAL	VOTE %	Election Day	Provisional	Early Vote
DEM PAZ, ALEJANDRO	210	89.36% <div><div></div></div>	68	1	141
Write-In Totals	25	10.64% <div><div></div></div>	11	0	14
Write-In: IND ROMERO, CAROLA	23	9.79% <div><div></div></div>	9	0	14
Write-In: Invalid Write-In	2	0.85% <div><div></div></div>	2	0	0
Not Assigned	0	0.00% <div><div></div></div>	0	0	0
Total Votes Cast	235	100.00% <div><div></div></div>	79	1	155
Overvotes	0		0	0	0
Undervotes	59		22	1	36
Contest Totals	294		101	2	191

Justice of the Peace

Vote For 1

	TOTAL	VOTE %	Election Day	Provisional	Early Vote
DEM OLAIZ, ADRIANA	133	49.26% <div><div></div></div>	45	0	88
IND SEDGWICK, RACHAEL	133	49.26% <div><div></div></div>	41	2	90
Write-In Totals	4	1.48% <div><div></div></div>	3	0	1
Write-In: Invalid Write-In	4	1.48% <div><div></div></div>	3	0	1
Not Assigned	0	0.00% <div><div></div></div>	0	0	0
Total Votes Cast	270	100.00% <div><div></div></div>	89	2	179
Overvotes	0		0	0	0
Undervotes	24		12	0	12
Contest Totals	294		101	2	191

Retain Justice Bolick

Vote For 1

	TOTAL	VOTE %	Election Day	Provisional	Early Vote
YES	144	59.26% <div><div></div></div>	44	1	99
NO	99	40.74% <div><div></div></div>	32	1	66
Total Votes Cast	243	100.00% <div><div></div></div>	76	2	165
Overvotes	0		0	0	0
Undervotes	51		25	0	26
Contest Totals	294		101	2	191

Retain Justice King

Vote For 1

	TOTAL	VOTE %	Election Day	Provisional	Early Vote
YES	149	62.08% <div><div></div></div>	51	0	98
NO	91	37.92% <div><div></div></div>	25	1	65
Total Votes Cast	240	100.00% <div><div></div></div>	76	1	163
Overvotes	0		0	0	0
Undervotes	54		25	1	28
Contest Totals	294		101	2	191

Santa Cruz 13 13.2/13.3/13.4

Judge of the Superior Court Div. 2

Vote For 1

	TOTAL	VOTE %	Election Day	Provisional	Early Vote
ORTEGA, LILIANA	211	99.06%	70	2	139
Write-In Totals	2	0.94%	1	0	1
Write-In: Invalid Write-In	2	0.94%	1	0	1
Not Assigned	0	0.00%	0	0	0
Total Votes Cast	213	100.00%	71	2	140
Overvotes	0		0	0	0
Undervotes	81		30	0	51
Contest Totals	294		101	2	191

SCE#28 Board Member

Vote For 3

	TOTAL	VOTE %	Election Day	Provisional	Early Vote
FISH, DANIEL	151	26.82%	42	1	108
GONZALES, DEBBIE	167	29.66%	54	1	112
POTTINGER, CARRIE A.	145	25.75%	42	0	103
WEMLINGER, JOHN	95	16.87%	22	1	72
Write-In Totals	5	0.89%	1	0	4
Write-In: Invalid Write-In 1	3	0.53%	1	0	2
Write-In: Invalid Write-In 2	1	0.18%	0	0	1
Write-In: Invalid Write-In 3	1	0.18%	0	0	1
Not Assigned	0	0.00%	0	0	0
Total Votes Cast	563	100.00%	161	3	399
Overvotes	0		0	0	0
Undervotes	319		142	3	174
Contest Totals	882		303	6	573

Proposition 133

Vote For 1

	TOTAL	VOTE %	Election Day	Provisional	Early Vote
YES	118	46.27%	39	0	79
NO	137	53.73%	40	1	96
Total Votes Cast	255	100.00%	79	1	175
Overvotes	0		0	0	0
Undervotes	39		22	1	16
Contest Totals	294		101	2	191

Proposition 134




Vote For 1

	TOTAL	VOTE %	Election Day	Provisional	Early Vote
YES	105	41.67%	37	0	68
NO	147	58.33%	40	1	106
Total Votes Cast	252	100.00%	77	1	174
Overvotes	0		0	0	0
Undervotes	42		24	1	17
Contest Totals	294		101	2	191

Santa Cruz 13 13.2/13.3/13.4




Proposition 135

Vote For 1

	TOTAL	VOTE %	Election Day	Provisional	Early Vote
YES	104	40.94% 	34	0	70
NO	150	59.06% 	43	1	106
Total Votes Cast	254	100.00% 	77	1	176
Overvotes	0		0	0	0
Undervotes	40		24	1	15
Contest Totals	294		101	2	191




Proposition 136

Vote For 1

	TOTAL	VOTE %	Election Day	Provisional	Early Vote
YES	92	36.65% 	30	0	62
NO	159	63.35% 	46	1	112
Total Votes Cast	251	100.00% 	76	1	174
Overvotes	0		0	0	0
Undervotes	43		25	1	17
Contest Totals	294		101	2	191




Proposition 137

Vote For 1

	TOTAL	VOTE %	Election Day	Provisional	Early Vote
YES	71	27.84% 	24	0	47
NO	184	72.16% 	53	1	130
Total Votes Cast	255	100.00% 	77	1	177
Overvotes	0		0	0	0
Undervotes	39		24	1	14
Contest Totals	294		101	2	191

Proposition 138




Vote For 1

	TOTAL	VOTE %	Election Day	Provisional	Early Vote
YES	57	21.59% 	31	0	26
NO	207	78.41% 	51	1	155
Total Votes Cast	264	100.00% 	82	1	181
Overvotes	0		0	0	0
Undervotes	30		19	1	10
Contest Totals	294		101	2	191

Santa Cruz 13 13.2/13.3/13.4




Proposition 139

Vote For 1

	TOTAL	VOTE %	Election Day	Provisional	Early Vote
YES	181	68.82% 	48	0	133
NO	82	31.18% 	33	1	48
Total Votes Cast	263	100.00% 	81	1	181
Overvotes	0		0	0	0
Undervotes	31		20	1	10
Contest Totals	294		101	2	191




Proposition 140

Vote For 1

	TOTAL	VOTE %	Election Day	Provisional	Early Vote
YES	142	55.25% 	42	0	100
NO	115	44.75% 	35	1	79
Total Votes Cast	257	100.00% 	77	1	179
Overvotes	0		0	0	0
Undervotes	37		24	1	12
Contest Totals	294		101	2	191




Proposition 311

Vote For 1

	TOTAL	VOTE %	Election Day	Provisional	Early Vote
YES	190	70.90% 	60	0	130
NO	78	29.10% 	24	1	53
Total Votes Cast	268	100.00% 	84	1	183
Overvotes	0		0	0	0
Undervotes	24		17	1	6
Contest Totals	292		101	2	189

Proposition 312




Vote For 1

	TOTAL	VOTE %	Election Day	Provisional	Early Vote
YES	152	58.24% 	53	0	99
NO	109	41.76% 	25	1	83
Total Votes Cast	261	100.00% 	78	1	182
Overvotes	0		0	0	0
Undervotes	31		23	1	7
Contest Totals	292		101	2	189

Santa Cruz 13 13.2/13.3/13.4




Proposition 313

Vote For 1

	TOTAL	VOTE %	Election Day	Provisional	Early Vote
YES	170	64.39% 	60	0	110
NO	94	35.61% 	21	1	72
Total Votes Cast	264	100.00% 	81	1	182
Overvotes	0		0	0	0
Undervotes	28		20	1	7
Contest Totals	292		101	2	189




Proposition 314

Vote For 1

	TOTAL	VOTE %	Election Day	Provisional	Early Vote
YES	154	57.89% 	51	0	103
NO	112	42.11% 	32	1	79
Total Votes Cast	266	100.00% 	83	1	182
Overvotes	0		0	0	0
Undervotes	26		18	1	7
Contest Totals	292		101	2	189

Proposition 315

Vote For 1

	TOTAL	VOTE %	Election Day	Provisional	Early Vote
YES	108	42.69% 	37	0	71
NO	145	57.31% 	38	1	106
Total Votes Cast	253	100.00% 	75	1	177
Overvotes	0		0	0	0
Undervotes	39		26	1	12
Contest Totals	292		101	2	189

Patagonia 14 14.1/14.2/14.3/14.4/14.5

Statistics	TOTAL	Election Day	Provisional	Early Vote
Registered Voters - Total	939			
Ballots Cast - Total	749	166	4	579
Ballots Cast - Blank	28	11	0	17
Voter Turnout - Total	79.77%			

Presidential Electors

Vote For 1

	TOTAL	VOTE %	Election Day	Provisional	Early Vote
DEM HARRIS/WALZ	484	65.23%	82	2	400
REP TRUMP/VANCE	248	33.42%	77	2	169
LBT OLIVER/TER MAAT	3	0.40%	2	0	1
GRN STEIN/WARE	5	0.67%	3	0	2
Write-In Totals	2	0.27%	0	0	2
Write-In: Invalid Write-In	1	0.13%	0	0	1
Write-In: PSL DE LA	1	0.13%	0	0	1
Write-In: CON SKOUSEN/COMBS	0	0.00%	0	0	0
Write-In: IND AYYADURAI/ELLIS	0	0.00%	0	0	0
Write-In: NON	0	0.00%	0	0	0
Write-In: IND SHELTON/SERRA	0	0.00%	0	0	0
Not Assigned	0	0.00%	0	0	0
Total Votes Cast	742	100.00%	164	4	574
Overvotes	3		1	0	2
Undervotes	4		1	0	3
Contest Totals	749		166	4	579

U.S. Senator

Vote For 1

	TOTAL	VOTE %	Election Day	Provisional	Early Vote
DEM GALLEGOS, RUBEN	487	66.17%	84	2	401
REP LAKE, KARI	226	30.71%	73	2	151
GRN QUINTANA, EDUARDO	23	3.12%	6	0	17
Write-In Totals	0	0.00%	0	0	0
Write-In: Invalid Write-In	0	0.00%	0	0	0
Write-In: REP PROSSER, JANNIE "JANNIE"	0	0.00%	0	0	0
Write-In: LBT WILLIAMS, SARAH	0	0.00%	0	0	0
Write-In: IND BECKETT,	0	0.00%	0	0	0
Write-In: IND SANDERS,	0	0.00%	0	0	0
Write-In: NON BOZIC, DAVID	0	0.00%	0	0	0
Write-In: NON PETTY, SHAWN	0	0.00%	0	0	0
Write-In: UAT RODRIGUEZ,	0	0.00%	0	0	0
Not Assigned	0	0.00%	0	0	0
Total Votes Cast	736	100.00%	163	4	569
Overvotes	1		1	0	0
Undervotes	12		2	0	10
Contest Totals	749		166	4	579

Patagonia 14 14.1/14.2/14.3/14.4/14.5

U.S. Representative in Congress Dist. 7

Vote For 1

	TOTAL	VOTE %	Election Day	Provisional	Early Vote
DEM GRIJALVA, RAÚL M.	493	68.09%	87	2	404
REP BUTIEREZ SR., DANIEL	230	31.77%	69	2	159
Write-In Totals	1	0.14%	1	0	0
Write-In: Invalid Write-In	1	0.14%	1	0	0
Not Assigned	0	0.00%	0	0	0
Total Votes Cast	724	100.00%	157	4	563
Overvotes	0		0	0	0
Undervotes	25		9	0	16
Contest Totals	749		166	4	579

State Senator Dist. 19

Vote For 1

	TOTAL	VOTE %	Election Day	Provisional	Early Vote
DEM KARP, BOB	477	66.81%	80	2	395
REP GOWAN, DAVID	234	32.77%	76	2	156
Write-In Totals	3	0.42%	0	0	3
Write-In: Invalid Write-In	3	0.42%	0	0	3
Not Assigned	0	0.00%	0	0	0
Total Votes Cast	714	100.00%	156	4	554
Overvotes	0		0	0	0
Undervotes	35		10	0	25
Contest Totals	749		166	4	579

State Representative Dist. 19

Vote For 2

	TOTAL	VOTE %	Election Day	Provisional	Early Vote
DEM FROSTROM JR., GREGG	468	52.35%	75	2	391
REP DIAZ, LUPE	218	24.38%	60	1	157
REP GRIFFIN, GAIL	207	23.15%	56	1	150
Write-In Totals	1	0.11%	0	0	1
Write-In: Invalid Write-In 1	1	0.11%	0	0	1
Write-In: Invalid Write-In 2	0	0.00%	0	0	0
Not Assigned	0	0.00%	0	0	0
Total Votes Cast	894	100.00%	191	4	699
Overvotes	0		0	0	0
Undervotes	604		141	4	459
Contest Totals	1,498		332	8	1,158

Summary Results Report

General Election

November 5, 2024

OFFICIAL RESULTS

County of Santa Cruz, State of Arizona

Patagonia 14 14.1/14.2/14.3/14.4/14.5

Corporation Commissioner

Vote For 3

	TOTAL	VOTE %	Election Day	Provisional	Early Vote
DEM AGUILAR, YLENIA	430	23.08%	62	1	367
DEM HILL, JONATHON	404	21.69%	61	1	342
DEM POLACHECK, JOSHUA	373	20.02%	44	0	329
REP LOPEZ, RENE	210	11.27%	57	1	152
REP MARQUEZ PETERSON, LEA	186	9.98%	46	1	139
REP WALDEN, RACHEL	193	10.36%	52	1	140
GRN CEASE, MIKE	34	1.82%	14	1	19
GRN LUXENBERG, NINA	33	1.77%	9	1	23
Write-In Totals	0	0.00%	0	0	0
Write-In: Invalid Write-In 3	0	0.00%	0	0	0
Write-In: DEM BERTONE, FRANK	0	0.00%	0	0	0
Write-In: Invalid Write-In 1	0	0.00%	0	0	0
Write-In: Invalid Write-In 2	0	0.00%	0	0	0
Not Assigned	0	0.00%	0	0	0
Total Votes Cast	1,863	100.00%	345	7	1,511
Overvotes	0		0	0	0
Undervotes	384		153	5	226
Contest Totals	2,247		498	12	1,737

Board of Supervisors Dist. 3

Vote For 1

	TOTAL	VOTE %	Election Day	Provisional	Early Vote
DEM FANNING, JOHN	513	71.95%	88	2	423
REP JEREZ, JESUS V.	198	27.77%	68	1	129
Write-In Totals	2	0.28%	0	0	2
Write-In: Invalid Write-In	2	0.28%	0	0	2
Not Assigned	0	0.00%	0	0	0
Total Votes Cast	713	100.00%	156	3	554
Overvotes	0		0	0	0
Undervotes	36		10	1	25
Contest Totals	749		166	4	579

County Assessor

Vote For 1

	TOTAL	VOTE %	Election Day	Provisional	Early Vote
DEM RAMOS, PABLO A.	531	98.33%	101	2	428
Write-In Totals	9	1.67%	4	1	4
Write-In: Invalid Write-In	9	1.67%	4	1	4
Not Assigned	0	0.00%	0	0	0
Total Votes Cast	540	100.00%	105	3	432
Overvotes	0		0	0	0
Undervotes	209		61	1	147
Contest Totals	749		166	4	579

Patagonia 14 14.1/14.2/14.3/14.4/14.5

County Attorney

Vote For 1

	TOTAL	VOTE %	Election Day	Provisional	Early Vote
DEM SILVA, GEORGE	528	97.60%	103	2	423
Write-In Totals	13	2.40%	5	1	7
Write-In: Invalid Write-In	13	2.40%	5	1	7
Not Assigned	0	0.00%	0	0	0
Total Votes Cast	541	100.00%	108	3	430
Overvotes	1		0	0	1
Undervotes	207		58	1	148
Contest Totals	749		166	4	579

County Recorder

Vote For 1

	TOTAL	VOTE %	Election Day	Provisional	Early Vote
DEM MORENO, ANA "ANITA"	551	98.75%	107	2	442
Write-In Totals	7	1.25%	4	1	2
Write-In: Invalid Write-In	7	1.25%	4	1	2
Not Assigned	0	0.00%	0	0	0
Total Votes Cast	558	100.00%	111	3	444
Overvotes	0		0	0	0
Undervotes	191		55	1	135
Contest Totals	749		166	4	579

County School Superintendent

Vote For 1

	TOTAL	VOTE %	Election Day	Provisional	Early Vote
DEM VELÁSQUEZ, ALFREDO I.	541	98.54%	104	1	436
Write-In Totals	8	1.46%	5	1	2
Write-In: Invalid Write-In	8	1.46%	5	1	2
Not Assigned	0	0.00%	0	0	0
Total Votes Cast	549	100.00%	109	2	438
Overvotes	0		0	0	0
Undervotes	200		57	2	141
Contest Totals	749		166	4	579

County Sheriff

Vote For 1

	TOTAL	VOTE %	Election Day	Provisional	Early Vote
DEM HATHAWAY, DAVID	481	68.71%	81	2	398
IND ARNOLD, TRAVIS	218	31.14%	71	2	145
Write-In Totals	1	0.14%	0	0	1
Write-In: Invalid Write-In	1	0.14%	0	0	1
Not Assigned	0	0.00%	0	0	0
Total Votes Cast	700	100.00%	152	4	544
Overvotes	0		0	0	0
Undervotes	49		14	0	35
Contest Totals	749		166	4	579

Patagonia 14 14.1/14.2/14.3/14.4/14.5

County Treasurer

Vote For 1

	TOTAL	VOTE %	Election Day	Provisional	Early Vote
DEM PAZ, ALEJANDRO	525	96.33%	101	2	422
Write-In Totals	20	3.67%	11	1	8
Write-In: IND ROMERO, CAROLA	11	2.02%	6	0	5
Write-In: Invalid Write-In	9	1.65%	5	1	3
Not Assigned	0	0.00%	0	0	0
Total Votes Cast	545	100.00%	112	3	430
Overvotes	0		0	0	0
Undervotes	204		54	1	149
Contest Totals	749		166	4	579

Justice of the Peace

Vote For 1

	TOTAL	VOTE %	Election Day	Provisional	Early Vote
DEM OLAIZ, ADRIANA	435	64.44%	72	2	361
IND SEDGWICK, RACHAEL	232	34.37%	71	0	161
Write-In Totals	8	1.19%	2	1	5
Write-In: Invalid Write-In	8	1.19%	2	1	5
Not Assigned	0	0.00%	0	0	0
Total Votes Cast	675	100.00%	145	3	527
Overvotes	0		0	0	0
Undervotes	74		21	1	52
Contest Totals	749		166	4	579

Retain Justice Bolick

Vote For 1

	TOTAL	VOTE %	Election Day	Provisional	Early Vote
YES	292	48.11%	72	1	219
NO	315	51.89%	56	2	257
Total Votes Cast	607	100.00%	128	3	476
Overvotes	1		0	0	1
Undervotes	141		38	1	102
Contest Totals	749		166	4	579

Retain Justice King






Vote For 1

	TOTAL	VOTE %	Election Day	Provisional	Early Vote
YES	290	47.85%	73	1	216
NO	316	52.15%	55	2	259
Total Votes Cast	606	100.00%	128	3	475
Overvotes	0		0	0	0
Undervotes	143		38	1	104
Contest Totals	749		166	4	579

Patagonia 14 14.1/14.2/14.3/14.4/14.5




Judge of the Superior Court Div. 2

Vote For 1

	TOTAL	VOTE %	Election Day	Provisional	Early Vote
ORTEGA, LILIANA	495	99.20% 	97	2	396
Write-In Totals	4	0.80% 	2	1	1
Write-In: Invalid Write-In	4	0.80% 	2	1	1
Not Assigned	0	0.00% 	0	0	0
Total Votes Cast	499	100.00% 	99	3	397
Overvotes	0		0	0	0
Undervotes	250		67	1	182
Contest Totals	749		166	4	579




Proposition 133

Vote For 1

	TOTAL	VOTE %	Election Day	Provisional	Early Vote
YES	171	25.22% 	51	1	119
NO	507	74.78% 	95	2	410
Total Votes Cast	678	100.00% 	146	3	529
Overvotes	0		0	0	0
Undervotes	71		20	1	50
Contest Totals	749		166	4	579




Proposition 134

Vote For 1

	TOTAL	VOTE %	Election Day	Provisional	Early Vote
YES	174	25.85% 	62	0	112
NO	499	74.15% 	80	3	416
Total Votes Cast	673	100.00% 	142	3	528
Overvotes	0		0	0	0
Undervotes	76		24	1	51
Contest Totals	749		166	4	579

Proposition 135




Vote For 1

	TOTAL	VOTE %	Election Day	Provisional	Early Vote
YES	206	30.47% 	69	0	137
NO	470	69.53% 	73	3	394
Total Votes Cast	676	100.00% 	142	3	531
Overvotes	0		0	0	0
Undervotes	73		24	1	48
Contest Totals	749		166	4	579

Patagonia 14 14.1/14.2/14.3/14.4/14.5




Proposition 136

Vote For 1

	TOTAL	VOTE %	Election Day	Provisional	Early Vote
YES	139	20.84% 	51	0	88
NO	528	79.16% 	90	3	435
Total Votes Cast	667	100.00% 	141	3	523
Overvotes	0		0	0	0
Undervotes	82		25	1	56
Contest Totals	749		166	4	579




Proposition 137

Vote For 1

	TOTAL	VOTE %	Election Day	Provisional	Early Vote
YES	77	11.37% 	24	0	53
NO	600	88.63% 	119	3	478
Total Votes Cast	677	100.00% 	143	3	531
Overvotes	0		0	0	0
Undervotes	72		23	1	48
Contest Totals	749		166	4	579




Proposition 138

Vote For 1

	TOTAL	VOTE %	Election Day	Provisional	Early Vote
YES	111	16.16% 	34	0	77
NO	576	83.84% 	112	4	460
Total Votes Cast	687	100.00% 	146	4	537
Overvotes	0		0	0	0
Undervotes	62		20	0	42
Contest Totals	749		166	4	579

Proposition 139




Vote For 1

	TOTAL	VOTE %	Election Day	Provisional	Early Vote
YES	532	75.46% 	94	3	435
NO	173	24.54% 	56	1	116
Total Votes Cast	705	100.00% 	150	4	551
Overvotes	0		0	0	0
Undervotes	44		16	0	28
Contest Totals	749		166	4	579

Patagonia 14 14.1/14.2/14.3/14.4/14.5




Proposition 140

Vote For 1

	TOTAL	VOTE %	Election Day	Provisional	Early Vote
YES	327	47.53% 	71	1	255
NO	361	52.47% 	76	3	282
Total Votes Cast	688	100.00% 	147	4	537
Overvotes	0		0	0	0
Undervotes	61		19	0	42
Contest Totals	749		166	4	579




Proposition 311

Vote For 1

	TOTAL	VOTE %	Election Day	Provisional	Early Vote
YES	374	54.28% 	95	1	278
NO	315	45.72% 	53	2	260
Total Votes Cast	689	100.00% 	148	3	538
Overvotes	1		1	0	0
Undervotes	53		17	1	35
Contest Totals	743		166	4	573




Proposition 312

Vote For 1

	TOTAL	VOTE %	Election Day	Provisional	Early Vote
YES	251	37.02% 	71	2	178
NO	427	62.98% 	75	2	350
Total Votes Cast	678	100.00% 	146	4	528
Overvotes	0		0	0	0
Undervotes	65		20	0	45
Contest Totals	743		166	4	573

Proposition 313

Vote For 1

	TOTAL	VOTE %	Election Day	Provisional	Early Vote
YES	301	43.50% 	81	3	217
NO	391	56.50% 	68	1	322
Total Votes Cast	692	100.00% 	149	4	539
Overvotes	0		0	0	0
Undervotes	51		17	0	34
Contest Totals	743		166	4	573

Patagonia 14 14.1/14.2/14.3/14.4/14.5

Proposition 314
Vote For 1

	TOTAL	VOTE %	Election Day	Provisional	Early Vote
YES	287	41.12% <div><div></div></div>	83	2	202
NO	411	58.88% <div><div></div></div>	67	2	342
Total Votes Cast	698	100.00% <div><div></div></div>	150	4	544
Overvotes	0		0	0	0
Undervotes	45		16	0	29
Contest Totals	743		166	4	573

Proposition 315
Vote For 1

	TOTAL	VOTE %	Election Day	Provisional	Early Vote
YES	187	27.83% <div><div></div></div>	65	0	122
NO	485	72.17% <div><div></div></div>	78	3	404
Total Votes Cast	672	100.00% <div><div></div></div>	143	3	526
Overvotes	0		0	0	0
Undervotes	71		23	1	47
Contest Totals	743		166	4	573

Patagonia 14 14.6/14.7

Statistics	TOTAL	Election Day	Provisional	Early Vote
Registered Voters - Total	0			
Ballots Cast - Total	0	0	0	0
Ballots Cast - Blank	0	0	0	0
Voter Turnout - Total	0.00%			

Presidential Electors

Vote For 1

	TOTAL	VOTE %	Election Day	Provisional	Early Vote
DEM HARRIS/WALZ	0		0	0	0
REP TRUMP/VANCE	0		0	0	0
LBT OLIVER/TER MAAT	0		0	0	0
GRN STEIN/WARE	0		0	0	0
Write-In Totals	0		0	0	0
Write-In: CON SKOUSEN/COMBS	0		0	0	0
Write-In: Invalid Write-In	0		0	0	0
Write-In: IND AYYADURAI/ELLIS	0		0	0	0
Write-In: NON	0		0	0	0
Write-In: PSL DE LA	0		0	0	0
Write-In: IND SHELTON/SERRA	0		0	0	0
Not Assigned	0		0	0	0
Total Votes Cast	0		0	0	0
Overvotes	0		0	0	0
Undervotes	0		0	0	0
Contest Totals	0		0	0	0

U.S. Senator

Vote For 1

	TOTAL	VOTE %	Election Day	Provisional	Early Vote
DEM GALLEG0, RUBEN	0		0	0	0
REP LAKE, KARI	0		0	0	0
GRN QUINTANA, EDUARDO	0		0	0	0
Write-In Totals	0		0	0	0
Write-In: Invalid Write-In	0		0	0	0
Write-In: REP PROSSER, JANNIE "JANNIE"	0		0	0	0
Write-In: LBT WILLIAMS, SARAH	0		0	0	0
Write-In: IND BECKETT,	0		0	0	0
Write-In: IND SANDERS,	0		0	0	0
Write-In: NON BOZIC, DAVID	0		0	0	0
Write-In: NON PETTY, SHAWN	0		0	0	0
Write-In: UAT RODRIGUEZ,	0		0	0	0
Not Assigned	0		0	0	0
Total Votes Cast	0		0	0	0
Overvotes	0		0	0	0
Undervotes	0		0	0	0
Contest Totals	0		0	0	0

Summary Results Report
General Election
November 5, 2024

OFFICIAL RESULTS

County of Santa Cruz, State of Arizona

Patagonia 14 14.6/14.7

U.S. Representative in Congress Dist. 7

Vote For 1

	TOTAL	VOTE %	Election Day	Provisional	Early Vote
DEM GRIJALVA, RAÚL M.	0		0	0	0
REP BUTIEREZ SR., DANIEL	0		0	0	0
Write-In Totals	0		0	0	0
Write-In: Invalid Write-In	0		0	0	0
Not Assigned	0		0	0	0
Total Votes Cast	0		0	0	0
Overvotes	0		0	0	0
Undervotes	0		0	0	0
Contest Totals	0		0	0	0

State Senator Dist. 19

Vote For 1

	TOTAL	VOTE %	Election Day	Provisional	Early Vote
DEM KARP, BOB	0		0	0	0
REP GOWAN, DAVID	0		0	0	0
Write-In Totals	0		0	0	0
Write-In: Invalid Write-In	0		0	0	0
Not Assigned	0		0	0	0
Total Votes Cast	0		0	0	0
Overvotes	0		0	0	0
Undervotes	0		0	0	0
Contest Totals	0		0	0	0

State Representative Dist. 19

Vote For 2

	TOTAL	VOTE %	Election Day	Provisional	Early Vote
DEM FROSTROM JR., GREGG	0		0	0	0
REP DIAZ, LUPE	0		0	0	0
REP GRIFFIN, GAIL	0		0	0	0
Write-In Totals	0		0	0	0
Write-In: Invalid Write-In 2	0		0	0	0
Write-In: Invalid Write-In 1	0		0	0	0
Not Assigned	0		0	0	0
Total Votes Cast	0		0	0	0
Overvotes	0		0	0	0
Undervotes	0		0	0	0
Contest Totals	0		0	0	0

Summary Results Report
General Election
November 5, 2024

OFFICIAL RESULTS

County of Santa Cruz, State of Arizona

Patagonia 14 14.6/14.7

Corporation Commissioner

Vote For 3

	TOTAL	VOTE %	Election Day	Provisional	Early Vote
DEM AGUILAR, YLENIA	0		0	0	0
DEM HILL, JONATHON	0		0	0	0
DEM POLACHECK, JOSHUA	0		0	0	0
REP LOPEZ, RENE	0		0	0	0
REP MARQUEZ PETERSON, LEA	0		0	0	0
REP WALDEN, RACHEL	0		0	0	0
GRN CEASE, MIKE	0		0	0	0
GRN LUXENBERG, NINA	0		0	0	0
Write-In Totals	0		0	0	0
Write-In: Invalid Write-In 3	0		0	0	0
Write-In: DEM BERTONE, FRANK	0		0	0	0
Write-In: Invalid Write-In 1	0		0	0	0
Write-In: Invalid Write-In 2	0		0	0	0
Not Assigned	0		0	0	0
Total Votes Cast	0		0	0	0
Overvotes	0		0	0	0
Undervotes	0		0	0	0
Contest Totals	0		0	0	0

Board of Supervisors Dist. 3

Vote For 1

	TOTAL	VOTE %	Election Day	Provisional	Early Vote
DEM FANNING, JOHN	0		0	0	0
REP JEREZ, JESUS V.	0		0	0	0
Write-In Totals	0		0	0	0
Write-In: Invalid Write-In	0		0	0	0
Not Assigned	0		0	0	0
Total Votes Cast	0		0	0	0
Overvotes	0		0	0	0
Undervotes	0		0	0	0
Contest Totals	0		0	0	0

County Assessor

Vote For 1

	TOTAL	VOTE %	Election Day	Provisional	Early Vote
DEM RAMOS, PABLO A.	0		0	0	0
Write-In Totals	0		0	0	0
Write-In: Invalid Write-In	0		0	0	0
Not Assigned	0		0	0	0
Total Votes Cast	0		0	0	0
Overvotes	0		0	0	0
Undervotes	0		0	0	0
Contest Totals	0		0	0	0

Summary Results Report
General Election
November 5, 2024

OFFICIAL RESULTS

County of Santa Cruz, State of Arizona

Patagonia 14 14.6/14.7

County Attorney

Vote For 1

	TOTAL	VOTE %	Election Day	Provisional	Early Vote
DEM SILVA, GEORGE	0		0	0	0
Write-In Totals	0		0	0	0
Write-In: Invalid Write-In	0		0	0	0
Not Assigned	0		0	0	0
Total Votes Cast	0		0	0	0
Overvotes	0		0	0	0
Undervotes	0		0	0	0
Contest Totals	0		0	0	0

County Recorder

Vote For 1

	TOTAL	VOTE %	Election Day	Provisional	Early Vote
DEM MORENO, ANA "ANITA"	0		0	0	0
Write-In Totals	0		0	0	0
Write-In: Invalid Write-In	0		0	0	0
Not Assigned	0		0	0	0
Total Votes Cast	0		0	0	0
Overvotes	0		0	0	0
Undervotes	0		0	0	0
Contest Totals	0		0	0	0

County School Superintendent

Vote For 1

	TOTAL	VOTE %	Election Day	Provisional	Early Vote
DEM VELÁSQUEZ, ALFREDO I.	0		0	0	0
Write-In Totals	0		0	0	0
Write-In: Invalid Write-In	0		0	0	0
Not Assigned	0		0	0	0
Total Votes Cast	0		0	0	0
Overvotes	0		0	0	0
Undervotes	0		0	0	0
Contest Totals	0		0	0	0

County Sheriff

Vote For 1

	TOTAL	VOTE %	Election Day	Provisional	Early Vote
DEM HATHAWAY, DAVID	0		0	0	0
IND ARNOLD, TRAVIS	0		0	0	0
Write-In Totals	0		0	0	0
Write-In: Invalid Write-In	0		0	0	0
Not Assigned	0		0	0	0
Total Votes Cast	0		0	0	0
Overvotes	0		0	0	0
Undervotes	0		0	0	0
Contest Totals	0		0	0	0

Summary Results Report
General Election
November 5, 2024

OFFICIAL RESULTS

County of Santa Cruz, State of Arizona

Patagonia 14 14.6/14.7

County Treasurer

Vote For 1

	TOTAL	VOTE %	Election Day	Provisional	Early Vote
DEM PAZ, ALEJANDRO	0		0	0	0
Write-In Totals	0		0	0	0
Write-In: Invalid Write-In	0		0	0	0
Write-In: IND ROMERO, CAROLA	0		0	0	0
Not Assigned	0		0	0	0
Total Votes Cast	0		0	0	0
Overvotes	0		0	0	0
Undervotes	0		0	0	0
Contest Totals	0		0	0	0

Justice of the Peace

Vote For 1

	TOTAL	VOTE %	Election Day	Provisional	Early Vote
DEM OLAIZ, ADRIANA	0		0	0	0
IND SEDGWICK, RACHAEL	0		0	0	0
Write-In Totals	0		0	0	0
Write-In: Invalid Write-In	0		0	0	0
Not Assigned	0		0	0	0
Total Votes Cast	0		0	0	0
Overvotes	0		0	0	0
Undervotes	0		0	0	0
Contest Totals	0		0	0	0

Retain Justice Bolick

Vote For 1

	TOTAL	VOTE %	Election Day	Provisional	Early Vote
YES	0		0	0	0
NO	0		0	0	0
Total Votes Cast	0		0	0	0
Overvotes	0		0	0	0
Undervotes	0		0	0	0
Contest Totals	0		0	0	0

Retain Justice King

Vote For 1

	TOTAL	VOTE %	Election Day	Provisional	Early Vote
YES	0		0	0	0
NO	0		0	0	0
Total Votes Cast	0		0	0	0
Overvotes	0		0	0	0
Undervotes	0		0	0	0
Contest Totals	0		0	0	0

Patagonia 14 14.6/14.7

Judge of the Superior Court Div. 2

Vote For 1

	TOTAL	VOTE %	Election Day	Provisional	Early Vote
ORTEGA, LILIANA	0		0	0	0
Write-In Totals	0		0	0	0
Write-In: Invalid Write-In	0		0	0	0
Not Assigned	0		0	0	0
Total Votes Cast	0		0	0	0
Overvotes	0		0	0	0
Undervotes	0		0	0	0
Contest Totals	0		0	0	0

SCV#35 Board Member

Vote For 2

	TOTAL	VOTE %	Election Day	Provisional	Early Vote
BEACH, BRAD	0		0	0	0
COOK, DOUGLAS	0		0	0	0
FREDERICK, LARRY	0		0	0	0
GUERRERO, BEN	0		0	0	0
KRAMER, JOEL	0		0	0	0
Write-In Totals	0		0	0	0
Write-In: Invalid Write-In 1	0		0	0	0
Write-In: Invalid Write-In 2	0		0	0	0
Not Assigned	0		0	0	0
Total Votes Cast	0		0	0	0
Overvotes	0		0	0	0
Undervotes	0		0	0	0
Contest Totals	0		0	0	0

Proposition 133

Vote For 1

	TOTAL	VOTE %	Election Day	Provisional	Early Vote
YES	0		0	0	0
NO	0		0	0	0
Total Votes Cast	0		0	0	0
Overvotes	0		0	0	0
Undervotes	0		0	0	0
Contest Totals	0		0	0	0

Proposition 134

Vote For 1

	TOTAL	VOTE %	Election Day	Provisional	Early Vote
YES	0		0	0	0
NO	0		0	0	0
Total Votes Cast	0		0	0	0
Overvotes	0		0	0	0
Undervotes	0		0	0	0
Contest Totals	0		0	0	0

Patagonia 14 14.6/14.7

Proposition 135

Vote For 1

	TOTAL	VOTE %	Election Day	Provisional	Early Vote
YES	0		0	0	0
NO	0		0	0	0
Total Votes Cast	0		0	0	0
Overvotes	0		0	0	0
Undervotes	0		0	0	0
Contest Totals	0		0	0	0

Proposition 136

Vote For 1

	TOTAL	VOTE %	Election Day	Provisional	Early Vote
YES	0		0	0	0
NO	0		0	0	0
Total Votes Cast	0		0	0	0
Overvotes	0		0	0	0
Undervotes	0		0	0	0
Contest Totals	0		0	0	0

Proposition 137

Vote For 1

	TOTAL	VOTE %	Election Day	Provisional	Early Vote
YES	0		0	0	0
NO	0		0	0	0
Total Votes Cast	0		0	0	0
Overvotes	0		0	0	0
Undervotes	0		0	0	0
Contest Totals	0		0	0	0

Proposition 138

Vote For 1

	TOTAL	VOTE %	Election Day	Provisional	Early Vote
YES	0		0	0	0
NO	0		0	0	0
Total Votes Cast	0		0	0	0
Overvotes	0		0	0	0
Undervotes	0		0	0	0
Contest Totals	0		0	0	0

Patagonia 14 14.6/14.7

Proposition 139
Vote For 1

	TOTAL	VOTE %	Election Day	Provisional	Early Vote
YES	0		0	0	0
NO	0		0	0	0
Total Votes Cast	0		0	0	0
Overvotes	0		0	0	0
Undervotes	0		0	0	0
Contest Totals	0		0	0	0

Proposition 140
Vote For 1

	TOTAL	VOTE %	Election Day	Provisional	Early Vote
YES	0		0	0	0
NO	0		0	0	0
Total Votes Cast	0		0	0	0
Overvotes	0		0	0	0
Undervotes	0		0	0	0
Contest Totals	0		0	0	0

Proposition 311
Vote For 1

	TOTAL	VOTE %	Election Day	Provisional	Early Vote
YES	0		0	0	0
NO	0		0	0	0
Total Votes Cast	0		0	0	0
Overvotes	0		0	0	0
Undervotes	0		0	0	0
Contest Totals	0		0	0	0

Proposition 312
Vote For 1

	TOTAL	VOTE %	Election Day	Provisional	Early Vote
YES	0		0	0	0
NO	0		0	0	0
Total Votes Cast	0		0	0	0
Overvotes	0		0	0	0
Undervotes	0		0	0	0
Contest Totals	0		0	0	0

Patagonia 14 14.6/14.7

Proposition 313

Vote For 1

	TOTAL	VOTE %	Election Day	Provisional	Early Vote
YES	0		0	0	0
NO	0		0	0	0
Total Votes Cast	0		0	0	0
Overvotes	0		0	0	0
Undervotes	0		0	0	0
Contest Totals	0		0	0	0

Proposition 314

Vote For 1

	TOTAL	VOTE %	Election Day	Provisional	Early Vote
YES	0		0	0	0
NO	0		0	0	0
Total Votes Cast	0		0	0	0
Overvotes	0		0	0	0
Undervotes	0		0	0	0
Contest Totals	0		0	0	0

Proposition 315

Vote For 1

	TOTAL	VOTE %	Election Day	Provisional	Early Vote
YES	0		0	0	0
NO	0		0	0	0
Total Votes Cast	0		0	0	0
Overvotes	0		0	0	0
Undervotes	0		0	0	0
Contest Totals	0		0	0	0

SCV#35 Override Cont.

Vote For 1

	TOTAL	VOTE %	Election Day	Provisional	Early Vote
OVERRIDE CONT. YES	0		0	0	0
OVERRIDE CONT. NO	0		0	0	0
Total Votes Cast	0		0	0	0
Overvotes	0		0	0	0
Undervotes	0		0	0	0
Contest Totals	0		0	0	0

Summary Results Report
General Election
November 5, 2024

OFFICIAL RESULTS

County of Santa Cruz, State of Arizona

Sonoita 15 15.1/15.2/15.3

Statistics	TOTAL	Election Provisional	Early Vote	Day
Registered Voters - Total	966			
Ballots Cast - Total	811	191	2	618
Ballots Cast - Blank	23	4	0	19
Voter Turnout - Total	83.95%			

Presidential Electors

Vote For 1

	TOTAL	VOTE %	Election Provisional	Early Vote	Day
DEM HARRIS/WALZ	247	30.65%	24	1	222
REP TRUMP/VANCE	551	68.36%	166	1	384
LBT OLIVER/TER MAAT	3	0.37%	0	0	3
GRN STEIN/WARE	3	0.37%	0	0	3
Write-In Totals	2	0.25%	1	0	1
Write-In: Invalid Write-In	1	0.12%	0	0	1
Write-In: IND AYYADURAI/ELLIS	1	0.12%	1	0	0
Write-In: CON SKOUSEN/COMBS	0	0.00%	0	0	0
Write-In: NON	0	0.00%	0	0	0
Write-In: PSL DE LA	0	0.00%	0	0	0
Write-In: IND SHELTON/SERRA	0	0.00%	0	0	0
Not Assigned	0	0.00%	0	0	0
Total Votes Cast	806	100.00%	191	2	613
Overvotes	1		0	0	1
Undervotes	4		0	0	4
Contest Totals	811		191	2	618

U.S. Senator

Vote For 1

	TOTAL	VOTE %	Election Provisional	Early Vote	Day
DEM GALLEGO, RUBEN	260	32.46%	24	1	235
REP LAKE, KARI	527	65.79%	158	1	368
GRN QUINTANA, EDUARDO	14	1.75%	3	0	11
Write-In Totals	0	0.00%	0	0	0
Write-In: Invalid Write-In	0	0.00%	0	0	0
Write-In: REP PROSSER, JANNIE "JANNIE"	0	0.00%	0	0	0
Write-In: LBT WILLIAMS, SARAH	0	0.00%	0	0	0
Write-In: IND BECKETT,	0	0.00%	0	0	0
Write-In: IND SANDERS,	0	0.00%	0	0	0
Write-In: NON BOZIC, DAVID	0	0.00%	0	0	0
Write-In: NON PETTY, SHAWN	0	0.00%	0	0	0
Write-In: UAT RODRIGUEZ,	0	0.00%	0	0	0
Not Assigned	0	0.00%	0	0	0
Total Votes Cast	801	100.00%	185	2	614
Overvotes	0		0	0	0
Undervotes	10		6	0	4
Contest Totals	811		191	2	618

Summary Results Report
General Election
November 5, 2024

OFFICIAL RESULTS

County of Santa Cruz, State of Arizona

Sonoita 15 15.1/15.2/15.3

U.S. Representative in Congress Dist. 7

Vote For 1

	TOTAL	VOTE %	Election Day	Provisional	Early Vote
DEM GRIJALVA, RAÚL M.	238	30.09%	23	1	214
REP BUTIEREZ SR., DANIEL	552	69.79%	160	1	391
Write-In Totals	1	0.13%	0	0	1
Write-In: Invalid Write-In	1	0.13%	0	0	1
Not Assigned	0	0.00%	0	0	0
Total Votes Cast	791	100.00%	183	2	606
Overvotes	0		0	0	0
Undervotes	20		8	0	12
Contest Totals	811		191	2	618

State Senator Dist. 19

Vote For 1

	TOTAL	VOTE %	Election Day	Provisional	Early Vote
DEM KARP, BOB	237	30.46%	24	1	212
REP GOWAN, DAVID	539	69.28%	154	1	384
Write-In Totals	2	0.26%	1	0	1
Write-In: Invalid Write-In	2	0.26%	1	0	1
Not Assigned	0	0.00%	0	0	0
Total Votes Cast	778	100.00%	179	2	597
Overvotes	0		0	0	0
Undervotes	33		12	0	21
Contest Totals	811		191	2	618

State Representative Dist. 19

Vote For 2

	TOTAL	VOTE %	Election Day	Provisional	Early Vote
DEM FROSTROM JR., GREGG	251	21.42%	26	1	224
REP DIAZ, LUPE	419	35.75%	116	0	303
REP GRIFFIN, GAIL	501	42.75%	146	1	354
Write-In Totals	1	0.09%	0	0	1
Write-In: Invalid Write-In 1	1	0.09%	0	0	1
Write-In: Invalid Write-In 2	0	0.00%	0	0	0
Not Assigned	0	0.00%	0	0	0
Total Votes Cast	1,172	100.00%	288	2	882
Overvotes	0		0	0	0
Undervotes	450		94	2	354
Contest Totals	1,622		382	4	1,236

Summary Results Report
General Election
November 5, 2024

OFFICIAL RESULTS

County of Santa Cruz, State of Arizona

Sonoita 15 15.1/15.2/15.3

Corporation Commissioner

Vote For 3

	TOTAL	VOTE %	Election Day	Provisional	Early Vote
DEM AGUILAR, YLENIA	216	10.61%	22	1	193
DEM HILL, JONATHON	223	10.96%	17	1	205
DEM POLACHECK, JOSHUA	202	9.93%	16	1	185
REP LOPEZ, RENE	436	21.43%	126	0	310
REP MARQUEZ PETERSON, LEA	435	21.38%	128	0	307
REP WALDEN, RACHEL	478	23.49%	133	1	344
GRN CEASE, MIKE	19	0.93%	6	0	13
GRN LUXENBERG, NINA	25	1.23%	6	0	19
Write-In Totals	1	0.05%	0	0	1
Write-In: Invalid Write-In 1	1	0.05%	0	0	1
Write-In: Invalid Write-In 3	0	0.00%	0	0	0
Write-In: DEM BERTONE, FRANK	0	0.00%	0	0	0
Write-In: Invalid Write-In 2	0	0.00%	0	0	0
Not Assigned	0	0.00%	0	0	0
Total Votes Cast	2,035	100.00%	454	4	1,577
Overvotes	0		0	0	0
Undervotes	398		119	2	277
Contest Totals	2,433		573	6	1,854

Board of Supervisors Dist. 3

Vote For 1

	TOTAL	VOTE %	Election Day	Provisional	Early Vote
DEM FANNING, JOHN	250	32.55%	30	1	219
REP JEREZ, JESUS V.	516	67.19%	152	1	363
Write-In Totals	2	0.26%	1	0	1
Write-In: Invalid Write-In	2	0.26%	1	0	1
Not Assigned	0	0.00%	0	0	0
Total Votes Cast	768	100.00%	183	2	583
Overvotes	0		0	0	0
Undervotes	43		8	0	35
Contest Totals	811		191	2	618

County Assessor

Vote For 1

	TOTAL	VOTE %	Election Day	Provisional	Early Vote
DEM RAMOS, PABLO A.	365	90.57%	70	1	294
Write-In Totals	38	9.43%	9	0	29
Write-In: Invalid Write-In	38	9.43%	9	0	29
Not Assigned	0	0.00%	0	0	0
Total Votes Cast	403	100.00%	79	1	323
Overvotes	0		0	0	0
Undervotes	408		112	1	295
Contest Totals	811		191	2	618

Summary Results Report
General Election
November 5, 2024

OFFICIAL RESULTS

County of Santa Cruz, State of Arizona

Sonoita 15 15.1/15.2/15.3

County Attorney

Vote For 1

	TOTAL	VOTE %	Election Day	Provisional	Early Vote
DEM SILVA, GEORGE	362	93.30% <div><div></div></div>	69	1	292
Write-In Totals	26	6.70% <div><div></div></div>	7	0	19
Write-In: Invalid Write-In	26	6.70% <div><div></div></div>	7	0	19
Not Assigned	0	0.00% <div><div></div></div>	0	0	0
Total Votes Cast	388	100.00% <div><div></div></div>	76	1	311
Overvotes	0		0	0	0
Undervotes	423		115	1	307
Contest Totals	811		191	2	618

County Recorder

Vote For 1

	TOTAL	VOTE %	Election Day	Provisional	Early Vote
DEM MORENO, ANA "ANITA"	382	93.63% <div><div></div></div>	71	1	310
Write-In Totals	26	6.37% <div><div></div></div>	8	0	18
Write-In: Invalid Write-In	26	6.37% <div><div></div></div>	8	0	18
Not Assigned	0	0.00% <div><div></div></div>	0	0	0
Total Votes Cast	408	100.00% <div><div></div></div>	79	1	328
Overvotes	0		0	0	0
Undervotes	403		112	1	290
Contest Totals	811		191	2	618

County School Superintendent

Vote For 1

	TOTAL	VOTE %	Election Day	Provisional	Early Vote
DEM VELÁSQUEZ, ALFREDO I.	373	93.02% <div><div></div></div>	69	1	303
Write-In Totals	28	6.98% <div><div></div></div>	9	0	19
Write-In: Invalid Write-In	28	6.98% <div><div></div></div>	9	0	19
Not Assigned	0	0.00% <div><div></div></div>	0	0	0
Total Votes Cast	401	100.00% <div><div></div></div>	78	1	322
Overvotes	0		0	0	0
Undervotes	410		113	1	296
Contest Totals	811		191	2	618

County Sheriff

Vote For 1

	TOTAL	VOTE %	Election Day	Provisional	Early Vote
DEM HATHAWAY, DAVID	245	33.15% <div><div></div></div>	36	1	208
IND ARNOLD, TRAVIS	487	65.90% <div><div></div></div>	134	1	352
Write-In Totals	7	0.95% <div><div></div></div>	0	0	7
Write-In: Invalid Write-In	7	0.95% <div><div></div></div>	0	0	7
Not Assigned	0	0.00% <div><div></div></div>	0	0	0
Total Votes Cast	739	100.00% <div><div></div></div>	170	2	567
Overvotes	0		0	0	0
Undervotes	72		21	0	51
Contest Totals	811		191	2	618

Summary Results Report
General Election
November 5, 2024

OFFICIAL RESULTS

County of Santa Cruz, State of Arizona

Sonoita 15 15.1/15.2/15.3

County Treasurer

Vote For 1

	TOTAL	VOTE %	Election Day	Provisional	Early Vote
DEM PAZ, ALEJANDRO	356	83.57%	60	1	295
Write-In Totals	70	16.43%	15	0	55
Write-In: IND ROMERO, CAROLA	40	9.39%	7	0	33
Write-In: Invalid Write-In	30	7.04%	8	0	22
Not Assigned	0	0.00%	0	0	0
Total Votes Cast	426	100.00%	75	1	350
Overvotes	0		0	0	0
Undervotes	385		116	1	268
Contest Totals	811		191	2	618

Justice of the Peace

Vote For 1

	TOTAL	VOTE %	Election Day	Provisional	Early Vote
DEM OLAIZ, ADRIANA	229	32.86%	22	1	206
IND SEDGWICK, RACHAEL	465	66.71%	136	1	328
Write-In Totals	3	0.43%	0	0	3
Write-In: Invalid Write-In	3	0.43%	0	0	3
Not Assigned	0	0.00%	0	0	0
Total Votes Cast	697	100.00%	158	2	537
Overvotes	0		0	0	0
Undervotes	114		33	0	81
Contest Totals	811		191	2	618

Retain Justice Bolick

Vote For 1

	TOTAL	VOTE %	Election Day	Provisional	Early Vote
YES	387	61.43%	100	1	286
NO	243	38.57%	47	1	195
Total Votes Cast	630	100.00%	147	2	481
Overvotes	0		0	0	0
Undervotes	181		44	0	137
Contest Totals	811		191	2	618

Retain Justice King

Vote For 1

	TOTAL	VOTE %	Election Day	Provisional	Early Vote
YES	397	63.12%	100	1	296
NO	232	36.88%	48	1	183
Total Votes Cast	629	100.00%	148	2	479
Overvotes	0		0	0	0
Undervotes	182		43	0	139
Contest Totals	811		191	2	618

Sonoita 15 15.1/15.2/15.3

Judge of the Superior Court Div. 2

Vote For 1

	TOTAL	VOTE %	Election Day	Provisional	Early Vote
ORTEGA, LILIANA	421	95.90%	88	2	331
Write-In Totals	18	4.10%	8	0	10
Write-In: Invalid Write-In	18	4.10%	8	0	10
Not Assigned	0	0.00%	0	0	0
Total Votes Cast	439	100.00%	96	2	341
Overvotes	0		0	0	0
Undervotes	372		95	0	277
Contest Totals	811		191	2	618

Proposition 133

Vote For 1

	TOTAL	VOTE %	Election Day	Provisional	Early Vote
YES	380	50.40%	104	0	276
NO	374	49.60%	74	2	298
Total Votes Cast	754	100.00%	178	2	574
Overvotes	0		0	0	0
Undervotes	57		13	0	44
Contest Totals	811		191	2	618

Proposition 134

Vote For 1

	TOTAL	VOTE %	Election Day	Provisional	Early Vote
YES	392	52.27%	119	1	272
NO	358	47.73%	59	1	298
Total Votes Cast	750	100.00%	178	2	570
Overvotes	0		0	0	0
Undervotes	61		13	0	48
Contest Totals	811		191	2	618

Proposition 135




Vote For 1

	TOTAL	VOTE %	Election Day	Provisional	Early Vote
YES	453	59.37%	128	2	323
NO	310	40.63%	50	0	260
Total Votes Cast	763	100.00%	178	2	583
Overvotes	0		0	0	0
Undervotes	48		13	0	35
Contest Totals	811		191	2	618

Sonoita 15 15.1/15.2/15.3




Proposition 136

Vote For 1

	TOTAL	VOTE %	Election Day	Provisional	Early Vote
YES	347	46.33% 	98	1	248
NO	402	53.67% 	75	1	326
Total Votes Cast	749	100.00% 	173	2	574
Overvotes	1		1	0	0
Undervotes	61		17	0	44
Contest Totals	811		191	2	618




Proposition 137

Vote For 1

	TOTAL	VOTE %	Election Day	Provisional	Early Vote
YES	202	26.83% 	55	0	147
NO	551	73.17% 	121	2	428
Total Votes Cast	753	100.00% 	176	2	575
Overvotes	0		0	0	0
Undervotes	58		15	0	43
Contest Totals	811		191	2	618




Proposition 138

Vote For 1

	TOTAL	VOTE %	Election Day	Provisional	Early Vote
YES	248	32.46% 	53	0	195
NO	516	67.54% 	125	2	389
Total Votes Cast	764	100.00% 	178	2	584
Overvotes	0		0	0	0
Undervotes	47		13	0	34
Contest Totals	811		191	2	618

Proposition 139




Vote For 1

	TOTAL	VOTE %	Election Day	Provisional	Early Vote
YES	349	44.86% 	52	2	295
NO	429	55.14% 	132	0	297
Total Votes Cast	778	100.00% 	184	2	592
Overvotes	1		0	0	1
Undervotes	32		7	0	25
Contest Totals	811		191	2	618

Sonoita 15 15.1/15.2/15.3




Proposition 140

Vote For 1

	TOTAL	VOTE %	Election Day	Provisional	Early Vote
YES	256	33.29% 	54	2	200
NO	513	66.71% 	129	0	384
Total Votes Cast	769	100.00% 	183	2	584
Overvotes	0		0	0	0
Undervotes	42		8	0	34
Contest Totals	811		191	2	618




Proposition 311

Vote For 1

	TOTAL	VOTE %	Election Day	Provisional	Early Vote
YES	490	63.64% 	123	1	366
NO	280	36.36% 	61	1	218
Total Votes Cast	770	100.00% 	184	2	584
Overvotes	0		0	0	0
Undervotes	38		7	0	31
Contest Totals	808		191	2	615




Proposition 312

Vote For 1

	TOTAL	VOTE %	Election Day	Provisional	Early Vote
YES	512	66.93% 	142	1	369
NO	253	33.07% 	37	1	215
Total Votes Cast	765	100.00% 	179	2	584
Overvotes	0		0	0	0
Undervotes	43		12	0	31
Contest Totals	808		191	2	615

Proposition 313

Vote For 1

	TOTAL	VOTE %	Election Day	Provisional	Early Vote
YES	517	66.88% 	138	1	378
NO	256	33.12% 	42	1	213
Total Votes Cast	773	100.00% 	180	2	591
Overvotes	0		0	0	0
Undervotes	35		11	0	24
Contest Totals	808		191	2	615

Sonoita 15 15.1/15.2/15.3

Proposition 314
Vote For 1

	TOTAL	VOTE %	Election Day	Provisional	Early Vote
YES	559	72.60% <div><div></div></div>	154	1	404
NO	211	27.40% <div><div></div></div>	26	1	184
Total Votes Cast	770	100.00% <div><div></div></div>	180	2	588
Overvotes	0		0	0	0
Undervotes	38		11	0	27
Contest Totals	808		191	2	615

Proposition 315
Vote For 1

	TOTAL	VOTE %	Election Day	Provisional	Early Vote
YES	452	59.95% <div><div></div></div>	127	1	324
NO	302	40.05% <div><div></div></div>	49	1	252
Total Votes Cast	754	100.00% <div><div></div></div>	176	2	576
Overvotes	0		0	0	0
Undervotes	54		15	0	39
Contest Totals	808		191	2	615

Nogales 16 16.1

Statistics	TOTAL	Election Day	Provisional	Early Vote
Registered Voters - Total	591			
Ballots Cast - Total	239	85	4	150
Ballots Cast - Blank	24	11	1	12
Voter Turnout - Total	40.44%			

Presidential Electors

Vote For 1

	TOTAL	VOTE %	Election Day	Provisional	Early Vote
DEM HARRIS/WALZ	155	65.96%	50	4	101
REP TRUMP/VANCE	78	33.19%	31	0	47
LBT OLIVER/TER MAAT	0	0.00%	0	0	0
GRN STEIN/WARE	1	0.43%	1	0	0
Write-In Totals	1	0.43%	0	0	1
Write-In: Invalid Write-In	1	0.43%	0	0	1
Write-In: CON SKOUSEN/COMBS	0	0.00%	0	0	0
Write-In: IND AYYADURAI/ELLIS	0	0.00%	0	0	0
Write-In: NON	0	0.00%	0	0	0
Write-In: PSL DE LA	0	0.00%	0	0	0
Write-In: IND SHELTON/SERRA	0	0.00%	0	0	0
Not Assigned	0	0.00%	0	0	0
Total Votes Cast	235	100.00%	82	4	149
Overvotes	3		2	0	1
Undervotes	1		1	0	0
Contest Totals	239		85	4	150

U.S. Senator

Vote For 1

	TOTAL	VOTE %	Election Day	Provisional	Early Vote
DEM GALLEGOS, RUBEN	173	74.25%	65	2	106
REP LAKE, KARI	53	22.75%	16	0	37
GRN QUINTANA, EDUARDO	6	2.58%	1	0	5
Write-In Totals	1	0.43%	0	0	1
Write-In: Invalid Write-In	1	0.43%	0	0	1
Write-In: REP PROSSER, JANNIE "JANNIE"	0	0.00%	0	0	0
Write-In: LBT WILLIAMS, SARAH	0	0.00%	0	0	0
Write-In: IND BECKETT,	0	0.00%	0	0	0
Write-In: IND SANDERS,	0	0.00%	0	0	0
Write-In: NON BOZIC, DAVID	0	0.00%	0	0	0
Write-In: NON PETTY, SHAWN	0	0.00%	0	0	0
Write-In: UAT RODRIGUEZ,	0	0.00%	0	0	0
Not Assigned	0	0.00%	0	0	0
Total Votes Cast	233	100.00%	82	2	149
Overvotes	0		0	0	0
Undervotes	6		3	2	1
Contest Totals	239		85	4	150

Summary Results Report

General Election

November 5, 2024

OFFICIAL RESULTS

County of Santa Cruz, State of Arizona

Nogales 16 16.1

U.S. Representative in Congress Dist. 7

Vote For 1

	TOTAL	VOTE %	Election Day	Provisional	Early Vote
DEM GRIJALVA, RAÚL M.	164	71.93%	58	3	103
REP BUTIEREZ SR., DANIEL	64	28.07%	22	0	42
Write-In Totals	0	0.00%	0	0	0
Write-In: Invalid Write-In	0	0.00%	0	0	0
Not Assigned	0	0.00%	0	0	0
Total Votes Cast	228	100.00%	80	3	145
Overvotes	0		0	0	0
Undervotes	11		5	1	5
Contest Totals	239		85	4	150

State Senator Dist. 21

Vote For 1

	TOTAL	VOTE %	Election Day	Provisional	Early Vote
DEM GABALDÓN, ROSANNA	197	99.00%	67	2	128
Write-In Totals	2	1.00%	2	0	0
Write-In: Invalid Write-In	2	1.00%	2	0	0
Not Assigned	0	0.00%	0	0	0
Total Votes Cast	199	100.00%	69	2	128
Overvotes	1		1	0	0
Undervotes	39		15	2	22
Contest Totals	239		85	4	150

State Representative Dist. 21

Vote For 2

	TOTAL	VOTE %	Election Day	Provisional	Early Vote
DEM HERNANDEZ, CONSUELO	143	45.25%	45	2	96
DEM STAHL HAMILTON, STEPHANIE	113	35.76%	28	3	82
REP KIBBEY, CHRISTOPHER	59	18.67%	22	0	37
Write-In Totals	1	0.32%	1	0	0
Write-In: Invalid Write-In 1	1	0.32%	1	0	0
Write-In: Invalid Write-In 2	0	0.00%	0	0	0
Not Assigned	0	0.00%	0	0	0
Total Votes Cast	316	100.00%	96	5	215
Overvotes	0		0	0	0
Undervotes	162		74	3	85
Contest Totals	478		170	8	300

Summary Results Report
General Election
November 5, 2024

OFFICIAL RESULTS

County of Santa Cruz, State of Arizona

Nogales 16 16.1

Corporation Commissioner

Vote For 3

	TOTAL	VOTE %	Election Day	Provisional	Early Vote
DEM AGUILAR, YLENIA	129	26.65%	38	3	88
DEM HILL, JONATHON	98	20.25%	26	2	70
DEM POLACHECK, JOSHUA	78	16.12%	16	2	60
REP LOPEZ, RENE	65	13.43%	23	0	42
REP MARQUEZ PETERSON, LEA	56	11.57%	13	0	43
REP WALDEN, RACHEL	47	9.71%	11	0	36
GRN CEASE, MIKE	4	0.83%	3	0	1
GRN LUXENBERG, NINA	6	1.24%	1	0	5
Write-In Totals	1	0.21%	1	0	0
Write-In: Invalid Write-In 1	1	0.21%	1	0	0
Write-In: Invalid Write-In 3	0	0.00%	0	0	0
Write-In: DEM BERTONE, FRANK	0	0.00%	0	0	0
Write-In: Invalid Write-In 2	0	0.00%	0	0	0
Not Assigned	0	0.00%	0	0	0
Total Votes Cast	484	100.00%	132	7	345
Overvotes	0		0	0	0
Undervotes	233		123	5	105
Contest Totals	717		255	12	450

Board of Supervisors Dist. 2

Vote For 1

	TOTAL	VOTE %	Election Day	Provisional	Early Vote
DEM MOLERA, RUDY "BUGS"	122	53.51%	47	3	72
REP NAVARRO, GERARD "GERRY"	80	35.09%	25	0	55
IND LUCERO, GREG	26	11.40%	8	0	18
Write-In Totals	0	0.00%	0	0	0
Write-In: Invalid Write-In	0	0.00%	0	0	0
Write-In: IND BENOIST,	0	0.00%	0	0	0
Not Assigned	0	0.00%	0	0	0
Total Votes Cast	228	100.00%	80	3	145
Overvotes	4		2	0	2
Undervotes	7		3	1	3
Contest Totals	239		85	4	150

County Assessor

Vote For 1

	TOTAL	VOTE %	Election Day	Provisional	Early Vote
DEM RAMOS, PABLO A.	202	98.54%	68	3	131
Write-In Totals	3	1.46%	2	0	1
Write-In: Invalid Write-In	3	1.46%	2	0	1
Not Assigned	0	0.00%	0	0	0
Total Votes Cast	205	100.00%	70	3	132
Overvotes	0		0	0	0
Undervotes	34		15	1	18
Contest Totals	239		85	4	150

Summary Results Report
General Election
November 5, 2024

OFFICIAL RESULTS

County of Santa Cruz, State of Arizona

Nogales 16 16.1

County Attorney

Vote For 1

	TOTAL	VOTE %	Election Day	Provisional	Early Vote
DEM SILVA, GEORGE	193	98.47%	64	3	126
Write-In Totals	3	1.53%	1	0	2
Write-In: Invalid Write-In	3	1.53%	1	0	2
Not Assigned	0	0.00%	0	0	0
Total Votes Cast	196	100.00%	65	3	128
Overvotes	0		0	0	0
Undervotes	43		20	1	22
Contest Totals	239		85	4	150

County Recorder

Vote For 1

	TOTAL	VOTE %	Election Day	Provisional	Early Vote
DEM MORENO, ANA "ANITA"	206	99.04%	67	2	137
Write-In Totals	2	0.96%	2	0	0
Write-In: Invalid Write-In	2	0.96%	2	0	0
Not Assigned	0	0.00%	0	0	0
Total Votes Cast	208	100.00%	69	2	137
Overvotes	0		0	0	0
Undervotes	31		16	2	13
Contest Totals	239		85	4	150

County School Superintendent

Vote For 1

	TOTAL	VOTE %	Election Day	Provisional	Early Vote
DEM VELÁSQUEZ, ALFREDO I.	207	99.52%	71	3	133
Write-In Totals	1	0.48%	0	0	1
Write-In: Invalid Write-In	1	0.48%	0	0	1
Not Assigned	0	0.00%	0	0	0
Total Votes Cast	208	100.00%	71	3	134
Overvotes	0		0	0	0
Undervotes	31		14	1	16
Contest Totals	239		85	4	150

County Sheriff

Vote For 1

	TOTAL	VOTE %	Election Day	Provisional	Early Vote
DEM HATHAWAY, DAVID	172	74.46%	59	3	110
IND ARNOLD, TRAVIS	58	25.11%	21	0	37
Write-In Totals	1	0.43%	1	0	0
Write-In: Invalid Write-In	1	0.43%	1	0	0
Not Assigned	0	0.00%	0	0	0
Total Votes Cast	231	100.00%	81	3	147
Overvotes	0		0	0	0
Undervotes	8		4	1	3
Contest Totals	239		85	4	150

Summary Results Report
General Election
November 5, 2024

OFFICIAL RESULTS

County of Santa Cruz, State of Arizona

Nogales 16 16.1

County Treasurer

Vote For 1

	TOTAL	VOTE %	Election Day	Provisional	Early Vote
DEM PAZ, ALEJANDRO	206	97.17%	71	3	132
Write-In Totals	6	2.83%	3	0	3
Write-In: IND ROMERO, CAROLA	6	2.83%	3	0	3
Write-In: Invalid Write-In	0	0.00%	0	0	0
Not Assigned	0	0.00%	0	0	0
Total Votes Cast	212	100.00%	74	3	135
Overvotes	0		0	0	0
Undervotes	27		11	1	15
Contest Totals	239		85	4	150

Justice of the Peace

Vote For 1

	TOTAL	VOTE %	Election Day	Provisional	Early Vote
DEM OLAIZ, ADRIANA	177	78.67%	63	3	111
IND SEDGWICK, RACHAEL	46	20.44%	14	0	32
Write-In Totals	2	0.89%	2	0	0
Write-In: Invalid Write-In	2	0.89%	2	0	0
Not Assigned	0	0.00%	0	0	0
Total Votes Cast	225	100.00%	79	3	143
Overvotes	0		0	0	0
Undervotes	14		6	1	7
Contest Totals	239		85	4	150

Retain Justice Bolick

Vote For 1

	TOTAL	VOTE %	Election Day	Provisional	Early Vote
YES	132	65.67%	40	2	90
NO	69	34.33%	29	1	39
Total Votes Cast	201	100.00%	69	3	129
Overvotes	0		0	0	0
Undervotes	38		16	1	21
Contest Totals	239		85	4	150

Retain Justice King

Vote For 1

	TOTAL	VOTE %	Election Day	Provisional	Early Vote
YES	127	65.13%	40	2	85
NO	68	34.87%	27	1	40
Total Votes Cast	195	100.00%	67	3	125
Overvotes	0		0	0	0
Undervotes	44		18	1	25
Contest Totals	239		85	4	150

Nogales 16 16.1

Judge of the Superior Court Div. 2

Vote For 1

	TOTAL	VOTE %	Election Day	Provisional	Early Vote
ORTEGA, LILIANA	196	99.49%	65	3	128
Write-In Totals	1	0.51%	1	0	0
Write-In: Invalid Write-In	1	0.51%	1	0	0
Not Assigned	0	0.00%	0	0	0
Total Votes Cast	197	100.00%	66	3	128
Overvotes	0		0	0	0
Undervotes	42		19	1	22
Contest Totals	239		85	4	150

NUSD#1 Board Member

Vote For 3

	TOTAL	VOTE %	Election Day	Provisional	Early Vote
DOYLE, JOHN	82	17.48%	20	2	60
HOLMAN, DIANNA	68	14.50%	17	1	50
LÓPEZ, CÉSAR	67	14.29%	17	2	48
LUCERO, GREG	65	13.86%	11	0	54
QUINTERO, MAYRA	105	22.39%	30	1	74
RUIZ, MANUEL "MANNY"	80	17.06%	30	1	49
Write-In Totals	2	0.43%	2	0	0
Write-In: Invalid Write-In 1	2	0.43%	2	0	0
Write-In: Invalid Write-In 2	0	0.00%	0	0	0
Write-In: Invalid Write-In 3	0	0.00%	0	0	0
Not Assigned	0	0.00%	0	0	0
Total Votes Cast	469	100.00%	127	7	335
Overvotes	0		0	0	0
Undervotes	248		128	5	115
Contest Totals	717		255	12	450

Proposition 133




Vote For 1

	TOTAL	VOTE %	Election Day	Provisional	Early Vote
YES	91	46.67%	34	0	57
NO	104	53.33%	32	2	70
Total Votes Cast	195	100.00%	66	2	127
Overvotes	0		0	0	0
Undervotes	44		19	2	23
Contest Totals	239		85	4	150

Nogales 16 16.1




Proposition 134

Vote For 1

	TOTAL	VOTE %	Election Day	Provisional	Early Vote
YES	87	45.55% 	26	0	61
NO	104	54.45% 	38	2	64
Total Votes Cast	191	100.00% 	64	2	125
Overvotes	0		0	0	0
Undervotes	48		21	2	25
Contest Totals	239		85	4	150




Proposition 135

Vote For 1

	TOTAL	VOTE %	Election Day	Provisional	Early Vote
YES	90	45.69% 	29	0	61
NO	107	54.31% 	36	2	69
Total Votes Cast	197	100.00% 	65	2	130
Overvotes	0		0	0	0
Undervotes	42		20	2	20
Contest Totals	239		85	4	150




Proposition 136

Vote For 1

	TOTAL	VOTE %	Election Day	Provisional	Early Vote
YES	72	37.50% 	28	0	44
NO	120	62.50% 	36	2	82
Total Votes Cast	192	100.00% 	64	2	126
Overvotes	0		0	0	0
Undervotes	47		21	2	24
Contest Totals	239		85	4	150

Proposition 137




Vote For 1

	TOTAL	VOTE %	Election Day	Provisional	Early Vote
YES	54	27.84% 	16	0	38
NO	140	72.16% 	46	2	92
Total Votes Cast	194	100.00% 	62	2	130
Overvotes	0		0	0	0
Undervotes	45		23	2	20
Contest Totals	239		85	4	150

Nogales 16 16.1




Proposition 138

Vote For 1

	TOTAL	VOTE %	Election Day	Provisional	Early Vote
YES	48	24.12% 	20	0	28
NO	151	75.88% 	44	2	105
Total Votes Cast	199	100.00% 	64	2	133
Overvotes	1		1	0	0
Undervotes	39		20	2	17
Contest Totals	239		85	4	150




Proposition 139

Vote For 1

	TOTAL	VOTE %	Election Day	Provisional	Early Vote
YES	126	61.16% 	41	2	83
NO	80	38.84% 	29	0	51
Total Votes Cast	206	100.00% 	70	2	134
Overvotes	0		0	0	0
Undervotes	33		15	2	16
Contest Totals	239		85	4	150




Proposition 140

Vote For 1

	TOTAL	VOTE %	Election Day	Provisional	Early Vote
YES	108	54.82% 	33	1	74
NO	89	45.18% 	32	1	56
Total Votes Cast	197	100.00% 	65	2	130
Overvotes	0		0	0	0
Undervotes	42		20	2	20
Contest Totals	239		85	4	150

Proposition 311




Vote For 1

	TOTAL	VOTE %	Election Day	Provisional	Early Vote
YES	135	64.59% 	44	1	90
NO	74	35.41% 	29	2	43
Total Votes Cast	209	100.00% 	73	3	133
Overvotes	0		0	0	0
Undervotes	30		12	1	17
Contest Totals	239		85	4	150

Nogales 16 16.1




Proposition 312

Vote For 1

	TOTAL	VOTE %	Election Day	Provisional	Early Vote
YES	112	54.63% 	41	1	70
NO	93	45.37% 	31	2	60
Total Votes Cast	205	100.00% 	72	3	130
Overvotes	0		0	0	0
Undervotes	34		13	1	20
Contest Totals	239		85	4	150




Proposition 313

Vote For 1

	TOTAL	VOTE %	Election Day	Provisional	Early Vote
YES	122	58.37% 	34	1	87
NO	87	41.63% 	38	2	47
Total Votes Cast	209	100.00% 	72	3	134
Overvotes	0		0	0	0
Undervotes	30		13	1	16
Contest Totals	239		85	4	150




Proposition 314

Vote For 1

	TOTAL	VOTE %	Election Day	Provisional	Early Vote
YES	105	50.00% 	36	1	68
NO	105	50.00% 	35	2	68
Total Votes Cast	210	100.00% 	71	3	136
Overvotes	0		0	0	0
Undervotes	29		14	1	14
Contest Totals	239		85	4	150

Proposition 315

Vote For 1

	TOTAL	VOTE %	Election Day	Provisional	Early Vote
YES	68	33.50% 	24	1	43
NO	135	66.50% 	46	2	87
Total Votes Cast	203	100.00% 	70	3	130
Overvotes	0		0	0	0
Undervotes	36		15	1	20
Contest Totals	239		85	4	150

Calabasas 17 17.1

Statistics	TOTAL	Election Day	Provisional	Early Vote
Registered Voters - Total	0			
Ballots Cast - Total	0	0	0	0
Ballots Cast - Blank	0	0	0	0
Voter Turnout - Total	0.00%			

Presidential Electors

Vote For 1

	TOTAL	VOTE %	Election Day	Provisional	Early Vote
DEM HARRIS/WALZ	0		0	0	0
REP TRUMP/VANCE	0		0	0	0
LBT OLIVER/TER MAAT	0		0	0	0
GRN STEIN/WARE	0		0	0	0
Write-In Totals	0		0	0	0
Write-In: CON SKOUSEN/COMBS	0		0	0	0
Write-In: Invalid Write-In	0		0	0	0
Write-In: IND AYYADURAI/ELLIS	0		0	0	0
Write-In: NON	0		0	0	0
Write-In: PSL DE LA	0		0	0	0
Write-In: IND SHELTON/SERRA	0		0	0	0
Not Assigned	0		0	0	0
Total Votes Cast	0		0	0	0
Overvotes	0		0	0	0
Undervotes	0		0	0	0
Contest Totals	0		0	0	0

U.S. Senator

Vote For 1

	TOTAL	VOTE %	Election Day	Provisional	Early Vote
DEM GALLEGOS, RUBEN	0		0	0	0
REP LAKE, KARI	0		0	0	0
GRN QUINTANA, EDUARDO	0		0	0	0
Write-In Totals	0		0	0	0
Write-In: Invalid Write-In	0		0	0	0
Write-In: REP PROSSER, JANNIE "JANNIE"	0		0	0	0
Write-In: LBT WILLIAMS, SARAH	0		0	0	0
Write-In: IND BECKETT,	0		0	0	0
Write-In: IND SANDERS,	0		0	0	0
Write-In: NON BOZIC, DAVID	0		0	0	0
Write-In: NON PETTY, SHAWN	0		0	0	0
Write-In: UAT RODRIGUEZ,	0		0	0	0
Not Assigned	0		0	0	0
Total Votes Cast	0		0	0	0
Overvotes	0		0	0	0
Undervotes	0		0	0	0
Contest Totals	0		0	0	0

Calabasas 17 17.1

U.S. Representative in Congress Dist. 7

Vote For 1

	TOTAL	VOTE %	Election Day	Provisional	Early Vote
DEM GRIJALVA, RAÚL M.	0		0	0	0
REP BUTIEREZ SR., DANIEL	0		0	0	0
Write-In Totals	0		0	0	0
Write-In: Invalid Write-In	0		0	0	0
Not Assigned	0		0	0	0
Total Votes Cast	0		0	0	0
Overvotes	0		0	0	0
Undervotes	0		0	0	0
Contest Totals	0		0	0	0

State Senator Dist. 21

Vote For 1

	TOTAL	VOTE %	Election Day	Provisional	Early Vote
DEM GABALDÓN, ROSANNA	0		0	0	0
Write-In Totals	0		0	0	0
Write-In: Invalid Write-In	0		0	0	0
Not Assigned	0		0	0	0
Total Votes Cast	0		0	0	0
Overvotes	0		0	0	0
Undervotes	0		0	0	0
Contest Totals	0		0	0	0

State Representative Dist. 21

Vote For 2

	TOTAL	VOTE %	Election Day	Provisional	Early Vote
DEM HERNANDEZ, CONSUELO	0		0	0	0
DEM STAHL HAMILTON, STEPHANIE	0		0	0	0
REP KIBBEY, CHRISTOPHER	0		0	0	0
Write-In Totals	0		0	0	0
Write-In: Invalid Write-In 1	0		0	0	0
Write-In: Invalid Write-In 2	0		0	0	0
Not Assigned	0		0	0	0
Total Votes Cast	0		0	0	0
Overvotes	0		0	0	0
Undervotes	0		0	0	0
Contest Totals	0		0	0	0

Summary Results Report
General Election
November 5, 2024

OFFICIAL RESULTS

County of Santa Cruz, State of Arizona

Calabasas 17 17.1

Corporation Commissioner

Vote For 3

	TOTAL	VOTE %	Election Day	Provisional	Early Vote
DEM AGUILAR, YLENIA	0		0	0	0
DEM HILL, JONATHON	0		0	0	0
DEM POLACHECK, JOSHUA	0		0	0	0
REP LOPEZ, RENE	0		0	0	0
REP MARQUEZ PETERSON, LEA	0		0	0	0
REP WALDEN, RACHEL	0		0	0	0
GRN CEASE, MIKE	0		0	0	0
GRN LUXENBERG, NINA	0		0	0	0
Write-In Totals	0		0	0	0
Write-In: Invalid Write-In 3	0		0	0	0
Write-In: DEM BERTONE, FRANK	0		0	0	0
Write-In: Invalid Write-In 1	0		0	0	0
Write-In: Invalid Write-In 2	0		0	0	0
Not Assigned	0		0	0	0
Total Votes Cast	0		0	0	0
Overvotes	0		0	0	0
Undervotes	0		0	0	0
Contest Totals	0		0	0	0

Board of Supervisors Dist. 2

Vote For 1

	TOTAL	VOTE %	Election Day	Provisional	Early Vote
DEM MOLERA, RUDY "BUGS"	0		0	0	0
REP NAVARRO, GERARD "GERRY"	0		0	0	0
IND LUCERO, GREG	0		0	0	0
Write-In Totals	0		0	0	0
Write-In: Invalid Write-In	0		0	0	0
Write-In: IND BENOIST,	0		0	0	0
Not Assigned	0		0	0	0
Total Votes Cast	0		0	0	0
Overvotes	0		0	0	0
Undervotes	0		0	0	0
Contest Totals	0		0	0	0

County Assessor

Vote For 1

	TOTAL	VOTE %	Election Day	Provisional	Early Vote
DEM RAMOS, PABLO A.	0		0	0	0
Write-In Totals	0		0	0	0
Write-In: Invalid Write-In	0		0	0	0
Not Assigned	0		0	0	0
Total Votes Cast	0		0	0	0
Overvotes	0		0	0	0
Undervotes	0		0	0	0
Contest Totals	0		0	0	0

Calabasas 17 17.1

County Attorney

Vote For 1

	TOTAL	VOTE %	Election Day	Provisional	Early Vote
DEM SILVA, GEORGE	0		0	0	0
Write-In Totals	0		0	0	0
Write-In: Invalid Write-In	0		0	0	0
Not Assigned	0		0	0	0
Total Votes Cast	0		0	0	0
Overvotes	0		0	0	0
Undervotes	0		0	0	0
Contest Totals	0		0	0	0

County Recorder

Vote For 1

	TOTAL	VOTE %	Election Day	Provisional	Early Vote
DEM MORENO, ANA "ANITA"	0		0	0	0
Write-In Totals	0		0	0	0
Write-In: Invalid Write-In	0		0	0	0
Not Assigned	0		0	0	0
Total Votes Cast	0		0	0	0
Overvotes	0		0	0	0
Undervotes	0		0	0	0
Contest Totals	0		0	0	0

County School Superintendent

Vote For 1

	TOTAL	VOTE %	Election Day	Provisional	Early Vote
DEM VELÀSQUEZ, ALFREDO I.	0		0	0	0
Write-In Totals	0		0	0	0
Write-In: Invalid Write-In	0		0	0	0
Not Assigned	0		0	0	0
Total Votes Cast	0		0	0	0
Overvotes	0		0	0	0
Undervotes	0		0	0	0
Contest Totals	0		0	0	0

County Sheriff

Vote For 1

	TOTAL	VOTE %	Election Day	Provisional	Early Vote
DEM HATHAWAY, DAVID	0		0	0	0
IND ARNOLD, TRAVIS	0		0	0	0
Write-In Totals	0		0	0	0
Write-In: Invalid Write-In	0		0	0	0
Not Assigned	0		0	0	0
Total Votes Cast	0		0	0	0
Overvotes	0		0	0	0
Undervotes	0		0	0	0
Contest Totals	0		0	0	0

Calabasas 17 17.1

County Treasurer

Vote For 1

	TOTAL	VOTE %	Election Day	Provisional	Early Vote
DEM PAZ, ALEJANDRO	0		0	0	0
Write-In Totals	0		0	0	0
Write-In: Invalid Write-In	0		0	0	0
Write-In: IND ROMERO, CAROLA	0		0	0	0
Not Assigned	0		0	0	0
Total Votes Cast	0		0	0	0
Overvotes	0		0	0	0
Undervotes	0		0	0	0
Contest Totals	0		0	0	0

Justice of the Peace

Vote For 1

	TOTAL	VOTE %	Election Day	Provisional	Early Vote
DEM OLAIZ, ADRIANA	0		0	0	0
IND SEDGWICK, RACHAEL	0		0	0	0
Write-In Totals	0		0	0	0
Write-In: Invalid Write-In	0		0	0	0
Not Assigned	0		0	0	0
Total Votes Cast	0		0	0	0
Overvotes	0		0	0	0
Undervotes	0		0	0	0
Contest Totals	0		0	0	0

Retain Justice Bolick

Vote For 1

	TOTAL	VOTE %	Election Day	Provisional	Early Vote
YES	0		0	0	0
NO	0		0	0	0
Total Votes Cast	0		0	0	0
Overvotes	0		0	0	0
Undervotes	0		0	0	0
Contest Totals	0		0	0	0

Retain Justice King

Vote For 1

	TOTAL	VOTE %	Election Day	Provisional	Early Vote
YES	0		0	0	0
NO	0		0	0	0
Total Votes Cast	0		0	0	0
Overvotes	0		0	0	0
Undervotes	0		0	0	0
Contest Totals	0		0	0	0

Calabasas 17 17.1

Judge of the Superior Court Div. 2

Vote For 1

	TOTAL	VOTE %	Election Day	Provisional	Early Vote
ORTEGA, LILIANA	0		0	0	0
Write-In Totals	0		0	0	0
Write-In: Invalid Write-In	0		0	0	0
Not Assigned	0		0	0	0
Total Votes Cast	0		0	0	0
Overvotes	0		0	0	0
Undervotes	0		0	0	0
Contest Totals	0		0	0	0

NUSD#1 Board Member

Vote For 3

	TOTAL	VOTE %	Election Day	Provisional	Early Vote
DOYLE, JOHN	0		0	0	0
HOLMAN, DIANNA	0		0	0	0
LÓPEZ, CÉSAR	0		0	0	0
LUCERO, GREG	0		0	0	0
QUINTERO, MAYRA	0		0	0	0
RUIZ, MANUEL "MANNY"	0		0	0	0
Write-In Totals	0		0	0	0
Write-In: Invalid Write-In 1	0		0	0	0
Write-In: Invalid Write-In 2	0		0	0	0
Write-In: Invalid Write-In 3	0		0	0	0
Not Assigned	0		0	0	0
Total Votes Cast	0		0	0	0
Overvotes	0		0	0	0
Undervotes	0		0	0	0
Contest Totals	0		0	0	0

Proposition 133

Vote For 1

	TOTAL	VOTE %	Election Day	Provisional	Early Vote
YES	0		0	0	0
NO	0		0	0	0
Total Votes Cast	0		0	0	0
Overvotes	0		0	0	0
Undervotes	0		0	0	0
Contest Totals	0		0	0	0

Calabasas 17 17.1

Proposition 134
Vote For 1

	TOTAL	VOTE %	Election Day	Provisional	Early Vote
YES	0		0	0	0
NO	0		0	0	0
Total Votes Cast	0		0	0	0
Overvotes	0		0	0	0
Undervotes	0		0	0	0
Contest Totals	0		0	0	0

Proposition 135
Vote For 1

	TOTAL	VOTE %	Election Day	Provisional	Early Vote
YES	0		0	0	0
NO	0		0	0	0
Total Votes Cast	0		0	0	0
Overvotes	0		0	0	0
Undervotes	0		0	0	0
Contest Totals	0		0	0	0

Proposition 136
Vote For 1

	TOTAL	VOTE %	Election Day	Provisional	Early Vote
YES	0		0	0	0
NO	0		0	0	0
Total Votes Cast	0		0	0	0
Overvotes	0		0	0	0
Undervotes	0		0	0	0
Contest Totals	0		0	0	0

Proposition 137
Vote For 1

	TOTAL	VOTE %	Election Day	Provisional	Early Vote
YES	0		0	0	0
NO	0		0	0	0
Total Votes Cast	0		0	0	0
Overvotes	0		0	0	0
Undervotes	0		0	0	0
Contest Totals	0		0	0	0

Calabasas 17 17.1

Proposition 138

Vote For 1

	TOTAL	VOTE %	Election Day	Provisional	Early Vote
YES	0		0	0	0
NO	0		0	0	0
Total Votes Cast	0		0	0	0
Overvotes	0		0	0	0
Undervotes	0		0	0	0
Contest Totals	0		0	0	0

Proposition 139

Vote For 1

	TOTAL	VOTE %	Election Day	Provisional	Early Vote
YES	0		0	0	0
NO	0		0	0	0
Total Votes Cast	0		0	0	0
Overvotes	0		0	0	0
Undervotes	0		0	0	0
Contest Totals	0		0	0	0

Proposition 140

Vote For 1

	TOTAL	VOTE %	Election Day	Provisional	Early Vote
YES	0		0	0	0
NO	0		0	0	0
Total Votes Cast	0		0	0	0
Overvotes	0		0	0	0
Undervotes	0		0	0	0
Contest Totals	0		0	0	0

Proposition 311

Vote For 1

	TOTAL	VOTE %	Election Day	Provisional	Early Vote
YES	0		0	0	0
NO	0		0	0	0
Total Votes Cast	0		0	0	0
Overvotes	0		0	0	0
Undervotes	0		0	0	0
Contest Totals	0		0	0	0

Calabasas 17 17.1

Proposition 312
Vote For 1

	TOTAL	VOTE %	Election Day	Provisional	Early Vote
YES	0		0	0	0
NO	0		0	0	0
Total Votes Cast	0		0	0	0
Overvotes	0		0	0	0
Undervotes	0		0	0	0
Contest Totals	0		0	0	0

Proposition 313
Vote For 1

	TOTAL	VOTE %	Election Day	Provisional	Early Vote
YES	0		0	0	0
NO	0		0	0	0
Total Votes Cast	0		0	0	0
Overvotes	0		0	0	0
Undervotes	0		0	0	0
Contest Totals	0		0	0	0

Proposition 314
Vote For 1

	TOTAL	VOTE %	Election Day	Provisional	Early Vote
YES	0		0	0	0
NO	0		0	0	0
Total Votes Cast	0		0	0	0
Overvotes	0		0	0	0
Undervotes	0		0	0	0
Contest Totals	0		0	0	0

Proposition 315
Vote For 1

	TOTAL	VOTE %	Election Day	Provisional	Early Vote
YES	0		0	0	0
NO	0		0	0	0
Total Votes Cast	0		0	0	0
Overvotes	0		0	0	0
Undervotes	0		0	0	0
Contest Totals	0		0	0	0

Calabasas 17 17.2/17.3/17.4

Statistics

	TOTAL	Election Provisional	Early Vote	Day
Registered Voters - Total	3,468			
Ballots Cast - Total	2,105	572	15	1,518
Ballots Cast - Blank	89	39	1	49
Voter Turnout - Total	60.70%			

Presidential Electors

Vote For 1

	TOTAL	VOTE %	Election Provisional	Early Vote	Day
DEM HARRIS/WALZ	1,195	57.20%	269	6	920
REP TRUMP/VANCE	870	41.65%	288	9	573
LBT OLIVER/TER MAAT	14	0.67%	4	0	10
GRN STEIN/WARE	7	0.34%	4	0	3
Write-In Totals	3	0.14%	0	0	3
Write-In: Invalid Write-In	3	0.14%	0	0	3
Write-In: CON SKOUSEN/COMBS	0	0.00%	0	0	0
Write-In: IND AYYADURAI/ELLIS	0	0.00%	0	0	0
Write-In: NON	0	0.00%	0	0	0
Write-In: PSL DE LA	0	0.00%	0	0	0
Write-In: IND SHELTON/SERRA	0	0.00%	0	0	0
Not Assigned	0	0.00%	0	0	0
Total Votes Cast	2,089	100.00%	565	15	1,509
Overvotes	8		6	0	2
Undervotes	8		1	0	7
Contest Totals	2,105		572	15	1,518

U.S. Senator

Vote For 1

	TOTAL	VOTE %	Election Provisional	Early Vote	Day
DEM GALLEGOS, RUBEN	1,300	63.23%	320	8	972
REP LAKE, KARI	685	33.32%	210	6	469
GRN QUINTANA, EDUARDO	70	3.40%	22	0	48
Write-In Totals	1	0.05%	1	0	0
Write-In: Invalid Write-In	1	0.05%	1	0	0
Write-In: REP PROSSER, JANNIE "JANNIE"	0	0.00%	0	0	0
Write-In: LBT WILLIAMS, SARAH	0	0.00%	0	0	0
Write-In: IND BECKETT,	0	0.00%	0	0	0
Write-In: IND SANDERS,	0	0.00%	0	0	0
Write-In: NON BOZIC, DAVID	0	0.00%	0	0	0
Write-In: NON PETTY, SHAWN	0	0.00%	0	0	0
Write-In: UAT RODRIGUEZ,	0	0.00%	0	0	0
Not Assigned	0	0.00%	0	0	0
Total Votes Cast	2,056	100.00%	553	14	1,489
Overvotes	0		0	0	0
Undervotes	49		19	1	29
Contest Totals	2,105		572	15	1,518

Summary Results Report

General Election

November 5, 2024

OFFICIAL RESULTS

County of Santa Cruz, State of Arizona

Calabasas 17 17.2/17.3/17.4

U.S. Representative in Congress Dist. 7

Vote For 1

	TOTAL	VOTE %	Election Day	Provisional	Early Vote
DEM GRIJALVA, RAÚL M.	1,305	63.94%	332	9	964
REP BUTIEREZ SR., DANIEL	732	35.86%	214	5	513
Write-In Totals	4	0.20%	1	0	3
Write-In: Invalid Write-In	4	0.20%	1	0	3
Not Assigned	0	0.00%	0	0	0
Total Votes Cast	2,041	100.00%	547	14	1,480
Overvotes	0		0	0	0
Undervotes	64		25	1	38
Contest Totals	2,105		572	15	1,518

State Senator Dist. 21

Vote For 1

	TOTAL	VOTE %	Election Day	Provisional	Early Vote
DEM GABALDÓN, ROSANNA	1,654	96.84%	425	14	1,215
Write-In Totals	54	3.16%	20	0	34
Write-In: Invalid Write-In	54	3.16%	20	0	34
Not Assigned	0	0.00%	0	0	0
Total Votes Cast	1,708	100.00%	445	14	1,249
Overvotes	0		0	0	0
Undervotes	397		127	1	269
Contest Totals	2,105		572	15	1,518

State Representative Dist. 21

Vote For 2

	TOTAL	VOTE %	Election Day	Provisional	Early Vote
DEM HERNANDEZ, CONSUELO	1,271	44.07%	313	8	950
DEM STAHL HAMILTON, STEPHANIE	845	29.30%	159	6	680
REP KIBBEY, CHRISTOPHER	759	26.32%	237	7	515
Write-In Totals	9	0.31%	3	0	6
Write-In: Invalid Write-In 1	9	0.31%	3	0	6
Write-In: Invalid Write-In 2	0	0.00%	0	0	0
Not Assigned	0	0.00%	0	0	0
Total Votes Cast	2,884	100.00%	712	21	2,151
Overvotes	2		2	0	0
Undervotes	1,324		430	9	885
Contest Totals	4,210		1,144	30	3,036

Summary Results Report
General Election
November 5, 2024

OFFICIAL RESULTS

County of Santa Cruz, State of Arizona

Calabasas 17 17.2/17.3/17.4

Corporation Commissioner

Vote For 3

	TOTAL	VOTE %	Election Day	Provisional	Early Vote
DEM AGUILAR, YLENIA	1,099	23.99%	235	8	856
DEM HILL, JONATHON	796	17.37%	157	4	635
DEM POLACHECK, JOSHUA	805	17.57%	147	4	654
REP LOPEZ, RENE	722	15.76%	232	7	483
REP MARQUEZ PETERSON, LEA	492	10.74%	116	4	372
REP WALDEN, RACHEL	541	11.81%	143	2	396
GRN CEASE, MIKE	70	1.53%	18	0	52
GRN LUXENBERG, NINA	55	1.20%	9	1	45
Write-In Totals	2	0.04%	1	0	1
Write-In: Invalid Write-In 1	2	0.04%	1	0	1
Write-In: Invalid Write-In 3	0	0.00%	0	0	0
Write-In: DEM BERTONE, FRANK	0	0.00%	0	0	0
Write-In: Invalid Write-In 2	0	0.00%	0	0	0
Not Assigned	0	0.00%	0	0	0
Total Votes Cast	4,582	100.00%	1,058	30	3,494
Overvotes	3		3	0	0
Undervotes	1,730		655	15	1,060
Contest Totals	6,315		1,716	45	4,554

Board of Supervisors Dist. 2

Vote For 1

	TOTAL	VOTE %	Election Day	Provisional	Early Vote
DEM MOLERA, RUDY "BUGS"	1,017	50.00%	280	10	727
REP NAVARRO, GERARD "GERRY"	744	36.58%	217	3	524
IND LUCERO, GREG	264	12.98%	58	1	205
Write-In Totals	9	0.44%	1	0	8
Write-In: Invalid Write-In	8	0.39%	1	0	7
Write-In: IND BENOIST,	1	0.05%	0	0	1
Not Assigned	0	0.00%	0	0	0
Total Votes Cast	2,034	100.00%	556	14	1,464
Overvotes	11		2	0	9
Undervotes	60		14	1	45
Contest Totals	2,105		572	15	1,518

County Assessor

Vote For 1

	TOTAL	VOTE %	Election Day	Provisional	Early Vote
DEM RAMOS, PABLO A.	1,714	97.28%	451	14	1,249
Write-In Totals	48	2.72%	17	0	31
Write-In: Invalid Write-In	48	2.72%	17	0	31
Not Assigned	0	0.00%	0	0	0
Total Votes Cast	1,762	100.00%	468	14	1,280
Overvotes	0		0	0	0
Undervotes	343		104	1	238
Contest Totals	2,105		572	15	1,518

Calabasas 17 17.2/17.3/17.4

County Attorney

Vote For 1

	TOTAL	VOTE %	Election Provisional Day	Early Vote	
DEM SILVA, GEORGE	1,701	97.31%	458	13	1,230
Write-In Totals	47	2.69%	13	0	34
Write-In: Invalid Write-In	47	2.69%	13	0	34
Not Assigned	0	0.00%	0	0	0
Total Votes Cast	1,748	100.00%	471	13	1,264
Overvotes	1		1	0	0
Undervotes	356		100	2	254
Contest Totals	2,105		572	15	1,518

County Recorder

Vote For 1

	TOTAL	VOTE %	Election Provisional Day	Early Vote	
DEM MORENO, ANA "ANITA"	1,765	97.84%	464	13	1,288
Write-In Totals	39	2.16%	13	0	26
Write-In: Invalid Write-In	39	2.16%	13	0	26
Not Assigned	0	0.00%	0	0	0
Total Votes Cast	1,804	100.00%	477	13	1,314
Overvotes	0		0	0	0
Undervotes	301		95	2	204
Contest Totals	2,105		572	15	1,518

County School Superintendent

Vote For 1

	TOTAL	VOTE %	Election Provisional Day	Early Vote	
DEM VELÁSQUEZ, ALFREDO I.	1,733	98.02%	468	13	1,252
Write-In Totals	35	1.98%	12	0	23
Write-In: Invalid Write-In	35	1.98%	12	0	23
Not Assigned	0	0.00%	0	0	0
Total Votes Cast	1,768	100.00%	480	13	1,275
Overvotes	0		0	0	0
Undervotes	337		92	2	243
Contest Totals	2,105		572	15	1,518

County Sheriff

Vote For 1

	TOTAL	VOTE %	Election Provisional Day	Early Vote	
DEM HATHAWAY, DAVID	1,249	62.76%	334	10	905
IND ARNOLD, TRAVIS	731	36.73%	193	4	534
Write-In Totals	10	0.50%	1	0	9
Write-In: Invalid Write-In	10	0.50%	1	0	9
Not Assigned	0	0.00%	0	0	0
Total Votes Cast	1,990	100.00%	528	14	1,448
Overvotes	0		0	0	0
Undervotes	115		44	1	70
Contest Totals	2,105		572	15	1,518

Calabasas 17 17.2/17.3/17.4

County Treasurer

Vote For 1

	TOTAL	VOTE %	Election Day	Provisional	Early Vote
DEM PAZ, ALEJANDRO	1,701	92.85%	454	13	1,234
Write-In Totals	131	7.15%	31	1	99
Write-In: IND ROMERO, CAROLA	97	5.29%	20	1	76
Write-In: Invalid Write-In	34	1.86%	11	0	23
Not Assigned	0	0.00%	0	0	0
Total Votes Cast	1,832	100.00%	485	14	1,333
Overvotes	0		0	0	0
Undervotes	273		87	1	185
Contest Totals	2,105		572	15	1,518

Justice of the Peace

Vote For 1

	TOTAL	VOTE %	Election Day	Provisional	Early Vote
DEM OLAIZ, ADRIANA	1,350	69.05%	358	12	980
IND SEDGWICK, RACHAEL	582	29.77%	154	2	426
Write-In Totals	23	1.18%	8	0	15
Write-In: Invalid Write-In	23	1.18%	8	0	15
Not Assigned	0	0.00%	0	0	0
Total Votes Cast	1,955	100.00%	520	14	1,421
Overvotes	0		0	0	0
Undervotes	150		52	1	97
Contest Totals	2,105		572	15	1,518

Retain Justice Bolick

Vote For 1

	TOTAL	VOTE %	Election Day	Provisional	Early Vote
YES	1,160	62.80%	319	7	834
NO	687	37.20%	174	5	508
Total Votes Cast	1,847	100.00%	493	12	1,342
Overvotes	0		0	0	0
Undervotes	258		79	3	176
Contest Totals	2,105		572	15	1,518

Retain Justice King

Vote For 1

	TOTAL	VOTE %	Election Day	Provisional	Early Vote
YES	1,167	64.02%	331	7	829
NO	656	35.98%	152	5	499
Total Votes Cast	1,823	100.00%	483	12	1,328
Overvotes	0		0	0	0
Undervotes	282		89	3	190
Contest Totals	2,105		572	15	1,518

Calabasas 17 17.2/17.3/17.4

Judge of the Superior Court Div. 2

Vote For 1

	TOTAL	VOTE %	Election Day	Provisional	Early Vote
ORTEGA, LILIANA	1,725	98.91%	463	11	1,251
Write-In Totals	19	1.09%	12	0	7
Write-In: Invalid Write-In	19	1.09%	12	0	7
Not Assigned	0	0.00%	0	0	0
Total Votes Cast	1,744	100.00%	475	11	1,258
Overvotes	0		0	0	0
Undervotes	361		97	4	260
Contest Totals	2,105		572	15	1,518

SCV#35 Board Member

Vote For 2

	TOTAL	VOTE %	Election Day	Provisional	Early Vote
BEACH, BRAD	856	27.95%	184	4	668
COOK, DOUGLAS	250	8.16%	70	2	178
FREDERICK, LARRY	377	12.31%	85	3	289
GUERRERO, BEN	715	23.34%	206	5	504
KRAMER, JOEL	842	27.49%	203	7	632
Write-In Totals	23	0.75%	7	0	16
Write-In: Invalid Write-In 1	19	0.62%	6	0	13
Write-In: Invalid Write-In 2	4	0.13%	1	0	3
Not Assigned	0	0.00%	0	0	0
Total Votes Cast	3,063	100.00%	755	21	2,287
Overvotes	24		6	0	18
Undervotes	1,123		383	9	731
Contest Totals	4,210		1,144	30	3,036

Proposition 133

Vote For 1

	TOTAL	VOTE %	Election Day	Provisional	Early Vote
YES	783	40.70%	235	5	543
NO	1,141	59.30%	262	8	871
Total Votes Cast	1,924	100.00%	497	13	1,414
Overvotes	0		0	0	0
Undervotes	181		75	2	104
Contest Totals	2,105		572	15	1,518

Proposition 134




Vote For 1

	TOTAL	VOTE %	Election Day	Provisional	Early Vote
YES	806	42.27%	229	6	571
NO	1,101	57.73%	258	7	836
Total Votes Cast	1,907	100.00%	487	13	1,407
Overvotes	0		0	0	0
Undervotes	198		85	2	111
Contest Totals	2,105		572	15	1,518

Calabasas 17 17.2/17.3/17.4




Proposition 135

Vote For 1

	TOTAL	VOTE %	Election Day	Provisional	Early Vote
YES	812	42.67% 	232	6	574
NO	1,091	57.33% 	252	7	832
Total Votes Cast	1,903	100.00% 	484	13	1,406
Overvotes	0		0	0	0
Undervotes	202		88	2	112
Contest Totals	2,105		572	15	1,518




Proposition 136

Vote For 1

	TOTAL	VOTE %	Election Day	Provisional	Early Vote
YES	698	36.62% 	215	5	478
NO	1,208	63.38% 	268	8	932
Total Votes Cast	1,906	100.00% 	483	13	1,410
Overvotes	0		0	0	0
Undervotes	199		89	2	108
Contest Totals	2,105		572	15	1,518




Proposition 137

Vote For 1

	TOTAL	VOTE %	Election Day	Provisional	Early Vote
YES	579	30.35% 	183	4	392
NO	1,329	69.65% 	302	9	1,018
Total Votes Cast	1,908	100.00% 	485	13	1,410
Overvotes	0		0	0	0
Undervotes	197		87	2	108
Contest Totals	2,105		572	15	1,518

Proposition 138




Vote For 1

	TOTAL	VOTE %	Election Day	Provisional	Early Vote
YES	397	20.51% 	133	3	261
NO	1,539	79.49% 	362	10	1,167
Total Votes Cast	1,936	100.00% 	495	13	1,428
Overvotes	1		1	0	0
Undervotes	168		76	2	90
Contest Totals	2,105		572	15	1,518

Calabasas 17 17.2/17.3/17.4




Proposition 139

Vote For 1

	TOTAL	VOTE %	Election Day	Provisional	Early Vote
YES	1,235	62.69% 	303	7	925
NO	735	37.31% 	205	6	524
Total Votes Cast	1,970	100.00% 	508	13	1,449
Overvotes	1		0	0	1
Undervotes	134		64	2	68
Contest Totals	2,105		572	15	1,518




Proposition 140

Vote For 1

	TOTAL	VOTE %	Election Day	Provisional	Early Vote
YES	1,074	55.48% 	293	3	778
NO	862	44.52% 	202	10	650
Total Votes Cast	1,936	100.00% 	495	13	1,428
Overvotes	1		0	0	1
Undervotes	168		77	2	89
Contest Totals	2,105		572	15	1,518




Proposition 311

Vote For 1

	TOTAL	VOTE %	Election Day	Provisional	Early Vote
YES	1,421	72.10% 	398	12	1,011
NO	550	27.90% 	127	1	422
Total Votes Cast	1,971	100.00% 	525	13	1,433
Overvotes	1		0	0	1
Undervotes	124		47	2	75
Contest Totals	2,096		572	15	1,509

Proposition 312




Vote For 1

	TOTAL	VOTE %	Election Day	Provisional	Early Vote
YES	1,188	61.46% 	351	8	829
NO	745	38.54% 	158	5	582
Total Votes Cast	1,933	100.00% 	509	13	1,411
Overvotes	0		0	0	0
Undervotes	163		63	2	98
Contest Totals	2,096		572	15	1,509

Calabasas 17 17.2/17.3/17.4




Proposition 313

Vote For 1

	TOTAL	VOTE %	Election Day	Provisional	Early Vote
YES	1,274	65.20% 	363	7	904
NO	680	34.80% 	146	6	528
Total Votes Cast	1,954	100.00% 	509	13	1,432
Overvotes	0		0	0	0
Undervotes	142		63	2	77
Contest Totals	2,096		572	15	1,509




Proposition 314

Vote For 1

	TOTAL	VOTE %	Election Day	Provisional	Early Vote
YES	1,148	58.81% 	323	8	817
NO	804	41.19% 	187	5	612
Total Votes Cast	1,952	100.00% 	510	13	1,429
Overvotes	0		0	0	0
Undervotes	144		62	2	80
Contest Totals	2,096		572	15	1,509




Proposition 315

Vote For 1

	TOTAL	VOTE %	Election Day	Provisional	Early Vote
YES	790	41.23% 	236	7	547
NO	1,126	58.77% 	266	6	854
Total Votes Cast	1,916	100.00% 	502	13	1,401
Overvotes	1		1	0	0
Undervotes	179		69	2	108
Contest Totals	2,096		572	15	1,509

SCV#35 Override Cont.

Vote For 1

	TOTAL	VOTE %	Election Day	Provisional	Early Vote
OVERRIDE CONT. YES	1,115	57.39% 	316	8	791
OVERRIDE CONT. NO	828	42.61% 	197	5	626
Total Votes Cast	1,943	100.00% 	513	13	1,417
Overvotes	1		0	0	1
Undervotes	152		59	2	91
Contest Totals	2,096		572	15	1,509

Summary Results Report
General Election
November 5, 2024

OFFICIAL RESULTS

County of Santa Cruz, State of Arizona

Nogales 18 18.1

Statistics	TOTAL	Election Day	Provisional	Early Vote
Registered Voters - Total	621			
Ballots Cast - Total	439	111	2	326
Ballots Cast - Blank	16	6	0	10
Voter Turnout - Total	70.69%			

Presidential Electors

Vote For 1

	TOTAL	VOTE %	Election Day	Provisional	Early Vote
DEM HARRIS/WALZ	278	64.50%	51	1	226
REP TRUMP/VANCE	148	34.34%	56	1	91
LBT OLIVER/TER MAAT	1	0.23%	0	0	1
GRN STEIN/WARE	3	0.70%	1	0	2
Write-In Totals	1	0.23%	0	0	1
Write-In: Invalid Write-In	1	0.23%	0	0	1
Write-In: CON SKOUSEN/COMBS	0	0.00%	0	0	0
Write-In: IND AYYADURAI/ELLIS	0	0.00%	0	0	0
Write-In: NON	0	0.00%	0	0	0
Write-In: PSL DE LA	0	0.00%	0	0	0
Write-In: IND SHELTON/SERRA	0	0.00%	0	0	0
Not Assigned	0	0.00%	0	0	0
Total Votes Cast	431	100.00%	108	2	321
Overvotes	5		1	0	4
Undervotes	3		2	0	1
Contest Totals	439		111	2	326

U.S. Senator

Vote For 1

	TOTAL	VOTE %	Election Day	Provisional	Early Vote
DEM GALLEGOS, RUBEN	291	67.05%	54	1	236
REP LAKE, KARI	130	29.95%	50	1	79
GRN QUINTANA, EDUARDO	12	2.76%	6	0	6
Write-In Totals	1	0.23%	0	0	1
Write-In: Invalid Write-In	1	0.23%	0	0	1
Write-In: REP PROSSER, JANNIE "JANNIE"	0	0.00%	0	0	0
Write-In: LBT WILLIAMS, SARAH	0	0.00%	0	0	0
Write-In: IND BECKETT,	0	0.00%	0	0	0
Write-In: IND SANDERS,	0	0.00%	0	0	0
Write-In: NON BOZIC, DAVID	0	0.00%	0	0	0
Write-In: NON PETTY, SHAWN	0	0.00%	0	0	0
Write-In: UAT RODRIGUEZ,	0	0.00%	0	0	0
Not Assigned	0	0.00%	0	0	0
Total Votes Cast	434	100.00%	110	2	322
Overvotes	0		0	0	0
Undervotes	5		1	0	4
Contest Totals	439		111	2	326

Nogales 18 18.1

U.S. Representative in Congress Dist. 7

Vote For 1

	TOTAL	VOTE %	Election Day	Provisional	Early Vote
DEM GRIJALVA, RAÚL M.	299	69.86%	62	1	236
REP BUTIEREZ SR., DANIEL	128	29.91%	46	1	81
Write-In Totals	1	0.23%	0	0	1
Write-In: Invalid Write-In	1	0.23%	0	0	1
Not Assigned	0	0.00%	0	0	0
Total Votes Cast	428	100.00%	108	2	318
Overvotes	0		0	0	0
Undervotes	11		3	0	8
Contest Totals	439		111	2	326

State Senator Dist. 21

Vote For 1

	TOTAL	VOTE %	Election Day	Provisional	Early Vote
DEM GABALDÓN, ROSANNA	335	95.17%	67	1	267
Write-In Totals	17	4.83%	10	0	7
Write-In: Invalid Write-In	17	4.83%	10	0	7
Not Assigned	0	0.00%	0	0	0
Total Votes Cast	352	100.00%	77	1	274
Overvotes	0		0	0	0
Undervotes	87		34	1	52
Contest Totals	439		111	2	326

State Representative Dist. 21

Vote For 2

	TOTAL	VOTE %	Election Day	Provisional	Early Vote
DEM HERNANDEZ, CONSUELO	277	44.11%	56	1	220
DEM STAHL HAMILTON, STEPHANIE	210	33.44%	35	1	174
REP KIBBEY, CHRISTOPHER	137	21.82%	50	1	86
Write-In Totals	4	0.64%	3	0	1
Write-In: Invalid Write-In 1	4	0.64%	3	0	1
Write-In: Invalid Write-In 2	0	0.00%	0	0	0
Not Assigned	0	0.00%	0	0	0
Total Votes Cast	628	100.00%	144	3	481
Overvotes	2		0	0	2
Undervotes	248		78	1	169
Contest Totals	878		222	4	652

Summary Results Report
General Election
November 5, 2024

OFFICIAL RESULTS

County of Santa Cruz, State of Arizona

Nogales 18 18.1

Corporation Commissioner

Vote For 3

	TOTAL	VOTE %	Election Day	Provisional	Early Vote
DEM AGUILAR, YLENIA	243	23.25%	38	1	204
DEM HILL, JONATHON	202	19.33%	31	1	170
DEM POLACHECK, JOSHUA	199	19.04%	29	1	169
REP LOPEZ, RENE	153	14.64%	53	0	100
REP MARQUEZ PETERSON, LEA	114	10.91%	36	0	78
REP WALDEN, RACHEL	108	10.33%	37	1	70
GRN CEASE, MIKE	11	1.05%	4	0	7
GRN LUXENBERG, NINA	15	1.44%	4	0	11
Write-In Totals	0	0.00%	0	0	0
Write-In: Invalid Write-In 3	0	0.00%	0	0	0
Write-In: DEM BERTONE, FRANK	0	0.00%	0	0	0
Write-In: Invalid Write-In 1	0	0.00%	0	0	0
Write-In: Invalid Write-In 2	0	0.00%	0	0	0
Not Assigned	0	0.00%	0	0	0
Total Votes Cast	1,045	100.00%	232	4	809
Overvotes	6		3	0	3
Undervotes	266		98	2	166
Contest Totals	1,317		333	6	978

Board of Supervisors Dist. 1

Vote For 1

	TOTAL	VOTE %	Election Day	Provisional	Early Vote
DEM DAVIS, LUIS CARLOS	219	51.53%	44	0	175
REP MELENDEZ, MIKE	101	23.76%	36	0	65
IND PARRA JR., LUIS "LOUIE"	102	24.00%	30	2	70
Write-In Totals	3	0.71%	0	0	3
Write-In: Invalid Write-In	3	0.71%	0	0	3
Not Assigned	0	0.00%	0	0	0
Total Votes Cast	425	100.00%	110	2	313
Overvotes	3		0	0	3
Undervotes	11		1	0	10
Contest Totals	439		111	2	326

County Assessor

Vote For 1

	TOTAL	VOTE %	Election Day	Provisional	Early Vote
DEM RAMOS, PABLO A.	337	95.47%	80	1	256
Write-In Totals	16	4.53%	6	0	10
Write-In: Invalid Write-In	16	4.53%	6	0	10
Not Assigned	0	0.00%	0	0	0
Total Votes Cast	353	100.00%	86	1	266
Overvotes	0		0	0	0
Undervotes	86		25	1	60
Contest Totals	439		111	2	326

Summary Results Report
General Election
November 5, 2024

OFFICIAL RESULTS

County of Santa Cruz, State of Arizona

Nogales 18 18.1

County Attorney

Vote For 1

	TOTAL	VOTE %	Election Day	Provisional	Early Vote
DEM SILVA, GEORGE	340	96.59%	77	2	261
Write-In Totals	12	3.41%	6	0	6
Write-In: Invalid Write-In	12	3.41%	6	0	6
Not Assigned	0	0.00%	0	0	0
Total Votes Cast	352	100.00%	83	2	267
Overvotes	0		0	0	0
Undervotes	87		28	0	59
Contest Totals	439		111	2	326

County Recorder

Vote For 1

	TOTAL	VOTE %	Election Day	Provisional	Early Vote
DEM MORENO, ANA "ANITA"	368	97.10%	85	2	281
Write-In Totals	11	2.90%	6	0	5
Write-In: Invalid Write-In	11	2.90%	6	0	5
Not Assigned	0	0.00%	0	0	0
Total Votes Cast	379	100.00%	91	2	286
Overvotes	0		0	0	0
Undervotes	60		20	0	40
Contest Totals	439		111	2	326

County School Superintendent

Vote For 1

	TOTAL	VOTE %	Election Day	Provisional	Early Vote
DEM VELÁSQUEZ, ALFREDO I.	381	98.70%	93	2	286
Write-In Totals	5	1.30%	2	0	3
Write-In: Invalid Write-In	5	1.30%	2	0	3
Not Assigned	0	0.00%	0	0	0
Total Votes Cast	386	100.00%	95	2	289
Overvotes	0		0	0	0
Undervotes	53		16	0	37
Contest Totals	439		111	2	326

County Sheriff

Vote For 1

	TOTAL	VOTE %	Election Day	Provisional	Early Vote
DEM HATHAWAY, DAVID	297	71.91%	56	1	240
IND ARNOLD, TRAVIS	114	27.60%	43	1	70
Write-In Totals	2	0.48%	0	0	2
Write-In: Invalid Write-In	2	0.48%	0	0	2
Not Assigned	0	0.00%	0	0	0
Total Votes Cast	413	100.00%	99	2	312
Overvotes	0		0	0	0
Undervotes	26		12	0	14
Contest Totals	439		111	2	326

Summary Results Report
General Election
November 5, 2024

OFFICIAL RESULTS

County of Santa Cruz, State of Arizona

Nogales 18 18.1

County Treasurer

Vote For 1

	TOTAL	VOTE %	Election Day	Provisional	Early Vote
DEM PAZ, ALEJANDRO	344	92.47%	76	1	267
Write-In Totals	28	7.53%	11	1	16
Write-In: IND ROMERO, CAROLA	22	5.91%	7	1	14
Write-In: Invalid Write-In	6	1.61%	4	0	2
Not Assigned	0	0.00%	0	0	0
Total Votes Cast	372	100.00%	87	2	283
Overvotes	0		0	0	0
Undervotes	67		24	0	43
Contest Totals	439		111	2	326

Justice of the Peace

Vote For 1

	TOTAL	VOTE %	Election Day	Provisional	Early Vote
DEM OLAIZ, ADRIANA	273	66.42%	58	2	213
IND SEDGWICK, RACHAEL	128	31.14%	46	0	82
Write-In Totals	10	2.43%	1	0	9
Write-In: Invalid Write-In	10	2.43%	1	0	9
Not Assigned	0	0.00%	0	0	0
Total Votes Cast	411	100.00%	105	2	304
Overvotes	0		0	0	0
Undervotes	28		6	0	22
Contest Totals	439		111	2	326

Retain Justice Bolick

Vote For 1

	TOTAL	VOTE %	Election Day	Provisional	Early Vote
YES	216	58.38%	59	0	157
NO	154	41.62%	33	1	120
Total Votes Cast	370	100.00%	92	1	277
Overvotes	0		0	0	0
Undervotes	69		19	1	49
Contest Totals	439		111	2	326

Retain Justice King

Vote For 1

	TOTAL	VOTE %	Election Day	Provisional	Early Vote
YES	213	56.95%	60	0	153
NO	161	43.05%	36	1	124
Total Votes Cast	374	100.00%	96	1	277
Overvotes	1		1	0	0
Undervotes	64		14	1	49
Contest Totals	439		111	2	326

Nogales 18 18.1

Judge of the Superior Court Div. 2

Vote For 1

	TOTAL	VOTE %	Election Day	Provisional	Early Vote
ORTEGA, LILIANA	346	98.02%	80	2	264
Write-In Totals	7	1.98%	3	0	4
Write-In: Invalid Write-In	7	1.98%	3	0	4
Not Assigned	0	0.00%	0	0	0
Total Votes Cast	353	100.00%	83	2	268
Overvotes	0		0	0	0
Undervotes	86		28	0	58
Contest Totals	439		111	2	326

NUSD#1 Board Member

Vote For 3

	TOTAL	VOTE %	Election Day	Provisional	Early Vote
DOYLE, JOHN	164	16.32%	47	1	116
HOLMAN, DIANNA	185	18.41%	42	0	143
LÓPEZ, CÉSAR	171	17.01%	40	1	130
LUCERO, GREG	153	15.22%	39	0	114
QUINTERO, MAYRA	170	16.92%	32	1	137
RUIZ, MANUEL "MANNY"	153	15.22%	30	1	122
Write-In Totals	9	0.90%	3	0	6
Write-In: Invalid Write-In 1	3	0.30%	1	0	2
Write-In: Invalid Write-In 2	3	0.30%	1	0	2
Write-In: Invalid Write-In 3	3	0.30%	1	0	2
Not Assigned	0	0.00%	0	0	0
Total Votes Cast	1,005	100.00%	233	4	768
Overvotes	0		0	0	0
Undervotes	312		100	2	210
Contest Totals	1,317		333	6	978

Proposition 133

Vote For 1

	TOTAL	VOTE %	Election Day	Provisional	Early Vote
YES	153	37.78%	54	0	99
NO	252	62.22%	47	2	203
Total Votes Cast	405	100.00%	101	2	302
Overvotes	0		0	0	0
Undervotes	34		10	0	24
Contest Totals	439		111	2	326

Nogales 18 18.1

Proposition 134

Vote For 1

	TOTAL	VOTE %	Election Day	Provisional	Early Vote
YES	170	42.18% <div><div></div></div>	59	1	110
NO	233	57.82% <div><div></div></div>	39	1	193
Total Votes Cast	403	100.00% <div><div></div></div>	98	2	303
Overvotes	0		0	0	0
Undervotes	36		13	0	23
Contest Totals	439		111	2	326

Proposition 135

Vote For 1

	TOTAL	VOTE %	Election Day	Provisional	Early Vote
YES	149	37.06% <div><div></div></div>	48	1	100
NO	253	62.94% <div><div></div></div>	48	1	204
Total Votes Cast	402	100.00% <div><div></div></div>	96	2	304
Overvotes	0		0	0	0
Undervotes	37		15	0	22
Contest Totals	439		111	2	326

Proposition 136

Vote For 1

	TOTAL	VOTE %	Election Day	Provisional	Early Vote
YES	126	31.66% <div><div></div></div>	40	1	85
NO	272	68.34% <div><div></div></div>	55	1	216
Total Votes Cast	398	100.00% <div><div></div></div>	95	2	301
Overvotes	0		0	0	0
Undervotes	41		16	0	25
Contest Totals	439		111	2	326

Proposition 137




Vote For 1

	TOTAL	VOTE %	Election Day	Provisional	Early Vote
YES	110	27.30% <div><div></div></div>	40	0	70
NO	293	72.70% <div><div></div></div>	55	1	237
Total Votes Cast	403	100.00% <div><div></div></div>	95	1	307
Overvotes	0		0	0	0
Undervotes	36		16	1	19
Contest Totals	439		111	2	326

Nogales 18 18.1




Proposition 138

Vote For 1

	TOTAL	VOTE %	Election Day	Provisional	Early Vote
YES	100	24.33% 	36	1	63
NO	311	75.67% 	64	1	246
Total Votes Cast	411	100.00% 	100	2	309
Overvotes	0		0	0	0
Undervotes	28		11	0	17
Contest Totals	439		111	2	326




Proposition 139

Vote For 1

	TOTAL	VOTE %	Election Day	Provisional	Early Vote
YES	283	68.36% 	62	1	220
NO	131	31.64% 	39	1	91
Total Votes Cast	414	100.00% 	101	2	311
Overvotes	0		0	0	0
Undervotes	25		10	0	15
Contest Totals	439		111	2	326




Proposition 140

Vote For 1

	TOTAL	VOTE %	Election Day	Provisional	Early Vote
YES	204	50.87% 	54	1	149
NO	197	49.13% 	42	0	155
Total Votes Cast	401	100.00% 	96	1	304
Overvotes	0		0	0	0
Undervotes	38		15	1	22
Contest Totals	439		111	2	326

Proposition 311




Vote For 1

	TOTAL	VOTE %	Election Day	Provisional	Early Vote
YES	293	71.12% 	75	1	217
NO	119	28.88% 	26	0	93
Total Votes Cast	412	100.00% 	101	1	310
Overvotes	0		0	0	0
Undervotes	23		10	1	12
Contest Totals	435		111	2	322

Nogales 18 18.1




Proposition 312

Vote For 1

	TOTAL	VOTE %	Election Day	Provisional	Early Vote
YES	230	56.93% 	70	1	159
NO	174	43.07% 	31	0	143
Total Votes Cast	404	100.00% 	101	1	302
Overvotes	0		0	0	0
Undervotes	31		10	1	20
Contest Totals	435		111	2	322




Proposition 313

Vote For 1

	TOTAL	VOTE %	Election Day	Provisional	Early Vote
YES	277	67.23% 	66	2	209
NO	135	32.77% 	37	0	98
Total Votes Cast	412	100.00% 	103	2	307
Overvotes	0		0	0	0
Undervotes	23		8	0	15
Contest Totals	435		111	2	322




Proposition 314

Vote For 1

	TOTAL	VOTE %	Election Day	Provisional	Early Vote
YES	245	59.76% 	67	1	177
NO	165	40.24% 	35	0	130
Total Votes Cast	410	100.00% 	102	1	307
Overvotes	0		0	0	0
Undervotes	25		9	1	15
Contest Totals	435		111	2	322

Proposition 315

Vote For 1

	TOTAL	VOTE %	Election Day	Provisional	Early Vote
YES	151	37.75% 	49	1	101
NO	249	62.25% 	50	0	199
Total Votes Cast	400	100.00% 	99	1	300
Overvotes	0		0	0	0
Undervotes	35		12	1	22
Contest Totals	435		111	2	322

Summary Results Report
General Election
November 5, 2024

OFFICIAL RESULTS

County of Santa Cruz, State of Arizona

Baca 19 19.1/19.7

Statistics	TOTAL	Election Day	Provisional	Early Vote
Registered Voters - Total	10			
Ballots Cast - Total	10	2	0	8
Ballots Cast - Blank	1	0	0	1
Voter Turnout - Total	100.00%			

Presidential Electors

Vote For 1

	TOTAL	VOTE %	Election Day	Provisional	Early Vote
DEM HARRIS/WALZ	5	62.50%	1	0	4
REP TRUMP/VANCE	3	37.50%	1	0	2
LBT OLIVER/TER MAAT	0	0.00%	0	0	0
GRN STEIN/WARE	0	0.00%	0	0	0
Write-In Totals	0	0.00%	0	0	0
Write-In: CON SKOUSEN/COMBS	0	0.00%	0	0	0
Write-In: Invalid Write-In	0	0.00%	0	0	0
Write-In: IND AYYADURAI/ELLIS	0	0.00%	0	0	0
Write-In: NON	0	0.00%	0	0	0
Write-In: PSL DE LA	0	0.00%	0	0	0
Write-In: IND SHELTON/SERRA	0	0.00%	0	0	0
Not Assigned	0	0.00%	0	0	0
Total Votes Cast	8	100.00%	2	0	6
Overvotes	1		0	0	1
Undervotes	1		0	0	1
Contest Totals	10		2	0	8

U.S. Senator

Vote For 1

	TOTAL	VOTE %	Election Day	Provisional	Early Vote
DEM GALLEGOS, RUBEN	7	77.78%	2	0	5
REP LAKE, KARI	2	22.22%	0	0	2
GRN QUINTANA, EDUARDO	0	0.00%	0	0	0
Write-In Totals	0	0.00%	0	0	0
Write-In: Invalid Write-In	0	0.00%	0	0	0
Write-In: REP PROSSER, JANNIE "JANNIE"	0	0.00%	0	0	0
Write-In: LBT WILLIAMS, SARAH	0	0.00%	0	0	0
Write-In: IND BECKETT,	0	0.00%	0	0	0
Write-In: IND SANDERS,	0	0.00%	0	0	0
Write-In: NON BOZIC, DAVID	0	0.00%	0	0	0
Write-In: NON PETTY, SHAWN	0	0.00%	0	0	0
Write-In: UAT RODRIGUEZ,	0	0.00%	0	0	0
Not Assigned	0	0.00%	0	0	0
Total Votes Cast	9	100.00%	2	0	7
Overvotes	0		0	0	0
Undervotes	1		0	0	1
Contest Totals	10		2	0	8

Summary Results Report

General Election

November 5, 2024

OFFICIAL RESULTS

County of Santa Cruz, State of Arizona

Baca 19 19.1/19.7

U.S. Representative in Congress Dist. 7

Vote For 1

	TOTAL	VOTE %	Election Day	Provisional	Early Vote
DEM GRIJALVA, RAÚL M.	8	88.89%	2	0	6
REP BUTIEREZ SR., DANIEL	1	11.11%	0	0	1
Write-In Totals	0	0.00%	0	0	0
Write-In: Invalid Write-In	0	0.00%	0	0	0
Not Assigned	0	0.00%	0	0	0
Total Votes Cast	9	100.00%	2	0	7
Overvotes	0		0	0	0
Undervotes	1		0	0	1
Contest Totals	10		2	0	8

State Senator Dist. 21

Vote For 1

	TOTAL	VOTE %	Election Day	Provisional	Early Vote
DEM GABALDÓN, ROSANNA	9	100.00%	2	0	7
Write-In Totals	0	0.00%	0	0	0
Write-In: Invalid Write-In	0	0.00%	0	0	0
Not Assigned	0	0.00%	0	0	0
Total Votes Cast	9	100.00%	2	0	7
Overvotes	0		0	0	0
Undervotes	1		0	0	1
Contest Totals	10		2	0	8

State Representative Dist. 21

Vote For 2

	TOTAL	VOTE %	Election Day	Provisional	Early Vote
DEM HERNANDEZ, CONSUELO	8	57.14%	2	0	6
DEM STAHL HAMILTON, STEPHANIE	5	35.71%	2	0	3
REP KIBBEY, CHRISTOPHER	1	7.14%	0	0	1
Write-In Totals	0	0.00%	0	0	0
Write-In: Invalid Write-In 1	0	0.00%	0	0	0
Write-In: Invalid Write-In 2	0	0.00%	0	0	0
Not Assigned	0	0.00%	0	0	0
Total Votes Cast	14	100.00%	4	0	10
Overvotes	0		0	0	0
Undervotes	6		0	0	6
Contest Totals	20		4	0	16

Summary Results Report
General Election
November 5, 2024

OFFICIAL RESULTS

County of Santa Cruz, State of Arizona

Baca 19 19.1/19.7

Corporation Commissioner

Vote For 3

	TOTAL	VOTE %	Election Day	Provisional	Early Vote
DEM AGUILAR, YLENIA	7	28.00%	2	0	5
DEM HILL, JONATHON	6	24.00%	2	0	4
DEM POLACHECK, JOSHUA	4	16.00%	0	0	4
REP LOPEZ, RENE	4	16.00%	2	0	2
REP MARQUEZ PETERSON, LEA	1	4.00%	0	0	1
REP WALDEN, RACHEL	2	8.00%	0	0	2
GRN CEASE, MIKE	1	4.00%	0	0	1
GRN LUXENBERG, NINA	0	0.00%	0	0	0
Write-In Totals	0	0.00%	0	0	0
Write-In: Invalid Write-In 3	0	0.00%	0	0	0
Write-In: DEM BERTONE, FRANK	0	0.00%	0	0	0
Write-In: Invalid Write-In 1	0	0.00%	0	0	0
Write-In: Invalid Write-In 2	0	0.00%	0	0	0
Not Assigned	0	0.00%	0	0	0
Total Votes Cast	25	100.00%	6	0	19
Overvotes	0		0	0	0
Undervotes	5		0	0	5
Contest Totals	30		6	0	24

Board of Supervisors Dist. 3

Vote For 1

	TOTAL	VOTE %	Election Day	Provisional	Early Vote
DEM FANNING, JOHN	8	88.89%	2	0	6
REP JEREZ, JESUS V.	1	11.11%	0	0	1
Write-In Totals	0	0.00%	0	0	0
Write-In: Invalid Write-In	0	0.00%	0	0	0
Not Assigned	0	0.00%	0	0	0
Total Votes Cast	9	100.00%	2	0	7
Overvotes	0		0	0	0
Undervotes	1		0	0	1
Contest Totals	10		2	0	8

County Assessor

Vote For 1

	TOTAL	VOTE %	Election Day	Provisional	Early Vote
DEM RAMOS, PABLO A.	8	100.00%	2	0	6
Write-In Totals	0	0.00%	0	0	0
Write-In: Invalid Write-In	0	0.00%	0	0	0
Not Assigned	0	0.00%	0	0	0
Total Votes Cast	8	100.00%	2	0	6
Overvotes	0		0	0	0
Undervotes	2		0	0	2
Contest Totals	10		2	0	8

Summary Results Report
General Election
November 5, 2024

OFFICIAL RESULTS

County of Santa Cruz, State of Arizona

Baca 19 19.1/19.7

County Attorney

Vote For 1

	TOTAL	VOTE %	Election Day	Provisional	Early Vote
DEM SILVA, GEORGE	7	100.00%	2	0	5
Write-In Totals	0	0.00%	0	0	0
Write-In: Invalid Write-In	0	0.00%	0	0	0
Not Assigned	0	0.00%	0	0	0
Total Votes Cast	7	100.00%	2	0	5
Overvotes	0		0	0	0
Undervotes	3		0	0	3
Contest Totals	10		2	0	8

County Recorder

Vote For 1

	TOTAL	VOTE %	Election Day	Provisional	Early Vote
DEM MORENO, ANA "ANITA"	9	100.00%	2	0	7
Write-In Totals	0	0.00%	0	0	0
Write-In: Invalid Write-In	0	0.00%	0	0	0
Not Assigned	0	0.00%	0	0	0
Total Votes Cast	9	100.00%	2	0	7
Overvotes	0		0	0	0
Undervotes	1		0	0	1
Contest Totals	10		2	0	8

County School Superintendent

Vote For 1

	TOTAL	VOTE %	Election Day	Provisional	Early Vote
DEM VELÁSQUEZ, ALFREDO I.	8	88.89%	2	0	6
Write-In Totals	1	11.11%	0	0	1
Write-In: Invalid Write-In	1	11.11%	0	0	1
Not Assigned	0	0.00%	0	0	0
Total Votes Cast	9	100.00%	2	0	7
Overvotes	0		0	0	0
Undervotes	1		0	0	1
Contest Totals	10		2	0	8

County Sheriff

Vote For 1

	TOTAL	VOTE %	Election Day	Provisional	Early Vote
DEM HATHAWAY, DAVID	5	55.56%	1	0	4
IND ARNOLD, TRAVIS	3	33.33%	0	0	3
Write-In Totals	1	11.11%	1	0	0
Write-In: Invalid Write-In	1	11.11%	1	0	0
Not Assigned	0	0.00%	0	0	0
Total Votes Cast	9	100.00%	2	0	7
Overvotes	0		0	0	0
Undervotes	1		0	0	1
Contest Totals	10		2	0	8

Summary Results Report
General Election
November 5, 2024

OFFICIAL RESULTS

County of Santa Cruz, State of Arizona

Baca 19 19.1/19.7

County Treasurer

Vote For 1

	TOTAL	VOTE %	Election Day	Provisional	Early Vote
DEM PAZ, ALEJANDRO	9	100.00%	2	0	7
Write-In Totals	0	0.00%	0	0	0
Write-In: Invalid Write-In	0	0.00%	0	0	0
Write-In: IND ROMERO, CAROLA	0	0.00%	0	0	0
Not Assigned	0	0.00%	0	0	0
Total Votes Cast	9	100.00%	2	0	7
Overvotes	0		0	0	0
Undervotes	1		0	0	1
Contest Totals	10		2	0	8

Justice of the Peace

Vote For 1

	TOTAL	VOTE %	Election Day	Provisional	Early Vote
DEM OLAIZ, ADRIANA	6	75.00%	2	0	4
IND SEDGWICK, RACHAEL	2	25.00%	0	0	2
Write-In Totals	0	0.00%	0	0	0
Write-In: Invalid Write-In	0	0.00%	0	0	0
Not Assigned	0	0.00%	0	0	0
Total Votes Cast	8	100.00%	2	0	6
Overvotes	0		0	0	0
Undervotes	2		0	0	2
Contest Totals	10		2	0	8

Retain Justice Bolick

Vote For 1

	TOTAL	VOTE %	Election Day	Provisional	Early Vote
YES	7	70.00%	2	0	5
NO	3	30.00%	0	0	3
Total Votes Cast	10	100.00%	2	0	8
Overvotes	0		0	0	0
Undervotes	0		0	0	0
Contest Totals	10		2	0	8

Retain Justice King

Vote For 1

	TOTAL	VOTE %	Election Day	Provisional	Early Vote
YES	7	77.78%	2	0	5
NO	2	22.22%	0	0	2
Total Votes Cast	9	100.00%	2	0	7
Overvotes	0		0	0	0
Undervotes	1		0	0	1
Contest Totals	10		2	0	8

Baca 19 19.1/19.7

Judge of the Superior Court Div. 2

Vote For 1

	TOTAL	VOTE %	Election Day	Provisional	Early Vote
ORTEGA, LILIANA	8	100.00%	2	0	6
Write-In Totals	0	0.00%	0	0	0
Write-In: Invalid Write-In	0	0.00%	0	0	0
Not Assigned	0	0.00%	0	0	0
Total Votes Cast	8	100.00%	2	0	6
Overvotes	0		0	0	0
Undervotes	2		0	0	2
Contest Totals	10		2	0	8

NUSD#1 Board Member

Vote For 3

	TOTAL	VOTE %	Election Day	Provisional	Early Vote
DOYLE, JOHN	5	22.73%	1	0	4
HOLMAN, DIANNA	3	13.64%	0	0	3
LÓPEZ, CÉSAR	4	18.18%	2	0	2
LUCERO, GREG	4	18.18%	2	0	2
QUINTERO, MAYRA	2	9.09%	0	0	2
RUIZ, MANUEL "MANNY"	4	18.18%	1	0	3
Write-In Totals	0	0.00%	0	0	0
Write-In: Invalid Write-In 1	0	0.00%	0	0	0
Write-In: Invalid Write-In 2	0	0.00%	0	0	0
Write-In: Invalid Write-In 3	0	0.00%	0	0	0
Not Assigned	0	0.00%	0	0	0
Total Votes Cast	22	100.00%	6	0	16
Overvotes	0		0	0	0
Undervotes	8		0	0	8
Contest Totals	30		6	0	24

Proposition 133

Vote For 1

	TOTAL	VOTE %	Election Day	Provisional	Early Vote
YES	2	25.00%	1	0	1
NO	6	75.00%	1	0	5
Total Votes Cast	8	100.00%	2	0	6
Overvotes	0		0	0	0
Undervotes	2		0	0	2
Contest Totals	10		2	0	8

Baca 19 19.1/19.7

Proposition 134

Vote For 1

	TOTAL	VOTE %	Election Day	Provisional	Early Vote
YES	4	50.00%	1	0	3
NO	4	50.00%	1	0	3
Total Votes Cast	8	100.00%	2	0	6
Overvotes	0		0	0	0
Undervotes	2		0	0	2
Contest Totals	10		2	0	8

Proposition 135

Vote For 1

	TOTAL	VOTE %	Election Day	Provisional	Early Vote
YES	2	25.00%	1	0	1
NO	6	75.00%	1	0	5
Total Votes Cast	8	100.00%	2	0	6
Overvotes	0		0	0	0
Undervotes	2		0	0	2
Contest Totals	10		2	0	8

Proposition 136

Vote For 1

	TOTAL	VOTE %	Election Day	Provisional	Early Vote
YES	2	28.57%	0	0	2
NO	5	71.43%	1	0	4
Total Votes Cast	7	100.00%	1	0	6
Overvotes	0		0	0	0
Undervotes	3		1	0	2
Contest Totals	10		2	0	8

Proposition 137




Vote For 1

	TOTAL	VOTE %	Election Day	Provisional	Early Vote
YES	1	16.67%	0	0	1
NO	5	83.33%	1	0	4
Total Votes Cast	6	100.00%	1	0	5
Overvotes	0		0	0	0
Undervotes	4		1	0	3
Contest Totals	10		2	0	8

Baca 19 19.1/19.7




Proposition 138

Vote For 1

	TOTAL	VOTE %	Election Day	Provisional	Early Vote
YES	2	25.00% 	0	0	2
NO	6	75.00% 	2	0	4
Total Votes Cast	8	100.00% 	2	0	6
Overvotes	0		0	0	0
Undervotes	2		0	0	2
Contest Totals	10		2	0	8




Proposition 139

Vote For 1

	TOTAL	VOTE %	Election Day	Provisional	Early Vote
YES	6	75.00% 	2	0	4
NO	2	25.00% 	0	0	2
Total Votes Cast	8	100.00% 	2	0	6
Overvotes	0		0	0	0
Undervotes	2		0	0	2
Contest Totals	10		2	0	8




Proposition 140

Vote For 1

	TOTAL	VOTE %	Election Day	Provisional	Early Vote
YES	2	25.00% 	1	0	1
NO	6	75.00% 	1	0	5
Total Votes Cast	8	100.00% 	2	0	6
Overvotes	0		0	0	0
Undervotes	2		0	0	2
Contest Totals	10		2	0	8

Proposition 311




Vote For 1

	TOTAL	VOTE %	Election Day	Provisional	Early Vote
YES	4	50.00% 	1	0	3
NO	4	50.00% 	1	0	3
Total Votes Cast	8	100.00% 	2	0	6
Overvotes	0		0	0	0
Undervotes	2		0	0	2
Contest Totals	10		2	0	8

Baca 19 19.1/19.7




Proposition 312

Vote For 1

	TOTAL	VOTE %	Election Day	Provisional	Early Vote
YES	4	50.00% 	1	0	3
NO	4	50.00% 	1	0	3
Total Votes Cast	8	100.00% 	2	0	6
Overvotes	0		0	0	0
Undervotes	2		0	0	2
Contest Totals	10		2	0	8




Proposition 313

Vote For 1

	TOTAL	VOTE %	Election Day	Provisional	Early Vote
YES	5	62.50% 	2	0	3
NO	3	37.50% 	0	0	3
Total Votes Cast	8	100.00% 	2	0	6
Overvotes	0		0	0	0
Undervotes	2		0	0	2
Contest Totals	10		2	0	8




Proposition 314

Vote For 1

	TOTAL	VOTE %	Election Day	Provisional	Early Vote
YES	2	22.22% 	1	0	1
NO	7	77.78% 	1	0	6
Total Votes Cast	9	100.00% 	2	0	7
Overvotes	0		0	0	0
Undervotes	1		0	0	1
Contest Totals	10		2	0	8

Proposition 315

Vote For 1

	TOTAL	VOTE %	Election Day	Provisional	Early Vote
YES	3	37.50% 	1	0	2
NO	5	62.50% 	1	0	4
Total Votes Cast	8	100.00% 	2	0	6
Overvotes	0		0	0	0
Undervotes	2		0	0	2
Contest Totals	10		2	0	8

Summary Results Report
General Election
November 5, 2024

OFFICIAL RESULTS

County of Santa Cruz, State of Arizona

Baca 19 19.2/19.3

Statistics	TOTAL	Election Day	Provisional	Early Vote
Registered Voters - Total	735			
Ballots Cast - Total	418	130	1	287
Ballots Cast - Blank	9	4	0	5
Voter Turnout - Total	56.87%			

Presidential Electors

Vote For 1

	TOTAL	VOTE %	Election Day	Provisional	Early Vote
DEM HARRIS/WALZ	249	60.44%	66	0	183
REP TRUMP/VANCE	159	38.59%	60	1	98
LBT OLIVER/TER MAAT	3	0.73%	1	0	2
GRN STEIN/WARE	1	0.24%	0	0	1
Write-In Totals	0	0.00%	0	0	0
Write-In: CON SKOUSEN/COMBS	0	0.00%	0	0	0
Write-In: Invalid Write-In	0	0.00%	0	0	0
Write-In: IND AYYADURAI/ELLIS	0	0.00%	0	0	0
Write-In: NON	0	0.00%	0	0	0
Write-In: PSL DE LA	0	0.00%	0	0	0
Write-In: IND SHELTON/SERRA	0	0.00%	0	0	0
Not Assigned	0	0.00%	0	0	0
Total Votes Cast	412	100.00%	127	1	284
Overvotes	5		3	0	2
Undervotes	1		0	0	1
Contest Totals	418		130	1	287

U.S. Senator

Vote For 1

	TOTAL	VOTE %	Election Day	Provisional	Early Vote
DEM GALLEGOS, RUBEN	288	70.07%	83	0	205
REP LAKE, KARI	111	27.01%	36	1	74
GRN QUINTANA, EDUARDO	11	2.68%	5	0	6
Write-In Totals	1	0.24%	0	0	1
Write-In: Invalid Write-In	1	0.24%	0	0	1
Write-In: REP PROSSER, JANNIE "JANNIE"	0	0.00%	0	0	0
Write-In: LBT WILLIAMS, SARAH	0	0.00%	0	0	0
Write-In: IND BECKETT,	0	0.00%	0	0	0
Write-In: IND SANDERS,	0	0.00%	0	0	0
Write-In: NON BOZIC, DAVID	0	0.00%	0	0	0
Write-In: NON PETTY, SHAWN	0	0.00%	0	0	0
Write-In: UAT RODRIGUEZ,	0	0.00%	0	0	0
Not Assigned	0	0.00%	0	0	0
Total Votes Cast	411	100.00%	124	1	286
Overvotes	0		0	0	0
Undervotes	7		6	0	1
Contest Totals	418		130	1	287

Summary Results Report
General Election
November 5, 2024

OFFICIAL RESULTS

County of Santa Cruz, State of Arizona

Baca 19 19.2/19.3

U.S. Representative in Congress Dist. 7

Vote For 1

	TOTAL	VOTE %	Election Day	Provisional	Early Vote
DEM GRIJALVA, RAÚL M.	290	70.73%	84	0	206
REP BUTIEREZ SR., DANIEL	120	29.27%	43	1	76
Write-In Totals	0	0.00%	0	0	0
Write-In: Invalid Write-In	0	0.00%	0	0	0
Not Assigned	0	0.00%	0	0	0
Total Votes Cast	410	100.00%	127	1	282
Overvotes	0		0	0	0
Undervotes	8		3	0	5
Contest Totals	418		130	1	287

State Senator Dist. 21

Vote For 1

	TOTAL	VOTE %	Election Day	Provisional	Early Vote
DEM GABALDÓN, ROSANNA	356	98.89%	108	1	247
Write-In Totals	4	1.11%	1	0	3
Write-In: Invalid Write-In	4	1.11%	1	0	3
Not Assigned	0	0.00%	0	0	0
Total Votes Cast	360	100.00%	109	1	250
Overvotes	0		0	0	0
Undervotes	58		21	0	37
Contest Totals	418		130	1	287

State Representative Dist. 21

Vote For 2

	TOTAL	VOTE %	Election Day	Provisional	Early Vote
DEM HERNANDEZ, CONSUELO	261	44.85%	69	0	192
DEM STAHL HAMILTON, STEPHANIE	199	34.19%	46	0	153
REP KIBBEY, CHRISTOPHER	121	20.79%	49	1	71
Write-In Totals	1	0.17%	0	0	1
Write-In: Invalid Write-In 1	1	0.17%	0	0	1
Write-In: Invalid Write-In 2	0	0.00%	0	0	0
Not Assigned	0	0.00%	0	0	0
Total Votes Cast	582	100.00%	164	1	417
Overvotes	0		0	0	0
Undervotes	254		96	1	157
Contest Totals	836		260	2	574

Summary Results Report
General Election
November 5, 2024

OFFICIAL RESULTS

County of Santa Cruz, State of Arizona

Baca 19 19.2/19.3

Corporation Commissioner

Vote For 3

	TOTAL	VOTE %	Election Day	Provisional	Early Vote
DEM AGUILAR, YLENIA	257	28.68%	75	0	182
DEM HILL, JONATHON	169	18.86%	43	0	126
DEM POLACHECK, JOSHUA	152	16.96%	31	0	121
REP LOPEZ, RENE	130	14.51%	48	1	81
REP MARQUEZ PETERSON, LEA	87	9.71%	27	0	60
REP WALDEN, RACHEL	80	8.93%	25	0	55
GRN CEASE, MIKE	9	1.00%	5	0	4
GRN LUXENBERG, NINA	12	1.34%	3	0	9
Write-In Totals	0	0.00%	0	0	0
Write-In: Invalid Write-In 3	0	0.00%	0	0	0
Write-In: DEM BERTONE, FRANK	0	0.00%	0	0	0
Write-In: Invalid Write-In 1	0	0.00%	0	0	0
Write-In: Invalid Write-In 2	0	0.00%	0	0	0
Not Assigned	0	0.00%	0	0	0
Total Votes Cast	896	100.00%	257	1	638
Overvotes	0		0	0	0
Undervotes	358		133	2	223
Contest Totals	1,254		390	3	861

Board of Supervisors Dist. 3

Vote For 1

	TOTAL	VOTE %	Election Day	Provisional	Early Vote
DEM FANNING, JOHN	289	70.15%	80	0	209
REP JEREZ, JESUS V.	122	29.61%	47	1	74
Write-In Totals	1	0.24%	1	0	0
Write-In: Invalid Write-In	1	0.24%	1	0	0
Not Assigned	0	0.00%	0	0	0
Total Votes Cast	412	100.00%	128	1	283
Overvotes	0		0	0	0
Undervotes	6		2	0	4
Contest Totals	418		130	1	287

County Assessor

Vote For 1

	TOTAL	VOTE %	Election Day	Provisional	Early Vote
DEM RAMOS, PABLO A.	366	97.86%	112	1	253
Write-In Totals	8	2.14%	3	0	5
Write-In: Invalid Write-In	8	2.14%	3	0	5
Not Assigned	0	0.00%	0	0	0
Total Votes Cast	374	100.00%	115	1	258
Overvotes	0		0	0	0
Undervotes	44		15	0	29
Contest Totals	418		130	1	287

Summary Results Report
General Election
November 5, 2024

OFFICIAL RESULTS

County of Santa Cruz, State of Arizona

Baca 19 19.2/19.3

County Attorney

Vote For 1

	TOTAL	VOTE %	Election Day	Provisional	Early Vote
DEM SILVA, GEORGE	371	97.89%	114	1	256
Write-In Totals	8	2.11%	4	0	4
Write-In: Invalid Write-In	8	2.11%	4	0	4
Not Assigned	0	0.00%	0	0	0
Total Votes Cast	379	100.00%	118	1	260
Overvotes	0		0	0	0
Undervotes	39		12	0	27
Contest Totals	418		130	1	287

County Recorder

Vote For 1

	TOTAL	VOTE %	Election Day	Provisional	Early Vote
DEM MORENO, ANA "ANITA"	381	98.70%	116	1	264
Write-In Totals	5	1.30%	3	0	2
Write-In: Invalid Write-In	5	1.30%	3	0	2
Not Assigned	0	0.00%	0	0	0
Total Votes Cast	386	100.00%	119	1	266
Overvotes	0		0	0	0
Undervotes	32		11	0	21
Contest Totals	418		130	1	287

County School Superintendent

Vote For 1

	TOTAL	VOTE %	Election Day	Provisional	Early Vote
DEM VELÁSQUEZ, ALFREDO I.	374	98.16%	114	1	259
Write-In Totals	7	1.84%	3	0	4
Write-In: Invalid Write-In	7	1.84%	3	0	4
Not Assigned	0	0.00%	0	0	0
Total Votes Cast	381	100.00%	117	1	263
Overvotes	0		0	0	0
Undervotes	37		13	0	24
Contest Totals	418		130	1	287

County Sheriff

Vote For 1

	TOTAL	VOTE %	Election Day	Provisional	Early Vote
DEM HATHAWAY, DAVID	283	69.53%	90	0	193
IND ARNOLD, TRAVIS	123	30.22%	35	1	87
Write-In Totals	1	0.25%	0	0	1
Write-In: Invalid Write-In	1	0.25%	0	0	1
Not Assigned	0	0.00%	0	0	0
Total Votes Cast	407	100.00%	125	1	281
Overvotes	0		0	0	0
Undervotes	11		5	0	6
Contest Totals	418		130	1	287

Baca 19 19.2/19.3

County Treasurer

Vote For 1

	TOTAL	VOTE %	Election Day	Provisional	Early Vote
DEM PAZ, ALEJANDRO	366	93.85%	113	1	252
Write-In Totals	24	6.15%	7	0	17
Write-In: IND ROMERO, CAROLA	20	5.13%	5	0	15
Write-In: Invalid Write-In	4	1.03%	2	0	2
Not Assigned	0	0.00%	0	0	0
Total Votes Cast	390	100.00%	120	1	269
Overvotes	0		0	0	0
Undervotes	28		10	0	18
Contest Totals	418		130	1	287

Justice of the Peace

Vote For 1

	TOTAL	VOTE %	Election Day	Provisional	Early Vote
DEM OLAIZ, ADRIANA	310	76.92%	99	1	210
IND SEDGWICK, RACHAEL	93	23.08%	26	0	67
Write-In Totals	0	0.00%	0	0	0
Write-In: Invalid Write-In	0	0.00%	0	0	0
Not Assigned	0	0.00%	0	0	0
Total Votes Cast	403	100.00%	125	1	277
Overvotes	0		0	0	0
Undervotes	15		5	0	10
Contest Totals	418		130	1	287

Retain Justice Bolick

Vote For 1

	TOTAL	VOTE %	Election Day	Provisional	Early Vote
YES	244	65.42%	74	1	169
NO	129	34.58%	43	0	86
Total Votes Cast	373	100.00%	117	1	255
Overvotes	0		0	0	0
Undervotes	45		13	0	32
Contest Totals	418		130	1	287

Retain Justice King

Vote For 1

	TOTAL	VOTE %	Election Day	Provisional	Early Vote
YES	237	65.11%	71	1	165
NO	127	34.89%	45	0	82
Total Votes Cast	364	100.00%	116	1	247
Overvotes	0		0	0	0
Undervotes	54		14	0	40
Contest Totals	418		130	1	287

Summary Results Report
General Election
November 5, 2024

OFFICIAL RESULTS

County of Santa Cruz, State of Arizona

Baca 19 19.2/19.3

Judge of the Superior Court Div. 2

Vote For 1

	TOTAL	VOTE %	Election Day	Provisional	Early Vote
ORTEGA, LILIANA	372	99.73%	116	1	255
Write-In Totals	1	0.27%	1	0	0
Write-In: Invalid Write-In	1	0.27%	1	0	0
Not Assigned	0	0.00%	0	0	0
Total Votes Cast	373	100.00%	117	1	255
Overvotes	1		1	0	0
Undervotes	44		12	0	32
Contest Totals	418		130	1	287

SCE#28 Board Member

Vote For 3

	TOTAL	VOTE %	Election Day	Provisional	Early Vote
FISH, DANIEL	148	20.85%	44	0	104
GONZALES, DEBBIE	264	37.18%	81	0	183
POTTINGER, CARRIE A.	181	25.49%	50	0	131
WEMLINGER, JOHN	110	15.49%	27	1	82
Write-In Totals	7	0.99%	3	0	4
Write-In: Invalid Write-In 1	3	0.42%	1	0	2
Write-In: Invalid Write-In 2	2	0.28%	1	0	1
Write-In: Invalid Write-In 3	2	0.28%	1	0	1
Not Assigned	0	0.00%	0	0	0
Total Votes Cast	710	100.00%	205	1	504
Overvotes	0		0	0	0
Undervotes	544		185	2	357
Contest Totals	1,254		390	3	861

Proposition 133

Vote For 1

	TOTAL	VOTE %	Election Day	Provisional	Early Vote
YES	181	45.71%	68	1	112
NO	215	54.29%	56	0	159
Total Votes Cast	396	100.00%	124	1	271
Overvotes	0		0	0	0
Undervotes	22		6	0	16
Contest Totals	418		130	1	287

Proposition 134




Vote For 1

	TOTAL	VOTE %	Election Day	Provisional	Early Vote
YES	170	43.81%	66	1	103
NO	218	56.19%	54	0	164
Total Votes Cast	388	100.00%	120	1	267
Overvotes	0		0	0	0
Undervotes	30		10	0	20
Contest Totals	418		130	1	287

Baca 19 19.2/19.3




Proposition 135

Vote For 1

	TOTAL	VOTE %	Election Day	Provisional	Early Vote
YES	176	44.78% 	68	1	107
NO	217	55.22% 	54	0	163
Total Votes Cast	393	100.00% 	122	1	270
Overvotes	0		0	0	0
Undervotes	25		8	0	17
Contest Totals	418		130	1	287




Proposition 136

Vote For 1

	TOTAL	VOTE %	Election Day	Provisional	Early Vote
YES	151	38.82% 	69	1	81
NO	238	61.18% 	52	0	186
Total Votes Cast	389	100.00% 	121	1	267
Overvotes	0		0	0	0
Undervotes	29		9	0	20
Contest Totals	418		130	1	287




Proposition 137

Vote For 1

	TOTAL	VOTE %	Election Day	Provisional	Early Vote
YES	118	30.49% 	47	0	71
NO	269	69.51% 	74	1	194
Total Votes Cast	387	100.00% 	121	1	265
Overvotes	0		0	0	0
Undervotes	31		9	0	22
Contest Totals	418		130	1	287

Proposition 138




Vote For 1

	TOTAL	VOTE %	Election Day	Provisional	Early Vote
YES	88	22.45% 	42	1	45
NO	304	77.55% 	78	0	226
Total Votes Cast	392	100.00% 	120	1	271
Overvotes	0		0	0	0
Undervotes	26		10	0	16
Contest Totals	418		130	1	287

Baca 19 19.2/19.3




Proposition 139

Vote For 1

	TOTAL	VOTE %	Election Day	Provisional	Early Vote
YES	261	64.93% 	73	0	188
NO	141	35.07% 	50	1	90
Total Votes Cast	402	100.00% 	123	1	278
Overvotes	0		0	0	0
Undervotes	16		7	0	9
Contest Totals	418		130	1	287




Proposition 140

Vote For 1

	TOTAL	VOTE %	Election Day	Provisional	Early Vote
YES	214	54.18% 	74	1	139
NO	181	45.82% 	48	0	133
Total Votes Cast	395	100.00% 	122	1	272
Overvotes	0		0	0	0
Undervotes	23		8	0	15
Contest Totals	418		130	1	287




Proposition 311

Vote For 1

	TOTAL	VOTE %	Election Day	Provisional	Early Vote
YES	297	74.06% 	99	1	197
NO	104	25.94% 	26	0	78
Total Votes Cast	401	100.00% 	125	1	275
Overvotes	0		0	0	0
Undervotes	14		5	0	9
Contest Totals	415		130	1	284

Proposition 312




Vote For 1

	TOTAL	VOTE %	Election Day	Provisional	Early Vote
YES	242	60.80% 	83	1	158
NO	156	39.20% 	40	0	116
Total Votes Cast	398	100.00% 	123	1	274
Overvotes	0		0	0	0
Undervotes	17		7	0	10
Contest Totals	415		130	1	284

Baca 19 19.2/19.3




Proposition 313

Vote For 1

	TOTAL	VOTE %	Election Day	Provisional	Early Vote
YES	269	67.93% 	88	1	180
NO	127	32.07% 	34	0	93
Total Votes Cast	396	100.00% 	122	1	273
Overvotes	0		0	0	0
Undervotes	19		8	0	11
Contest Totals	415		130	1	284




Proposition 314

Vote For 1

	TOTAL	VOTE %	Election Day	Provisional	Early Vote
YES	252	63.32% 	88	1	163
NO	146	36.68% 	35	0	111
Total Votes Cast	398	100.00% 	123	1	274
Overvotes	0		0	0	0
Undervotes	17		7	0	10
Contest Totals	415		130	1	284

Proposition 315

Vote For 1

	TOTAL	VOTE %	Election Day	Provisional	Early Vote
YES	159	40.56% 	70	1	88
NO	233	59.44% 	52	0	181
Total Votes Cast	392	100.00% 	122	1	269
Overvotes	0		0	0	0
Undervotes	23		8	0	15
Contest Totals	415		130	1	284

Summary Results Report
General Election
November 5, 2024

OFFICIAL RESULTS

County of Santa Cruz, State of Arizona

Baca 19 19.4/19.5/19.6

Statistics	TOTAL	Election Provisional	Early Vote	Day
Registered Voters - Total	2,435			
Ballots Cast - Total	1,401	369	12	1,020
Ballots Cast - Blank	44	12	1	31
Voter Turnout - Total	57.54%			

Presidential Electors

Vote For 1

	TOTAL	VOTE %	Election Provisional	Early Vote	Day
DEM HARRIS/WALZ	827	59.37%	191	4	632
REP TRUMP/VANCE	548	39.34%	164	8	376
LBT OLIVER/TER MAAT	8	0.57%	5	0	3
GRN STEIN/WARE	3	0.22%	1	0	2
Write-In Totals	7	0.50%	4	0	3
Write-In: Invalid Write-In	7	0.50%	4	0	3
Write-In: CON SKOUSEN/COMBS	0	0.00%	0	0	0
Write-In: IND AYYADURAI/ELLIS	0	0.00%	0	0	0
Write-In: NON	0	0.00%	0	0	0
Write-In: PSL DE LA	0	0.00%	0	0	0
Write-In: IND SHELTON/SERRA	0	0.00%	0	0	0
Not Assigned	0	0.00%	0	0	0
Total Votes Cast	1,393	100.00%	365	12	1,016
Overvotes	6		4	0	2
Undervotes	2		0	0	2
Contest Totals	1,401		369	12	1,020

U.S. Senator

Vote For 1

	TOTAL	VOTE %	Election Provisional	Early Vote	Day
DEM GALLEGOS, RUBEN	895	64.86%	218	6	671
REP LAKE, KARI	416	30.14%	126	6	284
GRN QUINTANA, EDUARDO	65	4.71%	17	0	48
Write-In Totals	4	0.29%	2	0	2
Write-In: Invalid Write-In	3	0.22%	1	0	2
Write-In: NON PETTY, SHAWN	1	0.07%	1	0	0
Write-In: REP PROSSER, JANNIE "JANNIE"	0	0.00%	0	0	0
Write-In: LBT WILLIAMS, SARAH	0	0.00%	0	0	0
Write-In: IND BECKETT,	0	0.00%	0	0	0
Write-In: IND SANDERS,	0	0.00%	0	0	0
Write-In: NON BOZIC, DAVID	0	0.00%	0	0	0
Write-In: UAT RODRIGUEZ,	0	0.00%	0	0	0
Not Assigned	0	0.00%	0	0	0
Total Votes Cast	1,380	100.00%	363	12	1,005
Overvotes	0		0	0	0
Undervotes	21		6	0	15
Contest Totals	1,401		369	12	1,020

Summary Results Report
General Election
November 5, 2024

OFFICIAL RESULTS

County of Santa Cruz, State of Arizona

Baca 19 19.4/19.5/19.6

U.S. Representative in Congress Dist. 7

Vote For 1

	TOTAL	VOTE %	Election Day	Provisional	Early Vote
DEM GRIJALVA, RAÚL M.	919	66.74%	224	7	688
REP BUTIEREZ SR., DANIEL	454	32.97%	133	5	316
Write-In Totals	4	0.29%	2	0	2
Write-In: Invalid Write-In	4	0.29%	2	0	2
Not Assigned	0	0.00%	0	0	0
Total Votes Cast	1,377	100.00%	359	12	1,006
Overvotes	0		0	0	0
Undervotes	24		10	0	14
Contest Totals	1,401		369	12	1,020

State Senator Dist. 21

Vote For 1

	TOTAL	VOTE %	Election Day	Provisional	Early Vote
DEM GABALDÓN, ROSANNA	1,120	96.97%	293	8	819
Write-In Totals	35	3.03%	8	1	26
Write-In: Invalid Write-In	35	3.03%	8	1	26
Not Assigned	0	0.00%	0	0	0
Total Votes Cast	1,155	100.00%	301	9	845
Overvotes	0		0	0	0
Undervotes	246		68	3	175
Contest Totals	1,401		369	12	1,020

State Representative Dist. 21

Vote For 2

	TOTAL	VOTE %	Election Day	Provisional	Early Vote
DEM HERNANDEZ, CONSUELO	849	44.13%	202	5	642
DEM STAHL HAMILTON, STEPHANIE	618	32.12%	138	4	476
REP KIBBEY, CHRISTOPHER	451	23.44%	127	7	317
Write-In Totals	6	0.31%	3	0	3
Write-In: Invalid Write-In 1	5	0.26%	2	0	3
Write-In: Invalid Write-In 2	1	0.05%	1	0	0
Not Assigned	0	0.00%	0	0	0
Total Votes Cast	1,924	100.00%	470	16	1,438
Overvotes	0		0	0	0
Undervotes	878		268	8	602
Contest Totals	2,802		738	24	2,040

Summary Results Report
General Election
November 5, 2024

OFFICIAL RESULTS

County of Santa Cruz, State of Arizona

Baca 19 19.4/19.5/19.6

Corporation Commissioner

Vote For 3

	TOTAL	VOTE %	Election Day	Provisional	Early Vote
DEM AGUILAR, YLENIA	813	26.18%	190	6	617
DEM HILL, JONATHON	570	18.36%	124	5	441
DEM POLACHECK, JOSHUA	509	16.39%	108	4	397
REP LOPEZ, RENE	460	14.81%	128	5	327
REP MARQUEZ PETERSON, LEA	348	11.21%	84	2	262
REP WALDEN, RACHEL	324	10.43%	84	3	237
GRN CEASE, MIKE	36	1.16%	8	0	28
GRN LUXENBERG, NINA	41	1.32%	10	0	31
Write-In Totals	4	0.13%	1	0	3
Write-In: Invalid Write-In 1	4	0.13%	1	0	3
Write-In: Invalid Write-In 3	0	0.00%	0	0	0
Write-In: DEM BERTONE, FRANK	0	0.00%	0	0	0
Write-In: Invalid Write-In 2	0	0.00%	0	0	0
Not Assigned	0	0.00%	0	0	0
Total Votes Cast	3,105	100.00%	737	25	2,343
Overvotes	0		0	0	0
Undervotes	1,098		370	11	717
Contest Totals	4,203		1,107	36	3,060

Board of Supervisors Dist. 3

Vote For 1

	TOTAL	VOTE %	Election Day	Provisional	Early Vote
DEM FANNING, JOHN	967	71.10%	231	5	731
REP JEREZ, JESUS V.	388	28.53%	125	7	256
Write-In Totals	5	0.37%	2	0	3
Write-In: Invalid Write-In	5	0.37%	2	0	3
Not Assigned	0	0.00%	0	0	0
Total Votes Cast	1,360	100.00%	358	12	990
Overvotes	0		0	0	0
Undervotes	41		11	0	30
Contest Totals	1,401		369	12	1,020

County Assessor

Vote For 1

	TOTAL	VOTE %	Election Day	Provisional	Early Vote
DEM RAMOS, PABLO A.	1,164	96.84%	315	9	840
Write-In Totals	38	3.16%	8	1	29
Write-In: Invalid Write-In	38	3.16%	8	1	29
Not Assigned	0	0.00%	0	0	0
Total Votes Cast	1,202	100.00%	323	10	869
Overvotes	0		0	0	0
Undervotes	199		46	2	151
Contest Totals	1,401		369	12	1,020

Summary Results Report
General Election
November 5, 2024

OFFICIAL RESULTS

County of Santa Cruz, State of Arizona

Baca 19 19.4/19.5/19.6

County Attorney

Vote For 1

	TOTAL	VOTE %	Election Day	Provisional	Early Vote
DEM SILVA, GEORGE	1,151	97.46%	307	8	836
Write-In Totals	30	2.54%	9	2	19
Write-In: Invalid Write-In	30	2.54%	9	2	19
Not Assigned	0	0.00%	0	0	0
Total Votes Cast	1,181	100.00%	316	10	855
Overvotes	0		0	0	0
Undervotes	220		53	2	165
Contest Totals	1,401		369	12	1,020

County Recorder

Vote For 1

	TOTAL	VOTE %	Election Day	Provisional	Early Vote
DEM MORENO, ANA "ANITA"	1,190	97.86%	311	10	869
Write-In Totals	26	2.14%	8	0	18
Write-In: Invalid Write-In	26	2.14%	8	0	18
Not Assigned	0	0.00%	0	0	0
Total Votes Cast	1,216	100.00%	319	10	887
Overvotes	0		0	0	0
Undervotes	185		50	2	133
Contest Totals	1,401		369	12	1,020

County School Superintendent

Vote For 1

	TOTAL	VOTE %	Election Day	Provisional	Early Vote
DEM VELÁSQUEZ, ALFREDO I.	1,188	98.18%	315	10	863
Write-In Totals	22	1.82%	5	0	17
Write-In: Invalid Write-In	22	1.82%	5	0	17
Not Assigned	0	0.00%	0	0	0
Total Votes Cast	1,210	100.00%	320	10	880
Overvotes	0		0	0	0
Undervotes	191		49	2	140
Contest Totals	1,401		369	12	1,020

County Sheriff

Vote For 1

	TOTAL	VOTE %	Election Day	Provisional	Early Vote
DEM HATHAWAY, DAVID	841	62.62%	212	9	620
IND ARNOLD, TRAVIS	481	35.82%	132	2	347
Write-In Totals	21	1.56%	4	0	17
Write-In: Invalid Write-In	21	1.56%	4	0	17
Not Assigned	0	0.00%	0	0	0
Total Votes Cast	1,343	100.00%	348	11	984
Overvotes	2		1	0	1
Undervotes	56		20	1	35
Contest Totals	1,401		369	12	1,020

Summary Results Report
General Election
November 5, 2024

OFFICIAL RESULTS

County of Santa Cruz, State of Arizona

Baca 19 19.4/19.5/19.6

County Treasurer

Vote For 1

	TOTAL	VOTE %	Election Day	Provisional	Early Vote
DEM PAZ, ALEJANDRO	1,144	92.56% <div><div></div></div>	300	8	836
Write-In Totals	92	7.44% <div><div></div></div>	22	1	69
Write-In: IND ROMERO, CAROLA	69	5.58% <div><div></div></div>	14	0	55
Write-In: Invalid Write-In	23	1.86% <div><div></div></div>	8	1	14
Not Assigned	0	0.00% <div><div></div></div>	0	0	0
Total Votes Cast	1,236	100.00% <div><div></div></div>	322	9	905
Overvotes	1		0	0	1
Undervotes	164		47	3	114
Contest Totals	1,401		369	12	1,020

Justice of the Peace

Vote For 1

	TOTAL	VOTE %	Election Day	Provisional	Early Vote
DEM OLAIZ, ADRIANA	939	71.30% <div><div></div></div>	261	10	668
IND SEDGWICK, RACHAEL	366	27.79% <div><div></div></div>	81	1	284
Write-In Totals	12	0.91% <div><div></div></div>	3	0	9
Write-In: Invalid Write-In	12	0.91% <div><div></div></div>	3	0	9
Not Assigned	0	0.00% <div><div></div></div>	0	0	0
Total Votes Cast	1,317	100.00% <div><div></div></div>	345	11	961
Overvotes	0		0	0	0
Undervotes	84		24	1	59
Contest Totals	1,401		369	12	1,020

Retain Justice Bolick

Vote For 1

	TOTAL	VOTE %	Election Day	Provisional	Early Vote
YES	706	56.84% <div><div></div></div>	206	4	496
NO	536	43.16% <div><div></div></div>	118	4	414
Total Votes Cast	1,242	100.00% <div><div></div></div>	324	8	910
Overvotes	1		0	0	1
Undervotes	158		45	4	109
Contest Totals	1,401		369	12	1,020

Retain Justice King

Vote For 1

	TOTAL	VOTE %	Election Day	Provisional	Early Vote
YES	736	59.55% <div><div></div></div>	226	2	508
NO	500	40.45% <div><div></div></div>	106	6	388
Total Votes Cast	1,236	100.00% <div><div></div></div>	332	8	896
Overvotes	0		0	0	0
Undervotes	165		37	4	124
Contest Totals	1,401		369	12	1,020

Summary Results Report
General Election
November 5, 2024

OFFICIAL RESULTS

County of Santa Cruz, State of Arizona

Baca 19 19.4/19.5/19.6

Judge of the Superior Court Div. 2

Vote For 1

	TOTAL	VOTE %	Election Day	Provisional	Early Vote
ORTEGA, LILIANA	1,165	98.40%	308	8	849
Write-In Totals	19	1.60%	6	1	12
Write-In: Invalid Write-In	19	1.60%	6	1	12
Not Assigned	0	0.00%	0	0	0
Total Votes Cast	1,184	100.00%	314	9	861
Overvotes	0		0	0	0
Undervotes	217		55	3	159
Contest Totals	1,401		369	12	1,020

SCV#35 Board Member

Vote For 2

	TOTAL	VOTE %	Election Day	Provisional	Early Vote
BEACH, BRAD	593	28.62%	117	2	474
COOK, DOUGLAS	242	11.68%	83	5	154
FREDERICK, LARRY	234	11.29%	56	0	178
GUERRERO, BEN	569	27.46%	165	6	398
KRAMER, JOEL	419	20.22%	93	0	326
Write-In Totals	15	0.72%	5	0	10
Write-In: Invalid Write-In 1	11	0.53%	4	0	7
Write-In: Invalid Write-In 2	4	0.19%	1	0	3
Not Assigned	0	0.00%	0	0	0
Total Votes Cast	2,072	100.00%	519	13	1,540
Overvotes	14		2	0	12
Undervotes	716		217	11	488
Contest Totals	2,802		738	24	2,040

Proposition 133

Vote For 1

	TOTAL	VOTE %	Election Day	Provisional	Early Vote
YES	567	43.22%	164	5	398
NO	745	56.78%	168	5	572
Total Votes Cast	1,312	100.00%	332	10	970
Overvotes	0		0	0	0
Undervotes	89		37	2	50
Contest Totals	1,401		369	12	1,020

Proposition 134




Vote For 1

	TOTAL	VOTE %	Election Day	Provisional	Early Vote
YES	575	44.44%	172	8	395
NO	719	55.56%	155	2	562
Total Votes Cast	1,294	100.00%	327	10	957
Overvotes	0		0	0	0
Undervotes	107		42	2	63
Contest Totals	1,401		369	12	1,020

Baca 19 19.4/19.5/19.6




Proposition 135

Vote For 1

	TOTAL	VOTE %	Election Day	Provisional	Early Vote
YES	540	41.80% 	160	3	377
NO	752	58.20% 	167	6	579
Total Votes Cast	1,292	100.00% 	327	9	956
Overvotes	0		0	0	0
Undervotes	109		42	3	64
Contest Totals	1,401		369	12	1,020




Proposition 136

Vote For 1

	TOTAL	VOTE %	Election Day	Provisional	Early Vote
YES	524	40.43% 	154	7	363
NO	772	59.57% 	172	3	597
Total Votes Cast	1,296	100.00% 	326	10	960
Overvotes	0		0	0	0
Undervotes	105		43	2	60
Contest Totals	1,401		369	12	1,020




Proposition 137

Vote For 1

	TOTAL	VOTE %	Election Day	Provisional	Early Vote
YES	424	32.62% 	141	4	279
NO	876	67.38% 	192	5	679
Total Votes Cast	1,300	100.00% 	333	9	958
Overvotes	1		0	0	1
Undervotes	100		36	3	61
Contest Totals	1,401		369	12	1,020

Proposition 138




Vote For 1

	TOTAL	VOTE %	Election Day	Provisional	Early Vote
YES	291	22.01% 	92	1	198
NO	1,031	77.99% 	245	8	778
Total Votes Cast	1,322	100.00% 	337	9	976
Overvotes	0		0	0	0
Undervotes	79		32	3	44
Contest Totals	1,401		369	12	1,020

Baca 19 19.4/19.5/19.6




Proposition 139

Vote For 1

	TOTAL	VOTE %	Election Day	Provisional	Early Vote
YES	874	65.71% 	207	6	661
NO	456	34.29% 	131	5	320
Total Votes Cast	1,330	100.00% 	338	11	981
Overvotes	2		1	0	1
Undervotes	69		30	1	38
Contest Totals	1,401		369	12	1,020




Proposition 140

Vote For 1

	TOTAL	VOTE %	Election Day	Provisional	Early Vote
YES	740	56.19% 	205	7	528
NO	577	43.81% 	134	3	440
Total Votes Cast	1,317	100.00% 	339	10	968
Overvotes	0		0	0	0
Undervotes	84		30	2	52
Contest Totals	1,401		369	12	1,020




Proposition 311

Vote For 1

	TOTAL	VOTE %	Election Day	Provisional	Early Vote
YES	991	74.51% 	265	8	718
NO	339	25.49% 	86	2	251
Total Votes Cast	1,330	100.00% 	351	10	969
Overvotes	0		0	0	0
Undervotes	64		19	2	43
Contest Totals	1,394		370	12	1,012

Proposition 312




Vote For 1

	TOTAL	VOTE %	Election Day	Provisional	Early Vote
YES	811	61.77% 	228	8	575
NO	502	38.23% 	119	2	381
Total Votes Cast	1,313	100.00% 	347	10	956
Overvotes	0		0	0	0
Undervotes	81		23	2	56
Contest Totals	1,394		370	12	1,012

Baca 19 19.4/19.5/19.6




Proposition 313

Vote For 1

	TOTAL	VOTE %	Election Day	Provisional	Early Vote
YES	944	71.52% 	243	7	694
NO	376	28.48% 	101	4	271
Total Votes Cast	1,320	100.00% 	344	11	965
Overvotes	2		1	0	1
Undervotes	72		25	1	46
Contest Totals	1,394		370	12	1,012




Proposition 314

Vote For 1

	TOTAL	VOTE %	Election Day	Provisional	Early Vote
YES	787	59.13% 	207	6	574
NO	544	40.87% 	143	5	396
Total Votes Cast	1,331	100.00% 	350	11	970
Overvotes	0		0	0	0
Undervotes	63		20	1	42
Contest Totals	1,394		370	12	1,012




Proposition 315

Vote For 1

	TOTAL	VOTE %	Election Day	Provisional	Early Vote
YES	511	39.28% 	147	6	358
NO	790	60.72% 	197	3	590
Total Votes Cast	1,301	100.00% 	344	9	948
Overvotes	0		0	0	0
Undervotes	93		26	3	64
Contest Totals	1,394		370	12	1,012

SCV#35 Override Cont.

Vote For 1

	TOTAL	VOTE %	Election Day	Provisional	Early Vote
OVERRIDE CONT. YES	743	56.54% 	228	5	510
OVERRIDE CONT. NO	571	43.46% 	116	4	451
Total Votes Cast	1,314	100.00% 	344	9	961
Overvotes	3		0	0	3
Undervotes	77		26	3	48
Contest Totals	1,394		370	12	1,012

Nogales 20 20.1

Statistics	TOTAL	Election Day	Provisional	Early Vote
Registered Voters - Total	1,265			
Ballots Cast - Total	608	173	5	430
Ballots Cast - Blank	40	24	0	16
Voter Turnout - Total	48.06%			

Presidential Electors

Vote For 1

	TOTAL	VOTE %	Election Day	Provisional	Early Vote
DEM HARRIS/WALZ	412	69.83% <div><div></div></div>	103	3	306
REP TRUMP/VANCE	176	29.83% <div><div></div></div>	67	1	108
LBT OLIVER/TER MAAT	0	0.00% <div><div></div></div>	0	0	0
GRN STEIN/WARE	2	0.34% <div><div></div></div>	1	0	1
Write-In Totals	0	0.00% <div><div></div></div>	0	0	0
Write-In: CON SKOUSEN/COMBS	0	0.00% <div><div></div></div>	0	0	0
Write-In: Invalid Write-In	0	0.00% <div><div></div></div>	0	0	0
Write-In: IND AYYADURAI/ELLIS	0	0.00% <div><div></div></div>	0	0	0
Write-In: NON	0	0.00% <div><div></div></div>	0	0	0
Write-In: PSL DE LA	0	0.00% <div><div></div></div>	0	0	0
Write-In: IND SHELTON/SERRA	0	0.00% <div><div></div></div>	0	0	0
Not Assigned	0	0.00% <div><div></div></div>	0	0	0
Total Votes Cast	590	100.00% <div><div></div></div>	171	4	415
Overvotes	13		2	1	10
Undervotes	5		0	0	5
Contest Totals	608		173	5	430

U.S. Senator

Vote For 1

	TOTAL	VOTE %	Election Day	Provisional	Early Vote
DEM GALLEGO, RUBEN	446	75.08% <div><div></div></div>	116	4	326
REP LAKE, KARI	133	22.39% <div><div></div></div>	48	1	84
GRN QUINTANA, EDUARDO	15	2.53% <div><div></div></div>	4	0	11
Write-In Totals	0	0.00% <div><div></div></div>	0	0	0
Write-In: Invalid Write-In	0	0.00% <div><div></div></div>	0	0	0
Write-In: REP PROSSER, JANNIE "JANNIE"	0	0.00% <div><div></div></div>	0	0	0
Write-In: LBT WILLIAMS, SARAH	0	0.00% <div><div></div></div>	0	0	0
Write-In: IND BECKETT,	0	0.00% <div><div></div></div>	0	0	0
Write-In: IND SANDERS,	0	0.00% <div><div></div></div>	0	0	0
Write-In: NON BOZIC, DAVID	0	0.00% <div><div></div></div>	0	0	0
Write-In: NON PETTY, SHAWN	0	0.00% <div><div></div></div>	0	0	0
Write-In: UAT RODRIGUEZ,	0	0.00% <div><div></div></div>	0	0	0
Not Assigned	0	0.00% <div><div></div></div>	0	0	0
Total Votes Cast	594	100.00% <div><div></div></div>	168	5	421
Overvotes	2		1	0	1
Undervotes	12		4	0	8
Contest Totals	608		173	5	430

Nogales 20 20.1

U.S. Representative in Congress Dist. 7

Vote For 1

	TOTAL	VOTE %	Election Day	Provisional	Early Vote
DEM GRIJALVA, RAÚL M.	456	76.90%	122	4	330
REP BUTIEREZ SR., DANIEL	136	22.93%	47	1	88
Write-In Totals	1	0.17%	0	0	1
Write-In: Invalid Write-In	1	0.17%	0	0	1
Not Assigned	0	0.00%	0	0	0
Total Votes Cast	593	100.00%	169	5	419
Overvotes	1		0	0	1
Undervotes	14		4	0	10
Contest Totals	608		173	5	430

State Senator Dist. 21

Vote For 1

	TOTAL	VOTE %	Election Day	Provisional	Early Vote
DEM GABALDÓN, ROSANNA	497	97.26%	130	4	363
Write-In Totals	14	2.74%	8	0	6
Write-In: Invalid Write-In	14	2.74%	8	0	6
Not Assigned	0	0.00%	0	0	0
Total Votes Cast	511	100.00%	138	4	369
Overvotes	0		0	0	0
Undervotes	97		35	1	61
Contest Totals	608		173	5	430

State Representative Dist. 21

Vote For 2

	TOTAL	VOTE %	Election Day	Provisional	Early Vote
DEM HERNANDEZ, CONSUELO	434	50.47%	105	5	324
DEM STAHL HAMILTON, STEPHANIE	288	33.49%	50	1	237
REP KIBBEY, CHRISTOPHER	138	16.05%	56	1	81
Write-In Totals	0	0.00%	0	0	0
Write-In: Invalid Write-In 1	0	0.00%	0	0	0
Write-In: Invalid Write-In 2	0	0.00%	0	0	0
Not Assigned	0	0.00%	0	0	0
Total Votes Cast	860	100.00%	211	7	642
Overvotes	0		0	0	0
Undervotes	356		135	3	218
Contest Totals	1,216		346	10	860

Summary Results Report
General Election
November 5, 2024

OFFICIAL RESULTS

County of Santa Cruz, State of Arizona

Nogales 20 20.1

Corporation Commissioner

Vote For 3

	TOTAL	VOTE %	Election Day	Provisional	Early Vote
DEM AGUILAR, YLENIA	392	29.21%	89	3	300
DEM HILL, JONATHON	273	20.34%	53	1	219
DEM POLACHECK, JOSHUA	253	18.85%	50	1	202
REP LOPEZ, RENE	168	12.52%	58	1	109
REP MARQUEZ PETERSON, LEA	113	8.42%	25	1	87
REP WALDEN, RACHEL	106	7.90%	31	2	73
GRN CEASE, MIKE	17	1.27%	6	0	11
GRN LUXENBERG, NINA	20	1.49%	11	0	9
Write-In Totals	0	0.00%	0	0	0
Write-In: Invalid Write-In 3	0	0.00%	0	0	0
Write-In: DEM BERTONE, FRANK	0	0.00%	0	0	0
Write-In: Invalid Write-In 1	0	0.00%	0	0	0
Write-In: Invalid Write-In 2	0	0.00%	0	0	0
Not Assigned	0	0.00%	0	0	0
Total Votes Cast	1,342	100.00%	323	9	1,010
Overvotes	0		0	0	0
Undervotes	482		196	6	280
Contest Totals	1,824		519	15	1,290

Board of Supervisors Dist. 1

Vote For 1

	TOTAL	VOTE %	Election Day	Provisional	Early Vote
DEM DAVIS, LUIS CARLOS	355	60.68%	82	3	270
REP MELENDEZ, MIKE	125	21.37%	45	1	79
IND PARRA JR., LUIS "LOUIE"	102	17.44%	38	1	63
Write-In Totals	3	0.51%	0	0	3
Write-In: Invalid Write-In	3	0.51%	0	0	3
Not Assigned	0	0.00%	0	0	0
Total Votes Cast	585	100.00%	165	5	415
Overvotes	1		1	0	0
Undervotes	22		7	0	15
Contest Totals	608		173	5	430

County Assessor

Vote For 1

	TOTAL	VOTE %	Election Day	Provisional	Early Vote
DEM RAMOS, PABLO A.	511	98.08%	137	5	369
Write-In Totals	10	1.92%	2	0	8
Write-In: Invalid Write-In	10	1.92%	2	0	8
Not Assigned	0	0.00%	0	0	0
Total Votes Cast	521	100.00%	139	5	377
Overvotes	0		0	0	0
Undervotes	87		34	0	53
Contest Totals	608		173	5	430

Summary Results Report
General Election
November 5, 2024

OFFICIAL RESULTS

County of Santa Cruz, State of Arizona

Nogales 20 20.1

County Attorney

Vote For 1

	TOTAL	VOTE %	Election Day	Provisional	Early Vote
DEM SILVA, GEORGE	515	97.91%	138	5	372
Write-In Totals	11	2.09%	2	0	9
Write-In: Invalid Write-In	11	2.09%	2	0	9
Not Assigned	0	0.00%	0	0	0
Total Votes Cast	526	100.00%	140	5	381
Overvotes	0		0	0	0
Undervotes	82		33	0	49
Contest Totals	608		173	5	430

County Recorder

Vote For 1

	TOTAL	VOTE %	Election Day	Provisional	Early Vote
DEM MORENO, ANA "ANITA"	534	99.26%	136	4	394
Write-In Totals	4	0.74%	2	0	2
Write-In: Invalid Write-In	4	0.74%	2	0	2
Not Assigned	0	0.00%	0	0	0
Total Votes Cast	538	100.00%	138	4	396
Overvotes	0		0	0	0
Undervotes	70		35	1	34
Contest Totals	608		173	5	430

County School Superintendent

Vote For 1

	TOTAL	VOTE %	Election Day	Provisional	Early Vote
DEM VELÁSQUEZ, ALFREDO I.	533	98.89%	146	5	382
Write-In Totals	6	1.11%	3	0	3
Write-In: Invalid Write-In	6	1.11%	3	0	3
Not Assigned	0	0.00%	0	0	0
Total Votes Cast	539	100.00%	149	5	385
Overvotes	0		0	0	0
Undervotes	69		24	0	45
Contest Totals	608		173	5	430

County Sheriff

Vote For 1

	TOTAL	VOTE %	Election Day	Provisional	Early Vote
DEM HATHAWAY, DAVID	428	72.67%	109	3	316
IND ARNOLD, TRAVIS	155	26.32%	55	2	98
Write-In Totals	6	1.02%	1	0	5
Write-In: Invalid Write-In	6	1.02%	1	0	5
Not Assigned	0	0.00%	0	0	0
Total Votes Cast	589	100.00%	165	5	419
Overvotes	0		0	0	0
Undervotes	19		8	0	11
Contest Totals	608		173	5	430

Summary Results Report
General Election
November 5, 2024

OFFICIAL RESULTS

County of Santa Cruz, State of Arizona

Nogales 20 20.1

County Treasurer

Vote For 1

	TOTAL	VOTE %	Election Day	Provisional	Early Vote
DEM PAZ, ALEJANDRO	518	94.70%	138	5	375
Write-In Totals	29	5.30%	12	0	17
Write-In: IND ROMERO, CAROLA	24	4.39%	11	0	13
Write-In: Invalid Write-In	5	0.91%	1	0	4
Not Assigned	0	0.00%	0	0	0
Total Votes Cast	547	100.00%	150	5	392
Overvotes	0		0	0	0
Undervotes	61		23	0	38
Contest Totals	608		173	5	430

Justice of the Peace

Vote For 1

	TOTAL	VOTE %	Election Day	Provisional	Early Vote
DEM OLAIZ, ADRIANA	445	76.99%	119	4	322
IND SEDGWICK, RACHAEL	126	21.80%	39	1	86
Write-In Totals	7	1.21%	1	0	6
Write-In: Invalid Write-In	7	1.21%	1	0	6
Not Assigned	0	0.00%	0	0	0
Total Votes Cast	578	100.00%	159	5	414
Overvotes	0		0	0	0
Undervotes	30		14	0	16
Contest Totals	608		173	5	430

Retain Justice Bolick

Vote For 1

	TOTAL	VOTE %	Election Day	Provisional	Early Vote
YES	342	63.33%	103	2	237
NO	198	36.67%	44	3	151
Total Votes Cast	540	100.00%	147	5	388
Overvotes	1		0	0	1
Undervotes	67		26	0	41
Contest Totals	608		173	5	430

Retain Justice King

Vote For 1

	TOTAL	VOTE %	Election Day	Provisional	Early Vote
YES	345	64.61%	105	2	238
NO	189	35.39%	43	3	143
Total Votes Cast	534	100.00%	148	5	381
Overvotes	0		0	0	0
Undervotes	74		25	0	49
Contest Totals	608		173	5	430

Nogales 20 20.1

Judge of the Superior Court Div. 2

Vote For 1

	TOTAL	VOTE %	Election Day	Provisional	Early Vote
ORTEGA, LILIANA	500	98.62%	139	5	356
Write-In Totals	7	1.38%	2	0	5
Write-In: Invalid Write-In	7	1.38%	2	0	5
Not Assigned	0	0.00%	0	0	0
Total Votes Cast	507	100.00%	141	5	361
Overvotes	1		1	0	0
Undervotes	100		31	0	69
Contest Totals	608		173	5	430

NUSD#1 Board Member

Vote For 3

	TOTAL	VOTE %	Election Day	Provisional	Early Vote
DOYLE, JOHN	159	11.89%	48	0	111
HOLMAN, DIANNA	202	15.11%	51	3	148
LÓPEZ, CÉSAR	280	20.94%	73	3	204
LUCERO, GREG	176	13.16%	40	0	136
QUINTERO, MAYRA	272	20.34%	52	4	216
RUIZ, MANUEL "MANNY"	246	18.40%	56	1	189
Write-In Totals	2	0.15%	1	0	1
Write-In: Invalid Write-In 1	2	0.15%	1	0	1
Write-In: Invalid Write-In 2	0	0.00%	0	0	0
Write-In: Invalid Write-In 3	0	0.00%	0	0	0
Not Assigned	0	0.00%	0	0	0
Total Votes Cast	1,337	100.00%	321	11	1,005
Overvotes	3		3	0	0
Undervotes	484		195	4	285
Contest Totals	1,824		519	15	1,290

Proposition 133




Vote For 1

	TOTAL	VOTE %	Election Day	Provisional	Early Vote
YES	195	35.91%	68	1	126
NO	348	64.09%	73	3	272
Total Votes Cast	543	100.00%	141	4	398
Overvotes	0		0	0	0
Undervotes	65		32	1	32
Contest Totals	608		173	5	430

Nogales 20 20.1




Proposition 134

Vote For 1

	TOTAL	VOTE %	Election Day	Provisional	Early Vote
YES	206	38.43% 	64	2	140
NO	330	61.57% 	74	2	254
Total Votes Cast	536	100.00% 	138	4	394
Overvotes	0		0	0	0
Undervotes	72		35	1	36
Contest Totals	608		173	5	430




Proposition 135

Vote For 1

	TOTAL	VOTE %	Election Day	Provisional	Early Vote
YES	212	39.48% 	77	1	134
NO	325	60.52% 	61	3	261
Total Votes Cast	537	100.00% 	138	4	395
Overvotes	0		0	0	0
Undervotes	71		35	1	35
Contest Totals	608		173	5	430




Proposition 136

Vote For 1

	TOTAL	VOTE %	Election Day	Provisional	Early Vote
YES	181	33.58% 	64	1	116
NO	358	66.42% 	75	3	280
Total Votes Cast	539	100.00% 	139	4	396
Overvotes	0		0	0	0
Undervotes	69		34	1	34
Contest Totals	608		173	5	430

Proposition 137




Vote For 1

	TOTAL	VOTE %	Election Day	Provisional	Early Vote
YES	143	26.78% 	52	0	91
NO	391	73.22% 	82	4	305
Total Votes Cast	534	100.00% 	134	4	396
Overvotes	0		0	0	0
Undervotes	74		39	1	34
Contest Totals	608		173	5	430

Nogales 20 20.1




Proposition 138

Vote For 1

	TOTAL	VOTE %	Election Day	Provisional	Early Vote
YES	112	20.22% 	38	0	74
NO	442	79.78% 	107	4	331
Total Votes Cast	554	100.00% 	145	4	405
Overvotes	0		0	0	0
Undervotes	54		28	1	25
Contest Totals	608		173	5	430




Proposition 139

Vote For 1

	TOTAL	VOTE %	Election Day	Provisional	Early Vote
YES	366	65.59% 	85	3	278
NO	192	34.41% 	60	1	131
Total Votes Cast	558	100.00% 	145	4	409
Overvotes	0		0	0	0
Undervotes	50		28	1	21
Contest Totals	608		173	5	430




Proposition 140

Vote For 1

	TOTAL	VOTE %	Election Day	Provisional	Early Vote
YES	286	52.57% 	77	2	207
NO	258	47.43% 	63	2	193
Total Votes Cast	544	100.00% 	140	4	400
Overvotes	0		0	0	0
Undervotes	64		33	1	30
Contest Totals	608		173	5	430

Proposition 311




Vote For 1

	TOTAL	VOTE %	Election Day	Provisional	Early Vote
YES	379	68.66% 	114	3	262
NO	173	31.34% 	33	2	138
Total Votes Cast	552	100.00% 	147	5	400
Overvotes	0		0	0	0
Undervotes	52		26	0	26
Contest Totals	604		173	5	426

Nogales 20 20.1




Proposition 312

Vote For 1

	TOTAL	VOTE %	Election Day	Provisional	Early Vote
YES	269	49.27% 	85	3	181
NO	277	50.73% 	58	2	217
Total Votes Cast	546	100.00% 	143	5	398
Overvotes	0		0	0	0
Undervotes	58		30	0	28
Contest Totals	604		173	5	426




Proposition 313

Vote For 1

	TOTAL	VOTE %	Election Day	Provisional	Early Vote
YES	354	63.55% 	93	4	257
NO	203	36.45% 	54	1	148
Total Votes Cast	557	100.00% 	147	5	405
Overvotes	0		0	0	0
Undervotes	47		26	0	21
Contest Totals	604		173	5	426




Proposition 314

Vote For 1

	TOTAL	VOTE %	Election Day	Provisional	Early Vote
YES	296	53.62% 	84	3	209
NO	256	46.38% 	62	2	192
Total Votes Cast	552	100.00% 	146	5	401
Overvotes	0		0	0	0
Undervotes	52		27	0	25
Contest Totals	604		173	5	426

Proposition 315

Vote For 1

	TOTAL	VOTE %	Election Day	Provisional	Early Vote
YES	209	38.28% 	73	2	134
NO	337	61.72% 	70	3	264
Total Votes Cast	546	100.00% 	143	5	398
Overvotes	0		0	0	0
Undervotes	58		30	0	28
Contest Totals	604		173	5	426

Peck Canyon 21 21.1/21.2/21.3

Statistics	TOTAL	Election Day	Provisional	Early Vote
Registered Voters - Total	2,562			
Ballots Cast - Total	1,436	423	15	998
Ballots Cast - Blank	59	23	2	34
Voter Turnout - Total	56.05%			

Presidential Electors

Vote For 1

	TOTAL	VOTE %	Election Day	Provisional	Early Vote
DEM HARRIS/WALZ	818	57.81%	195	7	616
REP TRUMP/VANCE	582	41.13%	218	6	358
LBT OLIVER/TER MAAT	8	0.57%	1	0	7
GRN STEIN/WARE	5	0.35%	2	0	3
Write-In Totals	2	0.14%	0	0	2
Write-In: Invalid Write-In	2	0.14%	0	0	2
Write-In: CON SKOUSEN/COMBS	0	0.00%	0	0	0
Write-In: IND AYYADURAI/ELLIS	0	0.00%	0	0	0
Write-In: NON	0	0.00%	0	0	0
Write-In: PSL DE LA	0	0.00%	0	0	0
Write-In: IND SHELTON/SERRA	0	0.00%	0	0	0
Not Assigned	0	0.00%	0	0	0
Total Votes Cast	1,415	100.00%	416	13	986
Overvotes	15		5	2	8
Undervotes	6		2	0	4
Contest Totals	1,436		423	15	998

U.S. Senator

Vote For 1

	TOTAL	VOTE %	Election Day	Provisional	Early Vote
DEM GALLEGOS, RUBEN	898	64.60%	230	9	659
REP LAKE, KARI	443	31.87%	159	5	279
GRN QUINTANA, EDUARDO	49	3.53%	14	0	35
Write-In Totals	0	0.00%	0	0	0
Write-In: Invalid Write-In	0	0.00%	0	0	0
Write-In: REP PROSSER, JANNIE "JANNIE"	0	0.00%	0	0	0
Write-In: LBT WILLIAMS, SARAH	0	0.00%	0	0	0
Write-In: IND BECKETT,	0	0.00%	0	0	0
Write-In: IND SANDERS,	0	0.00%	0	0	0
Write-In: NON BOZIC, DAVID	0	0.00%	0	0	0
Write-In: NON PETTY, SHAWN	0	0.00%	0	0	0
Write-In: UAT RODRIGUEZ,	0	0.00%	0	0	0
Not Assigned	0	0.00%	0	0	0
Total Votes Cast	1,390	100.00%	403	14	973
Overvotes	3		0	1	2
Undervotes	43		20	0	23
Contest Totals	1,436		423	15	998

Peck Canyon 21 21.1/21.2/21.3

U.S. Representative in Congress Dist. 7

Vote For 1

	TOTAL	VOTE %	Election Day	Provisional	Early Vote
DEM GRIJALVA, RAÚL M.	881	64.31%	239	10	632
REP BUTIEREZ SR., DANIEL	489	35.69%	156	4	329
Write-In Totals	0	0.00%	0	0	0
Write-In: Invalid Write-In	0	0.00%	0	0	0
Not Assigned	0	0.00%	0	0	0
Total Votes Cast	1,370	100.00%	395	14	961
Overvotes	3		0	1	2
Undervotes	63		28	0	35
Contest Totals	1,436		423	15	998

State Senator Dist. 21

Vote For 1

	TOTAL	VOTE %	Election Day	Provisional	Early Vote
DEM GABALDÓN, ROSANNA	1,118	97.39%	303	14	801
Write-In Totals	30	2.61%	14	0	16
Write-In: Invalid Write-In	30	2.61%	14	0	16
Not Assigned	0	0.00%	0	0	0
Total Votes Cast	1,148	100.00%	317	14	817
Overvotes	0		0	0	0
Undervotes	288		106	1	181
Contest Totals	1,436		423	15	998

State Representative Dist. 21

Vote For 2

	TOTAL	VOTE %	Election Day	Provisional	Early Vote
DEM HERNANDEZ, CONSUELO	860	45.07%	217	10	633
DEM STAHL HAMILTON, STEPHANIE	558	29.25%	105	4	449
REP KIBBEY, CHRISTOPHER	482	25.26%	165	5	312
Write-In Totals	8	0.42%	2	0	6
Write-In: Invalid Write-In 1	8	0.42%	2	0	6
Write-In: Invalid Write-In 2	0	0.00%	0	0	0
Not Assigned	0	0.00%	0	0	0
Total Votes Cast	1,908	100.00%	489	19	1,400
Overvotes	0		0	0	0
Undervotes	964		357	11	596
Contest Totals	2,872		846	30	1,996

Summary Results Report

General Election

November 5, 2024

OFFICIAL RESULTS

County of Santa Cruz, State of Arizona

Peck Canyon 21 21.1/21.2/21.3

Corporation Commissioner

Vote For 3

	TOTAL	VOTE %	Election Day	Provisional	Early Vote
DEM AGUILAR, YLENIA	732	24.25%	160	6	566
DEM HILL, JONATHON	585	19.38%	121	4	460
DEM POLACHECK, JOSHUA	503	16.67%	89	2	412
REP LOPEZ, RENE	425	14.08%	145	5	275
REP MARQUEZ PETERSON, LEA	357	11.83%	98	2	257
REP WALDEN, RACHEL	339	11.23%	97	1	241
GRN CEASE, MIKE	34	1.13%	11	0	23
GRN LUXENBERG, NINA	38	1.26%	7	0	31
Write-In Totals	5	0.17%	1	0	4
Write-In: Invalid Write-In 1	3	0.10%	1	0	2
Write-In: Invalid Write-In 3	1	0.03%	0	0	1
Write-In: Invalid Write-In 2	1	0.03%	0	0	1
Write-In: DEM BERTONE, FRANK	0	0.00%	0	0	0
Not Assigned	0	0.00%	0	0	0
Total Votes Cast	3,018	100.00%	729	20	2,269
Overvotes	9		0	3	6
Undervotes	1,281		540	22	719
Contest Totals	4,308		1,269	45	2,994

Board of Supervisors Dist. 2

Vote For 1

	TOTAL	VOTE %	Election Day	Provisional	Early Vote
DEM MOLERA, RUDY "BUGS"	693	50.62%	193	9	491
REP NAVARRO, GERARD "GERRY"	535	39.08%	180	5	350
IND LUCERO, GREG	136	9.93%	25	1	110
Write-In Totals	5	0.37%	2	0	3
Write-In: Invalid Write-In	4	0.29%	2	0	2
Write-In: IND BENOIST,	1	0.07%	0	0	1
Not Assigned	0	0.00%	0	0	0
Total Votes Cast	1,369	100.00%	400	15	954
Overvotes	9		1	0	8
Undervotes	58		22	0	36
Contest Totals	1,436		423	15	998

County Assessor

Vote For 1

	TOTAL	VOTE %	Election Day	Provisional	Early Vote
DEM RAMOS, PABLO A.	1,154	97.88%	320	14	820
Write-In Totals	25	2.12%	12	0	13
Write-In: Invalid Write-In	25	2.12%	12	0	13
Not Assigned	0	0.00%	0	0	0
Total Votes Cast	1,179	100.00%	332	14	833
Overvotes	1		0	0	1
Undervotes	256		91	1	164
Contest Totals	1,436		423	15	998

Peck Canyon 21 21.1/21.2/21.3

County Attorney

Vote For 1

	TOTAL	VOTE %	Election Day	Provisional	Early Vote
DEM SILVA, GEORGE	1,154	97.96%	324	13	817
Write-In Totals	24	2.04%	11	0	13
Write-In: Invalid Write-In	24	2.04%	11	0	13
Not Assigned	0	0.00%	0	0	0
Total Votes Cast	1,178	100.00%	335	13	830
Overvotes	1		0	0	1
Undervotes	257		88	2	167
Contest Totals	1,436		423	15	998

County Recorder

Vote For 1

	TOTAL	VOTE %	Election Day	Provisional	Early Vote
DEM MORENO, ANA "ANITA"	1,176	98.16%	322	13	841
Write-In Totals	22	1.84%	11	0	11
Write-In: Invalid Write-In	22	1.84%	11	0	11
Not Assigned	0	0.00%	0	0	0
Total Votes Cast	1,198	100.00%	333	13	852
Overvotes	0		0	0	0
Undervotes	238		90	2	146
Contest Totals	1,436		423	15	998

County School Superintendent

Vote For 1

	TOTAL	VOTE %	Election Day	Provisional	Early Vote
DEM VELÁSQUEZ, ALFREDO I.	1,171	97.83%	325	14	832
Write-In Totals	26	2.17%	12	0	14
Write-In: Invalid Write-In	26	2.17%	12	0	14
Not Assigned	0	0.00%	0	0	0
Total Votes Cast	1,197	100.00%	337	14	846
Overvotes	0		0	0	0
Undervotes	239		86	1	152
Contest Totals	1,436		423	15	998

County Sheriff

Vote For 1

	TOTAL	VOTE %	Election Day	Provisional	Early Vote
DEM HATHAWAY, DAVID	869	64.80%	234	9	626
IND ARNOLD, TRAVIS	461	34.38%	142	4	315
Write-In Totals	11	0.82%	2	0	9
Write-In: Invalid Write-In	11	0.82%	2	0	9
Not Assigned	0	0.00%	0	0	0
Total Votes Cast	1,341	100.00%	378	13	950
Overvotes	1		0	0	1
Undervotes	94		45	2	47
Contest Totals	1,436		423	15	998

Peck Canyon 21 21.1/21.2/21.3

County Treasurer

Vote For 1

	TOTAL	VOTE %	Election Day	Provisional	Early Vote
DEM PAZ, ALEJANDRO	1,136	93.11%	305	14	817
Write-In Totals	84	6.89%	27	0	57
Write-In: IND ROMERO, CAROLA	60	4.92%	15	0	45
Write-In: Invalid Write-In	24	1.97%	12	0	12
Not Assigned	0	0.00%	0	0	0
Total Votes Cast	1,220	100.00%	332	14	874
Overvotes	1		0	0	1
Undervotes	215		91	1	123
Contest Totals	1,436		423	15	998

Justice of the Peace

Vote For 1

	TOTAL	VOTE %	Election Day	Provisional	Early Vote
DEM OLAIZ, ADRIANA	930	69.98%	263	12	655
IND SEDGWICK, RACHAEL	385	28.97%	103	1	281
Write-In Totals	14	1.05%	4	0	10
Write-In: Invalid Write-In	14	1.05%	4	0	10
Not Assigned	0	0.00%	0	0	0
Total Votes Cast	1,329	100.00%	370	13	946
Overvotes	2		0	0	2
Undervotes	105		53	2	50
Contest Totals	1,436		423	15	998

Retain Justice Bolick

Vote For 1

	TOTAL	VOTE %	Election Day	Provisional	Early Vote
YES	784	61.35%	224	10	550
NO	494	38.65%	135	5	354
Total Votes Cast	1,278	100.00%	359	15	904
Overvotes	1		0	0	1
Undervotes	157		64	0	93
Contest Totals	1,436		423	15	998

Retain Justice King

Vote For 1

	TOTAL	VOTE %	Election Day	Provisional	Early Vote
YES	796	62.92%	227	11	558
NO	469	37.08%	131	4	334
Total Votes Cast	1,265	100.00%	358	15	892
Overvotes	0		0	0	0
Undervotes	171		65	0	106
Contest Totals	1,436		423	15	998

Peck Canyon 21 21.1/21.2/21.3

Judge of the Superior Court Div. 2

Vote For 1

	TOTAL	VOTE %	Election Day	Provisional	Early Vote
ORTEGA, LILIANA	1,176	99.07%	330	15	831
Write-In Totals	11	0.93%	5	0	6
Write-In: Invalid Write-In	11	0.93%	5	0	6
Not Assigned	0	0.00%	0	0	0
Total Votes Cast	1,187	100.00%	335	15	837
Overvotes	0		0	0	0
Undervotes	249		88	0	161
Contest Totals	1,436		423	15	998

SCV#35 Board Member

Vote For 2

	TOTAL	VOTE %	Election Day	Provisional	Early Vote
BEACH, BRAD	471	23.47%	97	3	371
COOK, DOUGLAS	229	11.41%	70	0	159
FREDERICK, LARRY	319	15.89%	82	3	234
GUERRERO, BEN	576	28.70%	155	6	415
KRAMER, JOEL	399	19.88%	111	4	284
Write-In Totals	13	0.65%	5	0	8
Write-In: Invalid Write-In 1	11	0.55%	5	0	6
Write-In: Invalid Write-In 2	2	0.10%	0	0	2
Not Assigned	0	0.00%	0	0	0
Total Votes Cast	2,007	100.00%	520	16	1,471
Overvotes	8		2	2	4
Undervotes	857		324	12	521
Contest Totals	2,872		846	30	1,996

Proposition 133

Vote For 1

	TOTAL	VOTE %	Election Day	Provisional	Early Vote
YES	548	42.06%	191	6	351
NO	755	57.94%	171	6	578
Total Votes Cast	1,303	100.00%	362	12	929
Overvotes	0		0	0	0
Undervotes	133		61	3	69
Contest Totals	1,436		423	15	998

Proposition 134




Vote For 1

	TOTAL	VOTE %	Election Day	Provisional	Early Vote
YES	535	41.25%	179	6	350
NO	762	58.75%	181	6	575
Total Votes Cast	1,297	100.00%	360	12	925
Overvotes	0		0	0	0
Undervotes	139		63	3	73
Contest Totals	1,436		423	15	998

Peck Canyon 21 21.1/21.2/21.3




Proposition 135

Vote For 1

	TOTAL	VOTE %	Election Day	Provisional	Early Vote
YES	564	43.42% 	183	5	376
NO	735	56.58% 	170	7	558
Total Votes Cast	1,299	100.00% 	353	12	934
Overvotes	0		0	0	0
Undervotes	137		70	3	64
Contest Totals	1,436		423	15	998




Proposition 136

Vote For 1

	TOTAL	VOTE %	Election Day	Provisional	Early Vote
YES	485	37.74% 	175	5	305
NO	800	62.26% 	181	7	612
Total Votes Cast	1,285	100.00% 	356	12	917
Overvotes	0		0	0	0
Undervotes	151		67	3	81
Contest Totals	1,436		423	15	998




Proposition 137

Vote For 1

	TOTAL	VOTE %	Election Day	Provisional	Early Vote
YES	402	31.09% 	149	6	247
NO	891	68.91% 	205	6	680
Total Votes Cast	1,293	100.00% 	354	12	927
Overvotes	0		0	0	0
Undervotes	143		69	3	71
Contest Totals	1,436		423	15	998

Proposition 138




Vote For 1

	TOTAL	VOTE %	Election Day	Provisional	Early Vote
YES	315	23.99% 	127	4	184
NO	998	76.01% 	238	8	752
Total Votes Cast	1,313	100.00% 	365	12	936
Overvotes	0		0	0	0
Undervotes	123		58	3	62
Contest Totals	1,436		423	15	998

Peck Canyon 21 21.1/21.2/21.3




Proposition 139

Vote For 1

	TOTAL	VOTE %	Election Day	Provisional	Early Vote
YES	827	61.90% 	206	8	613
NO	509	38.10% 	171	4	334
Total Votes Cast	1,336	100.00% 	377	12	947
Overvotes	0		0	0	0
Undervotes	100		46	3	51
Contest Totals	1,436		423	15	998




Proposition 140

Vote For 1

	TOTAL	VOTE %	Election Day	Provisional	Early Vote
YES	723	55.28% 	219	8	496
NO	585	44.72% 	141	3	441
Total Votes Cast	1,308	100.00% 	360	11	937
Overvotes	1		0	1	0
Undervotes	127		63	3	61
Contest Totals	1,436		423	15	998




Proposition 311

Vote For 1

	TOTAL	VOTE %	Election Day	Provisional	Early Vote
YES	960	71.54% 	297	10	653
NO	382	28.46% 	88	3	291
Total Votes Cast	1,342	100.00% 	385	13	944
Overvotes	0		0	0	0
Undervotes	88		38	2	48
Contest Totals	1,430		423	15	992

Proposition 312




Vote For 1

	TOTAL	VOTE %	Election Day	Provisional	Early Vote
YES	747	57.11% 	246	8	493
NO	561	42.89% 	129	4	428
Total Votes Cast	1,308	100.00% 	375	12	921
Overvotes	0		0	0	0
Undervotes	122		48	3	71
Contest Totals	1,430		423	15	992

Peck Canyon 21 21.1/21.2/21.3




Proposition 313

Vote For 1

	TOTAL	VOTE %	Election Day	Provisional	Early Vote
YES	912	68.21% 	287	9	616
NO	425	31.79% 	96	4	325
Total Votes Cast	1,337	100.00% 	383	13	941
Overvotes	0		0	0	0
Undervotes	93		40	2	51
Contest Totals	1,430		423	15	992




Proposition 314

Vote For 1

	TOTAL	VOTE %	Election Day	Provisional	Early Vote
YES	760	57.19% 	231	9	520
NO	569	42.81% 	149	3	417
Total Votes Cast	1,329	100.00% 	380	12	937
Overvotes	3		1	0	2
Undervotes	98		42	3	53
Contest Totals	1,430		423	15	992




Proposition 315

Vote For 1

	TOTAL	VOTE %	Election Day	Provisional	Early Vote
YES	500	38.31% 	175	7	318
NO	805	61.69% 	205	5	595
Total Votes Cast	1,305	100.00% 	380	12	913
Overvotes	0		0	0	0
Undervotes	125		43	3	79
Contest Totals	1,430		423	15	992

SCV#35 Override Cont.

Vote For 1

	TOTAL	VOTE %	Election Day	Provisional	Early Vote
OVERRIDE CONT. YES	731	56.02% 	225	8	498
OVERRIDE CONT. NO	574	43.98% 	154	4	416
Total Votes Cast	1,305	100.00% 	379	12	914
Overvotes	2		1	0	1
Undervotes	123		43	3	77
Contest Totals	1,430		423	15	992

Potrero 22 22.1

Statistics	TOTAL	Election Day	Provisional	Early Vote
Registered Voters - Total	569			
Ballots Cast - Total	283	55	7	221
Ballots Cast - Blank	20	7	2	11
Voter Turnout - Total	49.74%			

Presidential Electors

Vote For 1

	TOTAL	VOTE %	Election Day	Provisional	Early Vote
DEM HARRIS/WALZ	172	62.77%	26	6	140
REP TRUMP/VANCE	100	36.50%	26	1	73
LBT OLIVER/TER MAAT	0	0.00%	0	0	0
GRN STEIN/WARE	2	0.73%	1	0	1
Write-In Totals	0	0.00%	0	0	0
Write-In: CON SKOUSEN/COMBS	0	0.00%	0	0	0
Write-In: Invalid Write-In	0	0.00%	0	0	0
Write-In: IND AYYADURAI/ELLIS	0	0.00%	0	0	0
Write-In: NON	0	0.00%	0	0	0
Write-In: PSL DE LA	0	0.00%	0	0	0
Write-In: IND SHELTON/SERRA	0	0.00%	0	0	0
Not Assigned	0	0.00%	0	0	0
Total Votes Cast	274	100.00%	53	7	214
Overvotes	4		0	0	4
Undervotes	5		2	0	3
Contest Totals	283		55	7	221

U.S. Senator

Vote For 1

	TOTAL	VOTE %	Election Day	Provisional	Early Vote
DEM GALLEGOS, RUBEN	173	64.07%	26	5	142
REP LAKE, KARI	86	31.85%	20	1	65
GRN QUINTANA, EDUARDO	11	4.07%	4	0	7
Write-In Totals	0	0.00%	0	0	0
Write-In: Invalid Write-In	0	0.00%	0	0	0
Write-In: REP PROSSER, JANNIE "JANNIE"	0	0.00%	0	0	0
Write-In: LBT WILLIAMS, SARAH	0	0.00%	0	0	0
Write-In: IND BECKETT,	0	0.00%	0	0	0
Write-In: IND SANDERS,	0	0.00%	0	0	0
Write-In: NON BOZIC, DAVID	0	0.00%	0	0	0
Write-In: NON PETTY, SHAWN	0	0.00%	0	0	0
Write-In: UAT RODRIGUEZ,	0	0.00%	0	0	0
Not Assigned	0	0.00%	0	0	0
Total Votes Cast	270	100.00%	50	6	214
Overvotes	0		0	0	0
Undervotes	13		5	1	7
Contest Totals	283		55	7	221

Summary Results Report
General Election
November 5, 2024

OFFICIAL RESULTS

County of Santa Cruz, State of Arizona

Potrero 22 22.1

U.S. Representative in Congress Dist. 7

Vote For 1

	TOTAL	VOTE %	Election Day	Provisional	Early Vote
DEM GRIJALVA, RAÚL M.	188	69.89%	36	5	147
REP BUTIEREZ SR., DANIEL	80	29.74%	16	1	63
Write-In Totals	1	0.37%	0	0	1
Write-In: Invalid Write-In	1	0.37%	0	0	1
Not Assigned	0	0.00%	0	0	0
Total Votes Cast	269	100.00%	52	6	211
Overvotes	0		0	0	0
Undervotes	14		3	1	10
Contest Totals	283		55	7	221

State Senator Dist. 21

Vote For 1

	TOTAL	VOTE %	Election Day	Provisional	Early Vote
DEM GABALDÓN, ROSANNA	228	97.02%	44	6	178
Write-In Totals	7	2.98%	0	0	7
Write-In: Invalid Write-In	7	2.98%	0	0	7
Not Assigned	0	0.00%	0	0	0
Total Votes Cast	235	100.00%	44	6	185
Overvotes	0		0	0	0
Undervotes	48		11	1	36
Contest Totals	283		55	7	221

State Representative Dist. 21

Vote For 2

	TOTAL	VOTE %	Election Day	Provisional	Early Vote
DEM HERNANDEZ, CONSUELO	185	48.05%	36	4	145
DEM STAHL HAMILTON, STEPHANIE	109	28.31%	15	1	93
REP KIBBEY, CHRISTOPHER	91	23.64%	19	2	70
Write-In Totals	0	0.00%	0	0	0
Write-In: Invalid Write-In 1	0	0.00%	0	0	0
Write-In: Invalid Write-In 2	0	0.00%	0	0	0
Not Assigned	0	0.00%	0	0	0
Total Votes Cast	385	100.00%	70	7	308
Overvotes	0		0	0	0
Undervotes	181		40	7	134
Contest Totals	566		110	14	442

Summary Results Report
General Election
November 5, 2024

OFFICIAL RESULTS

County of Santa Cruz, State of Arizona

Potrero 22 22.1

Corporation Commissioner

Vote For 3

	TOTAL	VOTE %	Election Day	Provisional	Early Vote
DEM AGUILAR, YLENIA	159	26.11%	23	3	133
DEM HILL, JONATHON	120	19.70%	19	2	99
DEM POLACHECK, JOSHUA	103	16.91%	17	1	85
REP LOPEZ, RENE	81	13.30%	20	0	61
REP MARQUEZ PETERSON, LEA	66	10.84%	11	1	54
REP WALDEN, RACHEL	62	10.18%	12	1	49
GRN CEASE, MIKE	7	1.15%	1	0	6
GRN LUXENBERG, NINA	11	1.81%	1	0	10
Write-In Totals	0	0.00%	0	0	0
Write-In: Invalid Write-In 3	0	0.00%	0	0	0
Write-In: DEM BERTONE, FRANK	0	0.00%	0	0	0
Write-In: Invalid Write-In 1	0	0.00%	0	0	0
Write-In: Invalid Write-In 2	0	0.00%	0	0	0
Not Assigned	0	0.00%	0	0	0
Total Votes Cast	609	100.00%	104	8	497
Overvotes	0		0	0	0
Undervotes	240		61	13	166
Contest Totals	849		165	21	663

Board of Supervisors Dist. 2

Vote For 1

	TOTAL	VOTE %	Election Day	Provisional	Early Vote
DEM MOLERA, RUDY "BUGS"	143	52.57%	31	4	108
REP NAVARRO, GERARD "GERRY"	85	31.25%	17	1	67
IND LUCERO, GREG	44	16.18%	6	0	38
Write-In Totals	0	0.00%	0	0	0
Write-In: Invalid Write-In	0	0.00%	0	0	0
Write-In: IND BENOIST,	0	0.00%	0	0	0
Not Assigned	0	0.00%	0	0	0
Total Votes Cast	272	100.00%	54	5	213
Overvotes	0		0	0	0
Undervotes	11		1	2	8
Contest Totals	283		55	7	221

County Assessor

Vote For 1

	TOTAL	VOTE %	Election Day	Provisional	Early Vote
DEM RAMOS, PABLO A.	232	96.27%	47	5	180
Write-In Totals	9	3.73%	0	0	9
Write-In: Invalid Write-In	9	3.73%	0	0	9
Not Assigned	0	0.00%	0	0	0
Total Votes Cast	241	100.00%	47	5	189
Overvotes	0		0	0	0
Undervotes	42		8	2	32
Contest Totals	283		55	7	221

Summary Results Report
General Election
November 5, 2024

OFFICIAL RESULTS

County of Santa Cruz, State of Arizona

Potrero 22 22.1

County Attorney

Vote For 1

	TOTAL	VOTE %	Election Day	Provisional	Early Vote
DEM SILVA, GEORGE	227	96.60%	48	6	173
Write-In Totals	8	3.40%	0	0	8
Write-In: Invalid Write-In	8	3.40%	0	0	8
Not Assigned	0	0.00%	0	0	0
Total Votes Cast	235	100.00%	48	6	181
Overvotes	0		0	0	0
Undervotes	48		7	1	40
Contest Totals	283		55	7	221

County Recorder

Vote For 1

	TOTAL	VOTE %	Election Day	Provisional	Early Vote
DEM MORENO, ANA "ANITA"	238	96.36%	45	6	187
Write-In Totals	9	3.64%	1	0	8
Write-In: Invalid Write-In	9	3.64%	1	0	8
Not Assigned	0	0.00%	0	0	0
Total Votes Cast	247	100.00%	46	6	195
Overvotes	0		0	0	0
Undervotes	36		9	1	26
Contest Totals	283		55	7	221

County School Superintendent

Vote For 1

	TOTAL	VOTE %	Election Day	Provisional	Early Vote
DEM VELÁSQUEZ, ALFREDO I.	238	96.75%	47	6	185
Write-In Totals	8	3.25%	1	0	7
Write-In: Invalid Write-In	8	3.25%	1	0	7
Not Assigned	0	0.00%	0	0	0
Total Votes Cast	246	100.00%	48	6	192
Overvotes	0		0	0	0
Undervotes	37		7	1	29
Contest Totals	283		55	7	221

County Sheriff

Vote For 1

	TOTAL	VOTE %	Election Day	Provisional	Early Vote
DEM HATHAWAY, DAVID	190	68.84%	33	6	151
IND ARNOLD, TRAVIS	85	30.80%	20	1	64
Write-In Totals	1	0.36%	0	0	1
Write-In: Invalid Write-In	1	0.36%	0	0	1
Not Assigned	0	0.00%	0	0	0
Total Votes Cast	276	100.00%	53	7	216
Overvotes	0		0	0	0
Undervotes	7		2	0	5
Contest Totals	283		55	7	221

Potrero 22 22.1

County Treasurer

Vote For 1

	TOTAL	VOTE %	Election Day	Provisional	Early Vote
DEM PAZ, ALEJANDRO	242	94.16%	46	6	190
Write-In Totals	15	5.84%	4	0	11
Write-In: IND ROMERO, CAROLA	10	3.89%	3	0	7
Write-In: Invalid Write-In	5	1.95%	1	0	4
Not Assigned	0	0.00%	0	0	0
Total Votes Cast	257	100.00%	50	6	201
Overvotes	0		0	0	0
Undervotes	26		5	1	20
Contest Totals	283		55	7	221

Justice of the Peace

Vote For 1

	TOTAL	VOTE %	Election Day	Provisional	Early Vote
DEM OLAIZ, ADRIANA	185	70.08%	34	5	146
IND SEDGWICK, RACHAEL	77	29.17%	15	1	61
Write-In Totals	2	0.76%	0	0	2
Write-In: Invalid Write-In	2	0.76%	0	0	2
Not Assigned	0	0.00%	0	0	0
Total Votes Cast	264	100.00%	49	6	209
Overvotes	0		0	0	0
Undervotes	19		6	1	12
Contest Totals	283		55	7	221

Retain Justice Bolick

Vote For 1

	TOTAL	VOTE %	Election Day	Provisional	Early Vote
YES	154	63.64%	23	4	127
NO	88	36.36%	19	1	68
Total Votes Cast	242	100.00%	42	5	195
Overvotes	0		0	0	0
Undervotes	41		13	2	26
Contest Totals	283		55	7	221

Retain Justice King

Vote For 1

	TOTAL	VOTE %	Election Day	Provisional	Early Vote
YES	145	61.70%	23	3	119
NO	90	38.30%	18	1	71
Total Votes Cast	235	100.00%	41	4	190
Overvotes	0		0	0	0
Undervotes	48		14	3	31
Contest Totals	283		55	7	221

Potrero 22 22.1

Judge of the Superior Court Div. 2

Vote For 1

	TOTAL	VOTE %	Election Day	Provisional	Early Vote
ORTEGA, LILIANA	227	97.84%	42	4	181
Write-In Totals	5	2.16%	1	0	4
Write-In: Invalid Write-In	5	2.16%	1	0	4
Not Assigned	0	0.00%	0	0	0
Total Votes Cast	232	100.00%	43	4	185
Overvotes	0		0	0	0
Undervotes	51		12	3	36
Contest Totals	283		55	7	221

NUSD#1 Board Member

Vote For 3

	TOTAL	VOTE %	Election Day	Provisional	Early Vote
DOYLE, JOHN	81	14.44%	14	0	67
HOLMAN, DIANNA	79	14.08%	13	3	63
LÓPEZ, CÉSAR	95	16.93%	25	1	69
LUCERO, GREG	86	15.33%	17	0	69
QUINTERO, MAYRA	111	19.79%	24	3	84
RUIZ, MANUEL "MANNY"	106	18.89%	24	0	82
Write-In Totals	3	0.53%	0	0	3
Write-In: Invalid Write-In 1	1	0.18%	0	0	1
Write-In: Invalid Write-In 2	1	0.18%	0	0	1
Write-In: Invalid Write-In 3	1	0.18%	0	0	1
Not Assigned	0	0.00%	0	0	0
Total Votes Cast	561	100.00%	117	7	437
Overvotes	0		0	0	0
Undervotes	288		48	14	226
Contest Totals	849		165	21	663

Proposition 133




Vote For 1

	TOTAL	VOTE %	Election Day	Provisional	Early Vote
YES	99	39.29%	21	1	77
NO	153	60.71%	26	1	126
Total Votes Cast	252	100.00%	47	2	203
Overvotes	0		0	0	0
Undervotes	31		8	5	18
Contest Totals	283		55	7	221

Potrero 22 22.1




Proposition 134

Vote For 1

	TOTAL	VOTE %	Election Day	Provisional	Early Vote
YES	109	43.60% 	19	1	89
NO	141	56.40% 	25	1	115
Total Votes Cast	250	100.00% 	44	2	204
Overvotes	0		0	0	0
Undervotes	33		11	5	17
Contest Totals	283		55	7	221




Proposition 135

Vote For 1

	TOTAL	VOTE %	Election Day	Provisional	Early Vote
YES	100	40.82% 	14	1	85
NO	145	59.18% 	29	1	115
Total Votes Cast	245	100.00% 	43	2	200
Overvotes	0		0	0	0
Undervotes	38		12	5	21
Contest Totals	283		55	7	221




Proposition 136

Vote For 1

	TOTAL	VOTE %	Election Day	Provisional	Early Vote
YES	97	39.27% 	22	1	74
NO	150	60.73% 	21	1	128
Total Votes Cast	247	100.00% 	43	2	202
Overvotes	0		0	0	0
Undervotes	36		12	5	19
Contest Totals	283		55	7	221

Proposition 137




Vote For 1

	TOTAL	VOTE %	Election Day	Provisional	Early Vote
YES	73	29.20% 	15	0	58
NO	177	70.80% 	32	2	143
Total Votes Cast	250	100.00% 	47	2	201
Overvotes	0		0	0	0
Undervotes	33		8	5	20
Contest Totals	283		55	7	221

Potrero 22 22.1




Proposition 138

Vote For 1

	TOTAL	VOTE %	Election Day	Provisional	Early Vote
YES	68	26.98% 	9	1	58
NO	184	73.02% 	38	1	145
Total Votes Cast	252	100.00% 	47	2	203
Overvotes	0		0	0	0
Undervotes	31		8	5	18
Contest Totals	283		55	7	221




Proposition 139

Vote For 1

	TOTAL	VOTE %	Election Day	Provisional	Early Vote
YES	134	52.76% 	24	2	108
NO	120	47.24% 	23	0	97
Total Votes Cast	254	100.00% 	47	2	205
Overvotes	0		0	0	0
Undervotes	29		8	5	16
Contest Totals	283		55	7	221




Proposition 140

Vote For 1

	TOTAL	VOTE %	Election Day	Provisional	Early Vote
YES	129	51.19% 	18	2	109
NO	123	48.81% 	26	0	97
Total Votes Cast	252	100.00% 	44	2	206
Overvotes	0		0	0	0
Undervotes	31		11	5	15
Contest Totals	283		55	7	221

Proposition 311




Vote For 1

	TOTAL	VOTE %	Election Day	Provisional	Early Vote
YES	175	68.09% 	32	4	139
NO	82	31.91% 	14	1	67
Total Votes Cast	257	100.00% 	46	5	206
Overvotes	0		0	0	0
Undervotes	24		9	2	13
Contest Totals	281		55	7	219

Potrero 22 22.1




Proposition 312

Vote For 1

	TOTAL	VOTE %	Election Day	Provisional	Early Vote
YES	135	53.36% 	23	3	109
NO	118	46.64% 	23	2	93
Total Votes Cast	253	100.00% 	46	5	202
Overvotes	0		0	0	0
Undervotes	28		9	2	17
Contest Totals	281		55	7	219




Proposition 313

Vote For 1

	TOTAL	VOTE %	Election Day	Provisional	Early Vote
YES	164	64.31% 	28	4	132
NO	91	35.69% 	18	1	72
Total Votes Cast	255	100.00% 	46	5	204
Overvotes	0		0	0	0
Undervotes	26		9	2	15
Contest Totals	281		55	7	219




Proposition 314

Vote For 1

	TOTAL	VOTE %	Election Day	Provisional	Early Vote
YES	126	49.61% 	24	4	98
NO	128	50.39% 	23	1	104
Total Votes Cast	254	100.00% 	47	5	202
Overvotes	0		0	0	0
Undervotes	27		8	2	17
Contest Totals	281		55	7	219

Proposition 315

Vote For 1

	TOTAL	VOTE %	Election Day	Provisional	Early Vote
YES	90	35.86% 	14	3	73
NO	161	64.14% 	30	2	129
Total Votes Cast	251	100.00% 	44	5	202
Overvotes	0		0	0	0
Undervotes	30		11	2	17
Contest Totals	281		55	7	219

Summary Results Report
General Election
November 5, 2024

OFFICIAL RESULTS

County of Santa Cruz, State of Arizona

Mountain 23 23.1

Statistics	TOTAL	Election Day	Provisional	Early Vote
Registered Voters - Total	49			
Ballots Cast - Total	39	2	0	37
Ballots Cast - Blank	4	0	0	4
Voter Turnout - Total	79.59%			

Presidential Electors

Vote For 1

	TOTAL	VOTE %	Election Day	Provisional	Early Vote
DEM HARRIS/WALZ	17	43.59% <div><div></div></div>	0	0	17
REP TRUMP/VANCE	22	56.41% <div><div></div></div>	2	0	20
LBT OLIVER/TER MAAT	0	0.00% <div><div></div></div>	0	0	0
GRN STEIN/WARE	0	0.00% <div><div></div></div>	0	0	0
Write-In Totals	0	0.00% <div><div></div></div>	0	0	0
Write-In: CON SKOUSEN/COMBS	0	0.00% <div><div></div></div>	0	0	0
Write-In: Invalid Write-In	0	0.00% <div><div></div></div>	0	0	0
Write-In: IND AYYADURAI/ELLIS	0	0.00% <div><div></div></div>	0	0	0
Write-In: NON	0	0.00% <div><div></div></div>	0	0	0
Write-In: PSL DE LA	0	0.00% <div><div></div></div>	0	0	0
Write-In: IND SHELTON/SERRA	0	0.00% <div><div></div></div>	0	0	0
Not Assigned	0	0.00% <div><div></div></div>	0	0	0
Total Votes Cast	39	100.00% <div><div></div></div>	2	0	37
Overvotes	0		0	0	0
Undervotes	0		0	0	0
Contest Totals	39		2	0	37

U.S. Senator

Vote For 1

	TOTAL	VOTE %	Election Day	Provisional	Early Vote
DEM GALLEGO, RUBEN	17	43.59% <div><div></div></div>	0	0	17
REP LAKE, KARI	22	56.41% <div><div></div></div>	2	0	20
GRN QUINTANA, EDUARDO	0	0.00% <div><div></div></div>	0	0	0
Write-In Totals	0	0.00% <div><div></div></div>	0	0	0
Write-In: Invalid Write-In	0	0.00% <div><div></div></div>	0	0	0
Write-In: REP PROSSER, JANNIE "JANNIE"	0	0.00% <div><div></div></div>	0	0	0
Write-In: LBT WILLIAMS, SARAH	0	0.00% <div><div></div></div>	0	0	0
Write-In: IND BECKETT,	0	0.00% <div><div></div></div>	0	0	0
Write-In: IND SANDERS,	0	0.00% <div><div></div></div>	0	0	0
Write-In: NON BOZIC, DAVID	0	0.00% <div><div></div></div>	0	0	0
Write-In: NON PETTY, SHAWN	0	0.00% <div><div></div></div>	0	0	0
Write-In: UAT RODRIGUEZ,	0	0.00% <div><div></div></div>	0	0	0
Not Assigned	0	0.00% <div><div></div></div>	0	0	0
Total Votes Cast	39	100.00% <div><div></div></div>	2	0	37
Overvotes	0		0	0	0
Undervotes	0		0	0	0
Contest Totals	39		2	0	37

Mountain 23 23.1

U.S. Representative in Congress Dist. 7

Vote For 1

	TOTAL	VOTE %	Election Day	Provisional	Early Vote
DEM GRIJALVA, RAÚL M.	17	44.74%	0	0	17
REP BUTIEREZ SR., DANIEL	21	55.26%	2	0	19
Write-In Totals	0	0.00%	0	0	0
Write-In: Invalid Write-In	0	0.00%	0	0	0
Not Assigned	0	0.00%	0	0	0
Total Votes Cast	38	100.00%	2	0	36
Overvotes	0		0	0	0
Undervotes	1		0	0	1
Contest Totals	39		2	0	37

State Senator Dist. 21

Vote For 1

	TOTAL	VOTE %	Election Day	Provisional	Early Vote
DEM GABALDÓN, ROSANNA	20	95.24%	0	0	20
Write-In Totals	1	4.76%	1	0	0
Write-In: Invalid Write-In	1	4.76%	1	0	0
Not Assigned	0	0.00%	0	0	0
Total Votes Cast	21	100.00%	1	0	20
Overvotes	0		0	0	0
Undervotes	18		1	0	17
Contest Totals	39		2	0	37

State Representative Dist. 21

Vote For 2

	TOTAL	VOTE %	Election Day	Provisional	Early Vote
DEM HERNANDEZ, CONSUELO	16	29.63%	0	0	16
DEM STAHL HAMILTON, STEPHANIE	17	31.48%	0	0	17
REP KIBBEY, CHRISTOPHER	21	38.89%	2	0	19
Write-In Totals	0	0.00%	0	0	0
Write-In: Invalid Write-In 1	0	0.00%	0	0	0
Write-In: Invalid Write-In 2	0	0.00%	0	0	0
Not Assigned	0	0.00%	0	0	0
Total Votes Cast	54	100.00%	2	0	52
Overvotes	0		0	0	0
Undervotes	24		2	0	22
Contest Totals	78		4	0	74

Summary Results Report
General Election
November 5, 2024

OFFICIAL RESULTS

County of Santa Cruz, State of Arizona

Mountain 23 23.1

Corporation Commissioner

Vote For 3

	TOTAL	VOTE %	Election Day	Provisional	Early Vote
DEM AGUILAR, YLENIA	15	14.71%	0	0	15
DEM HILL, JONATHON	14	13.73%	0	0	14
DEM POLACHECK, JOSHUA	16	15.69%	0	0	16
REP LOPEZ, RENE	18	17.65%	1	0	17
REP MARQUEZ PETERSON, LEA	18	17.65%	1	0	17
REP WALDEN, RACHEL	19	18.63%	2	0	17
GRN CEASE, MIKE	1	0.98%	0	0	1
GRN LUXENBERG, NINA	1	0.98%	0	0	1
Write-In Totals	0	0.00%	0	0	0
Write-In: Invalid Write-In 3	0	0.00%	0	0	0
Write-In: DEM BERTONE, FRANK	0	0.00%	0	0	0
Write-In: Invalid Write-In 1	0	0.00%	0	0	0
Write-In: Invalid Write-In 2	0	0.00%	0	0	0
Not Assigned	0	0.00%	0	0	0
Total Votes Cast	102	100.00%	4	0	98
Overvotes	0		0	0	0
Undervotes	15		2	0	13
Contest Totals	117		6	0	111

Board of Supervisors Dist. 3

Vote For 1

	TOTAL	VOTE %	Election Day	Provisional	Early Vote
DEM FANNING, JOHN	16	42.11%	0	0	16
REP JEREZ, JESUS V.	22	57.89%	2	0	20
Write-In Totals	0	0.00%	0	0	0
Write-In: Invalid Write-In	0	0.00%	0	0	0
Not Assigned	0	0.00%	0	0	0
Total Votes Cast	38	100.00%	2	0	36
Overvotes	0		0	0	0
Undervotes	1		0	0	1
Contest Totals	39		2	0	37

County Assessor

Vote For 1

	TOTAL	VOTE %	Election Day	Provisional	Early Vote
DEM RAMOS, PABLO A.	19	95.00%	0	0	19
Write-In Totals	1	5.00%	1	0	0
Write-In: Invalid Write-In	1	5.00%	1	0	0
Not Assigned	0	0.00%	0	0	0
Total Votes Cast	20	100.00%	1	0	19
Overvotes	0		0	0	0
Undervotes	19		1	0	18
Contest Totals	39		2	0	37

Summary Results Report
General Election
November 5, 2024

OFFICIAL RESULTS

County of Santa Cruz, State of Arizona

Mountain 23 23.1

County Attorney

Vote For 1

	TOTAL	VOTE %	Election Day	Provisional	Early Vote
DEM SILVA, GEORGE	19	95.00%	0	0	19
Write-In Totals	1	5.00%	1	0	0
Write-In: Invalid Write-In	1	5.00%	1	0	0
Not Assigned	0	0.00%	0	0	0
Total Votes Cast	20	100.00%	1	0	19
Overvotes	0		0	0	0
Undervotes	19		1	0	18
Contest Totals	39		2	0	37

County Recorder

Vote For 1

	TOTAL	VOTE %	Election Day	Provisional	Early Vote
DEM MORENO, ANA "ANITA"	18	94.74%	0	0	18
Write-In Totals	1	5.26%	1	0	0
Write-In: Invalid Write-In	1	5.26%	1	0	0
Not Assigned	0	0.00%	0	0	0
Total Votes Cast	19	100.00%	1	0	18
Overvotes	0		0	0	0
Undervotes	20		1	0	19
Contest Totals	39		2	0	37

County School Superintendent

Vote For 1

	TOTAL	VOTE %	Election Day	Provisional	Early Vote
DEM VELÁSQUEZ, ALFREDO I.	19	95.00%	0	0	19
Write-In Totals	1	5.00%	1	0	0
Write-In: Invalid Write-In	1	5.00%	1	0	0
Not Assigned	0	0.00%	0	0	0
Total Votes Cast	20	100.00%	1	0	19
Overvotes	0		0	0	0
Undervotes	19		1	0	18
Contest Totals	39		2	0	37

County Sheriff

Vote For 1

	TOTAL	VOTE %	Election Day	Provisional	Early Vote
DEM HATHAWAY, DAVID	16	42.11%	0	0	16
IND ARNOLD, TRAVIS	22	57.89%	2	0	20
Write-In Totals	0	0.00%	0	0	0
Write-In: Invalid Write-In	0	0.00%	0	0	0
Not Assigned	0	0.00%	0	0	0
Total Votes Cast	38	100.00%	2	0	36
Overvotes	0		0	0	0
Undervotes	1		0	0	1
Contest Totals	39		2	0	37

Summary Results Report
General Election
November 5, 2024

OFFICIAL RESULTS

County of Santa Cruz, State of Arizona

Mountain 23 23.1

County Treasurer

Vote For 1

	TOTAL	VOTE %	Election Day	Provisional	Early Vote
DEM PAZ, ALEJANDRO	19	95.00%	0	0	19
Write-In Totals	1	5.00%	1	0	0
Write-In: Invalid Write-In	1	5.00%	1	0	0
Write-In: IND ROMERO, CAROLA	0	0.00%	0	0	0
Not Assigned	0	0.00%	0	0	0
Total Votes Cast	20	100.00%	1	0	19
Overvotes	0		0	0	0
Undervotes	19		1	0	18
Contest Totals	39		2	0	37

Justice of the Peace

Vote For 1

	TOTAL	VOTE %	Election Day	Provisional	Early Vote
DEM OLAIZ, ADRIANA	17	48.57%	0	0	17
IND SEDGWICK, RACHAEL	18	51.43%	2	0	16
Write-In Totals	0	0.00%	0	0	0
Write-In: Invalid Write-In	0	0.00%	0	0	0
Not Assigned	0	0.00%	0	0	0
Total Votes Cast	35	100.00%	2	0	33
Overvotes	0		0	0	0
Undervotes	4		0	0	4
Contest Totals	39		2	0	37

Retain Justice Bolick

Vote For 1

	TOTAL	VOTE %	Election Day	Provisional	Early Vote
YES	25	83.33%	1	0	24
NO	5	16.67%	0	0	5
Total Votes Cast	30	100.00%	1	0	29
Overvotes	0		0	0	0
Undervotes	9		1	0	8
Contest Totals	39		2	0	37

Retain Justice King

Vote For 1

	TOTAL	VOTE %	Election Day	Provisional	Early Vote
YES	25	83.33%	1	0	24
NO	5	16.67%	0	0	5
Total Votes Cast	30	100.00%	1	0	29
Overvotes	0		0	0	0
Undervotes	9		1	0	8
Contest Totals	39		2	0	37

Mountain 23 23.1

Judge of the Superior Court Div. 2

Vote For 1

	TOTAL	VOTE %		Election Day	Provisional	Early Vote
ORTEGA, LILIANA	21	100.00%	<div><div></div></div>	1	0	20
Write-In Totals	0	0.00%	<div><div></div></div>	0	0	0
Write-In: Invalid Write-In	0	0.00%	<div><div></div></div>	0	0	0
Not Assigned	0	0.00%	<div><div></div></div>	0	0	0
Total Votes Cast	21	100.00%	<div><div></div></div>	1	0	20
Overvotes	0			0	0	0
Undervotes	18			1	0	17
Contest Totals	39			2	0	37

Proposition 133

Vote For 1

	TOTAL	VOTE %		Election Day	Provisional	Early Vote
YES	13	39.39%	<div><div></div></div>	2	0	11
NO	20	60.61%	<div><div></div></div>	0	0	20
Total Votes Cast	33	100.00%	<div><div></div></div>	2	0	31
Overvotes	0			0	0	0
Undervotes	6			0	0	6
Contest Totals	39			2	0	37

Proposition 134

Vote For 1

	TOTAL	VOTE %		Election Day	Provisional	Early Vote
YES	17	53.12%	<div><div></div></div>	2	0	15
NO	15	46.88%	<div><div></div></div>	0	0	15
Total Votes Cast	32	100.00%	<div><div></div></div>	2	0	30
Overvotes	1			0	0	1
Undervotes	6			0	0	6
Contest Totals	39			2	0	37

Proposition 135




Vote For 1

	TOTAL	VOTE %		Election Day	Provisional	Early Vote
YES	18	52.94%	<div><div></div></div>	2	0	16
NO	16	47.06%	<div><div></div></div>	0	0	16
Total Votes Cast	34	100.00%	<div><div></div></div>	2	0	32
Overvotes	0			0	0	0
Undervotes	5			0	0	5
Contest Totals	39			2	0	37

Mountain 23 23.1




Proposition 136

Vote For 1

	TOTAL	VOTE %	Election Day	Provisional	Early Vote
YES	11	33.33% 	2	0	9
NO	22	66.67% 	0	0	22
Total Votes Cast	33	100.00% 	2	0	31
Overvotes	0		0	0	0
Undervotes	6		0	0	6
Contest Totals	39		2	0	37




Proposition 137

Vote For 1

	TOTAL	VOTE %	Election Day	Provisional	Early Vote
YES	3	8.57% 	0	0	3
NO	32	91.43% 	2	0	30
Total Votes Cast	35	100.00% 	2	0	33
Overvotes	0		0	0	0
Undervotes	4		0	0	4
Contest Totals	39		2	0	37




Proposition 138

Vote For 1

	TOTAL	VOTE %	Election Day	Provisional	Early Vote
YES	5	14.29% 	0	0	5
NO	30	85.71% 	2	0	28
Total Votes Cast	35	100.00% 	2	0	33
Overvotes	0		0	0	0
Undervotes	4		0	0	4
Contest Totals	39		2	0	37

Proposition 139




Vote For 1

	TOTAL	VOTE %	Election Day	Provisional	Early Vote
YES	21	60.00% 	0	0	21
NO	14	40.00% 	2	0	12
Total Votes Cast	35	100.00% 	2	0	33
Overvotes	0		0	0	0
Undervotes	4		0	0	4
Contest Totals	39		2	0	37

Mountain 23 23.1




Proposition 140

Vote For 1

	TOTAL	VOTE %	Election Day	Provisional	Early Vote
YES	12	34.29% 	0	0	12
NO	23	65.71% 	2	0	21
Total Votes Cast	35	100.00% 	2	0	33
Overvotes	0		0	0	0
Undervotes	4		0	0	4
Contest Totals	39		2	0	37




Proposition 311

Vote For 1

	TOTAL	VOTE %	Election Day	Provisional	Early Vote
YES	23	65.71% 	2	0	21
NO	12	34.29% 	0	0	12
Total Votes Cast	35	100.00% 	2	0	33
Overvotes	0		0	0	0
Undervotes	4		0	0	4
Contest Totals	39		2	0	37




Proposition 312

Vote For 1

	TOTAL	VOTE %	Election Day	Provisional	Early Vote
YES	17	48.57% 	2	0	15
NO	18	51.43% 	0	0	18
Total Votes Cast	35	100.00% 	2	0	33
Overvotes	0		0	0	0
Undervotes	4		0	0	4
Contest Totals	39		2	0	37

Proposition 313

Vote For 1

	TOTAL	VOTE %	Election Day	Provisional	Early Vote
YES	19	54.29% 	1	0	18
NO	16	45.71% 	1	0	15
Total Votes Cast	35	100.00% 	2	0	33
Overvotes	0		0	0	0
Undervotes	4		0	0	4
Contest Totals	39		2	0	37

Mountain 23 23.1

Proposition 314
Vote For 1

	TOTAL	VOTE %	Election Day	Provisional	Early Vote
YES	23	65.71% <div><div></div></div>	2	0	21
NO	12	34.29% <div><div></div></div>	0	0	12
Total Votes Cast	35	100.00% <div><div></div></div>	2	0	33
Overvotes	0		0	0	0
Undervotes	4		0	0	4
Contest Totals	39		2	0	37

Proposition 315
Vote For 1

	TOTAL	VOTE %	Election Day	Provisional	Early Vote
YES	20	57.14% <div><div></div></div>	2	0	18
NO	15	42.86% <div><div></div></div>	0	0	15
Total Votes Cast	35	100.00% <div><div></div></div>	2	0	33
Overvotes	0		0	0	0
Undervotes	4		0	0	4
Contest Totals	39		2	0	37

Lake Patagonia 24 24.1/24.4

Statistics	TOTAL	Election Day	Provisional	Early Vote
Registered Voters - Total	50			
Ballots Cast - Total	41	4	0	37
Ballots Cast - Blank	0	0	0	0
Voter Turnout - Total	82.00%			

Presidential Electors

Vote For 1

	TOTAL	VOTE %	Election Day	Provisional	Early Vote
DEM HARRIS/WALZ	21	51.22%	1	0	20
REP TRUMP/VANCE	20	48.78%	3	0	17
LBT OLIVER/TER MAAT	0	0.00%	0	0	0
GRN STEIN/WARE	0	0.00%	0	0	0
Write-In Totals	0	0.00%	0	0	0
Write-In: CON SKOUSEN/COMBS	0	0.00%	0	0	0
Write-In: Invalid Write-In	0	0.00%	0	0	0
Write-In: IND AYYADURAI/ELLIS	0	0.00%	0	0	0
Write-In: NON	0	0.00%	0	0	0
Write-In: PSL DE LA	0	0.00%	0	0	0
Write-In: IND SHELTON/SERRA	0	0.00%	0	0	0
Not Assigned	0	0.00%	0	0	0
Total Votes Cast	41	100.00%	4	0	37
Overvotes	0		0	0	0
Undervotes	0		0	0	0
Contest Totals	41		4	0	37

U.S. Senator

Vote For 1

	TOTAL	VOTE %	Election Day	Provisional	Early Vote
DEM GALLEGOS, RUBEN	22	53.66%	1	0	21
REP LAKE, KARI	16	39.02%	3	0	13
GRN QUINTANA, EDUARDO	2	4.88%	0	0	2
Write-In Totals	1	2.44%	0	0	1
Write-In: Invalid Write-In	1	2.44%	0	0	1
Write-In: REP PROSSER, JANNIE "JANNIE"	0	0.00%	0	0	0
Write-In: LBT WILLIAMS, SARAH	0	0.00%	0	0	0
Write-In: IND BECKETT,	0	0.00%	0	0	0
Write-In: IND SANDERS,	0	0.00%	0	0	0
Write-In: NON BOZIC, DAVID	0	0.00%	0	0	0
Write-In: NON PETTY, SHAWN	0	0.00%	0	0	0
Write-In: UAT RODRIGUEZ,	0	0.00%	0	0	0
Not Assigned	0	0.00%	0	0	0
Total Votes Cast	41	100.00%	4	0	37
Overvotes	0		0	0	0
Undervotes	0		0	0	0
Contest Totals	41		4	0	37

Lake Patagonia 24 24.1/24.4

U.S. Representative in Congress Dist. 7

Vote For 1

	TOTAL	VOTE %	Election Day	Provisional	Early Vote
DEM GRIJALVA, RAÚL M.	22	53.66%	2	0	20
REP BUTIEREZ SR., DANIEL	19	46.34%	2	0	17
Write-In Totals	0	0.00%	0	0	0
Write-In: Invalid Write-In	0	0.00%	0	0	0
Not Assigned	0	0.00%	0	0	0
Total Votes Cast	41	100.00%	4	0	37
Overvotes	0		0	0	0
Undervotes	0		0	0	0
Contest Totals	41		4	0	37

State Senator Dist. 21

Vote For 1

	TOTAL	VOTE %	Election Day	Provisional	Early Vote
DEM GABALDÓN, ROSANNA	27	96.43%	1	0	26
Write-In Totals	1	3.57%	0	0	1
Write-In: Invalid Write-In	1	3.57%	0	0	1
Not Assigned	0	0.00%	0	0	0
Total Votes Cast	28	100.00%	1	0	27
Overvotes	0		0	0	0
Undervotes	13		3	0	10
Contest Totals	41		4	0	37

State Representative Dist. 21

Vote For 2

	TOTAL	VOTE %	Election Day	Provisional	Early Vote
DEM HERNANDEZ, CONSUELO	15	26.79%	1	0	14
DEM STAHL HAMILTON, STEPHANIE	20	35.71%	1	0	19
REP KIBBEY, CHRISTOPHER	20	35.71%	3	0	17
Write-In Totals	1	1.79%	1	0	0
Write-In: Invalid Write-In 1	1	1.79%	1	0	0
Write-In: Invalid Write-In 2	0	0.00%	0	0	0
Not Assigned	0	0.00%	0	0	0
Total Votes Cast	56	100.00%	6	0	50
Overvotes	0		0	0	0
Undervotes	26		2	0	24
Contest Totals	82		8	0	74

Summary Results Report
General Election
November 5, 2024

OFFICIAL RESULTS

County of Santa Cruz, State of Arizona

Lake Patagonia 24 24.1/24.4

Corporation Commissioner

Vote For 3

	TOTAL	VOTE %	Election Day	Provisional	Early Vote
DEM AGUILAR, YLENIA	20	19.05%	1	0	19
DEM HILL, JONATHON	17	16.19%	1	0	16
DEM POLACHECK, JOSHUA	19	18.10%	2	0	17
REP LOPEZ, RENE	17	16.19%	3	0	14
REP MARQUEZ PETERSON, LEA	13	12.38%	1	0	12
REP WALDEN, RACHEL	19	18.10%	2	0	17
GRN CEASE, MIKE	0	0.00%	0	0	0
GRN LUXENBERG, NINA	0	0.00%	0	0	0
Write-In Totals	0	0.00%	0	0	0
Write-In: Invalid Write-In 3	0	0.00%	0	0	0
Write-In: DEM BERTONE, FRANK	0	0.00%	0	0	0
Write-In: Invalid Write-In 1	0	0.00%	0	0	0
Write-In: Invalid Write-In 2	0	0.00%	0	0	0
Not Assigned	0	0.00%	0	0	0
Total Votes Cast	105	100.00%	10	0	95
Overvotes	0		0	0	0
Undervotes	18		2	0	16
Contest Totals	123		12	0	111

Board of Supervisors Dist. 3

Vote For 1

	TOTAL	VOTE %	Election Day	Provisional	Early Vote
DEM FANNING, JOHN	24	58.54%	1	0	23
REP JEREZ, JESUS V.	17	41.46%	3	0	14
Write-In Totals	0	0.00%	0	0	0
Write-In: Invalid Write-In	0	0.00%	0	0	0
Not Assigned	0	0.00%	0	0	0
Total Votes Cast	41	100.00%	4	0	37
Overvotes	0		0	0	0
Undervotes	0		0	0	0
Contest Totals	41		4	0	37

County Assessor

Vote For 1

	TOTAL	VOTE %	Election Day	Provisional	Early Vote
DEM RAMOS, PABLO A.	26	100.00%	2	0	24
Write-In Totals	0	0.00%	0	0	0
Write-In: Invalid Write-In	0	0.00%	0	0	0
Not Assigned	0	0.00%	0	0	0
Total Votes Cast	26	100.00%	2	0	24
Overvotes	0		0	0	0
Undervotes	15		2	0	13
Contest Totals	41		4	0	37

Summary Results Report
General Election
November 5, 2024

OFFICIAL RESULTS

County of Santa Cruz, State of Arizona

Lake Patagonia 24 24.1/24.4

County Attorney

Vote For 1

	TOTAL	VOTE %	Election Day	Provisional	Early Vote
DEM SILVA, GEORGE	27	100.00%	3	0	24
Write-In Totals	0	0.00%	0	0	0
Write-In: Invalid Write-In	0	0.00%	0	0	0
Not Assigned	0	0.00%	0	0	0
Total Votes Cast	27	100.00%	3	0	24
Overvotes	0		0	0	0
Undervotes	14		1	0	13
Contest Totals	41		4	0	37

County Recorder

Vote For 1

	TOTAL	VOTE %	Election Day	Provisional	Early Vote
DEM MORENO, ANA "ANITA"	29	100.00%	2	0	27
Write-In Totals	0	0.00%	0	0	0
Write-In: Invalid Write-In	0	0.00%	0	0	0
Not Assigned	0	0.00%	0	0	0
Total Votes Cast	29	100.00%	2	0	27
Overvotes	0		0	0	0
Undervotes	12		2	0	10
Contest Totals	41		4	0	37

County School Superintendent

Vote For 1

	TOTAL	VOTE %	Election Day	Provisional	Early Vote
DEM VELÁSQUEZ, ALFREDO I.	26	96.30%	3	0	23
Write-In Totals	1	3.70%	0	0	1
Write-In: Invalid Write-In	1	3.70%	0	0	1
Not Assigned	0	0.00%	0	0	0
Total Votes Cast	27	100.00%	3	0	24
Overvotes	0		0	0	0
Undervotes	14		1	0	13
Contest Totals	41		4	0	37

County Sheriff

Vote For 1

	TOTAL	VOTE %	Election Day	Provisional	Early Vote
DEM HATHAWAY, DAVID	20	50.00%	1	0	19
IND ARNOLD, TRAVIS	20	50.00%	3	0	17
Write-In Totals	0	0.00%	0	0	0
Write-In: Invalid Write-In	0	0.00%	0	0	0
Not Assigned	0	0.00%	0	0	0
Total Votes Cast	40	100.00%	4	0	36
Overvotes	0		0	0	0
Undervotes	1		0	0	1
Contest Totals	41		4	0	37

Lake Patagonia 24 24.1/24.4

County Treasurer

Vote For 1

	TOTAL	VOTE %	Election Day	Provisional	Early Vote
DEM PAZ, ALEJANDRO	24	92.31% <div><div></div></div>	3	0	21
Write-In Totals	2	7.69% <div><div></div></div>	0	0	2
Write-In: IND ROMERO, CAROLA	2	7.69% <div><div></div></div>	0	0	2
Write-In: Invalid Write-In	0	0.00% <div><div></div></div>	0	0	0
Not Assigned	0	0.00% <div><div></div></div>	0	0	0
Total Votes Cast	26	100.00% <div><div></div></div>	3	0	23
Overvotes	0		0	0	0
Undervotes	15		1	0	14
Contest Totals	41		4	0	37

Justice of the Peace

Vote For 1

	TOTAL	VOTE %	Election Day	Provisional	Early Vote
DEM OLAIZ, ADRIANA	20	48.78% <div><div></div></div>	2	0	18
IND SEDGWICK, RACHAEL	21	51.22% <div><div></div></div>	2	0	19
Write-In Totals	0	0.00% <div><div></div></div>	0	0	0
Write-In: Invalid Write-In	0	0.00% <div><div></div></div>	0	0	0
Not Assigned	0	0.00% <div><div></div></div>	0	0	0
Total Votes Cast	41	100.00% <div><div></div></div>	4	0	37
Overvotes	0		0	0	0
Undervotes	0		0	0	0
Contest Totals	41		4	0	37

Retain Justice Bolick

Vote For 1

	TOTAL	VOTE %	Election Day	Provisional	Early Vote
YES	22	64.71% <div><div></div></div>	0	0	22
NO	12	35.29% <div><div></div></div>	3	0	9
Total Votes Cast	34	100.00% <div><div></div></div>	3	0	31
Overvotes	0		0	0	0
Undervotes	7		1	0	6
Contest Totals	41		4	0	37

Retain Justice King

Vote For 1

	TOTAL	VOTE %	Election Day	Provisional	Early Vote
YES	23	65.71% <div><div></div></div>	0	0	23
NO	12	34.29% <div><div></div></div>	4	0	8
Total Votes Cast	35	100.00% <div><div></div></div>	4	0	31
Overvotes	0		0	0	0
Undervotes	6		0	0	6
Contest Totals	41		4	0	37

Lake Patagonia 24 24.1/24.4

Judge of the Superior Court Div. 2

Vote For 1

	TOTAL	VOTE %		Election Day	Provisional	Early Vote
ORTEGA, LILIANA	28	100.00%	<div><div></div></div>	4	0	24
Write-In Totals	0	0.00%	<div><div></div></div>	0	0	0
Write-In: Invalid Write-In	0	0.00%	<div><div></div></div>	0	0	0
Not Assigned	0	0.00%	<div><div></div></div>	0	0	0
Total Votes Cast	28	100.00%	<div><div></div></div>	4	0	24
Overvotes	0			0	0	0
Undervotes	13			0	0	13
Contest Totals	41			4	0	37

Proposition 133

Vote For 1

	TOTAL	VOTE %		Election Day	Provisional	Early Vote
YES	20	52.63%	<div><div></div></div>	1	0	19
NO	18	47.37%	<div><div></div></div>	3	0	15
Total Votes Cast	38	100.00%	<div><div></div></div>	4	0	34
Overvotes	0			0	0	0
Undervotes	3			0	0	3
Contest Totals	41			4	0	37

Proposition 134

Vote For 1

	TOTAL	VOTE %		Election Day	Provisional	Early Vote
YES	14	36.84%	<div><div></div></div>	1	0	13
NO	24	63.16%	<div><div></div></div>	3	0	21
Total Votes Cast	38	100.00%	<div><div></div></div>	4	0	34
Overvotes	0			0	0	0
Undervotes	3			0	0	3
Contest Totals	41			4	0	37

Proposition 135




Vote For 1

	TOTAL	VOTE %		Election Day	Provisional	Early Vote
YES	17	44.74%	<div><div></div></div>	1	0	16
NO	21	55.26%	<div><div></div></div>	3	0	18
Total Votes Cast	38	100.00%	<div><div></div></div>	4	0	34
Overvotes	0			0	0	0
Undervotes	3			0	0	3
Contest Totals	41			4	0	37

Lake Patagonia 24 24.1/24.4




Proposition 136

Vote For 1

	TOTAL	VOTE %	Election Day	Provisional	Early Vote
YES	7	18.92% 	0	0	7
NO	30	81.08% 	4	0	26
Total Votes Cast	37	100.00% 	4	0	33
Overvotes	0		0	0	0
Undervotes	4		0	0	4
Contest Totals	41		4	0	37




Proposition 137

Vote For 1

	TOTAL	VOTE %	Election Day	Provisional	Early Vote
YES	7	18.42% 	0	0	7
NO	31	81.58% 	4	0	27
Total Votes Cast	38	100.00% 	4	0	34
Overvotes	0		0	0	0
Undervotes	3		0	0	3
Contest Totals	41		4	0	37




Proposition 138

Vote For 1

	TOTAL	VOTE %	Election Day	Provisional	Early Vote
YES	5	13.16% 	0	0	5
NO	33	86.84% 	4	0	29
Total Votes Cast	38	100.00% 	4	0	34
Overvotes	0		0	0	0
Undervotes	3		0	0	3
Contest Totals	41		4	0	37

Proposition 139




Vote For 1

	TOTAL	VOTE %	Election Day	Provisional	Early Vote
YES	29	74.36% 	3	0	26
NO	10	25.64% 	1	0	9
Total Votes Cast	39	100.00% 	4	0	35
Overvotes	0		0	0	0
Undervotes	2		0	0	2
Contest Totals	41		4	0	37

Lake Patagonia 24 24.1/24.4




Proposition 140

Vote For 1

	TOTAL	VOTE %	Election Day	Provisional	Early Vote
YES	20	51.28% 	2	0	18
NO	19	48.72% 	2	0	17
Total Votes Cast	39	100.00% 	4	0	35
Overvotes	0		0	0	0
Undervotes	2		0	0	2
Contest Totals	41		4	0	37




Proposition 311

Vote For 1

	TOTAL	VOTE %	Election Day	Provisional	Early Vote
YES	26	66.67% 	2	0	24
NO	13	33.33% 	2	0	11
Total Votes Cast	39	100.00% 	4	0	35
Overvotes	0		0	0	0
Undervotes	3		0	0	3
Contest Totals	42		4	0	38




Proposition 312

Vote For 1

	TOTAL	VOTE %	Election Day	Provisional	Early Vote
YES	28	68.29% 	2	0	26
NO	13	31.71% 	2	0	11
Total Votes Cast	41	100.00% 	4	0	37
Overvotes	0		0	0	0
Undervotes	1		0	0	1
Contest Totals	42		4	0	38

Proposition 313

Vote For 1

	TOTAL	VOTE %	Election Day	Provisional	Early Vote
YES	28	66.67% 	2	0	26
NO	14	33.33% 	2	0	12
Total Votes Cast	42	100.00% 	4	0	38
Overvotes	0		0	0	0
Undervotes	0		0	0	0
Contest Totals	42		4	0	38

Lake Patagonia 24 24.1/24.4

Proposition 314
Vote For 1

	TOTAL	VOTE %	Election Day	Provisional	Early Vote
YES	23	54.76% <div><div></div></div>	2	0	21
NO	19	45.24% <div><div></div></div>	2	0	17
Total Votes Cast	42	100.00% <div><div></div></div>	4	0	38
Overvotes	0		0	0	0
Undervotes	0		0	0	0
Contest Totals	42		4	0	38

Proposition 315
Vote For 1

	TOTAL	VOTE %	Election Day	Provisional	Early Vote
YES	19	48.72% <div><div></div></div>	2	0	17
NO	20	51.28% <div><div></div></div>	2	0	18
Total Votes Cast	39	100.00% <div><div></div></div>	4	0	35
Overvotes	1		0	0	1
Undervotes	2		0	0	2
Contest Totals	42		4	0	38

Lake Patagonia 24 24.2

Statistics	TOTAL	Election Day	Provisional	Early Vote
Registered Voters - Total	105			
Ballots Cast - Total	88	7	0	81
Ballots Cast - Blank	3	1	0	2
Voter Turnout - Total	83.81%			

Presidential Electors

Vote For 1

	TOTAL	VOTE %	Election Day	Provisional	Early Vote
DEM HARRIS/WALZ	45	51.14%	0	0	45
REP TRUMP/VANCE	43	48.86%	7	0	36
LBT OLIVER/TER MAAT	0	0.00%	0	0	0
GRN STEIN/WARE	0	0.00%	0	0	0
Write-In Totals	0	0.00%	0	0	0
Write-In: CON SKOUSEN/COMBS	0	0.00%	0	0	0
Write-In: Invalid Write-In	0	0.00%	0	0	0
Write-In: IND AYYADURAI/ELLIS	0	0.00%	0	0	0
Write-In: NON	0	0.00%	0	0	0
Write-In: PSL DE LA	0	0.00%	0	0	0
Write-In: IND SHELTON/SERRA	0	0.00%	0	0	0
Not Assigned	0	0.00%	0	0	0
Total Votes Cast	88	100.00%	7	0	81
Overvotes	0		0	0	0
Undervotes	0		0	0	0
Contest Totals	88		7	0	81

U.S. Senator

Vote For 1

	TOTAL	VOTE %	Election Day	Provisional	Early Vote
DEM GALLEGOS, RUBEN	44	51.76%	0	0	44
REP LAKE, KARI	37	43.53%	5	0	32
GRN QUINTANA, EDUARDO	4	4.71%	1	0	3
Write-In Totals	0	0.00%	0	0	0
Write-In: Invalid Write-In	0	0.00%	0	0	0
Write-In: REP PROSSER, JANNIE "JANNIE"	0	0.00%	0	0	0
Write-In: LBT WILLIAMS, SARAH	0	0.00%	0	0	0
Write-In: IND BECKETT,	0	0.00%	0	0	0
Write-In: IND SANDERS,	0	0.00%	0	0	0
Write-In: NON BOZIC, DAVID	0	0.00%	0	0	0
Write-In: NON PETTY, SHAWN	0	0.00%	0	0	0
Write-In: UAT RODRIGUEZ,	0	0.00%	0	0	0
Not Assigned	0	0.00%	0	0	0
Total Votes Cast	85	100.00%	6	0	79
Overvotes	0		0	0	0
Undervotes	3		1	0	2
Contest Totals	88		7	0	81

Lake Patagonia 24 24.2

U.S. Representative in Congress Dist. 7

Vote For 1

	TOTAL	VOTE %	Election Day	Provisional	Early Vote
DEM GRIJALVA, RAÚL M.	44	53.01%	0	0	44
REP BUTIEREZ SR., DANIEL	39	46.99%	6	0	33
Write-In Totals	0	0.00%	0	0	0
Write-In: Invalid Write-In	0	0.00%	0	0	0
Not Assigned	0	0.00%	0	0	0
Total Votes Cast	83	100.00%	6	0	77
Overvotes	0		0	0	0
Undervotes	5		1	0	4
Contest Totals	88		7	0	81

State Senator Dist. 21

Vote For 1

	TOTAL	VOTE %	Election Day	Provisional	Early Vote
DEM GABALDÓN, ROSANNA	46	92.00%	0	0	46
Write-In Totals	4	8.00%	1	0	3
Write-In: Invalid Write-In	4	8.00%	1	0	3
Not Assigned	0	0.00%	0	0	0
Total Votes Cast	50	100.00%	1	0	49
Overvotes	0		0	0	0
Undervotes	38		6	0	32
Contest Totals	88		7	0	81

State Representative Dist. 21

Vote For 2

	TOTAL	VOTE %	Election Day	Provisional	Early Vote
DEM HERNANDEZ, CONSUELO	31	26.96%	0	0	31
DEM STAHL HAMILTON, STEPHANIE	41	35.65%	0	0	41
REP KIBBEY, CHRISTOPHER	43	37.39%	6	0	37
Write-In Totals	0	0.00%	0	0	0
Write-In: Invalid Write-In 1	0	0.00%	0	0	0
Write-In: Invalid Write-In 2	0	0.00%	0	0	0
Not Assigned	0	0.00%	0	0	0
Total Votes Cast	115	100.00%	6	0	109
Overvotes	0		0	0	0
Undervotes	61		8	0	53
Contest Totals	176		14	0	162

Summary Results Report
General Election
November 5, 2024

OFFICIAL RESULTS

County of Santa Cruz, State of Arizona

Lake Patagonia 24 24.2

Corporation Commissioner

Vote For 3

	TOTAL	VOTE %	Election Day	Provisional	Early Vote
DEM AGUILAR, YLENIA	35	15.35%	0	0	35
DEM HILL, JONATHON	38	16.67%	0	0	38
DEM POLACHECK, JOSHUA	37	16.23%	0	0	37
REP LOPEZ, RENE	37	16.23%	5	0	32
REP MARQUEZ PETERSON, LEA	31	13.60%	3	0	28
REP WALDEN, RACHEL	39	17.11%	5	0	34
GRN CEASE, MIKE	5	2.19%	2	0	3
GRN LUXENBERG, NINA	6	2.63%	0	0	6
Write-In Totals	0	0.00%	0	0	0
Write-In: Invalid Write-In 3	0	0.00%	0	0	0
Write-In: DEM BERTONE, FRANK	0	0.00%	0	0	0
Write-In: Invalid Write-In 1	0	0.00%	0	0	0
Write-In: Invalid Write-In 2	0	0.00%	0	0	0
Not Assigned	0	0.00%	0	0	0
Total Votes Cast	228	100.00%	15	0	213
Overvotes	0		0	0	0
Undervotes	36		6	0	30
Contest Totals	264		21	0	243

Board of Supervisors Dist. 3

Vote For 1

	TOTAL	VOTE %	Election Day	Provisional	Early Vote
DEM FANNING, JOHN	45	54.22%	0	0	45
REP JEREZ, JESUS V.	38	45.78%	6	0	32
Write-In Totals	0	0.00%	0	0	0
Write-In: Invalid Write-In	0	0.00%	0	0	0
Not Assigned	0	0.00%	0	0	0
Total Votes Cast	83	100.00%	6	0	77
Overvotes	0		0	0	0
Undervotes	5		1	0	4
Contest Totals	88		7	0	81

County Assessor

Vote For 1

	TOTAL	VOTE %	Election Day	Provisional	Early Vote
DEM RAMOS, PABLO A.	48	92.31%	0	0	48
Write-In Totals	4	7.69%	1	0	3
Write-In: Invalid Write-In	4	7.69%	1	0	3
Not Assigned	0	0.00%	0	0	0
Total Votes Cast	52	100.00%	1	0	51
Overvotes	0		0	0	0
Undervotes	36		6	0	30
Contest Totals	88		7	0	81

Lake Patagonia 24 24.2

County Attorney

Vote For 1

	TOTAL	VOTE %	Election Day	Provisional	Early Vote
DEM SILVA, GEORGE	46	92.00% <div><div></div></div>	0	0	46
Write-In Totals	4	8.00% <div><div></div></div>	1	0	3
Write-In: Invalid Write-In	4	8.00% <div><div></div></div>	1	0	3
Not Assigned	0	0.00% <div><div></div></div>	0	0	0
Total Votes Cast	50	100.00% <div><div></div></div>	1	0	49
Overvotes	0		0	0	0
Undervotes	38		6	0	32
Contest Totals	88		7	0	81

County Recorder

Vote For 1

	TOTAL	VOTE %	Election Day	Provisional	Early Vote
DEM MORENO, ANA "ANITA"	48	92.31% <div><div></div></div>	0	0	48
Write-In Totals	4	7.69% <div><div></div></div>	1	0	3
Write-In: Invalid Write-In	4	7.69% <div><div></div></div>	1	0	3
Not Assigned	0	0.00% <div><div></div></div>	0	0	0
Total Votes Cast	52	100.00% <div><div></div></div>	1	0	51
Overvotes	0		0	0	0
Undervotes	36		6	0	30
Contest Totals	88		7	0	81

County School Superintendent

Vote For 1

	TOTAL	VOTE %	Election Day	Provisional	Early Vote
DEM VELÁSQUEZ, ALFREDO I.	44	91.67% <div><div></div></div>	0	0	44
Write-In Totals	4	8.33% <div><div></div></div>	1	0	3
Write-In: Invalid Write-In	4	8.33% <div><div></div></div>	1	0	3
Not Assigned	0	0.00% <div><div></div></div>	0	0	0
Total Votes Cast	48	100.00% <div><div></div></div>	1	0	47
Overvotes	0		0	0	0
Undervotes	40		6	0	34
Contest Totals	88		7	0	81

County Sheriff

Vote For 1

	TOTAL	VOTE %	Election Day	Provisional	Early Vote
DEM HATHAWAY, DAVID	46	56.10% <div><div></div></div>	2	0	44
IND ARNOLD, TRAVIS	36	43.90% <div><div></div></div>	4	0	32
Write-In Totals	0	0.00% <div><div></div></div>	0	0	0
Write-In: Invalid Write-In	0	0.00% <div><div></div></div>	0	0	0
Not Assigned	0	0.00% <div><div></div></div>	0	0	0
Total Votes Cast	82	100.00% <div><div></div></div>	6	0	76
Overvotes	0		0	0	0
Undervotes	6		1	0	5
Contest Totals	88		7	0	81

Lake Patagonia 24 24.2

County Treasurer

Vote For 1

	TOTAL	VOTE %	Election Day	Provisional	Early Vote
DEM PAZ, ALEJANDRO	49	87.50%	0	0	49
Write-In Totals	7	12.50%	1	0	6
Write-In: Invalid Write-In	4	7.14%	1	0	3
Write-In: IND ROMERO, CAROLA	3	5.36%	0	0	3
Not Assigned	0	0.00%	0	0	0
Total Votes Cast	56	100.00%	1	0	55
Overvotes	0		0	0	0
Undervotes	32		6	0	26
Contest Totals	88		7	0	81

Justice of the Peace

Vote For 1

	TOTAL	VOTE %	Election Day	Provisional	Early Vote
DEM OLAIZ, ADRIANA	35	46.67%	0	0	35
IND SEDGWICK, RACHAEL	40	53.33%	5	0	35
Write-In Totals	0	0.00%	0	0	0
Write-In: Invalid Write-In	0	0.00%	0	0	0
Not Assigned	0	0.00%	0	0	0
Total Votes Cast	75	100.00%	5	0	70
Overvotes	0		0	0	0
Undervotes	13		2	0	11
Contest Totals	88		7	0	81

Retain Justice Bolick

Vote For 1

	TOTAL	VOTE %	Election Day	Provisional	Early Vote
YES	39	56.52%	5	0	34
NO	30	43.48%	0	0	30
Total Votes Cast	69	100.00%	5	0	64
Overvotes	0		0	0	0
Undervotes	19		2	0	17
Contest Totals	88		7	0	81

Retain Justice King

Vote For 1

	TOTAL	VOTE %	Election Day	Provisional	Early Vote
YES	40	58.82%	5	0	35
NO	28	41.18%	0	0	28
Total Votes Cast	68	100.00%	5	0	63
Overvotes	0		0	0	0
Undervotes	20		2	0	18
Contest Totals	88		7	0	81

Lake Patagonia 24 24.2

Judge of the Superior Court Div. 2

Vote For 1

	TOTAL	VOTE %	Election Day	Provisional	Early Vote
ORTEGA, LILIANA	43	95.56% <div><div></div></div>	1	0	42
Write-In Totals	2	4.44% <div><div></div></div>	1	0	1
Write-In: Invalid Write-In	2	4.44% <div><div></div></div>	1	0	1
Not Assigned	0	0.00% <div><div></div></div>	0	0	0
Total Votes Cast	45	100.00% <div><div></div></div>	2	0	43
Overvotes	0		0	0	0
Undervotes	43		5	0	38
Contest Totals	88		7	0	81

SCE#28 Board Member

Vote For 3

	TOTAL	VOTE %	Election Day	Provisional	Early Vote
FISH, DANIEL	28	23.33% <div><div></div></div>	3	0	25
GONZALES, DEBBIE	28	23.33% <div><div></div></div>	3	0	25
POTTINGER, CARRIE A.	40	33.33% <div><div></div></div>	4	0	36
WEMLINGER, JOHN	23	19.17% <div><div></div></div>	2	0	21
Write-In Totals	1	0.83% <div><div></div></div>	0	0	1
Write-In: Invalid Write-In 1	1	0.83% <div><div></div></div>	0	0	1
Write-In: Invalid Write-In 2	0	0.00% <div><div></div></div>	0	0	0
Write-In: Invalid Write-In 3	0	0.00% <div><div></div></div>	0	0	0
Not Assigned	0	0.00% <div><div></div></div>	0	0	0
Total Votes Cast	120	100.00% <div><div></div></div>	12	0	108
Overvotes	0		0	0	0
Undervotes	144		9	0	135
Contest Totals	264		21	0	243

Proposition 133

Vote For 1

	TOTAL	VOTE %	Election Day	Provisional	Early Vote
YES	27	35.53% <div><div></div></div>	4	0	23
NO	49	64.47% <div><div></div></div>	2	0	47
Total Votes Cast	76	100.00% <div><div></div></div>	6	0	70
Overvotes	0		0	0	0
Undervotes	12		1	0	11
Contest Totals	88		7	0	81

Proposition 134




Vote For 1

	TOTAL	VOTE %	Election Day	Provisional	Early Vote
YES	30	37.50% <div><div></div></div>	3	0	27
NO	50	62.50% <div><div></div></div>	3	0	47
Total Votes Cast	80	100.00% <div><div></div></div>	6	0	74
Overvotes	0		0	0	0
Undervotes	8		1	0	7
Contest Totals	88		7	0	81

Lake Patagonia 24 24.2




Proposition 135

Vote For 1

	TOTAL	VOTE %	Election Day	Provisional	Early Vote
YES	34	43.04% 	5	0	29
NO	45	56.96% 	1	0	44
Total Votes Cast	79	100.00% 	6	0	73
Overvotes	0		0	0	0
Undervotes	9		1	0	8
Contest Totals	88		7	0	81




Proposition 136

Vote For 1

	TOTAL	VOTE %	Election Day	Provisional	Early Vote
YES	30	37.50% 	5	0	25
NO	50	62.50% 	1	0	49
Total Votes Cast	80	100.00% 	6	0	74
Overvotes	0		0	0	0
Undervotes	8		1	0	7
Contest Totals	88		7	0	81




Proposition 137

Vote For 1

	TOTAL	VOTE %	Election Day	Provisional	Early Vote
YES	13	16.05% 	3	0	10
NO	68	83.95% 	3	0	65
Total Votes Cast	81	100.00% 	6	0	75
Overvotes	0		0	0	0
Undervotes	7		1	0	6
Contest Totals	88		7	0	81

Proposition 138




Vote For 1

	TOTAL	VOTE %	Election Day	Provisional	Early Vote
YES	24	29.27% 	2	0	22
NO	58	70.73% 	4	0	54
Total Votes Cast	82	100.00% 	6	0	76
Overvotes	0		0	0	0
Undervotes	6		1	0	5
Contest Totals	88		7	0	81

Lake Patagonia 24 24.2




Proposition 139

Vote For 1

	TOTAL	VOTE %	Election Day	Provisional	Early Vote
YES	59	71.08% 	4	0	55
NO	24	28.92% 	2	0	22
Total Votes Cast	83	100.00% 	6	0	77
Overvotes	0		0	0	0
Undervotes	5		1	0	4
Contest Totals	88		7	0	81




Proposition 140

Vote For 1

	TOTAL	VOTE %	Election Day	Provisional	Early Vote
YES	48	60.00% 	5	0	43
NO	32	40.00% 	1	0	31
Total Votes Cast	80	100.00% 	6	0	74
Overvotes	0		0	0	0
Undervotes	8		1	0	7
Contest Totals	88		7	0	81




Proposition 311

Vote For 1

	TOTAL	VOTE %	Election Day	Provisional	Early Vote
YES	50	59.52% 	6	0	44
NO	34	40.48% 	0	0	34
Total Votes Cast	84	100.00% 	6	0	78
Overvotes	0		0	0	0
Undervotes	4		1	0	3
Contest Totals	88		7	0	81

Proposition 312




Vote For 1

	TOTAL	VOTE %	Election Day	Provisional	Early Vote
YES	55	67.07% 	5	0	50
NO	27	32.93% 	0	0	27
Total Votes Cast	82	100.00% 	5	0	77
Overvotes	0		0	0	0
Undervotes	6		2	0	4
Contest Totals	88		7	0	81

Lake Patagonia 24 24.2




Proposition 313

Vote For 1

	TOTAL	VOTE %	Election Day	Provisional	Early Vote
YES	49	59.04% 	3	0	46
NO	34	40.96% 	3	0	31
Total Votes Cast	83	100.00% 	6	0	77
Overvotes	0		0	0	0
Undervotes	5		1	0	4
Contest Totals	88		7	0	81




Proposition 314

Vote For 1

	TOTAL	VOTE %	Election Day	Provisional	Early Vote
YES	48	58.54% 	6	0	42
NO	34	41.46% 	0	0	34
Total Votes Cast	82	100.00% 	6	0	76
Overvotes	0		0	0	0
Undervotes	6		1	0	5
Contest Totals	88		7	0	81

Proposition 315

Vote For 1

	TOTAL	VOTE %	Election Day	Provisional	Early Vote
YES	44	55.70% 	4	0	40
NO	35	44.30% 	2	0	33
Total Votes Cast	79	100.00% 	6	0	73
Overvotes	0		0	0	0
Undervotes	9		1	0	8
Contest Totals	88		7	0	81

Lake Patagonia 24 24.3

Statistics	TOTAL	Election Day	Provisional	Early Vote
Registered Voters - Total	0			
Ballots Cast - Total	0	0	0	0
Ballots Cast - Blank	0	0	0	0
Voter Turnout - Total	0.00%			

Presidential Electors

Vote For 1

	TOTAL	VOTE %	Election Day	Provisional	Early Vote
DEM HARRIS/WALZ	0		0	0	0
REP TRUMP/VANCE	0		0	0	0
LBT OLIVER/TER MAAT	0		0	0	0
GRN STEIN/WARE	0		0	0	0
Write-In Totals	0		0	0	0
Write-In: CON SKOUSEN/COMBS	0		0	0	0
Write-In: Invalid Write-In	0		0	0	0
Write-In: IND AYYADURAI/ELLIS	0		0	0	0
Write-In: NON	0		0	0	0
Write-In: PSL DE LA	0		0	0	0
Write-In: IND SHELTON/SERRA	0		0	0	0
Not Assigned	0		0	0	0
Total Votes Cast	0		0	0	0
Overvotes	0		0	0	0
Undervotes	0		0	0	0
Contest Totals	0		0	0	0

U.S. Senator

Vote For 1

	TOTAL	VOTE %	Election Day	Provisional	Early Vote
DEM GALLEGOS, RUBEN	0		0	0	0
REP LAKE, KARI	0		0	0	0
GRN QUINTANA, EDUARDO	0		0	0	0
Write-In Totals	0		0	0	0
Write-In: Invalid Write-In	0		0	0	0
Write-In: REP PROSSER, JANNIE "JANNIE"	0		0	0	0
Write-In: LBT WILLIAMS, SARAH	0		0	0	0
Write-In: IND BECKETT,	0		0	0	0
Write-In: IND SANDERS,	0		0	0	0
Write-In: NON BOZIC, DAVID	0		0	0	0
Write-In: NON PETTY, SHAWN	0		0	0	0
Write-In: UAT RODRIGUEZ,	0		0	0	0
Not Assigned	0		0	0	0
Total Votes Cast	0		0	0	0
Overvotes	0		0	0	0
Undervotes	0		0	0	0
Contest Totals	0		0	0	0

Lake Patagonia 24 24.3

U.S. Representative in Congress Dist. 7

Vote For 1

	TOTAL	VOTE %	Election Day	Provisional	Early Vote
DEM GRIJALVA, RAÚL M.	0		0	0	0
REP BUTIEREZ SR., DANIEL	0		0	0	0
Write-In Totals	0		0	0	0
Write-In: Invalid Write-In	0		0	0	0
Not Assigned	0		0	0	0
Total Votes Cast	0		0	0	0
Overvotes	0		0	0	0
Undervotes	0		0	0	0
Contest Totals	0		0	0	0

State Senator Dist. 21

Vote For 1

	TOTAL	VOTE %	Election Day	Provisional	Early Vote
DEM GABALDÓN, ROSANNA	0		0	0	0
Write-In Totals	0		0	0	0
Write-In: Invalid Write-In	0		0	0	0
Not Assigned	0		0	0	0
Total Votes Cast	0		0	0	0
Overvotes	0		0	0	0
Undervotes	0		0	0	0
Contest Totals	0		0	0	0

State Representative Dist. 21

Vote For 2

	TOTAL	VOTE %	Election Day	Provisional	Early Vote
DEM HERNANDEZ, CONSUELO	0		0	0	0
DEM STAHL HAMILTON, STEPHANIE	0		0	0	0
REP KIBBEY, CHRISTOPHER	0		0	0	0
Write-In Totals	0		0	0	0
Write-In: Invalid Write-In 1	0		0	0	0
Write-In: Invalid Write-In 2	0		0	0	0
Not Assigned	0		0	0	0
Total Votes Cast	0		0	0	0
Overvotes	0		0	0	0
Undervotes	0		0	0	0
Contest Totals	0		0	0	0

Summary Results Report
General Election
November 5, 2024

OFFICIAL RESULTS

County of Santa Cruz, State of Arizona

Lake Patagonia 24 24.3

Corporation Commissioner

Vote For 3

	TOTAL	VOTE %	Election Day	Provisional	Early Vote
DEM AGUILAR, YLENIA	0		0	0	0
DEM HILL, JONATHON	0		0	0	0
DEM POLACHECK, JOSHUA	0		0	0	0
REP LOPEZ, RENE	0		0	0	0
REP MARQUEZ PETERSON, LEA	0		0	0	0
REP WALDEN, RACHEL	0		0	0	0
GRN CEASE, MIKE	0		0	0	0
GRN LUXENBERG, NINA	0		0	0	0
Write-In Totals	0		0	0	0
Write-In: Invalid Write-In 3	0		0	0	0
Write-In: DEM BERTONE, FRANK	0		0	0	0
Write-In: Invalid Write-In 1	0		0	0	0
Write-In: Invalid Write-In 2	0		0	0	0
Not Assigned	0		0	0	0
Total Votes Cast	0		0	0	0
Overvotes	0		0	0	0
Undervotes	0		0	0	0
Contest Totals	0		0	0	0

Board of Supervisors Dist. 3

Vote For 1

	TOTAL	VOTE %	Election Day	Provisional	Early Vote
DEM FANNING, JOHN	0		0	0	0
REP JEREZ, JESUS V.	0		0	0	0
Write-In Totals	0		0	0	0
Write-In: Invalid Write-In	0		0	0	0
Not Assigned	0		0	0	0
Total Votes Cast	0		0	0	0
Overvotes	0		0	0	0
Undervotes	0		0	0	0
Contest Totals	0		0	0	0

County Assessor

Vote For 1

	TOTAL	VOTE %	Election Day	Provisional	Early Vote
DEM RAMOS, PABLO A.	0		0	0	0
Write-In Totals	0		0	0	0
Write-In: Invalid Write-In	0		0	0	0
Not Assigned	0		0	0	0
Total Votes Cast	0		0	0	0
Overvotes	0		0	0	0
Undervotes	0		0	0	0
Contest Totals	0		0	0	0

Lake Patagonia 24 24.3

County Attorney

Vote For 1

	TOTAL	VOTE %	Election Day	Provisional	Early Vote
DEM SILVA, GEORGE	0		0	0	0
Write-In Totals	0		0	0	0
Write-In: Invalid Write-In	0		0	0	0
Not Assigned	0		0	0	0
Total Votes Cast	0		0	0	0
Overvotes	0		0	0	0
Undervotes	0		0	0	0
Contest Totals	0		0	0	0

County Recorder

Vote For 1

	TOTAL	VOTE %	Election Day	Provisional	Early Vote
DEM MORENO, ANA "ANITA"	0		0	0	0
Write-In Totals	0		0	0	0
Write-In: Invalid Write-In	0		0	0	0
Not Assigned	0		0	0	0
Total Votes Cast	0		0	0	0
Overvotes	0		0	0	0
Undervotes	0		0	0	0
Contest Totals	0		0	0	0

County School Superintendent

Vote For 1

	TOTAL	VOTE %	Election Day	Provisional	Early Vote
DEM VELÁSQUEZ, ALFREDO I.	0		0	0	0
Write-In Totals	0		0	0	0
Write-In: Invalid Write-In	0		0	0	0
Not Assigned	0		0	0	0
Total Votes Cast	0		0	0	0
Overvotes	0		0	0	0
Undervotes	0		0	0	0
Contest Totals	0		0	0	0

County Sheriff

Vote For 1

	TOTAL	VOTE %	Election Day	Provisional	Early Vote
DEM HATHAWAY, DAVID	0		0	0	0
IND ARNOLD, TRAVIS	0		0	0	0
Write-In Totals	0		0	0	0
Write-In: Invalid Write-In	0		0	0	0
Not Assigned	0		0	0	0
Total Votes Cast	0		0	0	0
Overvotes	0		0	0	0
Undervotes	0		0	0	0
Contest Totals	0		0	0	0

Lake Patagonia 24 24.3

County Treasurer

Vote For 1

	TOTAL	VOTE %	Election Day	Provisional	Early Vote
DEM PAZ, ALEJANDRO	0		0	0	0
Write-In Totals	0		0	0	0
Write-In: Invalid Write-In	0		0	0	0
Write-In: IND ROMERO, CAROLA	0		0	0	0
Not Assigned	0		0	0	0
Total Votes Cast	0		0	0	0
Overvotes	0		0	0	0
Undervotes	0		0	0	0
Contest Totals	0		0	0	0

Justice of the Peace

Vote For 1

	TOTAL	VOTE %	Election Day	Provisional	Early Vote
DEM OLAIZ, ADRIANA	0		0	0	0
IND SEDGWICK, RACHAEL	0		0	0	0
Write-In Totals	0		0	0	0
Write-In: Invalid Write-In	0		0	0	0
Not Assigned	0		0	0	0
Total Votes Cast	0		0	0	0
Overvotes	0		0	0	0
Undervotes	0		0	0	0
Contest Totals	0		0	0	0

Retain Justice Bolick

Vote For 1

	TOTAL	VOTE %	Election Day	Provisional	Early Vote
YES	0		0	0	0
NO	0		0	0	0
Total Votes Cast	0		0	0	0
Overvotes	0		0	0	0
Undervotes	0		0	0	0
Contest Totals	0		0	0	0

Retain Justice King

Vote For 1

	TOTAL	VOTE %	Election Day	Provisional	Early Vote
YES	0		0	0	0
NO	0		0	0	0
Total Votes Cast	0		0	0	0
Overvotes	0		0	0	0
Undervotes	0		0	0	0
Contest Totals	0		0	0	0

Lake Patagonia 24 24.3

Judge of the Superior Court Div. 2

Vote For 1

	TOTAL	VOTE %	Election Day	Provisional	Early Vote
ORTEGA, LILIANA	0		0	0	0
Write-In Totals	0		0	0	0
Write-In: Invalid Write-In	0		0	0	0
Not Assigned	0		0	0	0
Total Votes Cast	0		0	0	0
Overvotes	0		0	0	0
Undervotes	0		0	0	0
Contest Totals	0		0	0	0

SCV#35 Board Member

Vote For 2

	TOTAL	VOTE %	Election Day	Provisional	Early Vote
BEACH, BRAD	0		0	0	0
COOK, DOUGLAS	0		0	0	0
FREDERICK, LARRY	0		0	0	0
GUERRERO, BEN	0		0	0	0
KRAMER, JOEL	0		0	0	0
Write-In Totals	0		0	0	0
Write-In: Invalid Write-In 1	0		0	0	0
Write-In: Invalid Write-In 2	0		0	0	0
Not Assigned	0		0	0	0
Total Votes Cast	0		0	0	0
Overvotes	0		0	0	0
Undervotes	0		0	0	0
Contest Totals	0		0	0	0

Proposition 133

Vote For 1

	TOTAL	VOTE %	Election Day	Provisional	Early Vote
YES	0		0	0	0
NO	0		0	0	0
Total Votes Cast	0		0	0	0
Overvotes	0		0	0	0
Undervotes	0		0	0	0
Contest Totals	0		0	0	0

Proposition 134

Vote For 1

	TOTAL	VOTE %	Election Day	Provisional	Early Vote
YES	0		0	0	0
NO	0		0	0	0
Total Votes Cast	0		0	0	0
Overvotes	0		0	0	0
Undervotes	0		0	0	0
Contest Totals	0		0	0	0

Lake Patagonia 24 24.3

Proposition 135
Vote For 1

	TOTAL	VOTE %	Election Day	Provisional	Early Vote
YES	0		0	0	0
NO	0		0	0	0
Total Votes Cast	0		0	0	0
Overvotes	0		0	0	0
Undervotes	0		0	0	0
Contest Totals	0		0	0	0

Proposition 136
Vote For 1

	TOTAL	VOTE %	Election Day	Provisional	Early Vote
YES	0		0	0	0
NO	0		0	0	0
Total Votes Cast	0		0	0	0
Overvotes	0		0	0	0
Undervotes	0		0	0	0
Contest Totals	0		0	0	0

Proposition 137
Vote For 1

	TOTAL	VOTE %	Election Day	Provisional	Early Vote
YES	0		0	0	0
NO	0		0	0	0
Total Votes Cast	0		0	0	0
Overvotes	0		0	0	0
Undervotes	0		0	0	0
Contest Totals	0		0	0	0

Proposition 138
Vote For 1

	TOTAL	VOTE %	Election Day	Provisional	Early Vote
YES	0		0	0	0
NO	0		0	0	0
Total Votes Cast	0		0	0	0
Overvotes	0		0	0	0
Undervotes	0		0	0	0
Contest Totals	0		0	0	0

Lake Patagonia 24 24.3

Proposition 139
Vote For 1

	TOTAL	VOTE %	Election Day	Provisional	Early Vote
YES	0		0	0	0
NO	0		0	0	0
Total Votes Cast	0		0	0	0
Overvotes	0		0	0	0
Undervotes	0		0	0	0
Contest Totals	0		0	0	0

Proposition 140
Vote For 1

	TOTAL	VOTE %	Election Day	Provisional	Early Vote
YES	0		0	0	0
NO	0		0	0	0
Total Votes Cast	0		0	0	0
Overvotes	0		0	0	0
Undervotes	0		0	0	0
Contest Totals	0		0	0	0

Proposition 311
Vote For 1

	TOTAL	VOTE %	Election Day	Provisional	Early Vote
YES	0		0	0	0
NO	0		0	0	0
Total Votes Cast	0		0	0	0
Overvotes	0		0	0	0
Undervotes	0		0	0	0
Contest Totals	0		0	0	0

Proposition 312
Vote For 1

	TOTAL	VOTE %	Election Day	Provisional	Early Vote
YES	0		0	0	0
NO	0		0	0	0
Total Votes Cast	0		0	0	0
Overvotes	0		0	0	0
Undervotes	0		0	0	0
Contest Totals	0		0	0	0

Lake Patagonia 24 24.3

Proposition 313

Vote For 1

	TOTAL	VOTE %	Election Day	Provisional	Early Vote
YES	0		0	0	0
NO	0		0	0	0
Total Votes Cast	0		0	0	0
Overvotes	0		0	0	0
Undervotes	0		0	0	0
Contest Totals	0		0	0	0

Proposition 314

Vote For 1

	TOTAL	VOTE %	Election Day	Provisional	Early Vote
YES	0		0	0	0
NO	0		0	0	0
Total Votes Cast	0		0	0	0
Overvotes	0		0	0	0
Undervotes	0		0	0	0
Contest Totals	0		0	0	0

Proposition 315

Vote For 1

	TOTAL	VOTE %	Election Day	Provisional	Early Vote
YES	0		0	0	0
NO	0		0	0	0
Total Votes Cast	0		0	0	0
Overvotes	0		0	0	0
Undervotes	0		0	0	0
Contest Totals	0		0	0	0

SCV#35 Override Cont.

Vote For 1

	TOTAL	VOTE %	Election Day	Provisional	Early Vote
OVERRIDE CONT. YES	0		0	0	0
OVERRIDE CONT. NO	0		0	0	0
Total Votes Cast	0		0	0	0
Overvotes	0		0	0	0
Undervotes	0		0	0	0
Contest Totals	0		0	0	0