

General Election
November 8, 2016
Official Canvass
Wayne County, Illinois



Dated: Monday, November 28, 2016

Issued by:

Elizabeth Woodrow
Elizabeth Woodrow
Wayne County Clerk

General Election
November 8, 2016
Elizabeth Woodrow
Wayne County Clerk

Summary of Votes by Precinct

	REGISTERED VOTES	BALLOTS CAST	TURNOUT
ARRINGTON	260	191	73.46%
ARRINGTON TOWNSHIP TOTALS	260	191	73.46%
BARNHILL	450	350	77.78%
BARNHILL TOWNSHIP TOTALS	450	350	77.78%
BEDFORD	709	494	69.68%
BEDFORD TOWNSHIP TOTALS	709	494	69.68%
BERRY	246	169	68.70%
BERRY TOWNSHIP TOTALS	246	169	68.70%
BIG MOUND 1	840	558	66.43%
BIG MOUND 2	493	299	60.65%
BIG MOUND TOWNSHIP TOTALS	1,333	857	64.29%
ELM RIVER	195	146	74.87%
ELM RIVER TOWNSHIP TOTALS	195	146	74.87%
FOUR MILE	440	303	68.86%
FOUR MILE TOWNSHIP TOTALS	440	303	68.86%
GARDEN HILL	94	62	65.96%
GARDEN HILL TOWNSHIP TOTALS	94	62	65.96%
GROVER	878	527	60.02%
GROVER TOWNSHIP TOTALS	878	527	60.02%
RIDER	643	349	54.28%
RIDER TOWNSHIP TOTALS	643	349	54.28%
FAIRFIELD 1	407	274	67.32%
FAIRFIELD 2	535	394	73.64%
FAIRFIELD TOWNSHIP TOTALS	942	668	70.91%
MERRIAM	428	307	71.73%
MERRIAM TOWNSHIP TOTALS	428	307	71.73%
HICKORY HILL	240	179	74.58%
HICKORY HILL TOWNSHIP TOTALS	240	179	74.58%
INDIAN PRAIRIE	429	328	76.46%
INDIAN PRAIRIE TOWNSHIP TOTALS	429	328	76.46%
JASPER 1	794	604	76.07%
JASPER 2	572	377	65.91%

General Election
November 8, 2016
Elizabeth Woodrow
Wayne County Clerk

Summary of Votes by Precinct

	REGISTERED VOTES	BALLOTS CAST	TURNOUT
JASPER TOWNSHIP TOTALS	1,366	981	71.82%
KEITH	277	190	68.59%
KEITH TOWNSHIP TOTALS	277	190	68.59%
LAMARD 1	727	514	70.70%
LAMARD 2	296	177	59.80%
LAMARD TOWNSHIP TOTALS	1,023	691	67.55%
GOLDENGATE	348	243	69.83%
GOLDENGATE TOWNSHIP TOTALS	348	243	69.83%
MASSILON	108	75	69.44%
MASSILON TOWNSHIP TOTALS	108	75	69.44%
MT. ERIE	263	201	76.43%
MT. ERIE TOWNSHIP TOTALS	263	201	76.43%
ORCHARD	320	229	71.56%
ORCHARD TOWNSHIP TOTALS	320	229	71.56%
OREL	1,070	768	71.78%
OREL TOWNSHIP TOTALS	1,070	768	71.78%
ZIF	86	64	74.42%
ZIF TOWNSHIP TOTALS	86	64	74.42%
WAYNE COUNTY TOTALS	12,148	8,372	68.92%

General Election
November 8, 2016
Official Canvass
Wayne County, Illinois



PRESIDENT

Dated: Monday, November 28, 2016

Issued by:

A handwritten signature in cursive script, reading "Elizabeth Woodrow", is positioned above the printed name.

Elizabeth Woodrow
Wayne County Clerk

General Election
November 8, 2016
Elizabeth Woodrow
Wayne County Clerk

PRESIDENT
FOR PRESIDENT AND VICE PRESIDENT
(Vote for 1)

	REGISTERED VOTES	BALLOTS CAST	TURNOUT	(DONALD J. TRUMP (MICHAEL R. PENCE Republican	(HILLARY RODHAM CLINTON (TIMOTHY MICHAEL KAINE Democratic	(JILL STEIN (AJAMU BARAKA Libertarian	(GARY JOHNSON (BILL WELD Green	MARSHALL ROY SCHOENKE JAMES CREIGHTON MITCHELL, JR. (Write-In) Nonpartisan	JOSEPH A MALDONADO (Write-In) Nonpartisan	LAIO MORRIS (Write-In) Nonpartisan	DARRELL CASTLE SCOTT BRADLEY (Write-In) Nonpartisan
ARRINGTON	260	191	73.46%	165	19	2	4	0	0	0	0
ARRINGTON TOWNSHIP TOTALS	260	191	73.46%	165	19	2	4	0	0	0	0
BARNHILL	450	350	77.78%	299	36	8	0	0	0	0	0
BARNHILL TOWNSHIP TOTALS	450	350	77.78%	299	36	8	0	0	0	0	0
BEDFORD	709	494	69.68%	408	62	9	6	0	0	0	0
BEDFORD TOWNSHIP TOTALS	709	494	69.68%	408	62	9	6	0	0	0	0
BERRY	246	169	68.70%	145	14	3	0	0	0	0	0
BERRY TOWNSHIP TOTALS	246	169	68.70%	145	14	3	0	0	0	0	0
BIG MOUND 1	840	558	66.43%	433	101	16	2	0	0	0	0
BIG MOUND 2	493	299	60.65%	231	53	8	2	0	0	0	0
BIG MOUND TOWNSHIP TOTALS	1,333	857	64.29%	664	154	24	4	0	0	0	0
ELM RIVER	195	146	74.87%	131	15	0	0	0	0	0	0
ELM RIVER TOWNSHIP TOTALS	195	146	74.87%	131	15	0	0	0	0	0	0
FOUR MILE	440	303	68.86%	248	42	4	3	0	0	0	0
FOUR MILE TOWNSHIP TOTALS	440	303	68.86%	248	42	4	3	0	0	0	0
GARDEN HILL	94	62	65.96%	50	7	3	0	0	0	0	0
GARDEN HILL TOWNSHIP TOTALS	94	62	65.96%	50	7	3	0	0	0	0	0
GROVER	878	527	60.02%	419	80	22	1	0	0	0	0
GROVER TOWNSHIP TOTALS	878	527	60.02%	419	80	22	1	0	0	0	0
RIDER	643	349	54.28%	285	45	9	4	0	0	0	0
RIDER TOWNSHIP TOTALS	643	349	54.28%	285	45	9	4	0	0	0	0
FAIRFIELD 1	407	274	67.32%	222	37	9	1	0	0	0	0
FAIRFIELD 2	535	394	73.64%	321	52	11	6	0	0	0	0
FAIRFIELD TOWNSHIP TOTALS	942	668	70.91%	543	89	20	7	0	0	0	0
MERRIAM	428	307	71.73%	260	38	5	1	0	0	0	0
MERRIAM TOWNSHIP TOTALS	428	307	71.73%	260	38	5	1	0	0	0	0
HICKORY HILL	240	179	74.58%	154	20	4	0	0	0	0	0
HICKORY HILL TOWNSHIP TOTALS	240	179	74.58%	154	20	4	0	0	0	0	0
INDIAN PRAIRIE	429	328	76.46%	285	25	7	5	0	0	0	0
INDIAN PRAIRIE TOWNSHIP TOTALS	429	328	76.46%	285	25	7	5	0	0	0	0
JASPER 1	794	604	76.07%	530	57	8	5	0	0	0	0
JASPER 2	572	377	65.91%	300	56	13	2	0	0	0	0

General Election
November 8, 2016
Elizabeth Woodrow
Wayne County Clerk

PRESIDENT
FOR PRESIDENT AND VICE PRESIDENT
(Vote for 1)

	REGISTERED VOTES	BALLOTS CAST	TURNOUT	(DONALD J. TRUMP (MICHAEL R. PENCE Republican	(HILLARY RODHAM CLINTON (TIMOTHY MICHAEL KAINE Democratic	(JILL STEIN (AJAMU BARAKA Libertarian	(GARY JOHNSON (BILL WELD Green	MARSHALL ROY SCHOENKE JAMES CREIGHTON MITCHELL, JR. (Write-In)	Nonpartisan JOSEPH A MALDONADO (Write-In) Nonpartisan	LAIO MORRIS (Write-In) Nonpartisan	DARRELL CASTLE SCOTT BRADLEY (Write-In) Nonpartisan
JASPER TOWNSHIP TOTALS	1,366	981	71.82%	830	113	21	7	0	0	0	0
KEITH	277	190	68.59%	164	21	3	1	0	0	0	0
KEITH TOWNSHIP TOTALS	277	190	68.59%	164	21	3	1	0	0	0	0
LAMARD 1	727	514	70.70%	426	59	18	2	0	0	0	0
LAMARD 2	296	177	59.80%	152	18	4	1	0	0	0	0
LAMARD TOWNSHIP TOTALS	1,023	691	67.55%	578	77	22	3	0	0	0	0
GOLDENGATE	348	243	69.83%	207	26	2	1	0	0	0	0
GOLDENGATE TOWNSHIP TOTALS	348	243	69.83%	207	26	2	1	0	0	0	0
MASSILON	108	75	69.44%	63	10	2	0	0	0	0	0
MASSILON TOWNSHIP TOTALS	108	75	69.44%	63	10	2	0	0	0	0	0
MT. ERIE	263	201	76.43%	169	27	4	0	0	0	0	0
MT. ERIE TOWNSHIP TOTALS	263	201	76.43%	169	27	4	0	0	0	0	0
ORCHARD	320	229	71.56%	207	16	3	0	0	0	0	0
ORCHARD TOWNSHIP TOTALS	320	229	71.56%	207	16	3	0	0	0	0	0
OREL	1,070	768	71.78%	634	107	14	8	0	0	0	0
OREL TOWNSHIP TOTALS	1,070	768	71.78%	634	107	14	8	0	0	0	0
ZIF	86	64	74.42%	59	5	0	0	0	0	0	0
ZIF TOWNSHIP TOTALS	86	64	74.42%	59	5	0	0	0	0	0	0
WAYNE COUNTY TOTALS	12,148	8,372	68.92%	6,967	1,048	191	55	0	0	0	0

General Election
November 8, 2016
Elizabeth Woodrow
Wayne County Clerk

PRESIDENT
FOR PRESIDENT AND VICE PRESIDENT
(Vote for 1)

	REGISTERED VOTES	BALLOTS CAST	TURNOUT	TOM HOEFLING (Write-In) Nonpartisan	COOP SMITH (Write-In) Nonpartisan	EVAN MCMULLIN (Write-In) Nonpartisan	LAURENCE KOTLIKOFF EDWARD LEAMER (Write-In) Nonpartisan
ARRINGTON	260	191	73.46%	0	0	0	0
ARRINGTON TOWNSHIP TOTALS	260	191	73.46%	0	0	0	0
BARNHILL	450	350	77.78%	0	0	0	0
BARNHILL TOWNSHIP TOTALS	450	350	77.78%	0	0	0	0
BEDFORD	709	494	69.68%	0	0	0	0
BEDFORD TOWNSHIP TOTALS	709	494	69.68%	0	0	0	0
BERRY	246	169	68.70%	0	0	0	0
BERRY TOWNSHIP TOTALS	246	169	68.70%	0	0	0	0
BIG MOUND 1	840	558	66.43%	0	0	0	0
BIG MOUND 2	493	299	60.65%	0	0	0	0
BIG MOUND TOWNSHIP TOTALS	1,333	857	64.29%	0	0	0	0
ELM RIVER	195	146	74.87%	0	0	0	0
ELM RIVER TOWNSHIP TOTALS	195	146	74.87%	0	0	0	0
FOUR MILE	440	303	68.86%	0	0	0	0
FOUR MILE TOWNSHIP TOTALS	440	303	68.86%	0	0	0	0
GARDEN HILL	94	62	65.96%	0	0	0	0
GARDEN HILL TOWNSHIP TOTALS	94	62	65.96%	0	0	0	0
GROVER	878	527	60.02%	0	0	0	0
GROVER TOWNSHIP TOTALS	878	527	60.02%	0	0	0	0
RIDER	643	349	54.28%	0	0	2	0
RIDER TOWNSHIP TOTALS	643	349	54.28%	0	0	2	0
FAIRFIELD 1	407	274	67.32%	0	0	0	0
FAIRFIELD 2	535	394	73.64%	0	0	0	0
FAIRFIELD TOWNSHIP TOTALS	942	668	70.91%	0	0	0	0
MERRIAM	428	307	71.73%	0	0	0	0
MERRIAM TOWNSHIP TOTALS	428	307	71.73%	0	0	0	0
HICKORY HILL	240	179	74.58%	0	0	0	0
HICKORY HILL TOWNSHIP TOTALS	240	179	74.58%	0	0	0	0
INDIAN PRAIRIE	429	328	76.46%	0	0	1	0
INDIAN PRAIRIE TOWNSHIP TOTALS	429	328	76.46%	0	0	1	0
JASPER 1	794	604	76.07%	0	0	0	0
JASPER 2	572	377	65.91%	0	0	0	0

General Election
November 8, 2016
Elizabeth Woodrow
Wayne County Clerk

PRESIDENT
FOR PRESIDENT AND VICE PRESIDENT
(Vote for 1)

	REGISTERED VOTES	BALLOTS CAST	TURNOUT	TOM HOEFLING (Write-In) Nonpartisan	COOP SMITH (Write-In) Nonpartisan	EVAN MCMULLIN (Write-In) Nonpartisan	LAURENCE KOTLIKOFF EDWARD LEAMER (Write-In) Nonpartisan
JASPER TOWNSHIP TOTALS	1,366	981	71.82%	0	0	0	0
KEITH	277	190	68.59%	0	0	1	0
KEITH TOWNSHIP TOTALS	277	190	68.59%	0	0	1	0
LAMARD 1	727	514	70.70%	0	0	0	0
LAMARD 2	296	177	59.80%	0	0	0	0
LAMARD TOWNSHIP TOTALS	1,023	691	67.55%	0	0	0	0
GOLDENGATE	348	243	69.83%	0	0	0	0
GOLDENGATE TOWNSHIP TOTALS	348	243	69.83%	0	0	0	0
MASSILON	108	75	69.44%	0	0	0	0
MASSILON TOWNSHIP TOTALS	108	75	69.44%	0	0	0	0
MT. ERIE	263	201	76.43%	0	0	0	0
MT. ERIE TOWNSHIP TOTALS	263	201	76.43%	0	0	0	0
ORCHARD	320	229	71.56%	0	0	0	0
ORCHARD TOWNSHIP TOTALS	320	229	71.56%	0	0	0	0
OREL	1,070	768	71.78%	0	0	0	0
OREL TOWNSHIP TOTALS	1,070	768	71.78%	0	0	0	0
ZIF	86	64	74.42%	0	0	0	0
ZIF TOWNSHIP TOTALS	86	64	74.42%	0	0	0	0
WAYNE COUNTY TOTALS	12,148	8,372	68.92%	0	0	4	0


CANVASS OF VOTES
in Wayne County County, Illinois at the General Election on November 8, 2016

STATE OF ILLINOIS
COUNTY OF WAYNE COUNTY

PRESIDENT

I, Elizabeth Woodrow, Wayne County Clerk, do hereby certify that the above is a correct copy of the Canvass of votes cast at the General Election held in Wayne County on November 8, 2016. This canvass was made by the County Canvassing Board of Wayne County and is now on file in my office.

Dated: Monday, November 28, 2016



Elizabeth Woodrow, County Clerk

General Election
November 8, 2016
Official Canvass
Wayne County, Illinois



FEDERAL

Dated: Monday, November 28, 2016
Issued by:

Elizabeth Woodrow
Elizabeth Woodrow
Wayne County Clerk

General Election
November 8, 2016
Elizabeth Woodrow
Wayne County Clerk

FEDERAL
FOR UNITED STATES SENATOR
(Vote for 1)

	REGISTERED VOTES	BALLOTS CAST	TURNOUT	MARK STEVEN KIRK Republican	TAMMY DUCKWORTH Democratic	SCOTT SUMMERS Libertarian	KENTON McMILLEN Green	JIM BROWN (Write-In) Nonpartisan	SUSANA SANDOVAL (Write-In) Nonpartisan	CHAD KOPPIE (Write-In) Nonpartisan
ARRINGTON	260	191	73.46%	131	44	4	1	0	0	0
ARRINGTON TOWNSHIP TOTALS	260	191	73.46%	131	44	4	1	0	0	0
BARNHILL	450	350	77.78%	253	64	9	2	0	0	0
BARNHILL TOWNSHIP TOTALS	450	350	77.78%	253	64	9	2	0	0	0
BEDFORD	709	494	69.68%	346	95	23	8	0	0	0
BEDFORD TOWNSHIP TOTALS	709	494	69.68%	346	95	23	8	0	0	0
BERRY	246	169	68.70%	123	33	1	4	0	0	0
BERRY TOWNSHIP TOTALS	246	169	68.70%	123	33	1	4	0	0	0
BIG MOUND 1	840	558	66.43%	347	159	18	5	0	0	0
BIG MOUND 2	493	299	60.65%	175	77	6	9	0	0	0
BIG MOUND TOWNSHIP TOTALS	1,333	857	64.29%	522	236	24	14	0	0	0
ELM RIVER	195	146	74.87%	112	25	2	1	0	0	0
ELM RIVER TOWNSHIP TOTALS	195	146	74.87%	112	25	2	1	0	0	0
FOUR MILE	440	303	68.86%	188	88	7	5	0	0	0
FOUR MILE TOWNSHIP TOTALS	440	303	68.86%	188	88	7	5	0	0	0
GARDEN HILL	94	62	65.96%	43	13	4	1	0	0	0
GARDEN HILL TOWNSHIP TOTALS	94	62	65.96%	43	13	4	1	0	0	0
GROVER	878	527	60.02%	341	130	13	11	0	0	0
GROVER TOWNSHIP TOTALS	878	527	60.02%	341	130	13	11	0	0	0
RIDER	643	349	54.28%	212	102	11	6	0	0	0
RIDER TOWNSHIP TOTALS	643	349	54.28%	212	102	11	6	0	0	0
FAIRFIELD 1	407	274	67.32%	177	63	12	5	0	0	0
FAIRFIELD 2	535	394	73.64%	257	94	18	6	0	0	0
FAIRFIELD TOWNSHIP TOTALS	942	668	70.91%	434	157	30	11	0	0	0
MERRIAM	428	307	71.73%	212	65	15	3	0	0	1
MERRIAM TOWNSHIP TOTALS	428	307	71.73%	212	65	15	3	0	0	1
HICKORY HILL	240	179	74.58%	133	30	5	3	0	0	0
HICKORY HILL TOWNSHIP TOTALS	240	179	74.58%	133	30	5	3	0	0	0
INDIAN PRAIRIE	429	328	76.46%	225	69	11	8	0	0	0
INDIAN PRAIRIE TOWNSHIP TOTALS	429	328	76.46%	225	69	11	8	0	0	0
JASPER 1	794	604	76.07%	449	108	25	6	0	0	0
JASPER 2	572	377	65.91%	223	107	15	10	0	0	0

General Election
November 8, 2016
Elizabeth Woodrow
Wayne County Clerk

FEDERAL
FOR UNITED STATES SENATOR
(Vote for 1)

	REGISTERED VOTES	BALLOTS CAST	TURNOUT	MARK STEVEN KIRK Republican	TAMMY DUCKWORTH Democratic	SCOTT SUMMERS Libertarian	KENTON McMILLEN Green	JIM BROWN (Write-In) Nonpartisan	SUSANA SANDOVAL (Write-In) Nonpartisan	CHAD KOPPIE (Write-In) Nonpartisan
JASPER TOWNSHIP TOTALS	1,366	981	71.82%	672	215	40	16	0	0	0
KEITH	277	190	68.59%	135	31	9	7	0	0	0
KEITH TOWNSHIP TOTALS	277	190	68.59%	135	31	9	7	0	0	0
LAMARD 1	727	514	70.70%	346	104	26	11	0	0	0
LAMARD 2	296	177	59.80%	131	37	3	3	0	0	0
LAMARD TOWNSHIP TOTALS	1,023	691	67.55%	477	141	29	14	0	0	0
GOLDENGATE	348	243	69.83%	172	40	8	3	0	0	0
GOLDENGATE TOWNSHIP TOTALS	348	243	69.83%	172	40	8	3	0	0	0
MASSILON	108	75	69.44%	49	21	0	0	0	0	0
MASSILON TOWNSHIP TOTALS	108	75	69.44%	49	21	0	0	0	0	0
MT. ERIE	263	201	76.43%	152	34	4	2	0	0	0
MT. ERIE TOWNSHIP TOTALS	263	201	76.43%	152	34	4	2	0	0	0
ORCHARD	320	229	71.56%	162	48	5	1	0	0	0
ORCHARD TOWNSHIP TOTALS	320	229	71.56%	162	48	5	1	0	0	0
OREL	1,070	768	71.78%	468	235	17	11	0	0	0
OREL TOWNSHIP TOTALS	1,070	768	71.78%	468	235	17	11	0	0	0
ZIF	86	64	74.42%	54	8	0	0	0	0	0
ZIF TOWNSHIP TOTALS	86	64	74.42%	54	8	0	0	0	0	0
WAYNE COUNTY TOTALS	12,148	8,372	68.92%	5,616	1,924	271	132	0	0	1

STATE OF ILLINOIS
COUNTY OF WAYNE COUNTY

I, Elizabeth Woodrow, Wayne County Clerk, do hereby certify that the above is a correct copy of the Canvass of votes cast at the General Election held in Wayne County on November 8, 2016. This canvass was made by the County Canvassing Board of Wayne County and is now on file in my office.

Dated: Monday, November 28, 2016

Elizabeth Woodrow

Elizabeth Woodrow, County Clerk

General Election
November 8, 2016
Official Canvass
Wayne County, Illinois



STATE OF ILLINOIS

Dated: Monday, November 28, 2016
Issued by:

Elizabeth Woodrow
Elizabeth Woodrow
Wayne County Clerk

General Election
November 8, 2016
Elizabeth Woodrow
Wayne County Clerk

STATE OF ILLINOIS
PROPOSED CONSTITUTIONAL AMENDMENT
(Vote for 1)

	REGISTERED VOTES	BALLOTS CAST	TURNOUT	YES	NO
ARRINGTON	260	191	73.46%	117	49
ARRINGTON TOWNSHIP TOTALS	260	191	73.46%	117	49
BARNHILL	450	350	77.78%	259	66
BARNHILL TOWNSHIP TOTALS	450	350	77.78%	259	66
BEDFORD	709	494	69.68%	325	109
BEDFORD TOWNSHIP TOTALS	709	494	69.68%	325	109
BERRY	246	169	68.70%	100	47
BERRY TOWNSHIP TOTALS	246	169	68.70%	100	47
BIG MOUND 1	840	558	66.43%	377	114
BIG MOUND 2	493	298	60.45%	175	58
BIG MOUND TOWNSHIP TOTALS	1,333	856	64.22%	552	172
ELM RIVER	195	146	74.87%	96	42
ELM RIVER TOWNSHIP TOTALS	195	146	74.87%	96	42
FOUR MILE	440	303	68.86%	222	47
FOUR MILE TOWNSHIP TOTALS	440	303	68.86%	222	47
GARDEN HILL	94	62	65.96%	39	16
GARDEN HILL TOWNSHIP TOTALS	94	62	65.96%	39	16
GROVER	878	527	60.02%	332	134
GROVER TOWNSHIP TOTALS	878	527	60.02%	332	134
RIDER	643	348	54.12%	236	72
RIDER TOWNSHIP TOTALS	643	348	54.12%	236	72
FAIRFIELD 1	407	274	67.32%	176	64
FAIRFIELD 2	535	394	73.64%	248	99
FAIRFIELD TOWNSHIP TOTALS	942	668	70.91%	424	163
MERRIAM	428	307	71.73%	199	75
MERRIAM TOWNSHIP TOTALS	428	307	71.73%	199	75
HICKORY HILL	240	179	74.58%	120	38
HICKORY HILL TOWNSHIP TOTALS	240	179	74.58%	120	38
INDIAN PRAIRIE	429	328	76.46%	219	71
INDIAN PRAIRIE TOWNSHIP TOTALS	429	328	76.46%	219	71
JASPER 1	794	604	76.07%	393	144
JASPER 2	572	377	65.91%	239	80

General Election
November 8, 2016
Elizabeth Woodrow
Wayne County Clerk

STATE OF ILLINOIS
PROPOSED CONSTITUTIONAL AMENDMENT
(Vote for 1)

	REGISTERED VOTES	BALLOTS CAST	TURNOUT	YES	NO
JASPER TOWNSHIP TOTALS	1,366	981	71.82%	632	224
KEITH	277	190	68.59%	144	31
KEITH TOWNSHIP TOTALS	277	190	68.59%	144	31
LAMARD 1	727	514	70.70%	342	119
LAMARD 2	296	177	59.80%	122	38
LAMARD TOWNSHIP TOTALS	1,023	691	67.55%	464	157
GOLDENGATE	348	243	69.83%	156	51
GOLDENGATE TOWNSHIP TOTALS	348	243	69.83%	156	51
MASSILON	108	75	69.44%	53	16
MASSILON TOWNSHIP TOTALS	108	75	69.44%	53	16
MT. ERIE	263	201	76.43%	142	36
MT. ERIE TOWNSHIP TOTALS	263	201	76.43%	142	36
ORCHARD	320	229	71.56%	149	50
ORCHARD TOWNSHIP TOTALS	320	229	71.56%	149	50
OREL	1,070	768	71.78%	520	150
OREL TOWNSHIP TOTALS	1,070	768	71.78%	520	150
ZIF	86	64	74.42%	54	6
ZIF TOWNSHIP TOTALS	86	64	74.42%	54	6
WAYNE COUNTY TOTALS	12,148	8,370	68.90%	5,554	1,822

General Election
November 8, 2016
Elizabeth Woodrow
Wayne County Clerk

STATE OF ILLINOIS
FOR COMPTROLLER
(TO SERVE AN UNEXPIRED 2-YEAR TERM)
(Vote for 1)

	REGISTERED VOTES	BALLOTS CAST	TURNOUT	LESLIE GEISSLER MUNGER Republican	SUSANA MENDOZA Democratic	CLAIRE BALL Libertarian	TIM CURTIN Green
ARRINGTON	260	191	73.46%	138	33	5	1
ARRINGTON TOWNSHIP TOTALS	260	191	73.46%	138	33	5	1
BARNHILL	450	350	77.78%	255	49	11	3
BARNHILL TOWNSHIP TOTALS	450	350	77.78%	255	49	11	3
BEDFORD	709	494	69.68%	361	84	19	8
BEDFORD TOWNSHIP TOTALS	709	494	69.68%	361	84	19	8
BERRY	246	169	68.70%	134	16	3	4
BERRY TOWNSHIP TOTALS	246	169	68.70%	134	16	3	4
BIG MOUND 1	840	558	66.43%	361	121	15	11
BIG MOUND 2	493	298	60.45%	192	50	10	10
BIG MOUND TOWNSHIP TOTALS	1,333	856	64.22%	553	171	25	21
ELM RIVER	195	146	74.87%	115	20	3	1
ELM RIVER TOWNSHIP TOTALS	195	146	74.87%	115	20	3	1
FOUR MILE	440	303	68.86%	205	67	8	4
FOUR MILE TOWNSHIP TOTALS	440	303	68.86%	205	67	8	4
GARDEN HILL	94	62	65.96%	49	9	2	1
GARDEN HILL TOWNSHIP TOTALS	94	62	65.96%	49	9	2	1
GROVER	878	527	60.02%	374	99	18	6
GROVER TOWNSHIP TOTALS	878	527	60.02%	374	99	18	6
RIDER	643	348	54.12%	238	62	17	8
RIDER TOWNSHIP TOTALS	643	348	54.12%	238	62	17	8
FAIRFIELD 1	407	274	67.32%	190	46	11	6
FAIRFIELD 2	535	394	73.64%	277	66	17	9
FAIRFIELD TOWNSHIP TOTALS	942	668	70.91%	467	112	28	15
MERRIAM	428	307	71.73%	229	47	7	6
MERRIAM TOWNSHIP TOTALS	428	307	71.73%	229	47	7	6
HICKORY HILL	240	179	74.58%	136	22	3	2
HICKORY HILL TOWNSHIP TOTALS	240	179	74.58%	136	22	3	2
INDIAN PRAIRIE	429	328	76.46%	230	47	12	9
INDIAN PRAIRIE TOWNSHIP TOTALS	429	328	76.46%	230	47	12	9
JASPER 1	794	604	76.07%	465	66	28	13
JASPER 2	572	377	65.91%	268	62	11	7

General Election
November 8, 2016
Elizabeth Woodrow
Wayne County Clerk

STATE OF ILLINOIS
FOR COMPTROLLER
(TO SERVE AN UNEXPIRED 2-YEAR TERM)
(Vote for 1)

	REGISTERED VOTES	BALLOTS CAST	TURNOUT	LESLIE GEISSLER MUNGER Republican	SUSANA MENDOZA Democratic	CLAIRE BALL Libertarian	TIM CURTIN Green
JASPER TOWNSHIP TOTALS	1,366	981	71.82%	733	128	39	20
KEITH	277	190	68.59%	147	26	5	3
KEITH TOWNSHIP TOTALS	277	190	68.59%	147	26	5	3
LAMARD 1	727	514	70.70%	359	81	23	7
LAMARD 2	296	177	59.80%	136	24	8	3
LAMARD TOWNSHIP TOTALS	1,023	691	67.55%	495	105	31	10
GOLDENGATE	348	243	69.83%	178	28	7	4
GOLDENGATE TOWNSHIP TOTALS	348	243	69.83%	178	28	7	4
MASSILON	108	75	69.44%	53	15	0	1
MASSILON TOWNSHIP TOTALS	108	75	69.44%	53	15	0	1
MT. ERIE	263	201	76.43%	154	24	8	1
MT. ERIE TOWNSHIP TOTALS	263	201	76.43%	154	24	8	1
ORCHARD	320	229	71.56%	170	35	1	2
ORCHARD TOWNSHIP TOTALS	320	229	71.56%	170	35	1	2
OREL	1,070	768	71.78%	535	151	20	9
OREL TOWNSHIP TOTALS	1,070	768	71.78%	535	151	20	9
ZIF	86	64	74.42%	56	4	1	1
ZIF TOWNSHIP TOTALS	86	64	74.42%	56	4	1	1
WAYNE COUNTY TOTALS	12,148	8,370	68.90%	6,005	1,354	273	140


CANVASS OF VOTES
in Wayne County County, Illinois at the General Election on November 8, 2016

STATE OF ILLINOIS
COUNTY OF WAYNE COUNTY

STATE OF ILLINOIS

I, Elizabeth Woodrow, Wayne County Clerk, do hereby certify that the above is a correct copy of the Canvass of votes cast at the General Election held in Wayne County on November 8, 2016. This canvass was made by the County Canvassing Board of Wayne County and is now on file in my office.

Dated: Monday, November 28, 2016



Elizabeth Woodrow, County Clerk

General Election
November 8, 2016
Official Canvass
Wayne County, Illinois



15TH CONGRESSIONAL DISTRICT

Dated: Monday, November 28, 2016
Issued by:

Elizabeth Woodrow
Elizabeth Woodrow
Wayne County Clerk

General Election
November 8, 2016
Elizabeth Woodrow
Wayne County Clerk

15TH CONGRESSIONAL DISTRICT
FOR REPRESENTATIVE IN CONGRESS
(Vote for 1)

	REGISTERED VOTES	BALLOTS CAST	TURNOUT	JOHN M. SHIMKUS Republican	NO CANDIDATE Nonpartisan
ARRINGTON	260	191	73.46%	165	0
ARRINGTON TOWNSHIP TOTALS	260	191	73.46%	165	0
BARNHILL	450	350	77.78%	296	0
BARNHILL TOWNSHIP TOTALS	450	350	77.78%	296	0
BEDFORD	709	494	69.68%	446	0
BEDFORD TOWNSHIP TOTALS	709	494	69.68%	446	0
BERRY	246	169	68.70%	150	0
BERRY TOWNSHIP TOTALS	246	169	68.70%	150	0
BIG MOUND 1	840	558	66.43%	470	0
BIG MOUND 2	493	299	60.65%	234	0
BIG MOUND TOWNSHIP TOTALS	1,333	857	64.29%	704	0
ELM RIVER	195	146	74.87%	132	0
ELM RIVER TOWNSHIP TOTALS	195	146	74.87%	132	0
FOUR MILE	440	303	68.86%	274	0
FOUR MILE TOWNSHIP TOTALS	440	303	68.86%	274	0
GARDEN HILL	94	62	65.96%	50	0
GARDEN HILL TOWNSHIP TOTALS	94	62	65.96%	50	0
GROVER	878	527	60.02%	453	0
GROVER TOWNSHIP TOTALS	878	527	60.02%	453	0
RIDER	643	349	54.28%	310	0
RIDER TOWNSHIP TOTALS	643	349	54.28%	310	0
FAIRFIELD 1	407	274	67.32%	246	0
FAIRFIELD 2	535	394	73.64%	337	0
FAIRFIELD TOWNSHIP TOTALS	942	668	70.91%	583	0
MERRIAM	428	307	71.73%	271	0
MERRIAM TOWNSHIP TOTALS	428	307	71.73%	271	0
HICKORY HILL	240	179	74.58%	156	0
HICKORY HILL TOWNSHIP TOTALS	240	179	74.58%	156	0
INDIAN PRAIRIE	429	328	76.46%	295	0
INDIAN PRAIRIE TOWNSHIP TOTALS	429	328	76.46%	295	0
JASPER 1	794	604	76.07%	523	0
JASPER 2	572	377	65.91%	330	0

General Election
November 8, 2016
Elizabeth Woodrow
Wayne County Clerk

15TH CONGRESSIONAL DISTRICT
FOR REPRESENTATIVE IN CONGRESS
(Vote for 1)

	REGISTERED VOTES	BALLOTS CAST	TURNOUT	JOHN M. SHIMKUS Republican	NO CANDIDATE Nonpartisan
JASPER TOWNSHIP TOTALS	1,366	981	71.82%	853	0
KEITH	277	190	68.59%	173	0
KEITH TOWNSHIP TOTALS	277	190	68.59%	173	0
LAMARD 1	727	514	70.70%	450	0
LAMARD 2	296	177	59.80%	164	0
LAMARD TOWNSHIP TOTALS	1,023	691	67.55%	614	0
GOLDENGATE	348	243	69.83%	216	0
GOLDENGATE TOWNSHIP TOTALS	348	243	69.83%	216	0
MASSILON	108	75	69.44%	68	0
MASSILON TOWNSHIP TOTALS	108	75	69.44%	68	0
MT. ERIE	263	201	76.43%	178	0
MT. ERIE TOWNSHIP TOTALS	263	201	76.43%	178	0
ORCHARD	320	229	71.56%	198	0
ORCHARD TOWNSHIP TOTALS	320	229	71.56%	198	0
OREL	1,070	768	71.78%	668	0
OREL TOWNSHIP TOTALS	1,070	768	71.78%	668	0
ZIF	86	64	74.42%	58	0
ZIF TOWNSHIP TOTALS	86	64	74.42%	58	0
WAYNE COUNTY TOTALS	12,148	8,372	68.92%	7,311	0

CANVASS OF VOTES
in Wayne County County, Illinois at the General Election on November 8, 2016

STATE OF ILLINOIS
COUNTY OF WAYNE COUNTY

15TH CONGRESSIONAL DISTRICT

I, Elizabeth Woodrow, Wayne County Clerk, do hereby certify that the above is a correct copy of the Canvass of votes cast at the General Election held in Wayne County on November 8, 2016. This canvass was made by the County Canvassing Board of Wayne County and is now on file in my office.

Dated: Monday, November 28, 2016



Elizabeth Woodrow, County Clerk

General Election
November 8, 2016
Official Canvass
Wayne County, Illinois



55TH LEGISLATIVE DISTRICT

Dated: Monday, November 28, 2016
Issued by:

Elizabeth Woodrow

Elizabeth Woodrow
Wayne County Clerk

General Election
November 8, 2016
Elizabeth Woodrow
Wayne County Clerk

55TH LEGISLATIVE DISTRICT
FOR STATE SENATOR
(Vote for 1)

	REGISTERED VOTES	BALLOTS CAST	TURNOUT	DALE A. RIGHTER Republican	NO CANDIDATE Nonpartisan
ARRINGTON	260	191	73.46%	160	0
ARRINGTON TOWNSHIP TOTALS	260	191	73.46%	160	0
BARNHILL	450	350	77.78%	285	0
BARNHILL TOWNSHIP TOTALS	450	350	77.78%	285	0
BEDFORD	709	494	69.68%	430	0
BEDFORD TOWNSHIP TOTALS	709	494	69.68%	430	0
BERRY	246	169	68.70%	148	0
BERRY TOWNSHIP TOTALS	246	169	68.70%	148	0
BIG MOUND 1	840	558	66.43%	455	0
BIG MOUND 2	493	298	60.45%	222	0
BIG MOUND TOWNSHIP TOTALS	1,333	856	64.22%	677	0
ELM RIVER	195	146	74.87%	127	0
ELM RIVER TOWNSHIP TOTALS	195	146	74.87%	127	0
FOUR MILE	440	303	68.86%	258	0
FOUR MILE TOWNSHIP TOTALS	440	303	68.86%	258	0
GARDEN HILL	94	62	65.96%	52	0
GARDEN HILL TOWNSHIP TOTALS	94	62	65.96%	52	0
GROVER	878	527	60.02%	439	0
GROVER TOWNSHIP TOTALS	878	527	60.02%	439	0
RIDER	643	348	54.12%	297	0
RIDER TOWNSHIP TOTALS	643	348	54.12%	297	0
FAIRFIELD 1	407	274	67.32%	236	0
FAIRFIELD 2	535	394	73.64%	332	0
FAIRFIELD TOWNSHIP TOTALS	942	668	70.91%	568	0
MERRIAM	428	307	71.73%	262	0
MERRIAM TOWNSHIP TOTALS	428	307	71.73%	262	0
HICKORY HILL	240	179	74.58%	154	0
HICKORY HILL TOWNSHIP TOTALS	240	179	74.58%	154	0
INDIAN PRAIRIE	429	328	76.46%	283	0
INDIAN PRAIRIE TOWNSHIP TOTALS	429	328	76.46%	283	0
JASPER 1	794	604	76.07%	515	0
JASPER 2	572	377	65.91%	310	0

General Election
November 8, 2016
Elizabeth Woodrow
Wayne County Clerk

55TH LEGISLATIVE DISTRICT
FOR STATE SENATOR
(Vote for 1)

	REGISTERED VOTES	BALLOTS CAST	TURNOUT	DALE A. RUGHTER Republican	NO CANDIDATE Nonpartisan
JASPER TOWNSHIP TOTALS	1,366	981	71.82%	825	0
KEITH	277	190	68.59%	166	0
KEITH TOWNSHIP TOTALS	277	190	68.59%	166	0
LAMARD 1	727	514	70.70%	425	0
LAMARD 2	296	177	59.80%	158	0
LAMARD TOWNSHIP TOTALS	1,023	691	67.55%	583	0
GOLDENGATE	348	243	69.83%	203	0
GOLDENGATE TOWNSHIP TOTALS	348	243	69.83%	203	0
MASSILON	108	75	69.44%	60	0
MASSILON TOWNSHIP TOTALS	108	75	69.44%	60	0
MT. ERIE	263	201	76.43%	174	0
MT. ERIE TOWNSHIP TOTALS	263	201	76.43%	174	0
ORCHARD	320	229	71.56%	188	0
ORCHARD TOWNSHIP TOTALS	320	229	71.56%	188	0
OREL	1,070	768	71.78%	632	0
OREL TOWNSHIP TOTALS	1,070	768	71.78%	632	0
ZIF	86	64	74.42%	59	0
ZIF TOWNSHIP TOTALS	86	64	74.42%	59	0
WAYNE COUNTY TOTALS	12,148	8,370	68.90%	7,030	0

STATE OF ILLINOIS
COUNTY OF WAYNE COUNTY

I, Elizabeth Woodrow, Wayne County Clerk, do hereby certify that the above is a correct copy of the Canvass of votes cast at the General Election held in Wayne County on November 8, 2016. This canvass was made by the County Canvassing Board of Wayne County and is now on file in my office.

Elizabeth Woodrow

Elizabeth Woodrow, County Clerk

General Election
November 8, 2016
Official Canvass
Wayne County, Illinois



109TH REPRESENTATIVE DISTRICT

Dated: Monday, November 28, 2016
Issued by:

Elizabeth Woodrow
Elizabeth Woodrow
Wayne County Clerk

General Election
November 8, 2016
Elizabeth Woodrow
Wayne County Clerk

109TH REPRESENTATIVE DISTRICT
FOR REPRESENTATIVE IN THE GENERAL ASSEMBLY
(Vote for 1)

	REGISTERED VOTES	BALLOTS CAST	TURNOUT	DAVID B. REIS Republican	NO CANDIDATE Nonpartisan
ARRINGTON	260	191	73.46%	166	0
ARRINGTON TOWNSHIP TOTALS	260	191	73.46%	166	0
BARNHILL	450	350	77.78%	288	0
BARNHILL TOWNSHIP TOTALS	450	350	77.78%	288	0
BEDFORD	709	494	69.68%	439	0
BEDFORD TOWNSHIP TOTALS	709	494	69.68%	439	0
BERRY	246	169	68.70%	149	0
BERRY TOWNSHIP TOTALS	246	169	68.70%	149	0
BIG MOUND 1	840	558	66.43%	475	0
BIG MOUND 2	493	298	60.45%	230	0
BIG MOUND TOWNSHIP TOTALS	1,333	856	64.22%	705	0
ELM RIVER	195	146	74.87%	128	0
ELM RIVER TOWNSHIP TOTALS	195	146	74.87%	128	0
FOUR MILE	440	303	68.86%	262	0
FOUR MILE TOWNSHIP TOTALS	440	303	68.86%	262	0
GARDEN HILL	94	62	65.96%	53	0
GARDEN HILL TOWNSHIP TOTALS	94	62	65.96%	53	0
GROVER	878	527	60.02%	452	0
GROVER TOWNSHIP TOTALS	878	527	60.02%	452	0
RIDER	643	348	54.12%	308	0
RIDER TOWNSHIP TOTALS	643	348	54.12%	308	0
FAIRFIELD 1	407	274	67.32%	243	0
FAIRFIELD 2	535	394	73.64%	341	0
FAIRFIELD TOWNSHIP TOTALS	942	668	70.91%	584	0
MERRIAM	428	307	71.73%	268	0
MERRIAM TOWNSHIP TOTALS	428	307	71.73%	268	0
HICKORY HILL	240	179	74.58%	156	0
HICKORY HILL TOWNSHIP TOTALS	240	179	74.58%	156	0
INDIAN PRAIRIE	429	328	76.46%	292	0
INDIAN PRAIRIE TOWNSHIP TOTALS	429	328	76.46%	292	0
JASPER 1	794	604	76.07%	528	0
JASPER 2	572	377	65.91%	320	0

General Election
November 8, 2016
Elizabeth Woodrow
Wayne County Clerk

109TH REPRESENTATIVE DISTRICT
FOR REPRESENTATIVE IN THE GENERAL ASSEMBLY
(Vote for 1)

	REGISTERED VOTES	BALLOTS CAST	TURNOUT	DAVID B. REIS Republican	NO CANDIDATE Nonpartisan
JASPER TOWNSHIP TOTALS	1,366	981	71.82%	848	0
KEITH	277	190	68.59%	167	0
KEITH TOWNSHIP TOTALS	277	190	68.59%	167	0
LAMARD 1	727	514	70.70%	438	0
LAMARD 2	296	177	59.80%	162	0
LAMARD TOWNSHIP TOTALS	1,023	691	67.55%	600	0
GOLDENGATE	348	243	69.83%	204	0
GOLDENGATE TOWNSHIP TOTALS	348	243	69.83%	204	0
MASSILON	108	75	69.44%	62	0
MASSILON TOWNSHIP TOTALS	108	75	69.44%	62	0
MT. ERIE	263	201	76.43%	181	0
MT. ERIE TOWNSHIP TOTALS	263	201	76.43%	181	0
ORCHARD	320	229	71.56%	189	0
ORCHARD TOWNSHIP TOTALS	320	229	71.56%	189	0
OREL	1,070	768	71.78%	648	0
OREL TOWNSHIP TOTALS	1,070	768	71.78%	648	0
ZIF	86	64	74.42%	59	0
ZIF TOWNSHIP TOTALS	86	64	74.42%	59	0
WAYNE COUNTY TOTALS	12,148	8,370	68.90%	7,208	0

CANVASS OF VOTES
in Wayne County County, Illinois at the General Election on November 8, 2016

STATE OF ILLINOIS
COUNTY OF WAYNE COUNTY

109TH REPRESENTATIVE DISTRICT

I, Elizabeth Woodrow, Wayne County Clerk, do hereby certify that the above is a correct copy of the Canvass of votes cast at the General Election held in Wayne County on November 8, 2016. This canvass was made by the County Canvassing Board of Wayne County and is now on file in my office.

Dated: Monday, November 28, 2016



Elizabeth Woodrow, County Clerk

General Election
November 8, 2016
Official Canvass
Wayne County, Illinois



WAYNE COUNTY

Dated: Monday, November 28, 2016

Issued by:

Elizabeth Woodrow

Elizabeth Woodrow
Wayne County Clerk

General Election
November 8, 2016
Elizabeth Woodrow
Wayne County Clerk

WAYNE COUNTY
FOR CIRCUIT CLERK
(Vote for 1)

	REGISTERED VOTES	BALLOTS CAST	TURNOUT	PAMELA F. SOUTHERD Republican	NO CANDIDATE Nonpartisan
ARRINGTON	260	191	73.46%	164	0
ARRINGTON TOWNSHIP TOTALS	260	191	73.46%	164	0
BARNHILL	450	350	77.78%	302	0
BARNHILL TOWNSHIP TOTALS	450	350	77.78%	302	0
BEDFORD	709	494	69.68%	434	0
BEDFORD TOWNSHIP TOTALS	709	494	69.68%	434	0
BERRY	246	169	68.70%	149	0
BERRY TOWNSHIP TOTALS	246	169	68.70%	149	0
BIG MOUND 1	840	558	66.43%	479	0
BIG MOUND 2	493	298	60.45%	235	0
BIG MOUND TOWNSHIP TOTALS	1,333	856	64.22%	714	0
ELM RIVER	195	146	74.87%	128	0
ELM RIVER TOWNSHIP TOTALS	195	146	74.87%	128	0
FOUR MILE	440	303	68.86%	255	0
FOUR MILE TOWNSHIP TOTALS	440	303	68.86%	255	0
GARDEN HILL	94	62	65.96%	51	0
GARDEN HILL TOWNSHIP TOTALS	94	62	65.96%	51	0
GROVER	878	527	60.02%	453	0
GROVER TOWNSHIP TOTALS	878	527	60.02%	453	0
RIDER	643	348	54.12%	312	0
RIDER TOWNSHIP TOTALS	643	348	54.12%	312	0
FAIRFIELD 1	407	274	67.32%	244	0
FAIRFIELD 2	535	394	73.64%	335	0
FAIRFIELD TOWNSHIP TOTALS	942	668	70.91%	579	0
MERRIAM	428	307	71.73%	268	0
MERRIAM TOWNSHIP TOTALS	428	307	71.73%	268	0
HICKORY HILL	240	179	74.58%	152	0
HICKORY HILL TOWNSHIP TOTALS	240	179	74.58%	152	0
INDIAN PRAIRIE	429	328	76.46%	275	0
INDIAN PRAIRIE TOWNSHIP TOTALS	429	328	76.46%	275	0
JASPER 1	794	604	76.07%	527	0
JASPER 2	572	377	65.91%	328	0

General Election
November 8, 2016
Elizabeth Woodrow
Wayne County Clerk

WAYNE COUNTY
FOR CIRCUIT CLERK
(Vote for 1)

	REGISTERED VOTES	BALLOTS CAST	TURNOUT	PAMELA F. SOUTHERD Republican	NO CANDIDATE Nonpartisan
JASPER TOWNSHIP TOTALS	1,366	981	71.82%	855	0
KEITH	277	190	68.59%	165	0
KEITH TOWNSHIP TOTALS	277	190	68.59%	165	0
LAMARD 1	727	514	70.70%	444	0
LAMARD 2	296	177	59.80%	157	0
LAMARD TOWNSHIP TOTALS	1,023	691	67.55%	601	0
GOLDENGATE	348	243	69.83%	199	0
GOLDENGATE TOWNSHIP TOTALS	348	243	69.83%	199	0
MASSILON	108	75	69.44%	57	0
MASSILON TOWNSHIP TOTALS	108	75	69.44%	57	0
MT. ERIE	263	201	76.43%	177	0
MT. ERIE TOWNSHIP TOTALS	263	201	76.43%	177	0
ORCHARD	320	229	71.56%	184	0
ORCHARD TOWNSHIP TOTALS	320	229	71.56%	184	0
OREL	1,070	768	71.78%	646	0
OREL TOWNSHIP TOTALS	1,070	768	71.78%	646	0
ZIF	86	64	74.42%	58	0
ZIF TOWNSHIP TOTALS	86	64	74.42%	58	0
WAYNE COUNTY TOTALS	12,148	8,370	68.90%	7,178	0

General Election
November 8, 2016
Elizabeth Woodrow
Wayne County Clerk

WAYNE COUNTY
FOR STATE'S ATTORNEY
(Vote for 1)

	REGISTERED VOTES	BALLOTS CAST	TURNOUT	KEVIN KAKAC Republican	NO CANDIDATE Nonpartisan
ARRINGTON	260	191	73.46%	158	0
ARRINGTON TOWNSHIP TOTALS	260	191	73.46%	158	0
BARNHILL	450	350	77.78%	283	0
BARNHILL TOWNSHIP TOTALS	450	350	77.78%	283	0
BEDFORD	709	494	69.68%	427	0
BEDFORD TOWNSHIP TOTALS	709	494	69.68%	427	0
BERRY	246	169	68.70%	137	0
BERRY TOWNSHIP TOTALS	246	169	68.70%	137	0
BIG MOUND 1	840	558	66.43%	454	0
BIG MOUND 2	493	298	60.45%	221	0
BIG MOUND TOWNSHIP TOTALS	1,333	856	64.22%	675	0
ELM RIVER	195	146	74.87%	123	0
ELM RIVER TOWNSHIP TOTALS	195	146	74.87%	123	0
FOUR MILE	440	303	68.86%	248	0
FOUR MILE TOWNSHIP TOTALS	440	303	68.86%	248	0
GARDEN HILL	94	62	65.96%	50	0
GARDEN HILL TOWNSHIP TOTALS	94	62	65.96%	50	0
GROVER	878	527	60.02%	435	0
GROVER TOWNSHIP TOTALS	878	527	60.02%	435	0
RIDER	643	348	54.12%	311	0
RIDER TOWNSHIP TOTALS	643	348	54.12%	311	0
FAIRFIELD 1	407	274	67.32%	236	0
FAIRFIELD 2	535	394	73.64%	321	0
FAIRFIELD TOWNSHIP TOTALS	942	668	70.91%	557	0
MERRIAM	428	307	71.73%	253	0
MERRIAM TOWNSHIP TOTALS	428	307	71.73%	253	0
HICKORY HILL	240	179	74.58%	150	0
HICKORY HILL TOWNSHIP TOTALS	240	179	74.58%	150	0
INDIAN PRAIRIE	429	328	76.46%	283	0
INDIAN PRAIRIE TOWNSHIP TOTALS	429	328	76.46%	283	0
JASPER 1	794	604	76.07%	508	0
JASPER 2	572	377	65.91%	317	0

Gen. Election
November 8, 2016
Elizabeth Woodrow
Wayne County Clerk

WAYNE COUNTY
FOR STATE'S ATTORNEY
(Vote for 1)

	REGISTERED VOTES	BALLOTS CAST	TURNOUT	KEVIN KAKAC Republican	NO CANDIDATE Nonpartisan
JASPER TOWNSHIP TOTALS	1,366	981	71.82%	825	0
KEITH	277	190	68.59%	163	0
KEITH TOWNSHIP TOTALS	277	190	68.59%	163	0
LAMARD 1	727	514	70.70%	417	0
LAMARD 2	296	177	59.80%	161	0
LAMARD TOWNSHIP TOTALS	1,023	691	67.55%	578	0
GOLDENGATE	348	243	69.83%	196	0
GOLDENGATE TOWNSHIP TOTALS	348	243	69.83%	196	0
MASSILON	108	75	69.44%	64	0
MASSILON TOWNSHIP TOTALS	108	75	69.44%	64	0
MT. ERIE	263	201	76.43%	164	0
MT. ERIE TOWNSHIP TOTALS	263	201	76.43%	164	0
ORCHARD	320	229	71.56%	178	0
ORCHARD TOWNSHIP TOTALS	320	229	71.56%	178	0
OREL	1,070	768	71.78%	643	0
OREL TOWNSHIP TOTALS	1,070	768	71.78%	643	0
ZIF	86	64	74.42%	57	0
ZIF TOWNSHIP TOTALS	86	64	74.42%	57	0
WAYNE COUNTY TOTALS	12,148	8,370	68.90%	6,958	0

General Election
November 8, 2016
Elizabeth Woodrow
Wayne County Clerk

WAYNE COUNTY
FOR COUNTY CORONER
(Vote for 1)

	REGISTERED VOTES	BALLOTS CAST	TURNOUT	NO CANDIDATE Nonpartisan	JIMMY I TAYLOR Democratic
ARRINGTON	260	191	73.46%	0	160
ARRINGTON TOWNSHIP TOTALS	260	191	73.46%	0	160
BARNHILL	450	350	77.78%	0	289
BARNHILL TOWNSHIP TOTALS	450	350	77.78%	0	289
BEDFORD	709	494	69.68%	0	407
BEDFORD TOWNSHIP TOTALS	709	494	69.68%	0	407
BERRY	246	169	68.70%	0	136
BERRY TOWNSHIP TOTALS	246	169	68.70%	0	136
BIG MOUND 1	840	558	66.43%	0	471
BIG MOUND 2	493	298	60.45%	0	232
BIG MOUND TOWNSHIP TOTALS	1,333	856	64.22%	0	703
ELM RIVER	195	146	74.87%	0	122
ELM RIVER TOWNSHIP TOTALS	195	146	74.87%	0	122
FOUR MILE	440	303	68.86%	0	227
FOUR MILE TOWNSHIP TOTALS	440	303	68.86%	0	227
GARDEN HILL	94	62	65.96%	0	37
GARDEN HILL TOWNSHIP TOTALS	94	62	65.96%	0	37
GROVER	878	527	60.02%	0	443
GROVER TOWNSHIP TOTALS	878	527	60.02%	0	443
RIDER	643	348	54.12%	0	310
RIDER TOWNSHIP TOTALS	643	348	54.12%	0	310
FAIRFIELD 1	407	274	67.32%	0	235
FAIRFIELD 2	535	394	73.64%	0	322
FAIRFIELD TOWNSHIP TOTALS	942	668	70.91%	0	557
MERRIAM	428	307	71.73%	0	252
MERRIAM TOWNSHIP TOTALS	428	307	71.73%	0	252
HICKORY HILL	240	179	74.58%	0	131
HICKORY HILL TOWNSHIP TOTALS	240	179	74.58%	0	131
INDIAN PRAIRIE	429	328	76.46%	0	266
INDIAN PRAIRIE TOWNSHIP TOTALS	429	328	76.46%	0	266
JASPER 1	794	604	76.07%	0	504
JASPER 2	572	377	65.91%	0	299

General Election
November 8, 2016
Elizabeth Woodrow
Wayne County Clerk

WAYNE COUNTY
FOR COUNTY CORONER
(Vote for 1)

	REGISTERED VOTES	BALLOTS CAST	TURNOUT	NO CANDIDATE Nonpartisan	JIMMY I TAYLOR Democratic
JASPER TOWNSHIP TOTALS	1,366	981	71.82%	0	803
KEITH	277	190	68.59%	0	151
KEITH TOWNSHIP TOTALS	277	190	68.59%	0	151
LAMARD 1	727	514	70.70%	0	415
LAMARD 2	296	177	59.80%	0	154
LAMARD TOWNSHIP TOTALS	1,023	691	67.55%	0	569
GOLDENGATE	348	243	69.83%	0	178
GOLDENGATE TOWNSHIP TOTALS	348	243	69.83%	0	178
MASSILON	108	75	69.44%	0	63
MASSILON TOWNSHIP TOTALS	108	75	69.44%	0	63
MT. ERIE	263	201	76.43%	0	154
MT. ERIE TOWNSHIP TOTALS	263	201	76.43%	0	154
ORCHARD	320	229	71.56%	0	159
ORCHARD TOWNSHIP TOTALS	320	229	71.56%	0	159
OREL	1,070	768	71.78%	0	602
OREL TOWNSHIP TOTALS	1,070	768	71.78%	0	602
ZIF	86	64	74.42%	0	51
ZIF TOWNSHIP TOTALS	86	64	74.42%	0	51
WAYNE COUNTY TOTALS	12,148	8,370	68.90%	0	6,770


CANVASS OF VOTES
in Wayne County County, Illinois at the General Election on November 8, 2016

STATE OF ILLINOIS
COUNTY OF WAYNE COUNTY

WAYNE COUNTY

I, Elizabeth Woodrow, Wayne County Clerk, do hereby certify that the above is a correct copy of the Canvass of votes cast at the General Election held in Wayne County on November 8, 2016. This canvass was made by the County Canvassing Board of Wayne County and is now on file in my office.

Dated: Monday, November 28, 2016



Elizabeth Woodrow, County Clerk

General Election
November 8, 2016
Official Canvass
Wayne County, Illinois



WAYNE COUNTY BOARD DISTRICT 1

Dated: Monday, November 28, 2016
Issued by:

Elizabeth Woodrow
Elizabeth Woodrow
Wayne County Clerk

General Election
November 8, 2016
Elizabeth Woodrow
Wayne County Clerk

WAYNE COUNTY BOARD DISTRICT 1
FOR MEMBER OF THE COUNTY BOARD
(Vote for 1)

	REGISTERED VOTES	BALLOTS CAST	TURNOUT	JERRY DONOHO Republican	NO CANDIDATE Nonpartisan
BERRY	246	169	68.70%	144	0
BERRY TOWNSHIP TOTALS	246	169	68.70%	144	0
GARDEN HILL	94	62	65.96%	50	0
GARDEN HILL TOWNSHIP TOTALS	94	62	65.96%	50	0
HICKORY HILL	240	179	74.58%	144	0
HICKORY HILL TOWNSHIP TOTALS	240	179	74.58%	144	0
INDIAN PRAIRIE	429	328	76.46%	268	0
INDIAN PRAIRIE TOWNSHIP TOTALS	429	328	76.46%	268	0
KEITH	277	190	68.59%	161	0
KEITH TOWNSHIP TOTALS	277	190	68.59%	161	0
ORCHARD	320	229	71.56%	178	0
ORCHARD TOWNSHIP TOTALS	320	229	71.56%	178	0
WAYNE COUNTY TOTALS	1,606	1,157	72.04%	945	0

CANVASS OF VOTES
in Wayne County County, Illinois at the General Election on November 8, 2016

STATE OF ILLINOIS
COUNTY OF WAYNE COUNTY

WAYNE COUNTY BOARD DISTRICT 1

I, Elizabeth Woodrow, Wayne County Clerk, do hereby certify that the above is a correct copy of the Canvass of votes cast at the General Election held in Wayne County on November 8, 2016. This canvass was made by the County Canvassing Board of Wayne County and is now on file in my office.

Dated: Monday, November 28, 2016



Elizabeth Woodrow, County Clerk

General Election
November 8, 2016
Official Canvass
Wayne County, Illinois



WAYNE COUNTY BOARD DISTRICT 2

Dated: Monday, November 28, 2016
Issued by:

Elizabeth Woodrow
Elizabeth Woodrow
Wayne County Clerk

General Election
November 8, 2016
Elizabeth Woodrow
Wayne County Clerk

WAYNE COUNTY BOARD DISTRICT 2
FOR MEMBER OF THE COUNTY BOARD
(Vote for 1)

	REGISTERED VOTES	BALLOTS CAST	TURNOUT	NO CANDIDATE Nonpartisan	GORDON ENDSLEY Democratic
BEDFORD	709	494	69.68%	0	380
BEDFORD TOWNSHIP TOTALS	709	494	69.68%	0	380
ELM RIVER	195	146	74.87%	0	118
ELM RIVER TOWNSHIP TOTALS	195	146	74.87%	0	118
MASSILON	108	75	69.44%	0	65
MASSILON TOWNSHIP TOTALS	108	75	69.44%	0	65
MT. ERIE	263	201	76.43%	0	147
MT. ERIE TOWNSHIP TOTALS	263	201	76.43%	0	147
ZIF	86	64	74.42%	0	46
ZIF TOWNSHIP TOTALS	86	64	74.42%	0	46
WAYNE COUNTY TOTALS	1,361	980	72.01%	0	756

STATE OF ILLINOIS
COUNTY OF WAYNE COUNTY

I, Elizabeth Woodrow, Wayne County Clerk, do hereby certify that the above is a correct copy of the Canvass of votes cast at the General Election held in Wayne County on November 8, 2016. This canvass was made by the County Canvassing Board of Wayne County and is now on file in my office.

Elizabeth Woodrow

Elizabeth Woodrow, County Clerk

General Election
November 8, 2016
Official Canvass
Wayne County, Illinois



WAYNE COUNTY BOARD DISTRICT 3

Dated: Monday, November 28, 2016
Issued by:

Elizabeth Woodrow
Elizabeth Woodrow
Wayne County Clerk

General Election
November 8, 2016
Elizabeth Woodrow
Wayne County Clerk

WAYNE COUNTY BOARD DISTRICT 3
FOR MEMBER OF THE COUNTY BOARD
(Vote for 1)

	REGISTERED VOTES	BALLOTS CAST	TURNOUT	NO CANDIDATE Nonpartisan	NO CANDIDATE Nonpartisan
JASPER 1	794	21	2.64%	0	0
JASPER 2	572	76	13.29%	0	0
JASPER TOWNSHIP TOTALS	1,366	97	7.10%	0	0
LAMARD 1	727	30	4.13%	0	0
LAMARD 2	296	59	19.93%	0	0
LAMARD TOWNSHIP TOTALS	1,023	89	8.70%	0	0
WAYNE COUNTY TOTALS	2,389	186	7.79%	0	0

CANVASS OF VOTES
in Wayne County County, Illinois at the General Election on November 8, 2016

STATE OF ILLINOIS
COUNTY OF WAYNE COUNTY

WAYNE COUNTY BOARD DISTRICT 3

I, Elizabeth Woodrow, Wayne County Clerk, do hereby certify that the above is a correct copy of the Canvass of votes cast at the General Election held in Wayne County on November 8, 2016. This canvass was made by the County Canvassing Board of Wayne County and is now on file in my office.

Dated: Monday, November 28, 2016



Elizabeth Woodrow, County Clerk

General Election
November 8, 2016
Official Canvass
Wayne County, Illinois



WAYNE COUNTY BOARD DISTRICT 4

Dated: Monday, November 28, 2016
Issued by:

Elizabeth Woodrow
Elizabeth Woodrow
Wayne County Clerk

General Election
November 8, 2016
Elizabeth Woodrow
Wayne County Clerk

WAYNE COUNTY BOARD DISTRICT 4
FOR MEMBER OF THE COUNTY BOARD
(Vote for 1)

	REGISTERED VOTES	BALLOTS CAST	TURNOUT	STEPHEN D EHRHART Republican	NO CANDIDATE Nonpartisan
ARRINGTON	260	191	73.46%	155	0
ARRINGTON TOWNSHIP TOTALS	260	191	73.46%	155	0
FOUR MILE	440	303	68.86%	268	0
FOUR MILE TOWNSHIP TOTALS	440	303	68.86%	268	0
OREL	1,070	768	71.78%	665	0
OREL TOWNSHIP TOTALS	1,070	768	71.78%	665	0
WAYNE COUNTY TOTALS	1,770	1,262	71.30%	1,088	0

CANVASS OF VOTES
in Wayne County County, Illinois at the General Election on November 8, 2016

STATE OF ILLINOIS
COUNTY OF WAYNE COUNTY

WAYNE COUNTY BOARD DISTRICT 4

I, Elizabeth Woodrow, Wayne County Clerk, do hereby certify that the above is a correct copy of the Canvass of votes cast at the General Election held in Wayne County on November 8, 2016. This canvass was made by the County Canvassing Board of Wayne County and is now on file in my office.

Dated: Monday, November 28, 2016



Elizabeth Woodrow, County Clerk

General Election
November 8, 2016
Official Canvass
Wayne County, Illinois



WAYNE COUNTY BOARD DISTRICT 5

Dated: Monday, November 28, 2016
Issued by:

Elizabeth Woodrow
Elizabeth Woodrow
Wayne County Clerk

General Election
November 8, 2016
Elizabeth Woodrow
Wayne County Clerk

WAYNE COUNTY BOARD DISTRICT 5
FOR MEMBER OF THE COUNTY BOARD
(Vote for 1)

	REGISTERED VOTES	BALLOTS CAST	TURNOUT	NATHAN JONES Republican	NO CANDIDATE Nonpartisan
BARNHILL	450	350	77.78%	287	0
BARNHILL TOWNSHIP TOTALS	450	350	77.78%	287	0
BIG MOUND 1	840	558	66.43%	451	0
BIG MOUND 2	493	298	60.45%	221	0
BIG MOUND TOWNSHIP TOTALS	1,333	856	64.22%	672	0
WAYNE COUNTY TOTALS	1,783	1,206	67.64%	959	0

CANVASS OF VOTES
in Wayne County County, Illinois at the General Election on November 8, 2016

STATE OF ILLINOIS
COUNTY OF WAYNE COUNTY

WAYNE COUNTY BOARD DISTRICT 5

I, Elizabeth Woodrow, Wayne County Clerk, do hereby certify that the above is a correct copy of the Canvass of votes cast at the General Election held in Wayne County on November 8, 2016. This canvass was made by the County Canvassing Board of Wayne County and is now on file in my office.

Dated: Monday, November 28, 2016



Elizabeth Woodrow, County Clerk

General Election
November 8, 2016
Official Canvass
Wayne County, Illinois



WAYNE COUNTY BOARD DISTRICT 6

Dated: Monday, November 28, 2016
Issued by:

Elizabeth Woodrow
Elizabeth Woodrow
Wayne County Clerk

General Election
November 8, 2016
Elizabeth Woodrow
Wayne County Clerk

WAYNE COUNTY BOARD DISTRICT 6
FOR MEMBER OF THE COUNTY BOARD
(Vote for 1)

	REGISTERED VOTES	BALLOTS CAST	TURNOUT	VERN L HUTSON Republican	NO CANDIDATE Nonpartisan
GROVER	878	527	60.02%	414	0
GROVER TOWNSHIP TOTALS	878	527	60.02%	414	0
RIDER	643	348	54.12%	286	0
RIDER TOWNSHIP TOTALS	643	348	54.12%	286	0
WAYNE COUNTY TOTALS	1,521	875	57.53%	700	0

CANVASS OF VOTES
in Wayne County County, Illinois at the General Election on November 8, 2016

STATE OF ILLINOIS
COUNTY OF WAYNE COUNTY

WAYNE COUNTY BOARD DISTRICT 6

I, Elizabeth Woodrow, Wayne County Clerk, do hereby certify that the above is a correct copy of the Canvass of votes cast at the General Election held in Wayne County on November 8, 2016. This canvass was made by the County Canvassing Board of Wayne County and is now on file in my office.

Dated: Monday, November 28, 2016



Elizabeth Woodrow, County Clerk

General Election
November 8, 2016
Official Canvass
Wayne County, Illinois



WAYNE COUNTY BOARD DISTRICT 7

Dated: Monday, November 28, 2016
Issued by:

Elizabeth Woodrow
Elizabeth Woodrow
Wayne County Clerk

General Election
November 8, 2016
Elizabeth Woodrow
Wayne County Clerk

WAYNE COUNTY BOARD DISTRICT 7
FOR MEMBER OF THE COUNTY BOARD
(Vote for 1)

	REGISTERED VOTES	BALLOTS CAST	TURNOUT	DEBORAH L BRADHAM Republican	NO CANDIDATE Nonpartisan
FAIRFIELD 1	407	274	67.32%	228	0
FAIRFIELD 2	535	394	73.64%	320	0
FAIRFIELD TOWNSHIP TOTALS	942	668	70.91%	548	0
MERRIAM	428	307	71.73%	254	0
MERRIAM TOWNSHIP TOTALS	428	307	71.73%	254	0
GOLDENGATE	348	243	69.83%	204	0
GOLDENGATE TOWNSHIP TOTALS	348	243	69.83%	204	0
WAYNE COUNTY TOTALS	1,718	1,218	70.90%	1,006	0

CANVASS OF VOTES
in Wayne County County, Illinois at the General Election on November 8, 2016

STATE OF ILLINOIS
COUNTY OF WAYNE COUNTY

WAYNE COUNTY BOARD DISTRICT 7

I, Elizabeth Woodrow, Wayne County Clerk, do hereby certify that the above is a correct copy of the Canvass of votes cast at the General Election held in Wayne County on November 8, 2016. This canvass was made by the County Canvassing Board of Wayne County and is now on file in my office.

Dated: Monday, November 28, 2016



Elizabeth Woodrow, County Clerk

General Election
November 8, 2016
Official Canvass
Wayne County, Illinois



5TH JUDICIAL DISTRICT

Dated: Monday, November 28, 2016
Issued by:

Elizabeth Woodrow
Elizabeth Woodrow
Wayne County Clerk

General Election
November 8, 2016
Elizabeth Woodrow
Wayne County Clerk

5TH JUDICIAL DISTRICT
FOR JUDGE OF THE APPELLATE COURT
(TO FILL THE VACANCY OF THE HON. BRUCE D. STEWART)
(Vote for 1)

	REGISTERED VOTES	BALLOTS CAST	TURNOUT	JOHN B. BARBERIS, JR. Republican	BRAD K. BLEYER Democratic
ARRINGTON	260	191	73.46%	125	45
ARRINGTON TOWNSHIP TOTALS	260	191	73.46%	125	45
BARNHILL	450	350	77.78%	242	57
BARNHILL TOWNSHIP TOTALS	450	350	77.78%	242	57
BEDFORD	709	494	69.68%	344	108
BEDFORD TOWNSHIP TOTALS	709	494	69.68%	344	108
BERRY	246	169	68.70%	119	29
BERRY TOWNSHIP TOTALS	246	169	68.70%	119	29
BIG MOUND 1	840	558	66.43%	348	141
BIG MOUND 2	493	298	60.45%	176	76
BIG MOUND TOWNSHIP TOTALS	1,333	856	64.22%	524	217
ELM RIVER	195	146	74.87%	111	26
ELM RIVER TOWNSHIP TOTALS	195	146	74.87%	111	26
FOUR MILE	440	303	68.86%	192	80
FOUR MILE TOWNSHIP TOTALS	440	303	68.86%	192	80
GARDEN HILL	94	62	65.96%	50	7
GARDEN HILL TOWNSHIP TOTALS	94	62	65.96%	50	7
GROVER	878	527	60.02%	357	120
GROVER TOWNSHIP TOTALS	878	527	60.02%	357	120
RIDER	643	348	54.12%	235	80
RIDER TOWNSHIP TOTALS	643	348	54.12%	235	80
FAIRFIELD 1	407	274	67.32%	188	50
FAIRFIELD 2	535	394	73.64%	266	90
FAIRFIELD TOWNSHIP TOTALS	942	668	70.91%	454	140
MERRIAM	428	307	71.73%	227	50
MERRIAM TOWNSHIP TOTALS	428	307	71.73%	227	50
HICKORY HILL	240	179	74.58%	121	29
HICKORY HILL TOWNSHIP TOTALS	240	179	74.58%	121	29
INDIAN PRAIRIE	429	328	76.46%	221	71
INDIAN PRAIRIE TOWNSHIP TOTALS	429	328	76.46%	221	71
JASPER 1	794	604	76.07%	454	82
JASPER 2	572	377	65.91%	245	91

General Election
November 8, 2016
Elizabeth Woodrow
Wayne County Clerk

5TH JUDICIAL DISTRICT
FOR JUDGE OF THE APPELLATE COURT
(TO FILL THE VACANCY OF THE HON. BRUCE D. STEWART)
(Vote for 1)

	REGISTERED VOTES	BALLOTS CAST	TURNOUT	JOHN B. BARBERIS, JR. Republican	BRAD K. BLEYER Democratic
JASPER TOWNSHIP TOTALS	1,366	981	71.82%	699	173
KEITH	277	190	68.59%	144	31
KEITH TOWNSHIP TOTALS	277	190	68.59%	144	31
LAMARD 1	727	514	70.70%	361	82
LAMARD 2	296	177	59.80%	126	36
LAMARD TOWNSHIP TOTALS	1,023	691	67.55%	487	118
GOLDENGATE	348	243	69.83%	173	33
GOLDENGATE TOWNSHIP TOTALS	348	243	69.83%	173	33
MASSILON	108	75	69.44%	51	17
MASSILON TOWNSHIP TOTALS	108	75	69.44%	51	17
MT. ERIE	263	201	76.43%	140	36
MT. ERIE TOWNSHIP TOTALS	263	201	76.43%	140	36
ORCHARD	320	229	71.56%	157	39
ORCHARD TOWNSHIP TOTALS	320	229	71.56%	157	39
OREL	1,070	768	71.78%	485	192
OREL TOWNSHIP TOTALS	1,070	768	71.78%	485	192
ZIF	86	64	74.42%	48	12
ZIF TOWNSHIP TOTALS	86	64	74.42%	48	12
WAYNE COUNTY TOTALS	12,148	8,370	68.90%	5,706	1,710

General Election
November 8, 2016
Elizabeth Woodrow
Wayne County Clerk

5TH JUDICIAL DISTRICT
FOR JUDGE OF THE APPELLATE COURT
(TO FILL THE VACANCY OF THE HON. JAMES M. WEXSTTEN)
(Vote for 1)

	REGISTERED VOTES	BALLOTS CAST	TURNOUT	JAMES R. "RANDY" MOORE Republican	JO BETH WEBER Democratic
ARRINGTON	260	191	73.46%	94	85
ARRINGTON TOWNSHIP TOTALS	260	191	73.46%	94	85
BARNHILL	450	350	77.78%	236	77
BARNHILL TOWNSHIP TOTALS	450	350	77.78%	236	77
BEDFORD	709	494	69.68%	320	139
BEDFORD TOWNSHIP TOTALS	709	494	69.68%	320	139
BERRY	246	169	68.70%	98	61
BERRY TOWNSHIP TOTALS	246	169	68.70%	98	61
BIG MOUND 1	840	558	66.43%	317	188
BIG MOUND 2	493	298	60.45%	166	94
BIG MOUND TOWNSHIP TOTALS	1,333	856	64.22%	483	282
ELM RIVER	195	146	74.87%	103	37
ELM RIVER TOWNSHIP TOTALS	195	146	74.87%	103	37
FOUR MILE	440	303	68.86%	119	163
FOUR MILE TOWNSHIP TOTALS	440	303	68.86%	119	163
GARDEN HILL	94	62	65.96%	44	13
GARDEN HILL TOWNSHIP TOTALS	94	62	65.96%	44	13
GROVER	878	527	60.02%	326	160
GROVER TOWNSHIP TOTALS	878	527	60.02%	326	160
RIDER	643	348	54.12%	212	111
RIDER TOWNSHIP TOTALS	643	348	54.12%	212	111
FAIRFIELD 1	407	274	67.32%	170	75
FAIRFIELD 2	535	394	73.64%	254	111
FAIRFIELD TOWNSHIP TOTALS	942	668	70.91%	424	186
MERRIAM	428	307	71.73%	215	68
MERRIAM TOWNSHIP TOTALS	428	307	71.73%	215	68
HICKORY HILL	240	179	74.58%	83	81
HICKORY HILL TOWNSHIP TOTALS	240	179	74.58%	83	81
INDIAN PRAIRIE	429	328	76.46%	196	109
INDIAN PRAIRIE TOWNSHIP TOTALS	429	328	76.46%	196	109
JASPER 1	794	604	76.07%	398	154
JASPER 2	572	377	65.91%	229	110

General Election
November 8, 2016
Elizabeth Woodrow
Wayne County Clerk

5TH JUDICIAL DISTRICT
FOR JUDGE OF THE APPELLATE COURT
(TO FILL THE VACANCY OF THE HON. JAMES M. WEXSTTEN)
(Vote for 1)

	REGISTERED VOTES	BALLOTS CAST	TURNOUT	JAMES R. "RANDY" MOORE Republican	JO BETH WEBER Democratic
JASPER TOWNSHIP TOTALS	1,366	981	71.82%	627	264
KEITH	277	190	68.59%	137	41
KEITH TOWNSHIP TOTALS	277	190	68.59%	137	41
LAMARD 1	727	514	70.70%	331	120
LAMARD 2	296	177	59.80%	121	45
LAMARD TOWNSHIP TOTALS	1,023	691	67.55%	452	165
GOLDENGATE	348	243	69.83%	168	40
GOLDENGATE TOWNSHIP TOTALS	348	243	69.83%	168	40
MASSILON	108	75	69.44%	48	21
MASSILON TOWNSHIP TOTALS	108	75	69.44%	48	21
MT. ERIE	263	201	76.43%	128	50
MT. ERIE TOWNSHIP TOTALS	263	201	76.43%	128	50
ORCHARD	320	229	71.56%	140	65
ORCHARD TOWNSHIP TOTALS	320	229	71.56%	140	65
OREL	1,070	768	71.78%	321	398
OREL TOWNSHIP TOTALS	1,070	768	71.78%	321	398
ZIF	86	64	74.42%	51	9
ZIF TOWNSHIP TOTALS	86	64	74.42%	51	9
WAYNE COUNTY TOTALS	12,148	8,370	68.90%	5,025	2,625

CANVASS OF VOTES
in Wayne County County, Illinois at the General Election on November 8, 2016

STATE OF ILLINOIS
COUNTY OF WAYNE COUNTY

5TH JUDICIAL DISTRICT

I, Elizabeth Woodrow, Wayne County Clerk, do hereby certify that the above is a correct copy of the Canvass of votes cast at the General Election held in Wayne County on November 8, 2016. This canvass was made by the County Canvassing Board of Wayne County and is now on file in my office.

Dated: Monday, November 28, 2016



Elizabeth Woodrow, County Clerk

General Election
November 8, 2016
Official Canvass
Wayne County, Illinois



2ND JUDICIAL CIRCUIT

Dated: Monday, November 28, 2016
Issued by:

Elizabeth Woodrow
Elizabeth Woodrow
Wayne County Clerk

General Election
November 8, 2016
Elizabeth Woodrow
Wayne County Clerk

2ND JUDICIAL CIRCUIT
SHALL ROBERT M. HOPKINS BE RETAINED IN OFFICE AS JUDGE OF
THE 2ND JUDICIAL CIRCUIT?
(Vote for 1)

	REGISTERED VOTES	BALLOTS CAST	TURNOUT	YES	NO
ARRINGTON	260	191	73.46%	110	45
ARRINGTON TOWNSHIP TOTALS	260	191	73.46%	110	45
BARNHILL	450	350	77.78%	190	83
BARNHILL TOWNSHIP TOTALS	450	350	77.78%	190	83
BEDFORD	709	494	69.68%	337	85
BEDFORD TOWNSHIP TOTALS	709	494	69.68%	337	85
BERRY	246	169	68.70%	95	53
BERRY TOWNSHIP TOTALS	246	169	68.70%	95	53
BIG MOUND 1	840	558	66.43%	343	112
BIG MOUND 2	493	298	60.45%	160	82
BIG MOUND TOWNSHIP TOTALS	1,333	856	64.22%	503	194
ELM RIVER	195	146	74.87%	91	35
ELM RIVER TOWNSHIP TOTALS	195	146	74.87%	91	35
FOUR MILE	440	303	68.86%	192	63
FOUR MILE TOWNSHIP TOTALS	440	303	68.86%	192	63
GARDEN HILL	94	62	65.96%	35	18
GARDEN HILL TOWNSHIP TOTALS	94	62	65.96%	35	18
GROVER	878	527	60.02%	322	123
GROVER TOWNSHIP TOTALS	878	527	60.02%	322	123
RIDER	643	348	54.12%	227	82
RIDER TOWNSHIP TOTALS	643	348	54.12%	227	82
FAIRFIELD 1	407	274	67.32%	162	67
FAIRFIELD 2	535	394	73.64%	230	93
FAIRFIELD TOWNSHIP TOTALS	942	668	70.91%	392	160
MERRIAM	428	307	71.73%	195	68
MERRIAM TOWNSHIP TOTALS	428	307	71.73%	195	68
HICKORY HILL	240	179	74.58%	109	35
HICKORY HILL TOWNSHIP TOTALS	240	179	74.58%	109	35
INDIAN PRAIRIE	429	328	76.46%	213	50
INDIAN PRAIRIE TOWNSHIP TOTALS	429	328	76.46%	213	50
JASPER 1	794	604	76.07%	368	152
JASPER 2	572	377	65.91%	231	78

General Election
November 8, 2016
Elizabeth Woodrow
Wayne County Clerk

2ND JUDICIAL CIRCUIT
SHALL ROBERT M. HOPKINS BE RETAINED IN OFFICE AS JUDGE OF
THE 2ND JUDICIAL CIRCUIT?
(Vote for 1)

	REGISTERED VOTES	BALLOTS CAST	TURNOUT	YES	NO
JASPER TOWNSHIP TOTALS	1,366	981	71.82%	599	230
KEITH	277	190	68.59%	120	33
KEITH TOWNSHIP TOTALS	277	190	68.59%	120	33
LAMARD 1	727	514	70.70%	313	102
LAMARD 2	296	177	59.80%	117	37
LAMARD TOWNSHIP TOTALS	1,023	691	67.55%	430	139
GOLDENGATE	348	243	69.83%	142	44
GOLDENGATE TOWNSHIP TOTALS	348	243	69.83%	142	44
MASSILON	108	75	69.44%	54	14
MASSILON TOWNSHIP TOTALS	108	75	69.44%	54	14
MT. ERIE	263	201	76.43%	108	54
MT. ERIE TOWNSHIP TOTALS	263	201	76.43%	108	54
ORCHARD	320	229	71.56%	122	47
ORCHARD TOWNSHIP TOTALS	320	229	71.56%	122	47
OREL	1,070	768	71.78%	430	179
OREL TOWNSHIP TOTALS	1,070	768	71.78%	430	179
ZIF	86	64	74.42%	47	8
ZIF TOWNSHIP TOTALS	86	64	74.42%	47	8
WAYNE COUNTY TOTALS	12,148	8,370	68.90%	5,063	1,842

General Election
November 8, 2016
Elizabeth Woodrow
Wayne County Clerk

2ND JUDICIAL CIRCUIT
SHALL LARRY D. DUNN BE RETAINED IN OFFICE AS JUDGE OF THE
2ND JUDICIAL CIRCUIT?
(Vote for 1)

	REGISTERED VOTES	BALLOTS CAST	TURNOUT	YES	NO
ARRINGTON	260	191	73.46%	107	47
ARRINGTON TOWNSHIP TOTALS	260	191	73.46%	107	47
BARNHILL	450	350	77.78%	183	83
BARNHILL TOWNSHIP TOTALS	450	350	77.78%	183	83
BEDFORD	709	494	69.68%	310	107
BEDFORD TOWNSHIP TOTALS	709	494	69.68%	310	107
BERRY	246	169	68.70%	89	57
BERRY TOWNSHIP TOTALS	246	169	68.70%	89	57
BIG MOUND 1	840	558	66.43%	298	139
BIG MOUND 2	493	298	60.45%	137	89
BIG MOUND TOWNSHIP TOTALS	1,333	856	64.22%	435	228
ELM RIVER	195	146	74.87%	87	38
ELM RIVER TOWNSHIP TOTALS	195	146	74.87%	87	38
FOUR MILE	440	303	68.86%	179	67
FOUR MILE TOWNSHIP TOTALS	440	303	68.86%	179	67
GARDEN HILL	94	62	65.96%	34	16
GARDEN HILL TOWNSHIP TOTALS	94	62	65.96%	34	16
GROVER	878	527	60.02%	278	158
GROVER TOWNSHIP TOTALS	878	527	60.02%	278	158
RIDER	643	348	54.12%	202	97
RIDER TOWNSHIP TOTALS	643	348	54.12%	202	97
FAIRFIELD 1	407	274	67.32%	153	69
FAIRFIELD 2	535	394	73.64%	181	127
FAIRFIELD TOWNSHIP TOTALS	942	668	70.91%	334	196
MERRIAM	428	307	71.73%	175	81
MERRIAM TOWNSHIP TOTALS	428	307	71.73%	175	81
HICKORY HILL	240	179	74.58%	102	41
HICKORY HILL TOWNSHIP TOTALS	240	179	74.58%	102	41
INDIAN PRAIRIE	429	328	76.46%	193	63
INDIAN PRAIRIE TOWNSHIP TOTALS	429	328	76.46%	193	63
JASPER 1	794	604	76.07%	283	211
JASPER 2	572	377	65.91%	203	94

General Election
November 8, 2016
Elizabeth Woodrow
Wayne County Clerk

2ND JUDICIAL CIRCUIT
SHALL LARRY D. DUNN BE RETAINED IN OFFICE AS JUDGE OF THE
2ND JUDICIAL CIRCUIT?
(Vote for 1)

	REGISTERED VOTES	BALLOTS CAST	TURNOUT	YES	NO
JASPER TOWNSHIP TOTALS	1,366	981	71.82%	486	305
KEITH	277	190	68.59%	123	30
KEITH TOWNSHIP TOTALS	277	190	68.59%	123	30
LAMARD 1	727	514	70.70%	290	118
LAMARD 2	296	177	59.80%	107	41
LAMARD TOWNSHIP TOTALS	1,023	691	67.55%	397	159
GOLDENGATE	348	243	69.83%	133	51
GOLDENGATE TOWNSHIP TOTALS	348	243	69.83%	133	51
MASSILON	108	75	69.44%	46	19
MASSILON TOWNSHIP TOTALS	108	75	69.44%	46	19
MT. ERIE	263	201	76.43%	119	47
MT. ERIE TOWNSHIP TOTALS	263	201	76.43%	119	47
ORCHARD	320	229	71.56%	111	51
ORCHARD TOWNSHIP TOTALS	320	229	71.56%	111	51
OREL	1,070	768	71.78%	386	217
OREL TOWNSHIP TOTALS	1,070	768	71.78%	386	217
ZIF	86	64	74.42%	50	7
ZIF TOWNSHIP TOTALS	86	64	74.42%	50	7
WAYNE COUNTY TOTALS	12,148	8,370	68.90%	4,559	2,165

General Election
November 8, 2016
Elizabeth Woodrow
Wayne County Clerk

2ND JUDICIAL CIRCUIT
SHALL PAUL W. LAMAR BE RETAINED IN OFFICE AS JUDGE OF THE
2ND JUDICIAL CIRCUIT?
(Vote for 1)

	REGISTERED VOTES	BALLOTS CAST	TURNOUT	YES	NO
ARRINGTON	260	191	73.46%	106	46
ARRINGTON TOWNSHIP TOTALS	260	191	73.46%	106	46
BARNHILL	450	350	77.78%	181	86
BARNHILL TOWNSHIP TOTALS	450	350	77.78%	181	86
BEDFORD	709	494	69.68%	308	109
BEDFORD TOWNSHIP TOTALS	709	494	69.68%	308	109
BERRY	246	169	68.70%	92	56
BERRY TOWNSHIP TOTALS	246	169	68.70%	92	56
BIG MOUND 1	840	558	66.43%	348	109
BIG MOUND 2	493	298	60.45%	174	71
BIG MOUND TOWNSHIP TOTALS	1,333	856	64.22%	522	180
ELM RIVER	195	146	74.87%	86	39
ELM RIVER TOWNSHIP TOTALS	195	146	74.87%	86	39
FOUR MILE	440	303	68.86%	178	67
FOUR MILE TOWNSHIP TOTALS	440	303	68.86%	178	67
GARDEN HILL	94	62	65.96%	34	15
GARDEN HILL TOWNSHIP TOTALS	94	62	65.96%	34	15
GROVER	878	527	60.02%	323	127
GROVER TOWNSHIP TOTALS	878	527	60.02%	323	127
RIDER	643	348	54.12%	214	93
RIDER TOWNSHIP TOTALS	643	348	54.12%	214	93
FAIRFIELD 1	407	274	67.32%	160	65
FAIRFIELD 2	535	394	73.64%	217	97
FAIRFIELD TOWNSHIP TOTALS	942	668	70.91%	377	162
MERRIAM	428	307	71.73%	182	75
MERRIAM TOWNSHIP TOTALS	428	307	71.73%	182	75
HICKORY HILL	240	179	74.58%	108	39
HICKORY HILL TOWNSHIP TOTALS	240	179	74.58%	108	39
INDIAN PRAIRIE	429	328	76.46%	191	62
INDIAN PRAIRIE TOWNSHIP TOTALS	429	328	76.46%	191	62
JASPER 1	794	604	76.07%	363	156
JASPER 2	572	377	65.91%	229	80

General Election
November 8, 2016
Elizabeth Woodrow
Wayne County Clerk

2ND JUDICIAL CIRCUIT
SHALL PAUL W. LAMAR BE RETAINED IN OFFICE AS JUDGE OF THE
2ND JUDICIAL CIRCUIT?
(Vote for 1)

	REGISTERED VOTES	BALLOTS CAST	TURNOUT	YES	NO
JASPER TOWNSHIP TOTALS	1,366	981	71.82%	592	236
KEITH	277	190	68.59%	116	35
KEITH TOWNSHIP TOTALS	277	190	68.59%	116	35
LAMARD 1	727	514	70.70%	292	116
LAMARD 2	296	177	59.80%	109	38
LAMARD TOWNSHIP TOTALS	1,023	691	67.55%	401	154
GOLDENGATE	348	243	69.83%	139	49
GOLDENGATE TOWNSHIP TOTALS	348	243	69.83%	139	49
MASSILON	108	75	69.44%	48	17
MASSILON TOWNSHIP TOTALS	108	75	69.44%	48	17
MT. ERIE	263	201	76.43%	110	48
MT. ERIE TOWNSHIP TOTALS	263	201	76.43%	110	48
ORCHARD	320	229	71.56%	115	51
ORCHARD TOWNSHIP TOTALS	320	229	71.56%	115	51
OREL	1,070	768	71.78%	423	187
OREL TOWNSHIP TOTALS	1,070	768	71.78%	423	187
ZIF	86	64	74.42%	46	9
ZIF TOWNSHIP TOTALS	86	64	74.42%	46	9
WAYNE COUNTY TOTALS	12,148	8,370	68.90%	4,892	1,942

STATE OF ILLINOIS
COUNTY OF WAYNE COUNTY

I, Elizabeth Woodrow, Wayne County Clerk, do hereby certify that the above is a correct copy of the Canvass of votes cast at the General Election held in Wayne County on November 8, 2016. This canvass was made by the County Canvassing Board of Wayne County and is now on file in my office.

Elizabeth Woodrow

Elizabeth Woodrow, County Clerk

General Election
November 8, 2016
Official Canvass
Wayne County, Illinois



FLORA CUSD 35

Dated: Monday, November 28, 2016
Issued by:

Elizabeth Woodrow
Elizabeth Woodrow
Wayne County Clerk

General Election**November 8, 2016**

Elizabeth Woodrow

Wayne County Clerk

FLORA CUSD 35**SHALL MEMBERS OF THE BOARD OF EDUCATION OF FLORA
COMMUNITY UNIT SCHOOL DISTRICT NO. 35, CLAY, WAYNE, AND****MARION COUNTIES, ILLINOIS, BE ELECTED IN 2017 AND THEREAFTER,**

	REGISTERED VOTES	BALLOTS CAST	TURNOUT	YES	NO
GARDEN HILL	94	62	65.96%	37	22
GARDEN HILL TOWNSHIP TOTALS	94	62	65.96%	37	22
KEITH	202	129	63.86%	85	32
KEITH TOWNSHIP TOTALS	202	129	63.86%	85	32
ORCHARD	0	42	Inf%	20	15
ORCHARD TOWNSHIP TOTALS	0	42	Inf%	20	15
WAYNE COUNTY TOTALS	296	233	78.72%	142	69

CANVASS OF VOTES
in Wayne County County, Illinois at the General Election on November 8, 2016

STATE OF ILLINOIS
COUNTY OF WAYNE COUNTY

FLORA CUSD 35

I, Elizabeth Woodrow, Wayne County Clerk, do hereby certify that the above is a correct copy of the Canvass of votes cast at the General Election held in Wayne County on November 8, 2016. This canvass was made by the County Canvassing Board of Wayne County and is now on file in my office.

Dated: Monday, November 28, 2016



Elizabeth Woodrow, County Clerk