

Statement of Votes Cast  
Allegan County, Michigan  
General Election  
The 5th Day of November 2024  
**OFFICIAL RESULTS**

Precinct	Registered Voters	Voters Cast	% Turnout
City of Allegan, Precinct 1 - ALG			
Election Day	4,201	1,582	37.66%
AV Counting Boards	4,201	0	0.00%
Early Voting	4,201	822	19.57%
Total	4,201	2,404	57.22%
City of the Village of Douglas, Precinct 1 - SAU			
Election Day	1,419	199	14.02%
AV Counting Boards	1,419	521	36.72%
Early Voting	1,419	342	24.10%
Total	1,419	1,062	74.84%
City of Fennville, Precinct 1 - FEN			
Election Day	1,144	404	35.31%
AV Counting Boards	1,144	0	0.00%
Early Voting	1,144	203	17.74%
Total	1,144	607	53.06%
City of Otsego, Precinct 1 - OTS			
Election Day	3,228	594	18.40%
AV Counting Boards	3,228	837	25.93%
Early Voting	3,228	669	20.72%
Total	3,228	2,100	65.06%
City of Plainwell, Precinct 1 - PLA			
Election Day	2,915	592	20.31%
AV Counting Boards	2,915	741	25.42%
Early Voting	2,915	669	22.95%
Total	2,915	2,002	68.68%
City of Saugatuck, Precinct 1 - SAU			
Election Day	849	533	62.78%
AV Counting Boards	849	0	0.00%
Early Voting	849	146	17.20%
Total	849	679	79.98%
City of Wayland, Precinct 1 - WAY			
Election Day	1,755	506	28.83%
AV Counting Boards	1,755	316	18.01%
Early Voting	1,755	307	17.49%
Total	1,755	1,129	64.33%
City of Wayland, Precinct 2 - WAY			
Election Day	1,770	483	27.29%
AV Counting Boards	1,770	310	17.51%
Early Voting	1,770	444	25.08%
Total	1,770	1,237	69.89%
Allegan Township, Precinct 1			
Election Day	4,021	747	18.58%
AV Counting Boards	4,021	920	22.88%
Early Voting	4,021	1,148	28.55%
Total	4,021	2,815	70.01%
Casco Township, Precinct 1			
Election Day	2,698	466	17.27%
AV Counting Boards	2,698	747	27.69%
Early Voting	2,698	665	24.65%
Total	2,698	1,878	69.61%

Cheshire Township, Precinct 1			
Election Day	1,912	419	21.91%
AV Counting Boards	1,912	265	13.86%
Early Voting	1,912	488	25.52%
Total	1,912	1,172	61.30%
Clyde Township, Precinct 1 - FEN			
Election Day	1,633	468	28.66%
AV Counting Boards	1,633	225	13.78%
Early Voting	1,633	284	17.39%
Total	1,633	977	59.83%
Dorr Township, Precinct 1 - HOP			
Election Day	1,727	377	21.83%
AV Counting Boards	1,727	459	26.58%
Early Voting	1,727	579	33.53%
Total	1,727	1,415	81.93%
Dorr Township, Precinct 2 - WAY			
Election Day	2,548	584	22.92%
AV Counting Boards	2,548	626	24.57%
Early Voting	2,548	817	32.06%
Total	2,548	2,027	79.55%
Dorr Township, Precinct 3 - WAY			
Election Day	2,028	565	27.86%
AV Counting Boards	2,028	411	20.27%
Early Voting	2,028	588	28.99%
Total	2,028	1,564	77.12%
Fillmore Township, Precinct 1			
Election Day	2,459	505	20.54%
AV Counting Boards	2,459	618	25.13%
Early Voting	2,459	749	30.46%
Total	2,459	1,872	76.13%
Ganges Township, Precinct 1			
Election Day	2,432	644	26.48%
AV Counting Boards	2,432	673	27.67%
Early Voting	2,432	453	18.63%
Total	2,432	1,770	72.78%
Gun Plain Township, Precinct 1			
Election Day	5,134	1,011	19.69%
AV Counting Boards	5,134	1,341	26.12%
Early Voting	5,134	1,497	29.16%
Total	5,134	3,849	74.97%
Heath Township, Precinct 1 - HAM			
Election Day	2,767	491	17.74%
AV Counting Boards	2,767	754	27.25%
Early Voting	2,767	926	33.47%
Total	2,767	2,171	78.46%
Heath Township, Precinct 2 - ALG			
Election Day	544	127	23.35%
AV Counting Boards	544	137	25.18%
Early Voting	544	152	27.94%
Total	544	416	76.47%
Hopkins Township, Precinct 1			
Election Day	2,161	534	24.71%
AV Counting Boards	2,161	414	19.16%
Early Voting	2,161	690	31.93%
Total	2,161	1,638	75.80%
Laketown Township, Precinct 1 - HOL			
Election Day	1,948	372	19.10%

AV Counting Boards	1,948	618	31.72%
Early Voting	1,948	577	29.62%
Total	1,948	1,567	80.44%
Laketown Township, Precinct 2 - HAM			
Election Day	2,593	617	23.79%
AV Counting Boards	2,593	784	30.24%
Early Voting	2,593	700	27.00%
Total	2,593	2,101	81.03%
Laketown Township, Precinct 3 - SAU			
Election Day	996	191	19.18%
AV Counting Boards	996	290	29.12%
Early Voting	996	318	31.93%
Total	996	799	80.22%
Lee Township, Precinct 1			
Election Day	2,932	722	24.62%
AV Counting Boards	2,932	276	0.00%
Early Voting	2,932	275	9.38%
Total	2,932	1,273	34.00%
Leighton Township, Precinct 1 - WAY			
Election Day	1,886	438	23.22%
AV Counting Boards	1,886	335	17.76%
Early Voting	1,886	518	27.47%
Total	1,886	1,291	68.45%
Leighton Township, Precinct 2			
Election Day	2,117	510	24.09%
AV Counting Boards	2,117	555	26.22%
Early Voting	2,117	675	31.88%
Total	2,117	1,740	82.19%
Leighton Township, Precinct 3 - WAY			
Election Day	1,677	399	23.79%
AV Counting Boards	1,677	444	26.48%
Early Voting	1,677	540	32.20%
Total	1,677	1,383	82.47%
Manlius Township, Precinct 1			
Election Day	2,818	687	24.38%
AV Counting Boards	2,818	731	25.94%
Early Voting	2,818	725	25.73%
Total	2,818	2,143	76.05%
Martin Township, Precinct 1			
Election Day	2,257	569	25.21%
AV Counting Boards	2,257	419	18.56%
Early Voting	2,257	585	25.92%
Total	2,257	1,573	69.69%
Monterey Township, Precinct 1			
Election Day	2,057	672	32.67%
AV Counting Boards	2,057	374	18.18%
Early Voting	2,057	448	21.78%
Total	2,057	1,494	72.63%
Otsego Township, Precinct 1			
Election Day	2,499	456	18.25%
AV Counting Boards	2,499	710	28.41%
Early Voting	2,499	686	27.45%
Total	2,499	1,852	74.11%
Otsego Township, Precinct 2			
Election Day	2,575	462	17.94%
AV Counting Boards	2,575	610	23.69%
Early Voting	2,575	623	24.19%




Total	2,575	1,695	65.83%
Overisel Township, Precinct 1			
Election Day	2,484	807	32.49%
AV Counting Boards	2,484	674	27.13%
Early Voting	2,484	594	23.91%
Total	2,484	2,075	83.53%
Salem Township, Precinct 1			
Election Day	2,033	571	28.09%
AV Counting Boards	2,033	440	21.64%
Early Voting	2,033	660	32.46%
Total	2,033	1,671	82.19%
Salem Township, Precinct 2 - HOP			
Election Day	2,180	519	23.81%
AV Counting Boards	2,180	544	24.95%
Early Voting	2,180	663	30.41%
Total	2,180	1,726	79.17%
Saugatuck Township, Precinct 1			
Election Day	3,366	442	13.13%
AV Counting Boards	3,366	1,433	42.57%
Early Voting	3,366	827	24.57%
Total	3,366	2,702	80.27%
Trowbridge Township, Precinct 1			
Election Day	2,227	833	37.40%
AV Counting Boards	2,227	0	0.00%
Early Voting	2,227	634	28.47%
Total	2,227	1,467	65.87%
Valley Township, Precinct 1			
Election Day	2,046	851	41.59%
AV Counting Boards	2,046	0	0.00%
Early Voting	2,046	516	25.22%
Total	2,046	1,367	66.81%
Watson Township, Precinct 1			
Election Day	1,859	757	40.72%
AV Counting Boards	1,859	0	0.00%
Early Voting	1,859	515	27.70%
Total	1,859	1,272	68.42%
Wayland Township, Precinct 1			
Election Day	3,024	610	20.17%
AV Counting Boards	3,024	691	22.85%
Early Voting	3,024	905	29.93%
Total	3,024	2,206	72.95%
City of Holland, Ward 4, Precinct 9 - HOL (Ottawa)			
Election Day	1,722	1,197	69.51%
AV Counting Boards	1,722	0	0.00%
Early Voting	1,722	1,197	69.51%
Total	1,722	2,394	139.02%
City of Holland, Ward 5, Precinct 11 (Ottawa)			
Election Day	3,060	1,898	61.93%
AV Counting Boards	3,060	0	0.00%
Early Voting	3,060	1,895	61.93%
Total	3,060	3,793	123.86%
City of Holland, Ward 5, Precinct 12 - HOL (Ottawa)			
Election Day	1,805	1,152	63.77%
AV Counting Boards	1,805	0	0.00%
Early Voting	1,805	1,151	63.77%
Total	1,805	2,303	127.53%

City of South Haven, Ward 3, Precinct 2 (Van Buren County)			
Election Day	11	7	63.64%
AV Counting Boards	11	0	0.00%
Early Voting	11	0	0.00%
Total	11	7	63.64%
Cooper Township, Precinct 1PL (Kalamazoo)			
Election Day	1,036	740	71.43%
AV Counting Boards	1,036	0	0.00%
Early Voting	1,036	0	0.00%
Total	1,036	740	71.43%
Cooper Township, Precinct 2PL (Kalamazoo)			
Election Day	494	361	73.08%
AV Counting Boards	494	0	0.00%
Early Voting	494	0	0.00%
Total	494	361	73.08%
Cooper Township, Precinct 4 (Kalamazoo)			
Election Day	2,346	1,665	70.97%
AV Counting Boards	2,346	0	0.00%
Early Voting	2,346	0	0.00%
Total	2,346	1,665	70.97%
Orangeville Township, Precinct 1			
Election Day	578	1,687	291.87%
AV Counting Boards	578	0	0.00%
Early Voting	578	0	0.00%
Total	578	1,687	291.87%
Alamo Township, Precinct 1O			
Election Day	1,246	624	50.08%
AV Counting Boards	1,246	0	0.00%
Early Voting	1,246	0	0.00%
Total	1,246	624	50.08%
Alamo Township, Precinct 2			
Election Day	2,129	1,208	56.74%
AV Counting Boards	2,129	0	0.00%
Early Voting	2,129	0	0.00%
Total	2,129	1,208	56.74%
Oshtemo Township, Precinct 1O			
Election Day	1,441	792	54.96%
AV Counting Boards	1,441	0	0.00%
Early Voting	1,441	0	0.00%
Total	1,441	792	54.96%
Pine Grove Township, Precinct 1B			
Election Day	231	124	53.68%
AV Counting Boards	231	0	0.00%
Early Voting	231	0	0.00%
Total	231	124	53.68%
Prairieville Township, Precinct 1PL			
Election Day	5	0	0.00%
AV Counting Boards	5	0	0.00%
Early Voting	5	0	0.00%
Total	5	0	0.00%
Yankee Springs, Precinct 1W			
Election Day	194	161	82.99%
AV Counting Boards	194	0	0.00%
Early Voting	194	0	0.00%
Total	194	161	82.99%
Yankee Springs, Precinct 2W			

Election Day	1,233	1,014	82.24%
AV Counting Boards	1,233	0	0.00%
Early Voting	1,233	0	0.00%
Total	1,233	1,014	82.24%
Byron Township, Precinct 5			
Election Day	10	6	60.00%
AV Counting Boards	10	0	0.00%
Early Voting	10	0	0.00%
Total	10	6	60.00%
Allegan County Michigan - Total	112,460	85,060	75.39%

CERTIFICATE OF ELECTION

STATE OF MICHIGAN  
County of Allegan

In Witness Whereof, we have hereunto set our hands and affixed the seal of the County of Allegan this _____ day of November, 2024	
	
	Carolyn Lodenburger
	Mary Hwa
	
Clerk of the Board of Canvassers	Chairman of the Board of Canvassers