

## PREC REPORT-GROUP DETAIL

Perkins County, Nebraska  
General Election  
November 8, 2016

Official Results

Run Date:11/14/16 09:02 AM

Report EL30A Page 0001-01

## 0001 District 1

	TOTAL VOTES	%	ABSENTEE	ELECTION DAY
REGISTERED VOTERS - TOTAL . . . . .	623			
BALLOTS CAST - TOTAL. . . . .	469		216	253
VOTER TURNOUT - TOTAL . . . . .		75.28		

## President/Vice President

## Vote for 1

Trump/Pence (REP). . . . .	392	85.40	173	219
Clinton/Kaine (DEM) . . . . .	47	10.24	27	20
Johnson/Weld (LIB) . . . . .	15	3.27	7	8
Stein/Baraka (PET) . . . . .	3	.65	2	1
WRITE-IN. . . . .	2	.44	1	1

## Congressional

## Vote for 1

Adrian Smith (REP) . . . . .	408	98.08	184	224
WRITE-IN. . . . .	8	1.92	1	7

## Public Service Commissioner

## Vote for 1

Mary Ridder (REP). . . . .	371	100.00	169	202
WRITE-IN. . . . .	0		0	0

## Commissioner District 1

## Vote for 1

Sid Colson (REP) . . . . .	417	98.58	190	227
WRITE-IN. . . . .	6	1.42	1	5

## Board of Regents Dist. 7

## Vote for 1

Bob Phares . . . . .	352	100.00	162	190
WRITE-IN. . . . .	0		0	0

## Retain Michael G. Heavican

## Vote for 1

Yes . . . . .	270	79.65	126	144
No. . . . .	69	20.35	31	38

## Retain John F. Wright

## Vote for 1

Yes . . . . .	272	81.19	125	147
No. . . . .	63	18.81	29	34


## Retain Frankie J. Moore


## Vote for 1


Yes . . . . .	269	80.78	130	139
No. . . . .	64	19.22	22	42

Run Date:11/14/16 09:02 AM

Report EL30A Page 0001-02

 District 1

	TOTAL VOTES	%	ABSENTEE	ELECTION DAY
Retain Daniel R. Fridrich				
Vote for 1				
Yes . . . . .	262	79.64	123	139
No. . . . .	67	20.36	27	40
Retain John R. Hoffert				
Vote for 1				
Yes . . . . .	271	81.38	131	140
No. . . . .	62	18.62	24	38
Retain James R. Coe				
Vote for 1				
Yes . . . . .	264	80.00	130	134
No. . . . .	66	20.00	24	42
Retain James E. Doyle, IV				
Vote for 1				
Yes . . . . .	267	80.42	130	137
No. . . . .	65	19.58	25	40
Retain David W. Urbom				
Vote for 1				
 . . . . .	270	81.08	130	140
... . . . .	63	18.92	24	39
Retain Anne M. Paine				
Vote for 1				
Yes . . . . .	266	81.60	128	138
No. . . . .	60	18.40	24	36
Retain Jeffrey Wightman				
Vote for 1				
Yes . . . . .	264	80.73	129	135
No. . . . .	63	19.27	24	39
Mid-Plains Comm College-District 2				
Vote for 1				
JoEtta Brown . . . . .	321	98.77	150	171
WRITE-IN. . . . .	4	1.23	0	4
Mid-Plains Comm College-At Large				
Vote for 1				
Ted A. Klug Jr. . . . .	334	99.40	157	177
WRITE-IN. . . . .	2	.60	0	2



Run Date:11/14/16 09:02 AM

Report EL30A Page 0001-03

## District 1

TOTAL VOTES % ABSENTEE ELECTION DAY

## Upper Republican NRD 9

## Vote for 1

Thomas L. Schroder . . . . .	56	98.25	14	42
WRITE-IN. . . . .	1	1.75	0	1

## Perkins County School

## Vote for 3

Jayson Bishop . . . . .	219	21.56	90	129
Larry Pritchett . . . . .	220	21.65	89	131
Angela Patrick. . . . .	207	20.37	98	109
Chris Fryzek . . . . .	118	11.61	51	67
Janet Lagler . . . . .	126	12.40	59	67
Shawn Kohl . . . . .	120	11.81	54	66
WRITE-IN. . . . .	6	.59	4	2

## Paxton School

## Vote for 3

Jeremy Spurgin. . . . .	16	30.19	10	6
Leah Fote . . . . .	22	41.51	16	6
WRITE-IN. . . . .	15	28.30	11	4

## Wallace School District

## Vote for 3

nt McClintock . . . . .	19	16.96	11	8
rian Banks. . . . .	6	5.36	3	3
Cindy Christensen. . . . .	24	21.43	15	9
Kris Evans . . . . .	3	2.68	2	1
Lila B. Koop . . . . .	20	17.86	10	10
Gavin W. McClintock . . . . .	26	23.21	14	12
Heather Strawder . . . . .	11	9.82	9	2
WRITE-IN. . . . .	3	2.68	1	2

## Grant City Council

## Vote for 2

Matthew (Matt) Greenwood . . . . .	50	22.94	19	31
Tim Pofahl . . . . .	49	22.48	12	37
Benjamin Long . . . . .	46	21.10	12	34
Robert Bounds . . . . .	72	33.03	28	44
WRITE-IN. . . . .	1	.46	0	1

## Village of Elsie

## Vote for 3

Donald Harbeson . . . . .	26	14.36	18	8
DeLynn Gohl. . . . .	17	9.39	9	8
Mark Olson . . . . .	19	10.50	13	6
Victor M. Perez . . . . .	29	16.02	18	11
WRITE-IN. . . . .	90	49.72	62	28

Run Date:11/14/16 09:02 AM

Report EL30A Page 0001-04

## District 1

	TOTAL VOTES	%	ABSENTEE	ELECTION DAY
Village of Madrid				
Vote for 3				
WRITE-IN. . . . .	93	100.00	36	57
Perkins County Hospital District				
Vote for 1				
Yes . . . . .	170	39.35	74	96
No. . . . .	262	60.65	126	136
Elsie Cemetery District				
Vote for 1				
Yes . . . . .	111	60.33	66	45
No. . . . .	73	39.67	47	26
Referendum No. 426				
Vote for 1				
Retain . . . . .	100	22.52	47	53
Repeal . . . . .	344	77.48	156	188

Run Date:11/14/16 09:02 AM

Report EL30A Page 0002-01

## District 2

	TOTAL VOTES	%	ABSENTEE	ELECTION DAY
REGISTERED VOTERS - TOTAL . . . . .	672			
BALLOTS CAST - TOTAL. . . . .	512		162	350
VOTER TURNOUT - TOTAL . . . . .		76.19		

## President/Vice President

## Vote for 1

Trump/Pence (REP). . . . .	418	82.94	127	291
Clinton/Kaine (DEM) . . . . .	61	12.10	25	36
Johnson/Weld (LIB) . . . . .	18	3.57	7	11
Stein/Baraka (PET) . . . . .	0		0	0
WRITE-IN. . . . .	7	1.39	2	5

## Congressional

## Vote for 1

Adrian Smith (REP) . . . . .	473	99.37	145	328
WRITE-IN. . . . .	3	.63	1	2

## Public Service Commissioner

## Vote for 1

Mary Ridder (REP). . . . .	419	99.52	122	297
WRITE-IN. . . . .	2	.48	0	2

## Board of Regents Dist. 7

## for 1

Bob Phares . . . . .	400	99.75	113	287
WRITE-IN. . . . .	1	.25	0	1

## Retain Michael G. Heavican

## Vote for 1

Yes . . . . .	297	72.62	91	206
No. . . . .	112	27.38	28	84

## Retain John F. Wright

## Vote for 1

Yes . . . . .	278	69.50	79	199
No. . . . .	122	30.50	33	89

## Retain Frankie J. Moore

## Vote for 1

Yes . . . . .	289	72.07	88	201
No. . . . .	112	27.93	27	85

## Retain Daniel R. Fridrich

## Vote for 1

Yes . . . . .	278	70.20	84	194
No. . . . .	118	29.80	29	89

Run Date:11/14/16 09:02 AM

Report EL30A Page 0002-02

## District 2

TOTAL VOTES % ABSENTEE ELECTION DAY

Retain John R. Hoffert

Vote for 1

Yes . . . . .	282	70.68	80	202
No. . . . .	117	29.32	32	85

Retain James R. Coe

Vote for 1

Yes . . . . .	281	71.32	84	197
No. . . . .	113	28.68	27	86

Retain James E. Doyle, IV

Vote for 1

Yes . . . . .	297	75.57	86	211
No. . . . .	96	24.43	22	74

Retain David W. Urbom

Vote for 1

Yes . . . . .	300	74.63	92	208
No. . . . .	102	25.37	23	79

Retain Anne M. Paine

Vote for 1

Yes . . . . .	289	74.29	84	205
No. . . . .	100	25.71	22	78

Retain Jeffrey Wightman

Vote for 1

Yes . . . . .	274	71.35	79	195
No. . . . .	110	28.65	25	85

Mid-Plains Comm College-District 2

Vote for 1

JoEtta Brown . . . . .	382	99.22	102	280
WRITE-IN. . . . .	3	.78	0	3

Mid-Plains Comm College-At Large

Vote for 1

Ted A. Klug Jr. . . . .	398	99.75	113	285
WRITE-IN. . . . .	1	.25	0	1

Upper Republican NRD 9

Vote for 1

Thomas L. Schroder . . . . .	193	97.97	48	145
WRITE-IN. . . . .	4	2.03	0	4

Run Date:11/14/16 09:02 AM

Report EL30A Page 0002-03

## District 2

TOTAL VOTES % ABSENTEE ELECTION DAY

## Perkins County School

## Vote for 3

Jayson Bishop . . . . .	349	25.61	111	238
Larry Pritchett . . . . .	316	23.18	103	213
Angela Patrick. . . . .	235	17.24	66	169
Chris Fryzek . . . . .	155	11.37	40	115
Janet Lagler . . . . .	158	11.59	51	107
Shawn Kohl . . . . .	149	10.93	47	102
WRITE-IN. . . . .	1	.07	0	1

## Paxton School

## Vote for 3

Jeremy Spurgin. . . . .	4	66.67	0	4
Leah Fote . . . . .	2	33.33	0	2
WRITE-IN. . . . .	0		0	0

## Ogallala School

## Vote for 3

Tena Most . . . . .	1	33.33	1	0
Jim Ayres . . . . .	1	33.33	1	0
Todd Neill . . . . .	1	33.33	1	0
Coy Gager . . . . .	0		0	0
WRITE-IN. . . . .	0		0	0

## Grant City Council

## Vote for 2

Matthew (Matt) Greenwood . . . . .	107	30.06	30	77
Tim Pofahl . . . . .	82	23.03	27	55
Benjamin Long . . . . .	64	17.98	22	42
Robert Bounds . . . . .	100	28.09	29	71
WRITE-IN. . . . .	3	.84	0	3

## Perkins County Hospital District

## Vote for 1

Yes . . . . .	215	44.24	66	149
No. . . . .	271	55.76	83	188

## Referendum No. 426

## Vote for 1

Retain . . . . .	109	22.02	34	75
Repeal . . . . .	386	77.98	121	265

Run Date:11/14/16 09:02 AM

Report EL30A Page 0003-01

## District 3

	TOTAL VOTES	%	ABSENTEE	ELECTION DAY
REGISTERED VOTERS - TOTAL . . . . .	705			
BALLOTS CAST - TOTAL. . . . .	501		195	306
VOTER TURNOUT - TOTAL . . . . .		71.06		

## President/Vice President

## Vote for 1

Trump/Pence (REP). . . . .	406	82.69	142	264
Clinton/Kaine (DEM) . . . . .	53	10.79	34	19
Johnson/Weld (LIB) . . . . .	21	4.28	9	12
Stein/Baraka (PET) . . . . .	2	.41	1	1
WRITE-IN. . . . .	9	1.83	2	7

## Congressional

## Vote for 1

Adrian Smith (REP) . . . . .	451	99.78	165	286
WRITE-IN. . . . .	1	.22	1	0

## Public Service Commissioner

## Vote for 1

Mary Ridder (REP). . . . .	411	100.00	146	265
WRITE-IN. . . . .	0		0	0

## Board of Regents Dist. 7

## Vote for 1

Phares . . . . .	378	99.47	136	242
WRITE-IN. . . . .	2	.53	1	1

## Retain Michael G. Heavican

## Vote for 1

Yes . . . . .	282	75.40	105	177
No. . . . .	92	24.60	35	57

## Retain John F. Wright

## Vote for 1

Yes . . . . .	277	75.07	102	175
No. . . . .	92	24.93	35	57

## Retain Frankie J. Moore

## Vote for 1

Yes . . . . .	271	74.66	99	172
No. . . . .	92	25.34	34	58

## Retain Daniel R. Fridrich


## Vote for 1


Yes . . . . .	264	73.13	96	168
No. . . . .	97	26.87	35	62




Run Date:11/14/16 09:02 AM

Report EL30A Page 0003-02

 District 3

	TOTAL VOTES	%	ABSENTEE	ELECTION DAY
Retain John R. Hoffert				
Vote for 1				
Yes . . . . .	275	76.18	99	176
No. . . . .	86	23.82	31	55
Retain James R. Coe				
Vote for 1				
Yes . . . . .	265	74.02	89	176
No. . . . .	93	25.98	38	55
Retain James E. Doyle, IV				
Vote for 1				
Yes . . . . .	272	75.35	99	173
No. . . . .	89	24.65	34	55
Retain David W. Urbom				
Vote for 1				
Yes . . . . .	269	73.70	100	169
No. . . . .	96	26.30	36	60
Retain Anne M. Paine				
Vote for 1				
 . . . . .	276	75.82	97	179
. . . . .	88	24.18	36	52
Retain Jeffrey Wightman				
Vote for 1				
Yes . . . . .	264	73.95	92	172
No. . . . .	93	26.05	37	56
Mid-Plains Comm College-District 2				
Vote for 1				
JoEtta Brown . . . . .	354	99.16	124	230
WRITE-IN. . . . .	3	.84	2	1
Mid-Plains Comm College-At Large				
Vote for 1				
Ted A. Klug Jr. . . . .	363	99.18	130	233
WRITE-IN. . . . .	3	.82	2	1
Upper Republican NRD 9				
Vote for 1				
Thomas L. Schroder . . . . .	123	99.19	34	89
WRITE-IN. . . . .	1	.81	1	0



Run Date:11/14/16 09:02 AM

Report EL30A Page 0003-03

## District 3

TOTAL VOTES % ABSENTEE ELECTION DAY

## Perkins County School

## Vote for 3

Jayson Bishop . . . . .	293	22.32	112	181
Larry Pritchett . . . . .	316	24.07	112	204
Angela Patrick. . . . .	277	21.10	110	167
Chris Fryzek . . . . .	127	9.67	45	82
Janet Lagler . . . . .	185	14.09	64	121
Shawn Kohl . . . . .	114	8.68	42	72
WRITE-IN. . . . .	1	.08	1	0

## South Platte School

## Vote for 3

Darrel Armstrong . . . . .	6	25.00	3	3
Stanley Rhoades . . . . .	2	8.33	0	2
Patricia Welsh. . . . .	4	16.67	2	2
David Yost . . . . .	5	20.83	3	2
Duane Duncan . . . . .	3	12.50	1	2
Amy Stanley. . . . .	4	16.67	3	1
WRITE-IN. . . . .	0		0	0

## Grant City Council

## Vote for 2

Matthew (Matt) Greenwood . . . . .	153	27.27	38	115
Tim Pofahl . . . . .	106	18.89	33	73
Benjamin Long . . . . .	128	22.82	43	85
Robert Bounds . . . . .	174	31.02	67	107
WRITE-IN. . . . .	0		0	0

## Village of Venango

## Vote for 2

Tom Tines . . . . .	58	48.74	34	24
Preston Case . . . . .	26	21.85	13	13
WRITE-IN. . . . .	35	29.41	24	11

## Perkins County Hospital District

## Vote for 1

Yes . . . . .	224	47.26	82	142
No. . . . .	250	52.74	100	150

## Venango Cemetery District

## Vote for 1

Yes . . . . .	58	58.59	35	23
No. . . . .	41	41.41	20	21

## Referendum No. 426

## Vote for 1

Retain . . . . .	127	25.97	63	64
Repeal . . . . .	362	74.03	125	237

## PREC REPORT-GROUP DETAIL

Perkins County, Nebraska  
General Election  
November 8, 2016

Official Results

Run Date:11/14/16 09:02 AM

Report EL30A Page 0004-01

## New/Former Resident

	TOTAL VOTES	%	ABSENTEE	ELECTION DAY
REGISTERED VOTERS - TOTAL . . . . .	0			
BALLOTS CAST - TOTAL. . . . .	1		0	1

## President/Vice President

Vote for 1

Trump/Pence (REP). . . . .	1	100.00	0	1
Clinton/Kaine (DEM) . . . . .	0		0	0
Johnson/Weld (LIB) . . . . .	0		0	0
Stein/Baraka (PET) . . . . .	0		0	0
WRITE-IN. . . . .	0		0	0