




**CANVASS AND ABSTRACT OF THE  
VOTE OF  
ELKO COUNTY, STATE OF NEVADA  
2016 GENERAL ELECTION  
HELD ON NOVEMBER 8, 2016**

STATE OF NEVADA    )  
                              ) ss.  
COUNTY OF ELKO    )

I, CAROL FOSMO, Clerk of said County, do hereby certify the attached to be a full, true and correct statement of votes cast in said County, polled at the 2016 General Election held on Tuesday, November 8, 2016; and I hereby further certify that the complete number of votes cast in said County is set forth in the attached documents.


Witness my Hand and Official Seal, this 14<sup>th</sup> day of November, 2016.

  
CAROL FOSMO, ELKO COUNTY CLERK


WE, THE UNDERSIGNED Board of County Commissioners of Elko County, State of Nevada, do hereby accept the attached Abstract of Votes to be a full, true and correct statement of the vote of Elko County, Nevada, polled at the General Election held on Tuesday, November 8, 2016.

Dated this 14<sup>th</sup> day of November, 2016.

  
GLEN GUTTRY, CHAIRMAN

  
CLIFF EKLUND, MEMBER

  
REX STENINGER, MEMBER

  
DEMAR DAHL, MEMBER

  
DELMO ANDREOZZI, MEMBER

**ABSTRACT AND  
BREAKDOWN OF VOTES  
FOR ELKO COUNTY  
2016 GENERAL ELECTION  
NOVEMBER 8, 2016**

TOTAL NUMBER OF REGISTERED VOTERS	23,768
TOTAL NUMBER OF VOTES CAST	18,588
PERCENTAGE OF VOTER TURNOUT	78.21%
VOTERS AT POLLS/MAILING PRECINCTS	7,307
ABSENTEE VOTERS	935
EARLY VOTERS	10,346

November 8, 2016

## Summary Report

## ELKO COUNTY

## Official Summary Report

<b>Registration &amp; Turnout</b>	23,768	Voters	<b>County Comm Dist. 3 (CW)</b>	41/41	100.00%
Election Day Reporting Turnout	6,186	26.03%	<b>REP - KARR, JON</b>	15,751	100.00%
Absentee Reporting Turnout	935	3.93%	<b>Total ...</b>	15,751	100.00%
<b>Early Vote Reporting Turnout</b>	10,346	43.53%	<b>County Comm Dist. 5 (CW)</b>	41/41	100.00%
Mail-in Reporting Turnout	1,121	4.72%	<b>REP - STENINGER, REX</b>	15,848	100.00%
<b>Total ...</b>	18,588	78.21%	<b>Total ...</b>	15,848	100.00%
<b>Pres/Vice Pres of the US</b>	41/41	100.00%	<b>Supreme Court Justice, Seat A</b>	41/41	100.00%
IAP - CASTLE, DARRELL	187	1.01%	<b>NP - HARDESTY, JIM</b>	12,873	77.77%
DEM - CLINTON, HILLARY	3,401	18.33%	<b>NP - NONE OF THESE CANDIDATES</b>	3,680	22.23%
NPP - DE LA FUENTE, ROQUE "ROCKY"	64	0.34%	<b>Total ...</b>	16,553	100.00%
LPN - JOHNSON, GARY	828	4.46%	<b>Supreme Court Justice, Seat E</b>	41/41	100.00%
<b>REP - TRUMP, DONALD J.</b>	13,551	73.02%	<b>NP - PARRAGUIRRE, RON D.</b>	12,613	76.14%
<b>NP - NONE OF THESE CANDIDATES</b>	528	2.84%	<b>NP - NONE OF THESE CANDIDATES</b>	3,952	23.86%
<b>Total ...</b>	18,559	100.00%	<b>Total ...</b>	16,565	100.00%
<b>U.S. Senator</b>	41/41	100.00%	<b>Court of Appeals Dept. 1</b>	41/41	100.00%
DEM - CORTEZ MASTO, CATHERINE	3,199	17.42%	<b>NP - TAO, JERRY</b>	12,393	75.55%
NPP - GUMINA, TONY	135	0.74%	<b>NP - NONE OF THESE CANDIDATES</b>	4,011	24.45%
<b>REP - HECK, JOE</b>	13,462	73.29%	<b>Total ...</b>	16,404	100.00%
IAP - JONES, TOM	394	2.15%	<b>Court of Appeals Dept. 2</b>	41/41	100.00%
NPP - SAWYER, THOMAS "TOM"	360	1.96%	<b>NP - GIBBONS, MICHAEL</b>	12,919	78.02%
NPP - WILLIAMS, JARROD M.	94	0.51%	<b>NP - NONE OF THESE CANDIDATES</b>	3,639	21.98%
<b>NP - NONE OF THESE CANDIDATES</b>	723	3.94%	<b>Total ...</b>	16,558	100.00%
<b>Total ...</b>	18,367	100.00%	<b>Court of Appeals Dept. 3</b>	41/41	100.00%
<b>Rep in Congress, Dist. 2</b>	41/41	100.00%	<b>NP - SILVER, ABBIE</b>	12,506	76.83%
<b>REP - AMODEI, MARK E.</b>	13,600	75.74%	<b>NP - NONE OF THESE CANDIDATES</b>	3,771	23.17%
DEM - EVANS, H.D. "CHIP"	3,168	17.64%	<b>Total ...</b>	16,277	100.00%
IAP - EVERHART, JOHN H.	782	4.35%	<b>Member State Bd. Of Education Dist. 2</b>	41/41	100.00%
<b>NPP - KNIGHT, DREW</b>	407	2.27%	<b>NP - CARTER, DAVID W.</b>	9,610	62.51%
<b>Total ...</b>	17,957	100.00%	<b>NP - HICKEY, PAT</b>	5,764	37.49%
<b>State Senate 19 Senatorial Dist.</b>	41/41	100.00%	<b>Total ...</b>	15,374	100.00%
<b>REP - GOICOECHEA, PETE</b>	14,616	82.16%	<b>School Board Trustee Dist. 2 -AL</b>	41/41	100.00%
IAP - HANSEN, JANINE	3,174	17.84%	<b>NP - AYALA, MIKE</b>	9,004	57.20%
<b>Total ...</b>	17,790	100.00%	<b>NP - CRACRAFT-DICKENSON, TAMMIE</b>	6,736	42.80%
<b>State Assembly Dist. 33</b>	41/41	100.00%	<b>Total ...</b>	15,740	100.00%
<b>REP - ELLISON, JOHN</b>	16,221	100.00%	<b>ELKO CONVENTION AUD BD SEAT A</b>	29/29	100.00%
<b>Total ...</b>	16,221	100.00%	<b>NP - ZORNES, DAVID R.</b>	13,045	100.00%
<b>County Comm Dist. 1 (CW)</b>	41/41	100.00%	<b>Total ...</b>	13,045	100.00%
<b>REP - DAHL, DEMAR</b>	15,969	100.00%			
<b>Total ...</b>	15,969	100.00%			

November 8, 2016

## Summary Report

## ELKO COUNTY

## Official Summary Report

<b>ELKO TV Seat E</b>	26/26 100.00%	<b>STATE QUESTION NO.4</b>	41/41 100.00%
<b>NP - BRIAN, BETSY</b>	12,867 100.00%	<b>YES</b>	12,193 67.81%
		<b>NO</b>	5,788 32.19%
<b>Total ...</b>	12,867 100.00%	<b>Total ...</b>	17,981 100.00%
<b>CARLIN Council Member</b>	2/2 100.00%	<b>ELKO COUNTY ADVISORY QUESTION #1</b>	41/41 100.00%
<b>NP - HOLBROOK, DANA</b>	459 38.09%	<b>YES</b>	5,930 32.63%
<b>NP - JOHNSTON, MARGARET A.</b>	416 34.52%	<b>NO</b>	12,241 67.37%
<b>NP - JONES, KARLA M.</b>	330 27.39%		
<b>Total ...</b>	1,205 100.00%	<b>Total ...</b>	18,171 100.00%
<b>ELKO Council Member</b>	12/12 100.00%		
<b>NP - MARIN, PEDRO</b>	3,064 31.71%		
<b>NP - SCHMIDTLEIN, ROBERT</b>	3,093 32.01%		
<b>NP - SIMONS, MANDY</b>	3,507 36.29%		
<b>Total ...</b>	9,664 100.00%		
<b>Mayor WEST WENDOVER</b>	2/2 100.00%		
<b>NP - CARTER, EMILY</b>	285 42.54%		
<b>NP - CORONA, DANIEL</b>	385 57.46%		
<b>Total ...</b>	670 100.00%		
<b>WEST WENDOVER Council Seats 3 AND</b>	2/2 100.00%		
<b>NP - ANDERSON, GERALD "JERRY"</b>	384 34.26%		
<b>NP - FLORES, NICOLAS "NICK"</b>	426 38.00%		
<b>NP - SNYDER, CASEY</b>	311 27.74%		
<b>Total ...</b>	1,121 100.00%		
<b>Justice of the Peace, ELKO, Dept. B</b>	27/27 100.00%		
<b>NP - GOICOECHEA, ELIAS "CHOCH"</b>	10,121 68.85%		
<b>NP - MIERINS, ANDREW M.</b>	4,579 31.15%		
<b>Total ...</b>	14,700 100.00%		
<b>STATE QUESTION NO.1</b>	41/41 100.00%		
<b>YES</b>	3,382 18.41%		
<b>NO</b>	14,988 81.59%		
<b>Total ...</b>	18,370 100.00%		
<b>STATE QUESTION NO.2</b>	41/41 100.00%		
<b>YES</b>	8,545 46.48%		
<b>NO</b>	9,841 53.52%		
<b>Total ...</b>	18,386 100.00%		
<b>STATE QUESTION NO.3</b>	41/41 100.00%		
<b>YES</b>	11,484 63.55%		
<b>NO</b>	6,588 36.45%		
<b>Total ...</b>	18,072 100.00%		

100002	PRES/VICE PRES OF THE US													
	Registration	Ballots Cast	Turnout (%)		CASTLE, DARRELL	CLINTON, HILLARY	DE LA FUENTE, ROQUE "ROCKY"	JOHNSON, GARY	TRUMP, DONALD J.	NONE OF THESE CANDIDATE				
Precinct 1 0001	672	130	19.35		1	35	3	12	75	4				
Precinct 1 - Absentee Reporti	672	14	2.08		0	6	0	0	7	1				
Precinct 1 - Early Vote Report	672	332	49.40		3	84	5	28	201	10				
Precinct 2 0002	580	145	25.00		1	47	1	7	85	4				
Precinct 2 - Absentee Reporti	580	21	3.62		0	9	0	4	8	0				
Precinct 2 - Early Vote Report	580	278	47.93		4	70	1	10	188	5				
Precinct 3 0003	633	122	19.27		2	17	0	8	83	12				
Precinct 3 - Absentee Reporti	633	45	7.11		0	9	0	1	34	1				
Precinct 3 - Early Vote Report	633	334	52.76		7	89	4	22	198	13				
Precinct 4 0004	620	108	17.42		1	34	1	8	60	4				
Precinct 4 - Absentee Reporti	620	30	4.84		0	9	0	1	18	2				
Precinct 4 - Early Vote Report	620	348	56.13		2	79	1	22	230	13				
Precinct 5 0005	613	101	16.48		2	17	0	7	73	2				
Precinct 5 - Absentee Reporti	613	45	7.34		0	5	0	1	39	0				
Precinct 5 - Early Vote Report	613	338	55.14		4	86	1	17	219	10				
Precinct 6 0006	675	145	21.48		1	23	0	12	106	3				
Precinct 6 - Absentee Reporti	675	15	2.22		1	3	0	3	8	0				
Precinct 6 - Early Vote Report	675	316	46.81		4	56	2	18	224	12				
Precinct 7 0007	544	113	20.77		3	20	0	8	73	9				
Precinct 7 - Absentee Reporti	544	22	4.04		0	7	0	1	14	0				
Precinct 7 - Early Vote Report	544	297	54.60		8	44	0	19	220	6				
Precinct 8 0008	812	152	18.72		3	39	0	8	99	3				
Precinct 8 - Absentee Reporti	812	38	4.68		0	9	0	2	27	0				
Precinct 8 - Early Vote Report	812	442	54.43		3	93	3	23	300	20				
Precinct 9 0009	537	122	22.72		1	23	1	14	78	5				
Precinct 9 - Absentee Reporti	537	26	4.84		0	10	0	3	12	0				
Precinct 9 - Early Vote Report	537	260	48.42		3	71	0	18	156	12				
Precinct 10 0010	1038	183	17.63		0	34	0	7	134	8				
Precinct 10 - Absentee Report	1038	69	6.65		0	17	1	2	44	5				
Precinct 10 - Early Vote Report	1038	548	52.79		6	125	0	27	371	19				
Precinct 11 0011	688	146	21.22		5	37	1	10	86	7				
Precinct 11 - Absentee Report	688	13	1.89		1	6	0	1	5	0				
Precinct 11 - Early Vote Report	688	302	43.90		6	99	0	20	170	6				
Precinct 12 0012	1212	263	21.70		3	45	0	12	188	15				
Precinct 12 - Absentee Report	1212	48	3.96		0	6	0	0	40	2				
Precinct 12 - Early Vote Report	1212	621	51.24		7	106	2	19	472	15				
Precinct 13 0013	563	113	20.07		0	25	1	4	79	4				
Precinct 13 - Absentee Report	563	18	3.20		0	5	0	0	13	0				
Precinct 13 - Early Vote Report	563	319	56.66		0	44	1	9	259	6				
Precinct 14 0014	1270	283	22.28		2	71	0	10	186	14				
Precinct 14 - Absentee Report	1270	41	3.23		0	10	0	0	29	0				
Precinct 14 - Early Vote Report	1270	705	55.51		4	126	3	32	520	20				
Precinct 15 0015	525	304	57.90		8	45	4	15	223	8				
Precinct 15 - Absentee Report	525	9	1.71		0	1	0	0	7	1				
Precinct 15 - Early Vote Report	525	103	19.62		1	9	1	4	85	3				
Precinct 16 0016	458	242	52.84		1	23	1	8	207	1				
Precinct 16 - Absentee Report	458	17	3.71		0	4	0	0	13	0				
Precinct 16 - Early Vote Report	458	106	23.14		0	11	1	2	88	4				
Precinct 17 - Mail-in Reporting	15	13	86.67		0	3	0	0	9	1				
Precinct 18 0018	313	200	63.90		1	39	2	9	143	6				
Precinct 18 - Absentee Report	313	20	6.39		1	2	0	0	16	1				
Precinct 18 - Early Vote Report	313	31	9.90		0	1	0	2	28	0				
Precinct 19 0019	289	174	60.21		6	33	0	8	120	7				
Precinct 19 - Absentee Report	289	23	7.96		0	3	0	0	19	1				
Precinct 19 - Early Vote Report	289	28	9.69		0	4	0	1	23	0				
Precinct 20 0020	740	499	67.43		2	235	5	22	217	18				
Precinct 20 - Absentee Report	740	26	3.51		1	4	0	2	16	3				
Precinct 20 - Early Vote Report	740	16	2.16		0	5	0	1	10	0				
Precinct 21 0021	257	147	57.20		2	77	0	13	50	4				
Precinct 21 - Absentee Report	257	5	1.95		0	0	0	1	4	0				

100002	PRES/VICE PRES OF THE US														
	Registration	Ballots Cast	Turnout (%)		CASTLE, DARRELL	CLINTON, HILLARY	DE LA FUENTE, ROQUE "ROCKY"	JOHNSON, GARY	TRUMP, DONALD J.	NONE OF THESE CANDIDATE					
Precinct 21 - Early Vote Report	257	1	0.39		0	0	0	0	1	0					
Precinct 22 - 0022	1484	374	25.20		4	47	0	24	293	6					
Precinct 22 - Absentee Report	1484	77	5.19		1	13	0	4	54	5					
Precinct 22 - Early Vote Report	1484	756	50.94		9	87	0	30	616	13					
Precinct 23 - 0023	1550	386	24.90		4	46	1	12	304	19					
Precinct 23 - Absentee Report	1550	44	2.84		1	8	0	4	30	1					
Precinct 23 - Early Vote Report	1550	784	50.58		4	100	0	28	631	20					
Precinct 24 - 0024	949	266	28.03		2	28	1	11	219	5					
Precinct 24 - Absentee Report	949	28	2.95		1	9	0	0	17	1					
Precinct 24 - Early Vote Report	949	449	47.31		5	44	1	19	374	6					
Precinct 25 - 0025	866	231	26.67		2	36	0	10	182	1					
Precinct 25 - Absentee Report	866	37	4.27		0	7	0	3	27	0					
Precinct 25 - Early Vote Report	866	425	49.08		2	49	0	14	352	7					
Precinct 26 - 0026	627	280	44.66		1	35	1	8	228	6					
Precinct 26 - Absentee Report	627	36	5.74		0	6	1	0	28	1					
Precinct 26 - Early Vote Report	627	221	35.25		3	36	0	7	171	3					
Precinct 27 - 0027	392	101	25.77		2	3	0	0	88	5					
Precinct 27 - Absentee Report	392	27	6.89		0	9	0	0	17	0					
Precinct 27 - Early Vote Report	392	186	47.45		3	22	1	7	151	2					
Precinct 28 - Mail-in Reporting	95	87	91.58		1	12	0	0	72	2					
Precinct 29 - Mail-in Reporting	162	109	67.28		0	76	0	1	25	6					
Precinct 30 - Mail-in Reporting	55	50	90.91		1	0	1	1	44	3					
Precinct 31 - Mail-in Reporting	50	38	76.00		1	9	0	0	27	0					
Precinct 32 - 0032	878	198	22.55		5	15	2	8	165	3					
Precinct 32 - Absentee Report	878	25	2.85		0	5	0	0	20	0					
Precinct 32 - Early Vote Report	878	469	53.42		7	38	1	11	407	5					
Precinct 33 - Mail-in Reporting	128	106	82.81		2	14	0	2	84	3					
Precinct 34 - Mail-in Reporting	148	131	88.51		1	15	0	2	108	4					
Precinct 35 - Mail-in Reporting	111	106	95.50		1	5	1	2	90	7					
Precinct 36 - Mail-in Reporting	132	113	85.61		0	18	0	5	84	5					
Precinct 37 - Mail-in Reporting	105	88	83.81		2	7	1	2	75	1					
Precinct 38 - Mail-in Reporting	226	170	75.22		2	81	1	4	77	4					
Precinct 39 - Mail-in Reporting	135	110	81.48		0	12	0	5	88	4					
Precinct 40 - 0040	1315	327	24.87		0	32	2	13	272	8					
Precinct 40 - Absentee Report	1315	56	4.26		0	13	0	0	41	2					
Precinct 40 - Early Vote Report	1315	664	50.49		2	81	1	18	548	13					
Precinct 41 - 0041	1305	331	25.36		4	34	1	15	269	7					
Precinct 41 - Absentee Report	1305	59	4.52		0	8	0	6	42	3					
Precinct 41 - Early Vote Report	1305	667	51.11		3	92	1	34	520	17					
Precinct 88 - Absentee Report	1	1	100.00		0	0	0	0	1	0					
Precinct 99 - 099	0	0	0.00		0	0	0	0	0	0					
Precinct 99 - Early Vote Report	0	0	0.00		0	0	0	0	0	0					
Precinct Totals	22405	6186	27.61		69	1195	28	303	4385	198					
Absentee Reporting Totals	22406	935	4.17		7	203	2	39	650	30					
Early Vote Reporting Totals	22405	10346	46.18		100	1751	30	462	7733	260					
Mail-in Reporting Totals	1362	1121	82.31		11	252	4	24	783	40					
Grand Totals	22405	18588	82.96		187	3401	64	828	13551	528					

## ELK\_20161108\_E

100003	U.S. SENATOR														
	Registration	Ballots Cast	Turnout (%)		CORTEZ MASTO, CATHERINE	GUMINA, TONY	HECK, JOE	JONES, TOM	SAWYER, THOMAS "TOM"	WILLIAMS, JARROD M.	NONE OF THESE CANDIDATE				
Precinct 1 0001	672	130	19.35		30	4	63	4	8	2	15				
Precinct 1 - Absentee Reporti	672	14	2.08		5	1	7	0	1	0	0				
Precinct 1 - Early Vote Report	672	332	49.40		72	4	208	9	11	7	14				
Precinct 2 0002	580	145	25.00		55	2	71	4	2	1	8				
Precinct 2 - Absentee Reporti	580	21	3.62		7	0	13	1	0	0	0				
Precinct 2 - Early Vote Report	580	278	47.93		64	1	169	10	11	1	15				
Precinct 3 0003	633	122	19.27		17	1	86	5	3	0	8				
Precinct 3 - Absentee Reporti	633	45	7.11		11	1	27	1	0	1	4				
Precinct 3 - Early Vote Report	633	334	52.76		82	4	220	5	6	0	14				
Precinct 4 0004	620	108	17.42		28	0	61	1	6	2	8				
Precinct 4 - Absentee Reporti	620	30	4.84		8	0	20	0	1	0	0				
Precinct 4 - Early Vote Report	620	348	56.13		80	3	226	11	7	4	11				
Precinct 5 0005	613	101	16.48		13	1	79	1	2	1	4				
Precinct 5 - Absentee Reporti	613	45	7.34		4	0	38	1	0	1	1				
Precinct 5 - Early Vote Report	613	338	55.14		76	4	226	8	5	2	14				
Precinct 6 0006	675	145	21.48		24	5	99	2	2	1	11				
Precinct 6 - Absentee Reporti	675	15	2.22		2	0	10	2	0	0	1				
Precinct 6 - Early Vote Report	675	316	46.81		55	2	235	4	6	0	13				
Precinct 7 0007	544	113	20.77		18	0	85	1	6	0	3				
Precinct 7 - Absentee Reporti	544	22	4.04		6	1	11	1	0	0	0				
Precinct 7 - Early Vote Report	544	297	54.60		42	1	229	8	4	0	10				
Precinct 8 0008	812	152	18.72		41	3	98	0	3	1	6				
Precinct 8 - Absentee Reporti	812	38	4.68		9	0	28	1	0	0	0				
Precinct 8 - Early Vote Report	812	442	54.43		100	4	304	10	4	3	15				
Precinct 9 0009	537	122	22.72		20	2	84	4	2	0	9				
Precinct 9 - Absentee Reporti	537	26	4.84		9	1	12	0	1	1	0				
Precinct 9 - Early Vote Report	537	260	48.42		64	0	171	7	7	1	8				
Precinct 10 0010	1038	183	17.63		28	0	140	2	2	0	8				
Precinct 10 - Absentee Report	1038	69	6.65		13	0	43	1	3	0	5				
Precinct 10 - Early Vote Report	1038	548	52.79		104	9	390	7	6	3	24				
Precinct 11 0011	688	146	21.22		33	2	87	4	10	1	6				
Precinct 11 - Absentee Report	688	13	1.89		7	0	5	0	0	0	1				
Precinct 11 - Early Vote Report	688	302	43.90		90	3	181	6	6	1	10				
Precinct 12 0012	1212	263	21.70		43	2	185	9	6	0	17				
Precinct 12 - Absentee Report	1212	48	3.96		6	1	35	0	2	1	2				
Precinct 12 - Early Vote Report	1212	621	51.24		94	2	462	12	13	8	28				
Precinct 13 0013	563	113	20.07		19	2	82	3	2	0	3				
Precinct 13 - Absentee Report	563	18	3.20		4	0	14	0	0	0	0				
Precinct 13 - Early Vote Report	563	319	56.66		44	5	239	8	6	1	14				
Precinct 14 0014	1270	283	22.28		49	3	199	7	4	0	18				
Precinct 14 - Absentee Report	1270	41	3.23		10	0	30	0	1	0	0				
Precinct 14 - Early Vote Report	1270	705	55.51		117	1	549	6	7	3	15				
Precinct 15 0015	525	304	57.90		50	6	206	14	7	3	16				
Precinct 15 - Absentee Report	525	9	1.71		2	0	5	0	0	0	2				
Precinct 15 - Early Vote Report	525	103	19.62		8	0	79	6	3	0	4				
Precinct 16 0016	458	242	52.84		16	2	185	11	14	3	11				
Precinct 16 - Absentee Report	458	17	3.71		4	0	12	1	0	0	0				
Precinct 16 - Early Vote Report	458	106	23.14		9	0	80	5	0	1	9				
Precinct 17 - Mail-In Reporting	15	13	86.67		3	0	10	0	0	0	0				
Precinct 18 0018	313	200	63.90		35	0	144	3	7	1	4				
Precinct 18 - Absentee Report	313	20	6.39		2	0	16	0	1	0	1				
Precinct 18 - Early Vote Report	313	31	9.90		0	0	25	1	2	0	2				
Precinct 19 0019	289	174	60.21		37	1	120	2	8	0	6				
Precinct 19 - Absentee Report	289	23	7.96		2	0	20	0	0	0	1				
Precinct 19 - Early Vote Report	289	28	9.69		4	0	21	1	1	0	1				
Precinct 20 0020	740	499	67.43		210	4	206	12	17	4	36				
Precinct 20 - Absentee Report	740	26	3.51		4	1	17	2	1	1	0				
Precinct 20 - Early Vote Report	740	16	2.16		5	0	9	1	0	0	1				
Precinct 21 0021	257	147	57.20		62	2	54	10	3	2	9				
Precinct 21 - Absentee Report	257	5	1.95		1	0	1	1	0	0	1				

ELKO COUNTY Statement of Vote  
ELK\_20161108\_E

100003	U.S. SENATOR														
	Registration	Ballots Cast	Turnout (%)		CORTEZ MASTO, CATHERINE	GUMINA, TONY	HECK, JOE	JONES, TOM	SAWYER, THOMAS "TOM"	WILLIAMS, JARROD M.	NONE OF THESE CANDIDATE				
Precinct 21 - Early Vote Report	257	1	0.39		0	0	1	0	0	0	0				
Precinct 22 0022	1484	374	25.20		46	1	292	8	6	0	18				
Precinct 22 - Absentee Report	1484	77	5.19		12	0	60	2	2	0	0				
Precinct 22 - Early Vote Report	1484	756	50.94		85	3	612	15	12	5	18				
Precinct 23 0023	1550	386	24.90		48	6	302	4	5	2	17				
Precinct 23 - Absentee Report	1550	44	2.84		9	1	30	1	1	0	2				
Precinct 23 - Early Vote Report	1550	784	50.58		104	2	621	12	10	0	26				
Precinct 24 0024	949	266	28.03		29	2	210	4	5	1	12				
Precinct 24 - Absentee Report	949	28	2.95		6	0	16	3	1	0	0				
Precinct 24 - Early Vote Report	949	449	47.31		39	5	365	10	10	4	11				
Precinct 25 0025	866	231	26.67		37	2	163	5	7	1	12				
Precinct 25 - Absentee Report	866	37	4.27		7	0	29	1	0	0	0				
Precinct 25 - Early Vote Report	866	425	49.08		57	4	334	7	4	3	14				
Precinct 26 0026	627	280	44.66		37	1	220	4	5	1	6				
Precinct 26 - Absentee Report	627	36	5.74		9	0	26	0	1	0	0				
Precinct 26 - Early Vote Report	627	221	35.25		38	0	170	4	2	1	5				
Precinct 27 0027	392	101	25.77		10	0	82	2	2	0	2				
Precinct 27 - Absentee Report	392	27	6.89		6	0	21	0	0	0	0				
Precinct 27 - Early Vote Report	392	186	47.45		24	2	148	4	1	0	4				
Precinct 28 - Mail-In Reporting	95	87	91.58		9	0	74	1	1	1	0				
Precinct 29 - Mail-In Reporting	162	109	67.28		69	0	23	4	2	1	5				
Precinct 30 - Mail-In Reporting	55	50	90.91		1	0	46	0	2	0	0				
Precinct 31 - Mail-In Reporting	50	38	76.00		9	0	28	0	0	0	1				
Precinct 32 0032	878	198	22.55		17	3	159	1	6	1	7				
Precinct 32 - Absentee Report	878	25	2.85		3	0	20	1	0	0	0				
Precinct 32 - Early Vote Report	878	469	53.42		35	4	384	14	6	4	17				
Precinct 33 - Mail-In Reporting	128	106	82.81		13	0	86	2	1	0	2				
Precinct 34 - Mail-In Reporting	148	131	88.51		14	0	111	0	1	0	3				
Precinct 35 - Mail-In Reporting	111	106	95.50		5	0	96	1	1	0	2				
Precinct 36 - Mail-In Reporting	132	113	85.61		20	0	88	2	1	0	1				
Precinct 37 - Mail-In Reporting	105	88	83.81		9	2	59	6	5	0	4				
Precinct 38 - Mail-In Reporting	226	170	75.22		76	0	78	4	3	1	6				
Precinct 39 - Mail-In Reporting	135	110	81.48		13	0	79	4	4	1	7				
Precinct 40 0040	1315	327	24.87		32	0	264	2	8	1	14				
Precinct 40 - Absentee Report	1315	56	4.26		12	0	35	3	1	0	3				
Precinct 40 - Early Vote Report	1315	664	50.49		77	2	554	8	3	1	13				
Precinct 41 0041	1305	331	25.36		27	1	275	6	2	0	18				
Precinct 41 - Absentee Report	1305	59	4.52		7	0	44	0	1	3	4				
Precinct 41 - Early Vote Report	1305	667	51.11		91	3	526	13	8	0	22				
Precinct 99 099	0	0	0.00		0	0	0	0	0	0	0				
Precinct 99 - Early Vote Report	0	0	0.00		0	0	0	0	0	0	0				
Precinct Totals	22405	6186	27.61		1111	58	4301	135	160	29	312				
Absentee Reporting Totals	22405	934	4.17		187	7	645	23	18	8	28				
Early Vote Reporting Totals	22405	10346	46.18		1660	68	7738	212	161	53	352				
Mail-In Reporting Totals	1362	1121	82.31		241	2	778	24	21	4	31				
Grand Totals	22405	18587	82.96		3199	135	13462	394	360	94	723				



ELKO COUNTY Statement of Vote  
ELK\_20161108\_E

100004	REP IN CONGRESS, DIST. 2														
	Registration	Ballots Cast	Turnout (%)		AMODEI, MARK E.	EVANS, H.D. "CHIP"	EVERHART, JOHN H.	KNIGHT, DREW							
Precinct 1 0001	672	130	19.35		68	31	9	10							
Precinct 1 - Absentee Report	672	14	2.08		9	5	0	0							
Precinct 1 - Early Vote Report	672	332	49.40		205	77	16	19							
Precinct 2 0002	580	145	25.00		70	54	9	7							
Precinct 2 - Absentee Report	580	21	3.62		12	8	1	0							
Precinct 2 - Early Vote Report	580	278	47.93		178	67	14	5							
Precinct 3 0003	633	122	19.27		82	20	5	6							
Precinct 3 - Absentee Report	633	45	7.11		31	11	1	0							
Precinct 3 - Early Vote Report	633	334	52.76		227	89	7	5							
Precinct 4 0004	620	108	17.42		65	32	4	2							
Precinct 4 - Absentee Report	620	30	4.84		19	8	2	0							
Precinct 4 - Early Vote Report	620	348	56.13		239	73	11	10							
Precinct 5 0005	613	101	16.48		76	10	4	3							
Precinct 5 - Absentee Report	613	45	7.34		37	6	1	0							
Precinct 5 - Early Vote Report	613	338	55.14		240	70	15	3							
Precinct 6 0006	675	145	21.48		105	25	7	4							
Precinct 6 - Absentee Report	675	15	2.22		11	3	1	0							
Precinct 6 - Early Vote Report	675	316	46.81		230	59	15	8							
Precinct 7 0007	544	113	20.77		84	19	3	5							
Precinct 7 - Absentee Report	544	22	4.04		9	9	0	1							
Precinct 7 - Early Vote Report	544	297	54.60		232	41	19	0							
Precinct 8 0008	812	152	18.72		105	31	8	1							
Precinct 8 - Absentee Report	812	38	4.68		27	9	1	1							
Precinct 8 - Early Vote Report	812	442	54.43		311	96	19	9							
Precinct 9 0009	537	122	22.72		88	17	8	1							
Precinct 9 - Absentee Report	537	26	4.84		17	5	1	1							
Precinct 9 - Early Vote Report	537	260	48.42		168	68	10	6							
Precinct 10 0010	1038	183	17.63		143	24	1	7							
Precinct 10 - Absentee Report	1038	69	6.65		47	15	2	0							
Precinct 10 - Early Vote Report	1038	548	52.79		404	93	28	9							
Precinct 11 0011	688	146	21.22		79	45	10	5							
Precinct 11 - Absentee Report	688	13	1.89		4	7	0	0							
Precinct 11 - Early Vote Report	688	302	43.90		191	84	15	5							
Precinct 12 0012	1212	263	21.70		172	48	16	13							
Precinct 12 - Absentee Report	1212	48	3.96		34	7	3	2							
Precinct 12 - Early Vote Report	1212	621	51.24		466	92	35	7							
Precinct 13 0013	563	113	20.07		87	16	5	1							
Precinct 13 - Absentee Report	563	18	3.20		14	4	0	0							
Precinct 13 - Early Vote Report	563	319	56.66		244	44	11	8							
Precinct 14 0014	1270	283	22.28		201	45	15	7							
Precinct 14 - Absentee Report	1270	41	3.23		31	8	1	0							
Precinct 14 - Early Vote Report	1270	705	55.51		551	114	21	6							
Precinct 15 0015	525	304	57.90		201	54	24	16							
Precinct 15 - Absentee Report	525	9	1.71		7	2	0	0							
Precinct 15 - Early Vote Report	525	103	19.62		80	10	7	3							
Precinct 16 0016	458	242	52.84		195	18	13	9							
Precinct 16 - Absentee Report	458	17	3.71		13	4	0	0							
Precinct 16 - Early Vote Report	458	106	23.14		82	10	6	2							
Precinct 17 - Mail-In Reporting	15	13	86.67		10	3	0	0							
Precinct 18 0018	313	200	63.90		141	36	11	5							
Precinct 18 - Absentee Report	313	20	6.39		17	2	0	0							
Precinct 18 - Early Vote Report	313	31	9.90		22	2	2	1							
Precinct 19 0019	289	174	60.21		115	33	12	5							
Precinct 19 - Absentee Report	289	23	7.96		20	3	0	0							
Precinct 19 - Early Vote Report	289	28	9.69		22	5	1	0							
Precinct 20 0020	740	499	67.43		209	219	26	20							
Precinct 20 - Absentee Report	740	26	3.51		19	4	1	1							
Precinct 20 - Early Vote Report	740	16	2.16		9	6	0	0							
Precinct 21 0021	257	147	57.20		53	60	19	9							
Precinct 21 - Absentee Report	257	5	1.95		2	0	2	1							

ELKO COUNTY Statement of Vote  
ELK\_20161108\_E

100004	REP IN CONGRESS, DIST. 2														
	Registration	Ballots Cast	Turnout (%)		AMODEI, MARK E.	EVANS, H.D. "CHIP"	EVERHART, JOHN H.	KNIGHT, DREW							
Precinct 21 - Early Vote Report	257	1	0.39		1	0	0	0							
Precinct 22 0022	1484	374	25.20		293	40	18	7							
Precinct 22 - Absentee Report	1484	77	5.19		61	13	0	1							
Precinct 22 - Early Vote Report	1484	756	50.94		627	75	25	12							
Precinct 23 0023	1550	386	24.90		301	52	14	8							
Precinct 23 - Absentee Report	1550	44	2.84		31	8	2	1							
Precinct 23 - Early Vote Report	1550	784	50.58		624	103	20	9							
Precinct 24 0024	949	266	28.03		198	32	12	10							
Precinct 24 - Absentee Report	949	28	2.95		16	6	1	2							
Precinct 24 - Early Vote Report	949	449	47.31		360	46	24	5							
Precinct 25 0025	866	231	26.67		171	40	5	6							
Precinct 25 - Absentee Report	866	37	4.27		28	8	1	0							
Precinct 25 - Early Vote Report	866	425	49.08		338	52	19	6							
Precinct 26 0026	627	280	44.66		229	32	8	5							
Precinct 26 - Absentee Report	627	36	5.74		27	6	2	1							
Precinct 26 - Early Vote Report	627	221	35.25		171	33	7	3							
Precinct 27 0027	392	101	25.77		84	7	2	3							
Precinct 27 - Absentee Report	392	27	6.89		20	7	0	0							
Precinct 27 - Early Vote Report	392	186	47.45		156	17	4	1							
Precinct 28 - Mail-In Reporting	95	87	91.58		75	7	2	1							
Precinct 29 - Mail-In Reporting	162	109	67.28		24	69	6	6							
Precinct 30 - Mail-In Reporting	55	50	90.91		42	1	1	2							
Precinct 31 - Mail-In Reporting	50	38	76.00		28	9	0	0							
Precinct 32 0032	878	198	22.55		160	16	12	3							
Precinct 32 - Absentee Report	878	25	2.85		19	3	0	2							
Precinct 32 - Early Vote Report	878	469	53.42		374	36	26	13							
Precinct 33 - Mail-In Reporting	128	106	82.81		90	9	2	1							
Precinct 34 - Mail-In Reporting	148	131	88.51		111	12	0	4							
Precinct 35 - Mail-In Reporting	111	106	95.50		88	6	6	2							
Precinct 36 - Mail-In Reporting	132	113	85.61		93	15	0	3							
Precinct 37 - Mail-In Reporting	105	88	83.81		62	9	7	5							
Precinct 38 - Mail-In Reporting	226	170	75.22		71	81	8	7							
Precinct 39 - Mail-In Reporting	135	110	81.48		81	16	6	5							
Precinct 40 0040	1315	327	24.87		264	30	11	11							
Precinct 40 - Absentee Report	1315	56	4.26		37	13	2	0							
Precinct 40 - Early Vote Report	1315	664	50.49		563	72	17	3							
Precinct 41 0041	1305	331	25.36		261	35	17	3							
Precinct 41 - Absentee Report	1305	59	4.52		44	10	1	2							
Precinct 41 - Early Vote Report	1305	667	51.11		547	82	16	5							
Precinct 99 099	0	0	0.00		0	0	0	0							
Precinct 99 - Early Vote Report	0	0	0.00		0	0	0	0							
Precinct Totals	22405	6186	27.61		4300	1121	308	192							
Absentee Reporting Totals	22405	934	4.17		663	194	26	16							
Early Vote Reporting Totals	22405	10346	46.18		7862	1616	410	163							
Mail-In Reporting Totals	1362	1121	82.31		775	237	38	36							
Grand Totals	22405	18587	82.96		13600	3168	782	407							

100005	STATE SENATE 19 SENATORIAL DIST.															
	Registration	Ballots Cast	Turnout (%)		GOICOECHEA, PETE	HANSEN, JANINE										
Precinct 1 0001	672	130	19.35		92	26										
Precinct 1 - Absentee Report	672	14	2.08		10	4										
Precinct 1 - Early Vote Report	672	332	49.40		257	60										
Precinct 2 0002	580	145	25.00		108	32										
Precinct 2 - Absentee Report	580	21	3.62		15	6										
Precinct 2 - Early Vote Report	580	278	47.93		204	54										
Precinct 3 0003	633	122	19.27		106	11										
Precinct 3 - Absentee Report	633	45	7.11		37	3										
Precinct 3 - Early Vote Report	633	334	52.76		259	58										
Precinct 4 0004	620	108	17.42		81	22										
Precinct 4 - Absentee Report	620	30	4.84		25	4										
Precinct 4 - Early Vote Report	620	348	56.13		270	61										
Precinct 5 0005	613	101	16.48		82	11										
Precinct 5 - Absentee Report	613	45	7.34		37	4										
Precinct 5 - Early Vote Report	613	338	55.14		267	59										
Precinct 6 0006	675	145	21.48		112	26										
Precinct 6 - Absentee Report	675	15	2.22		12	3										
Precinct 6 - Early Vote Report	675	316	46.81		249	61										
Precinct 7 0007	544	113	20.77		99	8										
Precinct 7 - Absentee Report	544	22	4.04		13	5										
Precinct 7 - Early Vote Report	544	297	54.60		227	63										
Precinct 8 0008	812	152	18.72		116	30										
Precinct 8 - Absentee Report	812	38	4.68		34	4										
Precinct 8 - Early Vote Report	812	442	54.43		354	73										
Precinct 9 0009	537	122	22.72		92	21										
Precinct 9 - Absentee Report	537	26	4.84		20	3										
Precinct 9 - Early Vote Report	537	260	48.42		191	56										
Precinct 10 0010	1038	183	17.63		158	15										
Precinct 10 - Absentee Report	1038	69	6.65		57	6										
Precinct 10 - Early Vote Report	1038	548	52.79		445	79										
Precinct 11 0011	688	146	21.22		104	36										
Precinct 11 - Absentee Report	688	13	1.89		8	4										
Precinct 11 - Early Vote Report	688	302	43.90		225	59										
Precinct 12 0012	1212	263	21.70		203	50										
Precinct 12 - Absentee Report	1212	48	3.96		39	7										
Precinct 12 - Early Vote Report	1212	621	51.24		488	119										
Precinct 13 0013	563	113	20.07		88	19										
Precinct 13 - Absentee Report	563	18	3.20		16	2										
Precinct 13 - Early Vote Report	563	319	56.66		266	44										
Precinct 14 0014	1270	283	22.28		229	37										
Precinct 14 - Absentee Report	1270	41	3.23		31	8										
Precinct 14 - Early Vote Report	1270	705	55.51		565	121										
Precinct 15 0015	525	304	57.90		229	66										
Precinct 15 - Absentee Report	525	9	1.71		8	1										
Precinct 15 - Early Vote Report	525	103	19.62		79	22										
Precinct 16 0016	458	242	52.84		203	32										
Precinct 16 - Absentee Report	458	17	3.71		13	1										
Precinct 16 - Early Vote Report	458	106	23.14		84	16										
Precinct 17 - Mail-In Reporting	15	13	86.67		12	1										
Precinct 18 0018	313	200	63.90		159	29										
Precinct 18 - Absentee Report	313	20	6.39		11	1										
Precinct 18 - Early Vote Report	313	31	9.90		26	2										
Precinct 19 0019	289	174	60.21		127	41										
Precinct 19 - Absentee Report	289	23	7.96		17	5										
Precinct 19 - Early Vote Report	289	28	9.69		23	5										
Precinct 20 0020	740	499	67.43		256	191										
Precinct 20 - Absentee Report	740	26	3.51		16	7										
Precinct 20 - Early Vote Report	740	16	2.16		11	4										
Precinct 21 0021	257	147	57.20		68	66										
Precinct 21 - Absentee Report	257	5	1.95		3	2										

**ELK\_20161108\_E**

100005	STATE SENATE 19 SENATORIAL DIST.														
	Registration	Ballots Cast	Turnout (%)		GOICOECHEA, PETE	HANSEN, JANINE									
Precinct 21 - Early Vote Report	257	1	0.39		1	0									
Precinct 22 - 0022	1484	374	25.20		316	46									
Precinct 22 - Absentee Report	1484	77	5.19		61	11									
Precinct 22 - Early Vote Report	1484	756	50.94		630	106									
Precinct 23 - 0023	1550	386	24.90		319	60									
Precinct 23 - Absentee Report	1550	44	2.84		32	8									
Precinct 23 - Early Vote Report	1550	784	50.58		651	104									
Precinct 24 - 0024	949	266	28.03		220	34									
Precinct 24 - Absentee Report	949	28	2.95		20	6									
Precinct 24 - Early Vote Report	949	449	47.31		379	61									
Precinct 25 - 0025	866	231	26.67		174	39									
Precinct 25 - Absentee Report	866	37	4.27		29	8									
Precinct 25 - Early Vote Report	866	425	49.08		354	55									
Precinct 26 - 0026	627	280	44.66		236	35									
Precinct 26 - Absentee Report	627	36	5.74		33	3									
Precinct 26 - Early Vote Report	627	221	35.25		167	42									
Precinct 27 - 0027	392	101	25.77		84	13									
Precinct 27 - Absentee Report	392	27	6.89		20	5									
Precinct 27 - Early Vote Report	392	186	47.45		160	21									
Precinct 28 - Mail-in Reporting	95	87	91.58		73	7									
Precinct 29 - Mail-in Reporting	162	109	67.28		56	41									
Precinct 30 - Mail-in Reporting	55	50	90.91		48	2									
Precinct 31 - Mail-in Reporting	50	38	76.00		31	4									
Precinct 32 - 0032	878	198	22.55		142	48									
Precinct 32 - Absentee Report	878	25	2.85		16	8									
Precinct 32 - Early Vote Report	878	469	53.42		350	104									
Precinct 33 - Mail-in Reporting	128	106	82.81		90	13									
Precinct 34 - Mail-in Reporting	148	131	88.51		102	23									
Precinct 35 - Mail-in Reporting	111	106	95.50		78	25									
Precinct 36 - Mail-in Reporting	132	113	85.61		98	13									
Precinct 37 - Mail-in Reporting	105	88	83.81		66	16									
Precinct 38 - Mail-in Reporting	226	170	75.22		92	61									
Precinct 39 - Mail-in Reporting	135	110	81.48		74	28									
Precinct 40 - 0040	1315	327	24.87		266	43									
Precinct 40 - Absentee Report	1315	56	4.26		40	13									
Precinct 40 - Early Vote Report	1315	664	50.49		584	67									
Precinct 41 - 0041	1305	331	25.36		279	39									
Precinct 41 - Absentee Report	1305	59	4.52		42	15									
Precinct 41 - Early Vote Report	1305	667	51.11		567	81									
Precinct Totals	22405	6186	27.61		4748	1126									
Absentee Reporting Totals	22405	934	4.17		715	157									
Early Vote Reporting Totals	22405	10346	46.18		8333	1657									
Mail-in Reporting Totals	1362	1121	82.31		820	234									
Grand Totals	22405	18587	82.96		14616	3174									



100006	STATE ASSEMBLY DIST. 33															
	Registration	Ballots Cast	Turnout (%)		ELLISON, JOHN											
Precinct 21 - Early Vote Report	257	1	0.39		0											
Precinct 22 - 0022	1484	374	25.20		338											
Precinct 22 - Absentee Report	1484	77	5.19		67											
Precinct 22 - Early Vote Report	1484	756	50.94		677											
Precinct 23 - 0023	1550	386	24.90		357											
Precinct 23 - Absentee Report	1550	44	2.84		35											
Precinct 23 - Early Vote Report	1550	784	50.58		707											
Precinct 24 - 0024	949	266	28.03		244											
Precinct 24 - Absentee Report	949	28	2.95		22											
Precinct 24 - Early Vote Report	949	449	47.31		424											
Precinct 25 - 0025	866	231	26.67		198											
Precinct 25 - Absentee Report	866	37	4.27		35											
Precinct 25 - Early Vote Report	866	425	49.08		370											
Precinct 26 - 0026	627	280	44.66		243											
Precinct 26 - Absentee Report	627	36	5.74		29											
Precinct 26 - Early Vote Report	627	221	35.25		190											
Precinct 27 - 0027	392	101	25.77		92											
Precinct 27 - Absentee Report	392	27	6.89		21											
Precinct 27 - Early Vote Report	392	186	47.45		170											
Precinct 28 - Mail-in Reporting	95	87	91.58		74											
Precinct 29 - Mail-in Reporting	162	109	67.28		65											
Precinct 30 - Mail-in Reporting	55	50	90.91		41											
Precinct 31 - Mail-in Reporting	50	38	76.00		28											
Precinct 32 - 0032	878	198	22.55		179											
Precinct 32 - Absentee Report	878	25	2.85		22											
Precinct 32 - Early Vote Report	878	469	53.42		431											
Precinct 33 - Mail-in Reporting	128	106	82.81		88											
Precinct 34 - Mail-in Reporting	148	131	88.51		112											
Precinct 35 - Mail-in Reporting	111	106	95.50		84											
Precinct 36 - Mail-in Reporting	132	113	85.61		96											
Precinct 37 - Mail-in Reporting	105	88	83.81		71											
Precinct 38 - Mail-in Reporting	226	170	75.22		127											
Precinct 39 - Mail-in Reporting	135	110	81.48		90											
Precinct 40 - 0040	1315	327	24.87		288											
Precinct 40 - Absentee Report	1315	56	4.26		44											
Precinct 40 - Early Vote Report	1315	664	50.49		621											
Precinct 41 - 0041	1305	331	25.36		295											
Precinct 41 - Absentee Report	1305	59	4.52		48											
Precinct 41 - Early Vote Report	1305	667	51.11		599											
Precinct Totals	22405	6186	27.61		5408											
Absentee Reporting Totals	22405	934	4.17		756											
Early Vote Reporting Totals	22405	10346	46.18		9168											
Mail-in Reporting Totals	1362	1121	82.31		889											
Grand Totals	22405	18587	82.96		16221											

100007	ELKO COUNTY												
	Registration	Ballots Cast	Turnout (%)	COUNTY COMM DIST. 1 (CWM) DAHL, DEMAR	COUNTY COMM DIST. 3 (CWM) KARR, JON	COUNTY COMM DIST. 5 (CWM) STENINGER, REX							
Precinct 1 0001	672	130	19.35	102	103	100							
Precinct 1 - Absentee Report	672	14	2.08	10	11	10							
Precinct 1 - Early Vote Report	672	332	49.40	281	284	280							
Precinct 2 0002	580	145	25.00	119	119	115							
Precinct 2 - Absentee Report	580	21	3.62	20	21	21							
Precinct 2 - Early Vote Report	580	278	47.93	234	236	239							
Precinct 3 0003	633	122	19.27	99	96	94							
Precinct 3 - Absentee Report	633	45	7.11	34	33	35							
Precinct 3 - Early Vote Report	633	334	52.76	270	264	277							
Precinct 4 0004	620	108	17.42	88	84	86							
Precinct 4 - Absentee Report	620	30	4.84	21	20	22							
Precinct 4 - Early Vote Report	620	348	56.13	280	283	285							
Precinct 5 0005	613	101	16.48	91	86	93							
Precinct 5 - Absentee Report	613	45	7.34	34	36	36							
Precinct 5 - Early Vote Report	613	338	55.14	278	279	288							
Precinct 6 0006	675	145	21.48	125	132	128							
Precinct 6 - Absentee Report	675	15	2.22	14	13	13							
Precinct 6 - Early Vote Report	675	316	46.81	284	283	286							
Precinct 7 0007	544	113	20.77	98	98	98							
Precinct 7 - Absentee Report	544	22	4.04	16	16	16							
Precinct 7 - Early Vote Report	544	297	54.60	263	252	265							
Precinct 8 0008	812	152	18.72	135	134	130							
Precinct 8 - Absentee Report	812	38	4.68	33	33	34							
Precinct 8 - Early Vote Report	812	442	54.43	363	368	361							
Precinct 9 0009	537	122	22.72	99	99	101							
Precinct 9 - Absentee Report	537	26	4.84	19	19	19							
Precinct 9 - Early Vote Report	537	260	48.42	214	220	220							
Precinct 10 0010	1038	183	17.63	163	160	161							
Precinct 10 - Absentee Report	1038	69	6.65	52	49	56							
Precinct 10 - Early Vote Report	1038	548	52.79	466	454	473							
Precinct 11 0011	688	146	21.22	126	124	124							
Precinct 11 - Absentee Report	688	13	1.89	8	8	9							
Precinct 11 - Early Vote Report	688	302	43.90	252	254	250							
Precinct 12 0012	1212	263	21.70	228	229	234							
Precinct 12 - Absentee Report	1212	48	3.96	33	32	34							
Precinct 12 - Early Vote Report	1212	621	51.24	553	540	541							
Precinct 13 0013	563	113	20.07	96	94	97							
Precinct 13 - Absentee Report	563	18	3.20	15	14	15							
Precinct 13 - Early Vote Report	563	319	56.66	285	282	282							
Precinct 14 0014	1270	283	22.28	249	241	237							
Precinct 14 - Absentee Report	1270	41	3.23	34	31	31							
Precinct 14 - Early Vote Report	1270	705	55.51	634	620	610							
Precinct 15 0015	525	304	57.90	270	275	268							
Precinct 15 - Absentee Report	525	9	1.71	8	7	7							
Precinct 15 - Early Vote Report	525	103	19.62	88	90	87							
Precinct 16 0016	458	242	52.84	228	227	229							
Precinct 16 - Absentee Report	458	17	3.71	12	13	13							
Precinct 16 - Early Vote Report	458	106	23.14	90	92	88							
Precinct 17 - Mail-in Reporting	15	13	86.67	12	11	10							
Precinct 18 0018	313	200	63.90	171	175	173							
Precinct 18 - Absentee Report	313	20	6.39	10	11	11							
Precinct 18 - Early Vote Report	313	31	9.90	25	27	25							
Precinct 19 0019	289	174	60.21	150	133	141							
Precinct 19 - Absentee Report	289	23	7.96	22	17	18							
Precinct 19 - Early Vote Report	289	28	9.69	26	24	24							
Precinct 20 0020	740	499	67.43	377	376	365							
Precinct 20 - Absentee Report	740	26	3.51	21	20	18							
Precinct 20 - Early Vote Report	740	16	2.16	12	12	13							
Precinct 21 0021	257	147	57.20	114	111	117							
Precinct 21 - Absentee Report	257	5	1.95	5	5	5							

ELKO COUNTY Statement of Vote  
ELK\_20161108\_E

100007	ELKO COUNTY												
	Registration	Ballots Cast	Turnout (%)	COUNTY COMM DIST. 1 (CW) DAHL, DEMAR	COUNTY COMM DIST. 3 (CW) KARR, JON	COUNTY COMM DIST. 5 (CW) STENINGER, REX							
Precinct 21 - Early Vote Report	257	1	0.39	0	0	1							
Precinct 22 0022	1484	374	25.20	328	326	322							
Precinct 22 - Absentee Report	1484	77	5.19	69	65	67							
Precinct 22 - Early Vote Report	1484	756	50.94	676	673	664							
Precinct 23 0023	1550	386	24.90	344	348	345							
Precinct 23 - Absentee Report	1550	44	2.84	35	33	36							
Precinct 23 - Early Vote Report	1550	784	50.58	695	683	687							
Precinct 24 0024	949	266	28.03	239	231	235							
Precinct 24 - Absentee Report	949	28	2.95	23	20	21							
Precinct 24 - Early Vote Report	949	449	47.31	409	400	397							
Precinct 25 0025	866	231	26.67	195	193	190							
Precinct 25 - Absentee Report	866	37	4.27	35	32	34							
Precinct 25 - Early Vote Report	866	425	49.08	375	366	378							
Precinct 26 0026	627	280	44.66	246	234	251							
Precinct 26 - Absentee Report	627	36	5.74	31	29	28							
Precinct 26 - Early Vote Report	627	221	35.25	185	183	192							
Precinct 27 0027	392	101	25.77	89	91	91							
Precinct 27 - Absentee Report	392	27	6.89	19	20	20							
Precinct 27 - Early Vote Report	392	186	47.45	167	161	167							
Precinct 28 - Mail-In Reporting	95	87	91.58	71	70	75							
Precinct 29 - Mail-In Reporting	162	109	67.28	69	62	64							
Precinct 30 - Mail-In Reporting	55	50	90.91	43	40	41							
Precinct 31 - Mail-In Reporting	50	38	76.00	30	28	32							
Precinct 32 0032	878	198	22.55	175	174	171							
Precinct 32 - Absentee Report	878	25	2.85	21	22	21							
Precinct 32 - Early Vote Report	878	469	53.42	421	412	423							
Precinct 33 - Mail-In Reporting	128	106	82.81	87	84	83							
Precinct 34 - Mail-In Reporting	148	131	88.51	106	94	104							
Precinct 35 - Mail-In Reporting	111	106	95.50	82	63	83							
Precinct 36 - Mail-In Reporting	132	113	85.61	100	97	98							
Precinct 37 - Mail-In Reporting	105	88	83.81	73	70	70							
Precinct 38 - Mail-In Reporting	226	170	75.22	126	127	122							
Precinct 39 - Mail-In Reporting	135	110	81.48	86	87	87							
Precinct 40 0040	1315	327	24.87	284	285	278							
Precinct 40 - Absentee Report	1315	56	4.26	40	37	40							
Precinct 40 - Early Vote Report	1315	664	50.49	605	603	603							
Precinct 41 0041	1305	331	25.36	291	287	281							
Precinct 41 - Absentee Report	1305	59	4.52	51	49	49							
Precinct 41 - Early Vote Report	1305	667	51.11	589	592	579							
Precinct Totals	22405	6186	27.61	5319	5265	5255							
Absentee Reporting Totals	22405	934	4.17	745	716	739							
Early Vote Reporting Totals	22405	10346	46.18	9020	8937	8985							
Mail-In Reporting Totals	1362	1121	82.31	885	833	869							
Grand Totals	22405	18587	82.96	15969	15751	15848							



ELKO COUNTY Statement of Vote  
ELK\_20161108\_E

100010	NEVADA											
	Registration	Ballots Cast	Turnout (%)	SUPREME COURT JUSTICE, SEAT A HARDESTY, JIM	NONE OF THESE CANDIDATE	SUPREME COURT JUSTICE, SEAT E PARRAGUIRRE, RON D.	NONE OF THESE CANDIDATE	COURT OF APPEALS DEPT. 1 TAO, JERRY	NONE OF THESE CANDIDATE	COURT OF APPEALS DEPT. 2 GIBBONS, MICHAEL	NONE OF THESE CANDIDATE	
Precinct 1 0001	672	130	19.35	72	40	69	44	69	40	77	36	
Precinct 1 - Absentee Report	672	14	2.08	10	3	9	4	10	4	9	4	
Precinct 1 - Early Vote Report	672	332	49.40	224	71	219	76	213	75	231	65	
Precinct 2 0002	580	145	25.00	95	35	97	33	102	27	101	30	
Precinct 2 - Absentee Report	580	21	3.62	14	6	15	5	16	4	17	3	
Precinct 2 - Early Vote Report	580	278	47.93	177	66	175	71	170	72	185	63	
Precinct 3 0003	633	122	19.27	85	24	86	23	75	29	85	25	
Precinct 3 - Absentee Report	633	45	7.11	24	10	24	9	22	10	22	10	
Precinct 3 - Early Vote Report	633	334	52.76	233	52	235	52	227	56	231	53	
Precinct 4 0004	620	108	17.42	69	23	65	28	69	26	70	24	
Precinct 4 - Absentee Report	620	30	4.84	18	1	19	1	17	1	17	1	
Precinct 4 - Early Vote Report	620	348	56.13	230	80	230	73	230	75	231	75	
Precinct 5 0005	613	101	16.48	74	16	74	19	69	21	70	21	
Precinct 5 - Absentee Report	613	45	7.34	28	7	24	10	24	10	26	9	
Precinct 5 - Early Vote Report	613	338	55.14	244	60	246	59	233	65	245	55	
Precinct 6 0006	675	145	21.48	101	28	101	27	99	30	104	26	
Precinct 6 - Absentee Report	675	15	2.22	9	2	9	2	9	2	9	2	
Precinct 6 - Early Vote Report	675	316	46.81	243	49	241	51	234	58	245	47	
Precinct 7 0007	544	113	20.77	82	19	80	22	81	20	82	20	
Precinct 7 - Absentee Report	544	22	4.04	19	0	19	0	19	0	18	1	
Precinct 7 - Early Vote Report	544	297	54.60	212	57	211	64	202	65	216	57	
Precinct 8 0008	812	152	18.72	111	29	106	32	106	32	111	29	
Precinct 8 - Absentee Report	812	38	4.68	27	5	27	6	28	5	28	6	
Precinct 8 - Early Vote Report	812	442	54.43	305	83	294	91	285	94	298	85	
Precinct 9 0009	537	122	22.72	72	33	73	34	69	35	72	33	
Precinct 9 - Absentee Report	537	26	4.84	16	3	15	3	16	4	16	5	
Precinct 9 - Early Vote Report	537	260	48.42	182	45	184	44	181	46	185	43	
Precinct 10 0010	1038	183	17.63	120	43	121	47	110	54	119	47	
Precinct 10 - Absentee Report	1038	69	6.65	45	10	46	8	46	9	48	7	
Precinct 10 - Early Vote Report	1038	548	52.79	384	104	373	113	365	112	373	111	
Precinct 11 0011	688	146	21.22	104	31	100	38	97	37	99	39	
Precinct 11 - Absentee Report	688	13	1.89	12	0	9	1	9	1	10	0	
Precinct 11 - Early Vote Report	688	302	43.90	215	58	213	62	203	68	213	63	
Precinct 12 0012	1212	263	21.70	181	59	180	63	180	60	185	57	
Precinct 12 - Absentee Report	1212	48	3.96	30	5	32	4	32	3	31	4	
Precinct 12 - Early Vote Report	1212	621	51.24	437	120	424	137	419	135	438	118	
Precinct 13 0013	563	113	20.07	82	21	82	21	79	24	89	16	
Precinct 13 - Absentee Report	563	18	3.20	12	4	12	3	12	4	11	5	
Precinct 13 - Early Vote Report	563	319	56.66	238	55	230	62	231	59	237	55	
Precinct 14 0014	1270	283	22.28	196	60	193	61	188	65	198	58	
Precinct 14 - Absentee Report	1270	41	3.23	29	4	27	6	28	5	28	5	
Precinct 14 - Early Vote Report	1270	705	55.51	492	150	484	155	474	162	490	152	
Precinct 15 0015	525	304	57.90	225	59	222	60	216	62	237	48	
Precinct 15 - Absentee Report	525	9	1.71	4	2	4	3	4	3	5	2	
Precinct 15 - Early Vote Report	525	103	19.62	73	20	69	23	68	23	72	19	
Precinct 16 0016	458	242	52.84	173	57	174	59	171	63	181	54	
Precinct 16 - Absentee Report	458	17	3.71	11	0	10	0	10	0	12	0	
Precinct 16 - Early Vote Report	458	106	23.14	64	28	60	32	63	28	62	29	
Precinct 17 - Mail-in Reporting	15	13	86.67	10	2	10	2	11	2	11	2	
Precinct 18 0018	313	200	63.90	144	31	134	39	137	36	142	32	
Precinct 18 - Absentee Report	313	20	6.39	9	4	10	3	9	3	9	3	
Precinct 18 - Early Vote Report	313	31	9.90	17	8	14	10	16	7	18	8	
Precinct 19 0019	289	174	60.21	120	36	116	39	117	39	129	29	
Precinct 19 - Absentee Report	289	23	7.96	12	4	13	4	11	6	13	4	
Precinct 19 - Early Vote Report	289	28	9.69	16	9	15	10	16	9	17	8	
Precinct 20 0020	740	499	67.43	318	123	322	120	318	109	328	110	
Precinct 20 - Absentee Report	740	26	3.51	18	2	18	3	19	0	18	2	
Precinct 20 - Early Vote Report	740	16	2.16	8	6	7	6	7	7	7	7	
Precinct 21 0021	257	147	57.20	84	53	83	52	90	46	88	45	
Precinct 21 - Absentee Report	257	5	1.95	4	1	4	1	4	1	4	1	

ELKO COUNTY Statement of Vote  
ELK\_20161108\_E

100010	NEVADA															
	Registration	Ballots Cast	Turnout (%)		SUPREME COURT JUSTICE, SEAT A HARDESTY, JIM	NONE OF THESE CANDIDATE		SUPREME COURT JUSTICE, SEAT E PARRAGUIRRE, RON D.	NONE OF THESE CANDIDATE		COURT OF APPEALS DEPT. 1 TAO, JERRY	NONE OF THESE CANDIDATE		COURT OF APPEALS DEPT. 2 GIBBONS, MICHAEL	NONE OF THESE CANDIDATE	
Precinct 21 - Early Vote Report	257	1	0.39		0	1		0	1		0	0		0	1	
Precinct 22 0022	1484	374	25.20		255	80		252	88		247	89		255	83	
Precinct 22 - Absentee Report	1484	77	5.19		53	10		52	13		46	20		47	19	
Precinct 22 - Early Vote Report	1484	756	50.94		564	125		550	139		544	144		566	127	
Precinct 23 0023	1550	386	24.90		279	73		277	76		275	75		284	72	
Precinct 23 - Absentee Report	1550	44	2.84		24	14		24	13		23	15		26	12	
Precinct 23 - Early Vote Report	1550	784	50.58		554	152		548	157		540	162		558	147	
Precinct 24 0024	949	266	28.03		181	56		182	57		179	60		188	47	
Precinct 24 - Absentee Report	949	28	2.95		20	3		19	5		15	7		17	6	
Precinct 24 - Early Vote Report	949	449	47.31		314	100		314	102		307	108		329	89	
Precinct 25 0025	866	231	26.67		146	55		140	62		144	57		153	48	
Precinct 25 - Absentee Report	866	37	4.27		30	4		30	4		30	4		30	4	
Precinct 25 - Early Vote Report	866	425	49.08		295	97		290	104		279	113		301	98	
Precinct 26 0026	627	280	44.66		198	48		191	48		181	55		191	47	
Precinct 26 - Absentee Report	627	36	5.74		29	4		28	5		27	5		28	5	
Precinct 26 - Early Vote Report	627	221	35.25		154	37		150	43		139	45		158	35	
Precinct 27 0027	392	101	25.77		80	13		73	17		67	22		73	16	
Precinct 27 - Absentee Report	392	27	6.89		21	2		21	2		21	2		21	2	
Precinct 27 - Early Vote Report	392	186	47.45		135	37		124	46		122	47		134	37	
Precinct 28 - Mail-In Reporting	95	87	91.58		61	10		60	10		57	11		57	11	
Precinct 29 - Mail-In Reporting	162	109	67.28		83	15		72	22		80	18		74	19	
Precinct 30 - Mail-In Reporting	55	50	90.91		31	9		28	8		29	5		27	7	
Precinct 31 - Mail-In Reporting	50	38	76.00		27	3		27	4		25	4		26	3	
Precinct 32 0032	878	198	22.55		132	49		135	47		129	48		137	46	
Precinct 32 - Absentee Report	878	25	2.85		17	5		17	4		17	4		17	4	
Precinct 32 - Early Vote Report	878	469	53.42		331	99		319	111		326	104		337	95	
Precinct 33 - Mail-In Reporting	128	106	82.81		69	15		72	14		68	17		68	17	
Precinct 34 - Mail-In Reporting	148	131	88.51		69	27		66	32		60	32		62	30	
Precinct 35 - Mail-In Reporting	111	106	95.50		56	21		58	19		56	19		60	18	
Precinct 36 - Mail-In Reporting	132	113	85.61		85	20		80	24		72	33		76	29	
Precinct 37 - Mail-In Reporting	105	88	83.81		54	17		50	22		55	17		54	17	
Precinct 38 - Mail-In Reporting	226	170	75.22		111	34		111	36		113	33		114	32	
Precinct 39 - Mail-In Reporting	135	110	81.48		72	24		69	28		69	27		72	25	
Precinct 40 0040	1315	327	24.87		210	72		211	74		210	75		213	68	
Precinct 40 - Absentee Report	1315	56	4.26		40	6		36	8		37	8		42	6	
Precinct 40 - Early Vote Report	1315	664	50.49		496	110		476	129		472	131		485	121	
Precinct 41 0041	1305	331	25.36		220	75		214	80		216	78		216	79	
Precinct 41 - Absentee Report	1305	59	4.52		37	18		33	22		31	24		35	20	
Precinct 41 - Early Vote Report	1305	667	51.11		477	124		456	146		450	145		465	129	
Precinct Totals	22405	6186	27.61		4209	1341		4153	1410		4090	1414		4277	1285	
Absentee Reporting Totals	22405	934	4.17		622	139		606	152		592	164		614	152	
Early Vote Reporting Totals	22405	10346	46.18		7314	2003		7151	2169		7016	2215		7327	1992	
Mail-In Reporting Totals	1362	1121	82.31		728	197		703	221		695	218		701	210	
Grand Totals	22405	18587	82.96		12873	3680		12613	3952		12393	4011		12919	3639	



100014	COURT OF APPEALS DEPT. 3															
	Registration	Ballots Cast	Turnout (%)		SILVER, ABBI	NONE OF THESE CANDIDATE										
Precinct 21 - Early Vote Report	257	1	0.39		0	1										
Precinct 22 0022	1484	374	25.20		245	84										
Precinct 22 - Absentee Reporting	1484	77	5.19		46	20										
Precinct 22 - Early Vote Report	1484	756	50.94		540	136										
Precinct 23 0023	1550	386	24.90		276	70										
Precinct 23 - Absentee Reporting	1550	44	2.84		25	12										
Precinct 23 - Early Vote Report	1550	784	50.58		540	148										
Precinct 24 0024	949	266	28.03		190	49										
Precinct 24 - Absentee Reporting	949	28	2.95		17	6										
Precinct 24 - Early Vote Report	949	449	47.31		321	92										
Precinct 25 0025	866	231	26.67		152	48										
Precinct 25 - Absentee Reporting	866	37	4.27		29	3										
Precinct 25 - Early Vote Report	866	425	49.08		289	100										
Precinct 26 0026	627	280	44.66		175	57										
Precinct 26 - Absentee Reporting	627	36	5.74		28	4										
Precinct 26 - Early Vote Report	627	221	35.25		145	39										
Precinct 27 0027	392	101	25.77		68	21										
Precinct 27 - Absentee Reporting	392	27	6.89		21	3										
Precinct 27 - Early Vote Report	392	186	47.45		125	42										
Precinct 28 - Mail-In Reporting	95	87	91.58		57	12										
Precinct 29 - Mail-In Reporting	162	109	67.28		80	18										
Precinct 30 - Mail-in Reporting	55	50	90.91		28	7										
Precinct 31 - Mail-In Reporting	50	38	76.00		25	3										
Precinct 32 0032	878	198	22.55		130	46										
Precinct 32 - Absentee Reporting	878	25	2.85		17	4										
Precinct 32 - Early Vote Report	878	469	53.42		327	96										
Precinct 33 - Mail-In Reporting	128	106	82.81		69	14										
Precinct 34 - Mail-In Reporting	148	131	88.51		64	31										
Precinct 35 - Mail-In Reporting	111	106	95.50		55	20										
Precinct 36 - Mail-In Reporting	132	113	85.61		72	31										
Precinct 37 - Mail-In Reporting	105	88	83.81		55	17										
Precinct 38 - Mail-In Reporting	226	170	75.22		110	33										
Precinct 39 - Mail-In Reporting	135	110	81.48		71	26										
Precinct 40 0040	1315	327	24.87		207	75										
Precinct 40 - Absentee Reporting	1315	56	4.26		37	7										
Precinct 40 - Early Vote Report	1315	664	50.49		470	130										
Precinct 41 0041	1305	331	25.36		218	72										
Precinct 41 - Absentee Reporting	1305	59	4.52		33	22										
Precinct 41 - Early Vote Report	1305	667	51.11		448	140										
Precinct Totals	22405	6186	27.61		4142	1324										
Absentee Reporting Totals	22405	934	4.17		588	165										
Early Vote Reporting Totals	22405	10346	46.18		7078	2069										
Mail-in Reporting Totals	1362	1121	82.31		698	213										
Grand Totals	22405	18587	82.96		12506	3771										

100015		MEMBER STATE BD. OF EDUCATION DIST. 2														
	Registration	Ballots Cast	Turnout (%)		CARTER, DAVID W.	HICKEY, PAT										
Precinct 1 0001	672	130	19.35		66	38										
Precinct 1 - Absentee Report	672	14	2.08		6	6										
Precinct 1 - Early Vote Report	672	332	49.40		159	117										
Precinct 2 0002	580	145	25.00		70	50										
Precinct 2 - Absentee Report	580	21	3.62		9	12										
Precinct 2 - Early Vote Report	580	278	47.93		155	75										
Precinct 3 0003	633	122	19.27		66	36										
Precinct 3 - Absentee Report	633	45	7.11		13	16										
Precinct 3 - Early Vote Report	633	334	52.76		151	119										
Precinct 4 0004	620	108	17.42		50	35										
Precinct 4 - Absentee Report	620	30	4.84		11	10										
Precinct 4 - Early Vote Report	620	348	56.13		151	131										
Precinct 5 0005	613	101	16.48		50	36										
Precinct 5 - Absentee Report	613	45	7.34		17	14										
Precinct 5 - Early Vote Report	613	338	55.14		199	95										
Precinct 6 0006	675	145	21.48		80	40										
Precinct 6 - Absentee Report	675	15	2.22		5	5										
Precinct 6 - Early Vote Report	675	316	46.81		177	98										
Precinct 7 0007	544	113	20.77		68	28										
Precinct 7 - Absentee Report	544	22	4.04		9	9										
Precinct 7 - Early Vote Report	544	297	54.60		147	106										
Precinct 8 0008	812	152	18.72		89	39										
Precinct 8 - Absentee Report	812	38	4.68		20	12										
Precinct 8 - Early Vote Report	812	442	54.43		239	130										
Precinct 9 0009	537	122	22.72		60	39										
Precinct 9 - Absentee Report	537	26	4.84		8	13										
Precinct 9 - Early Vote Report	537	260	48.42		123	81										
Precinct 10 0010	1038	183	17.63		110	39										
Precinct 10 - Absentee Report	1038	69	6.65		18	29										
Precinct 10 - Early Vote Report	1038	548	52.79		268	168										
Precinct 11 0011	688	146	21.22		79	48										
Precinct 11 - Absentee Report	688	13	1.89		9	2										
Precinct 11 - Early Vote Report	688	302	43.90		170	85										
Precinct 12 0012	1212	263	21.70		138	83										
Precinct 12 - Absentee Report	1212	48	3.96		22	12										
Precinct 12 - Early Vote Report	1212	621	51.24		317	195										
Precinct 13 0013	563	113	20.07		74	25										
Precinct 13 - Absentee Report	563	18	3.20		8	7										
Precinct 13 - Early Vote Report	563	319	56.66		174	97										
Precinct 14 0014	1270	283	22.28		152	82										
Precinct 14 - Absentee Report	1270	41	3.23		20	7										
Precinct 14 - Early Vote Report	1270	705	55.51		373	215										
Precinct 15 0015	525	304	57.90		158	110										
Precinct 15 - Absentee Report	525	9	1.71		4	2										
Precinct 15 - Early Vote Report	525	103	19.62		48	37										
Precinct 16 0016	458	242	52.84		117	98										
Precinct 16 - Absentee Report	458	17	3.71		4	11										
Precinct 16 - Early Vote Report	458	106	23.14		45	40										
Precinct 17 - Mail-In Reporting	15	13	86.67		7	5										
Precinct 18 0018	313	200	63.90		100	77										
Precinct 18 - Absentee Report	313	20	6.39		5	6										
Precinct 18 - Early Vote Report	313	31	9.90		17	6										
Precinct 19 0019	289	174	60.21		88	53										
Precinct 19 - Absentee Report	289	23	7.96		9	7										
Precinct 19 - Early Vote Report	289	28	9.69		18	4										
Precinct 20 0020	740	499	67.43		268	157										
Precinct 20 - Absentee Report	740	26	3.51		13	8										
Precinct 20 - Early Vote Report	740	16	2.16		7	5										
Precinct 21 0021	257	147	57.20		90	40										
Precinct 21 - Absentee Report	257	5	1.95		3	1										

100015	MEMBER STATE BD. OF EDUCATION DIST. 2															
	Registration	Ballots Cast	Turnout (%)		CARTER, DAVID W.	HICKEY, PAT										
Precinct 21 - Early Vote Report	257	1	0.39		0	0										
Precinct 22 - 0022	1484	374	25.20		201	105										
Precinct 22 - Absentee Report	1484	77	5.19		38	22										
Precinct 22 - Early Vote Report	1484	756	50.94		391	252										
Precinct 23 - 0023	1550	386	24.90		214	114										
Precinct 23 - Absentee Report	1550	44	2.84		18	9										
Precinct 23 - Early Vote Report	1550	784	50.58		414	229										
Precinct 24 - 0024	949	266	28.03		146	83										
Precinct 24 - Absentee Report	949	28	2.95		13	8										
Precinct 24 - Early Vote Report	949	449	47.31		273	122										
Precinct 25 - 0025	866	231	26.67		118	69										
Precinct 25 - Absentee Report	866	37	4.27		21	11										
Precinct 25 - Early Vote Report	866	425	49.08		239	137										
Precinct 26 - 0026	627	280	44.66		127	89										
Precinct 26 - Absentee Report	627	36	5.74		12	17										
Precinct 26 - Early Vote Report	627	221	35.25		97	80										
Precinct 27 - 0027	392	101	25.77		44	36										
Precinct 27 - Absentee Report	392	27	6.89		18	6										
Precinct 27 - Early Vote Report	392	186	47.45		95	54										
Precinct 28 - Mail-In Reporting	95	87	91.58		44	19										
Precinct 29 - Mail-In Reporting	162	109	67.28		39	56										
Precinct 30 - Mail-In Reporting	55	50	90.91		19	16										
Precinct 31 - Mail-In Reporting	50	38	76.00		15	12										
Precinct 32 - 0032	878	198	22.55		112	58										
Precinct 32 - Absentee Report	878	25	2.85		12	6										
Precinct 32 - Early Vote Report	878	469	53.42		269	144										
Precinct 33 - Mail-In Reporting	128	106	82.81		46	20										
Precinct 34 - Mail-In Reporting	148	131	88.51		49	44										
Precinct 35 - Mail-In Reporting	111	106	95.50		47	24										
Precinct 36 - Mail-In Reporting	132	113	85.61		66	29										
Precinct 37 - Mail-In Reporting	105	88	83.81		42	27										
Precinct 38 - Mail-In Reporting	226	170	75.22		76	56										
Precinct 39 - Mail-In Reporting	135	110	81.48		55	41										
Precinct 40 - 0040	1315	327	24.87		176	89										
Precinct 40 - Absentee Report	1315	56	4.26		29	20										
Precinct 40 - Early Vote Report	1315	664	50.49		355	196										
Precinct 41 - 0041	1305	331	25.36		171	97										
Precinct 41 - Absentee Report	1305	59	4.52		25	20										
Precinct 41 - Early Vote Report	1305	667	51.11		353	196										
Precinct Totals	22405	6186	27.61		3282	1893										
Absentee Reporting Totals	22405	934	4.17		399	308										
Early Vote Reporting Totals	22405	10346	46.18		5424	3214										
Mail-In Reporting Totals	1362	1121	82.31		505	349										
Grand Totals	22405	18587	82.96		9610	5764										

**ELKO COUNTY Statement of Vote**  
**ELK\_20161108\_E**

100016	SCHOOL BOARD TRUSTEE DIST. 2 -AL																
	Registration	Ballots Cast	Turnout (%)		AYALA, MIKE	CRACRAFT-DICKENSON, TAMMIE											
Precinct 1 0001	672	130	19.35		59	48											
Precinct 1 - Absentee Reporti	672	14	2.08		5	8											
Precinct 1 - Early Vote Report	672	332	49.40		165	123											
Precinct 2 0002	580	145	25.00		76	49											
Precinct 2 - Absentee Reporti	580	21	3.62		15	6											
Precinct 2 - Early Vote Report	580	278	47.93		142	97											
Precinct 3 0003	633	122	19.27		52	54											
Precinct 3 - Absentee Reporti	633	45	7.11		19	12											
Precinct 3 - Early Vote Report	633	334	52.76		137	151											
Precinct 4 0004	620	108	17.42		52	40											
Precinct 4 - Absentee Reporti	620	30	4.84		10	11											
Precinct 4 - Early Vote Report	620	348	56.13		154	135											
Precinct 5 0005	613	101	16.48		50	36											
Precinct 5 - Absentee Reporti	613	45	7.34		20	13											
Precinct 5 - Early Vote Report	613	338	55.14		132	165											
Precinct 6 0006	675	145	21.48		82	41											
Precinct 6 - Absentee Reporti	675	15	2.22		7	4											
Precinct 6 - Early Vote Report	675	316	46.81		170	111											
Precinct 7 0007	544	113	20.77		58	41											
Precinct 7 - Absentee Reporti	544	22	4.04		9	8											
Precinct 7 - Early Vote Report	544	297	54.60		144	118											
Precinct 8 0008	812	152	18.72		70	69											
Precinct 8 - Absentee Reporti	812	38	4.68		23	10											
Precinct 8 - Early Vote Report	812	442	54.43		193	190											
Precinct 9 0009	537	122	22.72		49	53											
Precinct 9 - Absentee Reporti	537	26	4.84		13	9											
Precinct 9 - Early Vote Report	537	260	48.42		104	115											
Precinct 10 0010	1038	183	17.63		96	61											
Precinct 10 - Absentee Repor	1038	69	6.65		37	17											
Precinct 10 - Early Vote Repor	1038	548	52.79		246	217											
Precinct 11 0011	688	146	21.22		86	44											
Precinct 11 - Absentee Repor	688	13	1.89		6	5											
Precinct 11 - Early Vote Repor	688	302	43.90		163	100											
Precinct 12 0012	1212	263	21.70		134	89											
Precinct 12 - Absentee Repor	1212	48	3.96		18	19											
Precinct 12 - Early Vote Repor	1212	621	51.24		287	252											
Precinct 13 0013	563	113	20.07		74	29											
Precinct 13 - Absentee Repor	563	18	3.20		10	6											
Precinct 13 - Early Vote Repor	563	319	56.66		162	121											
Precinct 14 0014	1270	283	22.28		144	98											
Precinct 14 - Absentee Repor	1270	41	3.23		11	15											
Precinct 14 - Early Vote Repor	1270	705	55.51		313	301											
Precinct 15 0015	525	304	57.90		145	121											
Precinct 15 - Absentee Repor	525	9	1.71		4	4											
Precinct 15 - Early Vote Repor	525	103	19.62		46	39											
Precinct 16 0016	458	242	52.84		121	97											
Precinct 16 - Absentee Repor	458	17	3.71		9	5											
Precinct 16 - Early Vote Repor	458	106	23.14		44	41											
Precinct 17 - Mail-In Reporting	15	13	86.67		7	5											
Precinct 18 0018	313	200	63.90		103	73											
Precinct 18 - Absentee Repor	313	20	6.39		6	5											
Precinct 18 - Early Vote Repor	313	31	9.90		16	4											
Precinct 19 0019	289	174	60.21		82	56											
Precinct 19 - Absentee Repor	289	23	7.96		11	6											
Precinct 19 - Early Vote Repor	289	28	9.69		13	9											
Precinct 20 0020	740	499	67.43		279	148											
Precinct 20 - Absentee Repor	740	26	3.51		7	13											
Precinct 20 - Early Vote Repor	740	16	2.16		7	4											
Precinct 21 0021	257	147	57.20		83	46											
Precinct 21 - Absentee Repor	257	5	1.95		2	2											

[illegible]





[illegible]



[illegible]

100019	CARLIN COUNCIL MEMBER														
	Registration	Ballots Cast	Turnout (%)		HOLBROOK, DANA	JOHNSTON, MARGARET A.	JONES, KARLA M.								
Precinct 15 - 0015	525	304	57.90		179	164	126								
Precinct 15 - Absentee Report	525	9	1.71		2	8	4								
Precinct 15 - Early Vote Report	525	103	19.62		59	43	47								
Precinct 16 - 0016	458	242	52.84		142	139	108								
Precinct 16 - Absentee Report	458	17	3.71		11	7	7								
Precinct 16 - Early Vote Report	458	106	23.14		66	55	38								
Precinct Totals	983	546	55.54		321	303	234								
Absentee Reporting Totals	983	26	2.64		13	15	11								
Early Vote Reporting Totals	983	209	21.26		125	98	85								
Grand Totals	983	781	79.45		459	416	330								

100020	ELKO COUNCIL MEMBER															
	Registration	Ballots Cast	Turnout (%)		MARIN, PEDRO	SCHMIDTLEIN, ROBERT	SIMONS, MANDY									
Precinct 1 0001	672	130	19.35		62	54	55									
Precinct 1 - Absentee Report	672	14	2.08		4	5	10									
Precinct 1 - Early Vote Report	672	332	49.40		165	136	172									
Precinct 2 0002	580	145	25.00		81	59	66									
Precinct 2 - Absentee Report	580	21	3.62		12	14	12									
Precinct 2 - Early Vote Report	580	278	47.93		132	116	141									
Precinct 3 0003	633	122	19.27		74	46	64									
Precinct 3 - Absentee Report	633	45	7.11		19	24	20									
Precinct 3 - Early Vote Report	633	334	52.76		159	169	178									
Precinct 4 0004	620	108	17.42		57	43	49									
Precinct 4 - Absentee Report	620	30	4.84		13	12	14									
Precinct 4 - Early Vote Report	620	348	56.13		170	152	189									
Precinct 5 0005	613	101	16.48		37	57	51									
Precinct 5 - Absentee Report	613	45	7.34		10	19	26									
Precinct 5 - Early Vote Report	613	338	55.14		165	195	182									
Precinct 6 0006	675	145	21.48		70	58	83									
Precinct 6 - Absentee Report	675	15	2.22		8	5	8									
Precinct 6 - Early Vote Report	675	316	46.81		151	149	176									
Precinct 7 0007	544	113	20.77		48	59	65									
Precinct 7 - Absentee Report	544	22	4.04		5	11	12									
Precinct 7 - Early Vote Report	544	297	54.60		124	145	167									
Precinct 8 0008	812	152	18.72		78	62	89									
Precinct 8 - Absentee Report	812	38	4.68		11	24	17									
Precinct 8 - Early Vote Report	812	442	54.43		199	213	257									
Precinct 9 0009	537	122	22.72		52	50	66									
Precinct 9 - Absentee Report	537	26	4.84		9	7	13									
Precinct 9 - Early Vote Report	537	260	48.42		112	131	134									
Precinct 10 0010	1038	183	17.63		86	87	90									
Precinct 10 - Absentee Report	1038	69	6.65		30	27	30									
Precinct 10 - Early Vote Report	1038	548	52.79		252	270	277									
Precinct 11 0011	688	146	21.22		94	62	65									
Precinct 11 - Absentee Report	688	13	1.89		9	3	5									
Precinct 11 - Early Vote Report	688	302	43.90		147	138	137									
Precinct 14 0014	1270	283	22.28		132	115	157									
Precinct 14 - Absentee Report	1270	41	3.23		10	17	24									
Precinct 14 - Early Vote Report	1270	705	55.51		277	359	406									
Precinct Totals	8682	1750	20.16		871	752	900									
Absentee Reporting Totals	8682	379	4.37		140	168	191									
Early Vote Reporting Totals	8682	4500	51.83		2053	2173	2416									
Grand Totals	8682	6629	76.35		3064	3093	3507									

November 8,2016

ELK\_20161108\_E

100021	CITY OF WEST WENDOVER													
	Registration	Ballots Cast	Turnout (%)		MAYOR WEST WENDOVER CARTER, EMLY	CORONA, DANIEL		WEST WENDOVER COUNCIL SEATS 3 AND ANDERSON, GERALD "JERRY"	FLORES, NICOLAS "NICK"	SNYDER, CASEY				
Precinct 20 0020	740	499	67.43		207	278		284	310	234				
Precinct 20 - Absentee Report	740	26	3.51		15	10		13	15	9				
Precinct 20 - Early Vote Report	740	16	2.16		8	8		12	6	10				
Precinct 21 0021	257	147	57.20		53	86		73	93	56				
Precinct 21 - Absentee Report	257	5	1.95		2	3		2	2	2				
Precinct 21 - Early Vote Report	257	1	0.39		0	0		0	0	0				
Precinct Totals	997	646	64.79		260	364		357	403	290				
Absentee Reporting Totals	997	31	3.11		17	13		15	17	11				
Early Vote Reporting Totals	997	17	1.71		8	8		12	6	10				
Grand Totals	997	694	69.61		285	385		384	426	311				

100023	JUSTICE OF THE PEACE, ELKO, DEPT. B													
	Registration	Ballots Cast	Turnout (%)		GOICOECHEA, ELIAS "CHOCH"	MERINS, ANDREW M.								
Precinct 1 0001	672	130	19.35		82	32								
Precinct 1 - Absentee Report	672	14	2.08		6	5								
Precinct 1 - Early Vote Report	672	332	49.40		215	96								
Precinct 2 0002	580	145	25.00		88	44								
Precinct 2 - Absentee Report	580	21	3.62		14	7								
Precinct 2 - Early Vote Report	580	278	47.93		172	82								
Precinct 3 0003	633	122	19.27		77	40								
Precinct 3 - Absentee Report	633	45	7.11		30	12								
Precinct 3 - Early Vote Report	633	334	52.76		200	114								
Precinct 4 0004	620	108	17.42		66	33								
Precinct 4 - Absentee Report	620	30	4.84		17	10								
Precinct 4 - Early Vote Report	620	348	56.13		220	106								
Precinct 5 0005	613	101	16.48		68	25								
Precinct 5 - Absentee Report	613	45	7.34		20	12								
Precinct 5 - Early Vote Report	613	338	55.14		193	134								
Precinct 6 0006	675	145	21.48		85	49								
Precinct 6 - Absentee Report	675	15	2.22		10	4								
Precinct 6 - Early Vote Report	675	316	46.81		187	119								
Precinct 7 0007	544	113	20.77		65	40								
Precinct 7 - Absentee Report	544	22	4.04		10	10								
Precinct 7 - Early Vote Report	544	297	54.60		168	112								
Precinct 8 0008	812	152	18.72		90	57								
Precinct 8 - Absentee Report	812	38	4.68		24	11								
Precinct 8 - Early Vote Report	812	442	54.43		248	172								
Precinct 9 0009	537	122	22.72		78	32								
Precinct 9 - Absentee Report	537	26	4.84		17	6								
Precinct 9 - Early Vote Report	537	260	48.42		144	102								
Precinct 10 0010	1038	183	17.63		125	44								
Precinct 10 - Absentee Report	1038	69	6.65		46	14								
Precinct 10 - Early Vote Report	1038	548	52.79		334	169								
Precinct 11 0011	688	146	21.22		91	48								
Precinct 11 - Absentee Report	688	13	1.89		7	5								
Precinct 11 - Early Vote Report	688	302	43.90		178	100								
Precinct 12 0012	1212	263	21.70		195	55								
Precinct 12 - Absentee Report	1212	48	3.96		33	10								
Precinct 12 - Early Vote Report	1212	621	51.24		392	188								
Precinct 13 0013	563	113	20.07		68	35								
Precinct 13 - Absentee Report	563	18	3.20		12	3								
Precinct 13 - Early Vote Report	563	319	56.66		222	77								
Precinct 14 0014	1270	283	22.28		168	92								
Precinct 14 - Absentee Report	1270	41	3.23		24	10								
Precinct 14 - Early Vote Report	1270	705	55.51		395	276								
Precinct 22 0022	1484	374	25.20		267	82								
Precinct 22 - Absentee Report	1484	77	5.19		44	24								
Precinct 22 - Early Vote Report	1484	756	50.94		504	212								
Precinct 23 0023	1550	386	24.90		244	115								
Precinct 23 - Absentee Report	1550	44	2.84		25	12								
Precinct 23 - Early Vote Report	1550	784	50.58		513	210								
Precinct 24 0024	949	266	28.03		188	67								
Precinct 24 - Absentee Report	949	28	2.95		19	2								
Precinct 24 - Early Vote Report	949	449	47.31		334	86								
Precinct 25 0025	866	231	26.67		149	56								
Precinct 25 - Absentee Report	866	37	4.27		27	6								
Precinct 25 - Early Vote Report	866	425	49.08		301	96								
Precinct 26 0026	627	280	44.66		215	50								
Precinct 26 - Absentee Report	627	36	5.74		28	7								
Precinct 26 - Early Vote Report	627	221	35.25		150	59								
Precinct 27 0027	392	101	25.77		74	20								
Precinct 27 - Absentee Report	392	27	6.89		20	4								
Precinct 27 - Early Vote Report	392	186	47.45		136	39								



[illegible]

140024	NEVADA														
	Registration	Ballots Cast	Turnout (%)		STATE QUESTION NO.1 YES	NO		STATE QUESTION NO.2 YES	NO		STATE QUESTION NO.3 YES	NO		STATE QUESTION NO.4 YES	NO
Precinct 1 0001	672	130	19.35		33	94		91	36		99	26		94	28
Precinct 1 - Absentee Report	672	14	2.08		6	8		2	12		8	6		11	3
Precinct 1 - Early Vote Report	672	332	49.40		78	252		163	166		204	120		213	109
Precinct 2 0002	580	145	25.00		35	105		93	49		101	35		91	43
Precinct 2 - Absentee Report	580	21	3.62		11	10		11	10		17	4		18	3
Precinct 2 - Early Vote Report	580	278	47.93		57	212		130	140		171	97		189	78
Precinct 3 0003	633	122	19.27		25	96		70	52		82	39		69	49
Precinct 3 - Absentee Report	633	45	7.11		11	33		20	25		22	22		22	21
Precinct 3 - Early Vote Report	633	334	52.76		76	256		137	194		208	122		208	120
Precinct 4 0004	620	108	17.42		24	83		71	35		61	41		77	25
Precinct 4 - Absentee Report	620	30	4.84		7	23		15	15		14	14		23	6
Precinct 4 - Early Vote Report	620	348	56.13		87	255		172	170		205	132		238	96
Precinct 5 0005	613	101	16.48		13	87		67	34		63	35		75	23
Precinct 5 - Absentee Report	613	45	7.34		8	35		15	28		31	14		34	9
Precinct 5 - Early Vote Report	613	338	55.14		71	266		162	174		198	133		230	100
Precinct 6 0006	675	145	21.48		31	114		85	59		83	59		91	49
Precinct 6 - Absentee Report	675	15	2.22		6	9		8	7		12	3		11	3
Precinct 6 - Early Vote Report	675	316	46.81		66	249		145	171		181	130		215	97
Precinct 7 0007	544	113	20.77		31	79		48	63		73	34		73	33
Precinct 7 - Absentee Report	544	22	4.04		7	14		13	8		16	5		13	7
Precinct 7 - Early Vote Report	544	297	54.60		54	241		129	166		160	132		197	94
Precinct 8 0008	812	152	18.72		40	111		70	81		102	49		99	47
Precinct 8 - Absentee Report	812	38	4.68		11	27		15	23		23	11		26	11
Precinct 8 - Early Vote Report	812	442	54.43		96	343		191	249		263	170		296	137
Precinct 9 0009	537	122	22.72		24	95		70	49		85	28		78	31
Precinct 9 - Absentee Report	537	26	4.84		9	16		11	14		15	9		17	6
Precinct 9 - Early Vote Report	537	260	48.42		60	199		136	123		158	95		195	61
Precinct 10 0010	1038	183	17.63		37	144		94	88		111	65		116	61
Precinct 10 - Absentee Report	1038	69	6.65		25	42		29	39		39	27		50	16
Precinct 10 - Early Vote Report	1038	548	52.79		124	418		229	312		333	200		352	176
Precinct 11 0011	688	146	21.22		41	105		99	47		94	50		109	32
Precinct 11 - Absentee Report	688	13	1.89		6	6		5	7		10	2		8	4
Precinct 11 - Early Vote Report	688	302	43.90		77	217		137	160		188	105		209	84
Precinct 12 0012	1212	263	21.70		48	213		138	123		190	71		163	95
Precinct 12 - Absentee Report	1212	48	3.96		8	38		22	24		21	25		32	14
Precinct 12 - Early Vote Report	1212	621	51.24		79	537		274	343		353	254		393	217
Precinct 13 0013	563	113	20.07		22	89		51	60		71	39		65	45
Precinct 13 - Absentee Report	563	18	3.20		3	15		6	12		15	3		13	5
Precinct 13 - Early Vote Report	563	319	56.66		55	263		144	172		198	116		209	102
Precinct 14 0014	1270	283	22.28		76	203		158	124		184	90		184	87
Precinct 14 - Absentee Report	1270	41	3.23		17	24		19	22		26	13		28	10
Precinct 14 - Early Vote Report	1270	705	55.51		125	576		296	406		386	305		441	243
Precinct 15 0015	525	304	57.90		42	259		182	117		170	128		188	112
Precinct 15 - Absentee Report	525	9	1.71		1	8		3	6		8	1		8	1
Precinct 15 - Early Vote Report	525	103	19.62		13	89		63	39		60	41		69	31
Precinct 16 0016	458	242	52.84		24	218		139	103		116	125		151	90
Precinct 16 - Absentee Report	458	17	3.71		3	13		6	11		8	9		14	2
Precinct 16 - Early Vote Report	458	106	23.14		8	97		46	59		53	51		67	37
Precinct 17 - Mail-In Reporting	15	13	86.67		4	9		2	11		8	5		11	2
Precinct 18 0018	313	200	63.90		30	167		99	101		100	94		112	82
Precinct 18 - Absentee Report	313	20	6.39		7	11		8	10		6	9		10	4
Precinct 18 - Early Vote Report	313	31	9.90		2	28		14	17		15	16		17	14
Precinct 19 0019	289	174	60.21		28	141		74	97		77	90		95	69
Precinct 19 - Absentee Report	289	23	7.96		3	20		5	18		11	11		16	6
Precinct 19 - Early Vote Report	289	28	9.69		5	23		13	15		17	11		16	12
Precinct 20 0020	740	499	67.43		210	276		272	215		308	163		324	142
Precinct 20 - Absentee Report	740	26	3.51		9	17		14	12		17	8		13	12
Precinct 20 - Early Vote Report	740	16	2.16		4	12		10	6		12	4		9	7
Precinct 21 0021	257	147	57.20		67	74		93	50		96	43		98	43
Precinct 21 - Absentee Report	257	5	1.95		2	3		2	3		2	3		2	3

## ELK\_20161108\_E

140024	NEVADA													
	Registration	Ballots Cast	Turnout (%)		STATE QUESTION NO.1 YES NO		STATE QUESTION NO.2 YES NO		STATE QUESTION NO.3 YES NO		STATE QUESTION NO.4 YES NO			
Precinct 21 - Early Vote Report	257	1	0.39		0	1	1	0	1	0	1	0		
Precinct 22 0022	1484	374	25.20		58	314	162	209	248	119	253	111		
Precinct 22 - Absentee Report	1484	77	5.19		16	59	28	48	53	21	54	20		
Precinct 22 - Early Vote Report	1484	756	50.94		104	647	288	462	482	258	500	236		
Precinct 23 0023	1550	386	24.90		58	326	187	195	264	116	250	128		
Precinct 23 - Absentee Report	1550	44	2.84		15	28	19	24	24	18	25	16		
Precinct 23 - Early Vote Report	1550	784	50.58		118	664	325	455	498	265	528	234		
Precinct 24 0024	949	266	28.03		27	239	146	120	179	80	180	77		
Precinct 24 - Absentee Report	949	28	2.95		8	16	11	13	19	5	18	5		
Precinct 24 - Early Vote Report	949	449	47.31		44	405	220	228	285	161	308	135		
Precinct 25 0025	866	231	26.67		32	191	120	103	150	71	151	71		
Precinct 25 - Absentee Report	866	37	4.27		6	31	13	24	25	12	26	11		
Precinct 25 - Early Vote Report	866	425	49.08		49	371	183	239	276	141	279	138		
Precinct 26 0026	627	280	44.66		34	243	97	180	170	104	152	116		
Precinct 26 - Absentee Report	627	36	5.74		4	31	13	20	20	13	25	10		
Precinct 26 - Early Vote Report	627	221	35.25		40	179	92	128	143	74	149	66		
Precinct 27 0027	392	101	25.77		7	92	37	63	65	32	60	35		
Precinct 27 - Absentee Report	392	27	6.89		6	19	9	16	13	11	15	10		
Precinct 27 - Early Vote Report	392	186	47.45		22	162	76	108	110	73	117	65		
Precinct 28 - Mail-In Reporting	95	87	91.58		11	73	29	55	45	37	53	28		
Precinct 29 - Mail-In Reporting	162	109	67.28		56	49	47	59	76	29	73	29		
Precinct 30 - Mail-In Reporting	55	50	90.91		0	49	8	42	27	18	30	17		
Precinct 31 - Mail-In Reporting	50	38	76.00		10	26	15	22	24	10	27	7		
Precinct 32 0032	878	198	22.55		14	182	98	99	139	53	142	53		
Precinct 32 - Absentee Report	878	25	2.85		2	21	7	17	16	6	14	8		
Precinct 32 - Early Vote Report	878	469	53.42		32	434	214	253	317	147	331	134		
Precinct 33 - Mail-In Reporting	128	106	82.81		18	87	33	70	48	52	62	36		
Precinct 34 - Mail-In Reporting	148	131	88.51		12	112	40	88	65	54	74	48		
Precinct 35 - Mail-In Reporting	111	106	95.50		4	102	18	87	41	59	60	44		
Precinct 36 - Mail-In Reporting	132	113	85.61		6	105	32	79	42	68	66	43		
Precinct 37 - Mail-In Reporting	105	88	83.81		5	83	44	44	59	26	67	18		
Precinct 38 - Mail-In Reporting	226	170	75.22		71	93	93	71	123	38	121	40		
Precinct 39 - Mail-In Reporting	135	110	81.48		13	96	57	51	80	25	80	28		
Precinct 40 0040	1315	327	24.87		38	286	134	189	235	83	203	111		
Precinct 40 - Absentee Report	1315	56	4.26		13	43	26	29	40	14	44	9		
Precinct 40 - Early Vote Report	1315	664	50.49		83	580	269	391	434	216	457	190		
Precinct 41 0041	1305	331	25.36		41	285	158	168	232	88	231	84		
Precinct 41 - Absentee Report	1305	59	4.52		16	41	24	32	45	11	41	13		
Precinct 41 - Early Vote Report	1305	667	51.11		107	556	286	378	413	238	431	215		
Precinct Totals	22405	6186	27.61		1190	4911	3203	2909	3948	2050	3974	1972		
Absentee Reporting Totals	22405	934	4.17		246	661	379	529	576	310	631	248		
Early Vote Reporting Totals	22405	10346	46.18		1736	8532	4545	5724	6322	3807	6864	3228		
Mail-In Reporting Totals	1362	1121	82.31		210	884	418	679	638	421	724	340		
Grand Totals	22405	18587	82.96		3382	14988	8545	9841	11484	6588	12193	5788		

140028		ELKO COUNTY ADVISORY QUESTION #1														
	Registration	Ballots Cast	Turnout (%)		YES	NO										
Precinct 1 0001	672	130	19.35		48	78										
Precinct 1 - Absentee Report	672	14	2.08		3	11										
Precinct 1 - Early Vote Report	672	332	49.40		105	218										
Precinct 2 0002	580	145	25.00		51	83										
Precinct 2 - Absentee Report	580	21	3.62		16	5										
Precinct 2 - Early Vote Report	580	278	47.93		89	178										
Precinct 3 0003	633	122	19.27		46	75										
Precinct 3 - Absentee Report	633	45	7.11		22	22										
Precinct 3 - Early Vote Report	633	334	52.76		132	196										
Precinct 4 0004	620	108	17.42		50	55										
Precinct 4 - Absentee Report	620	30	4.84		16	13										
Precinct 4 - Early Vote Report	620	348	56.13		129	211										
Precinct 5 0005	613	101	16.48		31	69										
Precinct 5 - Absentee Report	613	45	7.34		20	24										
Precinct 5 - Early Vote Report	613	338	55.14		135	200										
Precinct 6 0006	675	145	21.48		53	87										
Precinct 6 - Absentee Report	675	15	2.22		5	10										
Precinct 6 - Early Vote Report	675	316	46.81		83	231										
Precinct 7 0007	544	113	20.77		45	62										
Precinct 7 - Absentee Report	544	22	4.04		12	8										
Precinct 7 - Early Vote Report	544	297	54.60		117	177										
Precinct 8 0008	812	152	18.72		63	88										
Precinct 8 - Absentee Report	812	38	4.68		17	20										
Precinct 8 - Early Vote Report	812	442	54.43		176	261										
Precinct 9 0009	537	122	22.72		43	69										
Precinct 9 - Absentee Report	537	26	4.84		11	13										
Precinct 9 - Early Vote Report	537	260	48.42		111	144										
Precinct 10 0010	1038	183	17.63		69	107										
Precinct 10 - Absentee Report	1038	69	6.65		27	37										
Precinct 10 - Early Vote Report	1038	548	52.79		198	335										
Precinct 11 0011	688	146	21.22		51	94										
Precinct 11 - Absentee Report	688	13	1.89		8	4										
Precinct 11 - Early Vote Report	688	302	43.90		110	185										
Precinct 12 0012	1212	263	21.70		98	159										
Precinct 12 - Absentee Report	1212	48	3.96		12	34										
Precinct 12 - Early Vote Report	1212	621	51.24		192	420										
Precinct 13 0013	563	113	20.07		45	67										
Precinct 13 - Absentee Report	563	18	3.20		8	10										
Precinct 13 - Early Vote Report	563	319	56.66		120	196										
Precinct 14 0014	1270	283	22.28		100	176										
Precinct 14 - Absentee Report	1270	41	3.23		26	14										
Precinct 14 - Early Vote Report	1270	705	55.51		252	447										
Precinct 15 0015	525	304	57.90		80	221										
Precinct 15 - Absentee Report	525	9	1.71		0	9										
Precinct 15 - Early Vote Report	525	103	19.62		25	77										
Precinct 16 0016	458	242	52.84		54	187										
Precinct 16 - Absentee Report	458	17	3.71		6	11										
Precinct 16 - Early Vote Report	458	106	23.14		26	79										
Precinct 17 - Mail-In Reporting	15	13	86.67		2	11										
Precinct 18 0018	313	200	63.90		55	140										
Precinct 18 - Absentee Report	313	20	6.39		9	6										
Precinct 18 - Early Vote Report	313	31	9.90		2	29										
Precinct 19 0019	289	174	60.21		54	115										
Precinct 19 - Absentee Report	289	23	7.96		7	15										
Precinct 19 - Early Vote Report	289	28	9.69		6	22										
Precinct 20 0020	740	499	67.43		187	297										
Precinct 20 - Absentee Report	740	26	3.51		13	12										
Precinct 20 - Early Vote Report	740	16	2.16		4	12										
Precinct 21 0021	257	147	57.20		58	83										
Precinct 21 - Absentee Report	257	5	1.95		2	3										

140028	ELKO COUNTY ADVISORY QUESTION #1															
	Registration	Ballots Cast	Turnout (%)		YES	NO										
Precinct 21 - Early Vote Report	257	1	0.39		0	1										
Precinct 22 - 0022	1484	374	25.20		106	261										
Precinct 22 - Absentee Report	1484	77	5.19		26	48										
Precinct 22 - Early Vote Report	1484	756	50.94		198	542										
Precinct 23 - 0023	1550	386	24.90		101	278										
Precinct 23 - Absentee Report	1550	44	2.84		16	26										
Precinct 23 - Early Vote Report	1550	784	50.58		206	561										
Precinct 24 - 0024	949	266	28.03		69	189										
Precinct 24 - Absentee Report	949	28	2.95		6	18										
Precinct 24 - Early Vote Report	949	449	47.31		116	331										
Precinct 25 - 0025	866	231	26.67		56	166										
Precinct 25 - Absentee Report	866	37	4.27		15	21										
Precinct 25 - Early Vote Report	866	425	49.08		128	293										
Precinct 26 - 0026	627	280	44.66		96	173										
Precinct 26 - Absentee Report	627	36	5.74		8	27										
Precinct 26 - Early Vote Report	627	221	35.25		71	146										
Precinct 27 - 0027	392	101	25.77		30	67										
Precinct 27 - Absentee Report	392	27	6.89		9	16										
Precinct 27 - Early Vote Report	392	186	47.45		60	123										
Precinct 28 - Mail-In Reporting	95	87	91.58		25	61										
Precinct 29 - Mail-In Reporting	162	109	67.28		50	55										
Precinct 30 - Mail-In Reporting	55	50	90.91		8	41										
Precinct 31 - Mail-In Reporting	50	38	76.00		11	24										
Precinct 32 - 0032	878	198	22.55		48	144										
Precinct 32 - Absentee Report	878	25	2.85		5	17										
Precinct 32 - Early Vote Report	878	469	53.42		112	352										
Precinct 33 - Mail-In Reporting	128	106	82.81		33	69										
Precinct 34 - Mail-In Reporting	148	131	88.51		24	99										
Precinct 35 - Mail-In Reporting	111	106	95.50		28	77										
Precinct 36 - Mail-In Reporting	132	113	85.61		36	74										
Precinct 37 - Mail-In Reporting	105	88	83.81		22	65										
Precinct 38 - Mail-In Reporting	226	170	75.22		68	95										
Precinct 39 - Mail-In Reporting	135	110	81.48		22	87										
Precinct 40 - 0040	1315	327	24.87		102	218										
Precinct 40 - Absentee Report	1315	56	4.26		15	38										
Precinct 40 - Early Vote Report	1315	664	50.49		164	489										
Precinct 41 - 0041	1305	331	25.36		96	227										
Precinct 41 - Absentee Report	1305	59	4.52		17	39										
Precinct 41 - Early Vote Report	1305	667	51.11		192	461										
Precinct Totals	22405	6186	27.61		1985	4035										
Absentee Reporting Totals	22405	934	4.17		357	531										
Early Vote Reporting Totals	22405	10346	46.18		3259	6917										
Mail-in Reporting Totals	1362	1121	82.31		329	758										
Grand Totals	22405	18587	82.96		5930	12241										