

Summary Results Report  
General November 4 2025  
November 4 2025

Statistics	TOTAL	Election Day	Absentee /Mail-in Ballots	Provision al
Election Day Precincts Reporting	41 of 41	41	0	41
Precincts Complete	0 of 41	0	0	41
Precincts Partially Reported	41 of 41	41	0	0
Absentee/ Early Precincts Reporting	41 of 41	0	41	0
Registered Voters - Total	26,541			
Ballots Cast - Total	10,713	8,903	1,804	6
Ballots Cast - Blank	3	1	2	0
Voter Turnout - Total	40.36%			

**JUDGE OF THE SUPERIOR COURT**

Vote For 1

	TOTAL	VOTE %		Election Day	Absentee /Mail-in Ballots	Provisional
REP Maria Battista	7,230	69.73%	<div><div></div></div>	6,500	726	4
DEM Brandon Neuman	2,936	28.32%	<div><div></div></div>	1,964	970	2
LBR Daniel Wassmer	194	1.87%	<div><div></div></div>	154	40	0
Write-In Totals	9	0.09%	<div><div></div></div>	9	0	0
Not Assigned	9	0.09%	<div><div></div></div>	9	0	0
Total Votes Cast	10,369	100.00%	<div><div></div></div>	8,627	1,736	6
Contest Totals	10,713			8,903	1,804	6
Precincts Reporting	41 of 41					

**JUDGE OF THE COMMONWEALTH COURT**

Vote For 1

	TOTAL	VOTE %		Election Day	Absentee /Mail-in Ballots	Provisional
REP Matt Wolford	7,345	70.97%	<div><div></div></div>	6,588	753	4
DEM Stella Tsai	2,998	28.97%	<div><div></div></div>	2,013	983	2
Write-In Totals	7	0.07%	<div><div></div></div>	7	0	0
Not Assigned	7	0.07%	<div><div></div></div>	7	0	0
Total Votes Cast	10,350	100.00%	<div><div></div></div>	8,608	1,736	6
Contest Totals	10,713			8,903	1,804	6
Precincts Reporting	41 of 41					

**PROTHONOTARY AND CLERK OF COURTS**

Vote For 1

	TOTAL	VOTE %		Election Day	Absentee /Mail-in Ballots	Provisional
D/R Heather A Lundgren	8,770	92.34%	<div><div></div></div>	7,272	1,492	6
Write-In Totals	727	7.66%	<div><div></div></div>	646	81	0
Not Assigned	727	7.66%	<div><div></div></div>	646	81	0
Total Votes Cast	9,497	100.00%	<div><div></div></div>	7,918	1,573	6
Contest Totals	10,713			8,903	1,804	6
Precincts Reporting	41 of 41					

**SHERIFF**

Vote For 1

	TOTAL	VOTE %		Election Day	Absentee /Mail-in Ballots	Provisional
D/R Frank Levindoski	9,757	98.93%	<div><div></div></div>	8,151	1,600	6
Write-In Totals	106	1.07%	<div><div></div></div>	95	11	0
Not Assigned	106	1.07%	<div><div></div></div>	95	11	0
Total Votes Cast	9,863	100.00%	<div><div></div></div>	8,246	1,611	6
Contest Totals	10,713			8,903	1,804	6
Precincts Reporting	41 of 41					

Summary Results Report  
General November 4 2025  
November 4 2025

OFFICIAL RESULTS

Tioga County

**COUNTY TREASURER**

Vote For 1

	TOTAL	VOTE %		Election Day	Absentee /Mail-in Ballots	Provisional
D/R Kera L Hackett	9,493	99.55%	<div><div></div></div>	7,930	1,557	6
Write-In Totals	43	0.45%	<div><div></div></div>	32	11	0
Not Assigned	43	0.45%	<div><div></div></div>	32	11	0
Total Votes Cast	9,536	100.00%	<div><div></div></div>	7,962	1,568	6
Contest Totals	10,713			8,903	1,804	6
Precincts Reporting	41 of 41					

**MAGISTERIAL DISTRICT JUDGE 04-3-03**

Vote For 1

	TOTAL	VOTE %		Election Day	Absentee /Mail-in Ballots	Provisional
D/R Tiffany L Cummings	2,727	98.91%	<div><div></div></div>	2,319	407	1
Write-In Totals	30	1.09%	<div><div></div></div>	27	3	0
Not Assigned	30	1.09%	<div><div></div></div>	27	3	0
Total Votes Cast	2,757	100.00%	<div><div></div></div>	2,346	410	1
Contest Totals	3,149			2,685	463	1
Precincts Reporting	12 of 12					

**SUPERVISOR Bloss Township 6yr**

Vote For 1

	TOTAL	VOTE %		Election Day	Absentee /Mail-in Ballots	Provisional
REP Robert F Harzinski	89	86.41%	<div><div></div></div>	83	6	0
Write-In Totals	14	13.59%	<div><div></div></div>	13	1	0
Not Assigned	14	13.59%	<div><div></div></div>	13	1	0
Total Votes Cast	103	100.00%	<div><div></div></div>	96	7	0
Contest Totals	125			115	10	0
Precincts Reporting	1 of 1					

**SUPERVISOR Brookfield Township 6yr**

Vote For 1

	TOTAL	VOTE %		Election Day	Absentee /Mail-in Ballots	Provisional
REP Jared Clark	92	92.00%	<div><div></div></div>	82	10	0
Write-In Totals	8	8.00%	<div><div></div></div>	6	2	0
Not Assigned	8	8.00%	<div><div></div></div>	6	2	0
Total Votes Cast	100	100.00%	<div><div></div></div>	88	12	0
Contest Totals	117			97	20	0
Precincts Reporting	1 of 1					

Summary Results Report  
General November 4 2025  
November 4 2025

OFFICIAL RESULTS

Tioga County

**SUPERVISOR Charleston Township 6yr**

Vote For 1

	TOTAL	VOTE %		Election Day	Absentee /Mail-in Ballots	Provisional
D/R Gary D Phelps	785	83.69%	<div><div></div></div>	586	199	0
Write-In Totals	153	16.31%	<div><div></div></div>	139	14	0
Not Assigned	153	16.31%	<div><div></div></div>	139	14	0
Total Votes Cast	938	100.00%	<div><div></div></div>	725	213	0
Contest Totals	1,083			815	268	0
Precincts Reporting	1 of 1					

**SUPERVISOR Chatham Township 6yr**

Vote For 1

	TOTAL	VOTE %		Election Day	Absentee /Mail-in Ballots	Provisional
REP Chad M Smeltz	174	98.86%	<div><div></div></div>	159	15	0
Write-In Totals	2	1.14%	<div><div></div></div>	0	2	0
Not Assigned	2	1.14%	<div><div></div></div>	0	2	0
Total Votes Cast	176	100.00%	<div><div></div></div>	159	17	0
Contest Totals	190			165	25	0
Precincts Reporting	1 of 1					

**SUPERVISOR Clymer Township 6yr**

Vote For 1

	TOTAL	VOTE %		Election Day	Absentee /Mail-in Ballots	Provisional
Write-In: Terry Patterson	32	68.09%	<div><div></div></div>	32	0	0
Write-In: Phillip Druck	10	21.28%	<div><div></div></div>	8	2	0
Write-In Totals	47	100.00%	<div><div></div></div>	45	2	0
Not Assigned	5	10.64%	<div><div></div></div>	5	0	0
Total Votes Cast	47	100.00%	<div><div></div></div>	45	2	0
Contest Totals	179			159	20	0
Precincts Reporting	1 of 1					

**SUPERVISOR Covington Township 6yr**

Vote For 1

	TOTAL	VOTE %		Election Day	Absentee /Mail-in Ballots	Provisional
REP Stuart Lisowski	243	97.98%	<div><div></div></div>	217	26	0
Write-In Totals	5	2.02%	<div><div></div></div>	5	0	0
Not Assigned	5	2.02%	<div><div></div></div>	5	0	0
Total Votes Cast	248	100.00%	<div><div></div></div>	222	26	0
Contest Totals	286			255	31	0
Precincts Reporting	1 of 1					

Summary Results Report  
General November 4 2025  
November 4 2025

OFFICIAL RESULTS

Tioga County

**SUPERVISOR Deerfield Township 6yr**

Vote For 1

	TOTAL	VOTE %		Election Day	Absentee /Mail-in Ballots	Provisional
REP Lorry Butler	161	95.83%	<div><div></div></div>	144	17	0
Write-In Totals	7	4.17%	<div><div></div></div>	7	0	0
Not Assigned	7	4.17%	<div><div></div></div>	7	0	0
Total Votes Cast	168	100.00%	<div><div></div></div>	151	17	0
Contest Totals	181			157	24	0
Precincts Reporting	1 of 1					

**SUPERVISOR Delmar Township North 6yr**

Vote For 1

	TOTAL	VOTE %		Election Day	Absentee /Mail-in Ballots	Provisional
REP Garry L Clark	363	61.84%	<div><div></div></div>	306	57	0
DEM Terry Davis	221	37.65%	<div><div></div></div>	123	98	0
Write-In Totals	3	0.51%	<div><div></div></div>	3	0	0
Not Assigned	3	0.51%	<div><div></div></div>	3	0	0
Total Votes Cast	587	100.00%	<div><div></div></div>	432	155	0
Contest Totals	597			441	156	0
Precincts Reporting	1 of 1					

**SUPERVISOR Delmar Township South 6yr**

Vote For 1

	TOTAL	VOTE %		Election Day	Absentee /Mail-in Ballots	Provisional
REP Garry L Clark	188	70.68%	<div><div></div></div>	162	26	0
DEM Terry Davis	78	29.32%	<div><div></div></div>	51	27	0
Write-In Totals	0	0.00%	<div><div></div></div>	0	0	0
Not Assigned	0	0.00%	<div><div></div></div>	0	0	0
Total Votes Cast	266	100.00%	<div><div></div></div>	213	53	0
Contest Totals	273			220	53	0
Precincts Reporting	1 of 1					

**SUPERVISOR Duncan Township 6yr**

Vote For 1

	TOTAL	VOTE %		Election Day	Absentee /Mail-in Ballots	Provisional
Write-In: Timothy Catalano	40	51.28%	<div><div></div></div>	39	1	0
REP Larry D Stewart	38	48.72%	<div><div></div></div>	29	8	1
Write-In Totals	40	51.28%	<div><div></div></div>	39	1	0
Not Assigned	0	0.00%	<div><div></div></div>	0	0	0
Total Votes Cast	78	100.00%	<div><div></div></div>	68	9	1
Contest Totals	86			74	11	1
Precincts Reporting	1 of 1					

Summary Results Report  
General November 4 2025  
November 4 2025

OFFICIAL RESULTS

Tioga County

**SUPERVISOR Elk Township 6yr**

Vote For 1

	TOTAL	VOTE %		Election Day	Absentee /Mail-in Ballots	Provisional
Write-In: Craig Unger	6	75.00%	<div><div></div></div>	6	0	0
Write-In Totals	8	100.00%	<div><div></div></div>	8	0	0
Not Assigned	2	25.00%	<div><div></div></div>	2	0	0
Total Votes Cast	8	100.00%	<div><div></div></div>	8	0	0
Contest Totals	15			14	1	0
Precincts Reporting	1 of 1					

**SUPERVISOR Farmington Township 6yr**

Vote For 1

	TOTAL	VOTE %		Election Day	Absentee /Mail-in Ballots	Provisional
REP Joseph H Farris	138	97.87%	<div><div></div></div>	124	14	0
Write-In Totals	3	2.13%	<div><div></div></div>	3	0	0
Not Assigned	3	2.13%	<div><div></div></div>	3	0	0
Total Votes Cast	141	100.00%	<div><div></div></div>	127	14	0
Contest Totals	182			163	19	0
Precincts Reporting	1 of 1					

**SUPERVISOR Gaines Township 6yr**

Vote For 1

	TOTAL	VOTE %		Election Day	Absentee /Mail-in Ballots	Provisional
Write-In: Kevin Sykora	6	25.00%	<div><div></div></div>	5	1	0
Write-In: Jeremy McLamb	5	20.83%	<div><div></div></div>	5	0	0
Write-In Totals	24	100.00%	<div><div></div></div>	17	7	0
Not Assigned	13	54.17%	<div><div></div></div>	7	6	0
Total Votes Cast	24	100.00%	<div><div></div></div>	17	7	0
Contest Totals	171			136	35	0
Precincts Reporting	1 of 1					

**SUPERVISOR Hamilton Township 6yr**

Vote For 1

	TOTAL	VOTE %		Election Day	Absentee /Mail-in Ballots	Provisional
REP Carl N Olson Jr.	103	98.10%	<div><div></div></div>	96	7	0
Write-In Totals	2	1.90%	<div><div></div></div>	1	1	0
Not Assigned	2	1.90%	<div><div></div></div>	1	1	0
Total Votes Cast	105	100.00%	<div><div></div></div>	97	8	0
Contest Totals	118			104	14	0
Precincts Reporting	1 of 1					

Summary Results Report  
General November 4 2025  
November 4 2025

OFFICIAL RESULTS

Tioga County

**SUPERVISOR Jackson Township 6yr**

Vote For 1

	TOTAL	VOTE %		Election Day	Absentee /Mail-in Ballots	Provisional
REP Macory D Button	397	97.54%	<div><div></div></div>	342	54	1
Write-In Totals	10	2.46%	<div><div></div></div>	9	1	0
Not Assigned	10	2.46%	<div><div></div></div>	9	1	0
Total Votes Cast	407	100.00%	<div><div></div></div>	351	55	1
Contest Totals	464			382	81	1
Precincts Reporting	1 of 1					

**SUPERVISOR Lawrence Township 6yr**

Vote For 1

	TOTAL	VOTE %		Election Day	Absentee /Mail-in Ballots	Provisional
REP Dirk Dhaene	300	100.00%	<div><div></div></div>	254	46	0
Write-In Totals	0	0.00%	<div><div></div></div>	0	0	0
Not Assigned	0	0.00%	<div><div></div></div>	0	0	0
Total Votes Cast	300	100.00%	<div><div></div></div>	254	46	0
Contest Totals	325			275	50	0
Precincts Reporting	1 of 1					

**SUPERVISOR Liberty Township 6yr**

Vote For 1

	TOTAL	VOTE %		Election Day	Absentee /Mail-in Ballots	Provisional
REP Ernest P Norman	260	94.20%	<div><div></div></div>	230	30	0
Write-In Totals	16	5.80%	<div><div></div></div>	12	4	0
Not Assigned	16	5.80%	<div><div></div></div>	12	4	0
Total Votes Cast	276	100.00%	<div><div></div></div>	242	34	0
Contest Totals	306			263	43	0
Precincts Reporting	1 of 1					

**SUPERVISOR Middlebury Township 6yr**

Vote For 1

	TOTAL	VOTE %		Election Day	Absentee /Mail-in Ballots	Provisional
REP Kyle K Owlett	254	66.15%	<div><div></div></div>	227	27	0
Write-In Totals	130	33.85%	<div><div></div></div>	119	11	0
Not Assigned	130	33.85%	<div><div></div></div>	119	11	0
Total Votes Cast	384	100.00%	<div><div></div></div>	346	38	0
Contest Totals	429			377	52	0
Precincts Reporting	1 of 1					

Summary Results Report  
General November 4 2025  
November 4 2025

OFFICIAL RESULTS

Tioga County

**SUPERVISOR Morris Township 6yr**

Vote For 1

	TOTAL	VOTE %		Election Day	Absentee /Mail-in Ballots	Provisional
REP Joseph T Bohnert	170	97.14%	<div><div></div></div>	147	23	0
Write-In Totals	5	2.86%	<div><div></div></div>	4	1	0
Not Assigned	5	2.86%	<div><div></div></div>	4	1	0
Total Votes Cast	175	100.00%	<div><div></div></div>	151	24	0
Contest Totals	194			167	27	0
Precincts Reporting	1 of 1					

**SUPERVISOR Nelson Township 6yr**

Vote For 1

	TOTAL	VOTE %		Election Day	Absentee /Mail-in Ballots	Provisional
REP Terri L Card	57	62.64%	<div><div></div></div>	52	5	0
Write-In Totals	34	37.36%	<div><div></div></div>	32	2	0
Not Assigned	34	37.36%	<div><div></div></div>	32	2	0
Total Votes Cast	91	100.00%	<div><div></div></div>	84	7	0
Contest Totals	119			106	13	0
Precincts Reporting	1 of 1					

**SUPERVISOR Osceola Township 6yr**

Vote For 1

	TOTAL	VOTE %		Election Day	Absentee /Mail-in Ballots	Provisional
CON Bob Goodrich	87	93.55%	<div><div></div></div>	80	7	0
Write-In Totals	6	6.45%	<div><div></div></div>	6	0	0
Not Assigned	6	6.45%	<div><div></div></div>	6	0	0
Total Votes Cast	93	100.00%	<div><div></div></div>	86	7	0
Contest Totals	113			106	7	0
Precincts Reporting	1 of 1					

**SUPERVISOR Putnam Township 6yr**

Vote For 1

	TOTAL	VOTE %		Election Day	Absentee /Mail-in Ballots	Provisional
Write-In: Charles Irwin	6	75.00%	<div><div></div></div>	6	0	0
Write-In Totals	8	100.00%	<div><div></div></div>	8	0	0
Not Assigned	2	25.00%	<div><div></div></div>	2	0	0
Total Votes Cast	8	100.00%	<div><div></div></div>	8	0	0
Contest Totals	105			95	10	0
Precincts Reporting	1 of 1					



Summary Results Report  
General November 4 2025  
November 4 2025

OFFICIAL RESULTS

Tioga County

**SUPERVISOR Richmond Township 6yr**

Vote For 1

	TOTAL	VOTE %		Election Day	Absentee /Mail-in Ballots	Provisional
REP Jeffrey Martin	535	99.07%	<div><div></div></div>	437	98	0
Write-In Totals	5	0.93%	<div><div></div></div>	5	0	0
Not Assigned	5	0.93%	<div><div></div></div>	5	0	0
Total Votes Cast	540	100.00%	<div><div></div></div>	442	98	0
Contest Totals	619			494	125	0
Precincts Reporting	1 of 1					

**SUPERVISOR Rutland Township 6yr**

Vote For 1

	TOTAL	VOTE %		Election Day	Absentee /Mail-in Ballots	Provisional
REP Keith Robbins	173	95.05%	<div><div></div></div>	155	18	0
Write-In Totals	9	4.95%	<div><div></div></div>	8	1	0
Not Assigned	9	4.95%	<div><div></div></div>	8	1	0
Total Votes Cast	182	100.00%	<div><div></div></div>	163	19	0
Contest Totals	220			194	26	0
Precincts Reporting	1 of 1					

**SUPERVISOR Shippen Township 6yr**

Vote For 1

	TOTAL	VOTE %		Election Day	Absentee /Mail-in Ballots	Provisional
REP Gene Bush	88	97.78%	<div><div></div></div>	79	9	0
Write-In Totals	2	2.22%	<div><div></div></div>	2	0	0
Not Assigned	2	2.22%	<div><div></div></div>	2	0	0
Total Votes Cast	90	100.00%	<div><div></div></div>	81	9	0
Contest Totals	118			100	18	0
Precincts Reporting	1 of 1					

**SUPERVISOR Sullivan Township 6yr**

Vote For 1

	TOTAL	VOTE %		Election Day	Absentee /Mail-in Ballots	Provisional
REP Raymond Schrader	377	98.18%	<div><div></div></div>	335	42	0
Write-In Totals	7	1.82%	<div><div></div></div>	6	1	0
Not Assigned	7	1.82%	<div><div></div></div>	6	1	0
Total Votes Cast	384	100.00%	<div><div></div></div>	341	43	0
Contest Totals	428			370	58	0
Precincts Reporting	1 of 1					

Summary Results Report  
General November 4 2025  
November 4 2025

OFFICIAL RESULTS

Tioga County

**SUPERVISOR Tioga Township 6yr**

Vote For 1

	TOTAL	VOTE %		Election Day	Absentee /Mail-in Ballots	Provisional
D/R Eric Lavancher	179	98.90%	<div><div></div></div>	154	25	0
Write-In Totals	2	1.10%	<div><div></div></div>	2	0	0
Not Assigned	2	1.10%	<div><div></div></div>	2	0	0
Total Votes Cast	181	100.00%	<div><div></div></div>	156	25	0
Contest Totals	201			175	26	0
Precincts Reporting	1 of 1					

**SUPERVISOR Union Township 6yr**

Vote For 1

	TOTAL	VOTE %		Election Day	Absentee /Mail-in Ballots	Provisional
REP Bill Davy	143	91.08%	<div><div></div></div>	127	16	0
Write-In Totals	14	8.92%	<div><div></div></div>	14	0	0
Not Assigned	14	8.92%	<div><div></div></div>	14	0	0
Total Votes Cast	157	100.00%	<div><div></div></div>	141	16	0
Contest Totals	208			185	23	0
Precincts Reporting	1 of 1					

**SUPERVISOR Ward Township 6yr**

Vote For 1

	TOTAL	VOTE %		Election Day	Absentee /Mail-in Ballots	Provisional
REP Raymond R Powley	56	100.00%	<div><div></div></div>	45	11	0
Write-In Totals	0	0.00%	<div><div></div></div>	0	0	0
Not Assigned	0	0.00%	<div><div></div></div>	0	0	0
Total Votes Cast	56	100.00%	<div><div></div></div>	45	11	0
Contest Totals	64			53	11	0
Precincts Reporting	1 of 1					

**SUPERVISOR Westfield Township 6yr**

Vote For 1

	TOTAL	VOTE %		Election Day	Absentee /Mail-in Ballots	Provisional
REP John Painter	171	98.84%	<div><div></div></div>	153	18	0
Write-In Totals	2	1.16%	<div><div></div></div>	2	0	0
Not Assigned	2	1.16%	<div><div></div></div>	2	0	0
Total Votes Cast	173	100.00%	<div><div></div></div>	155	18	0
Contest Totals	196			170	26	0
Precincts Reporting	1 of 1					

Summary Results Report  
General November 4 2025  
November 4 2025

OFFICIAL RESULTS

Tioga County

**SUPERVISOR Bloss Township 2yr**

Vote For 1

	TOTAL	VOTE %		Election Day	Absentee /Mail-in Ballots	Provisional
DEM Raymond Sherant	96	96.97%	<div><div></div></div>	90	6	0
Write-In Totals	3	3.03%	<div><div></div></div>	3	0	0
Not Assigned	3	3.03%	<div><div></div></div>	3	0	0
Total Votes Cast	99	100.00%	<div><div></div></div>	93	6	0
Contest Totals	125			115	10	0
Precincts Reporting	1 of 1					

**SUPERVISOR Farmington Township 2yr**

Vote For 1

	TOTAL	VOTE %		Election Day	Absentee /Mail-in Ballots	Provisional
REP John R Bledsoe Sr.	127	93.38%	<div><div></div></div>	114	13	0
Write-In Totals	9	6.62%	<div><div></div></div>	9	0	0
Not Assigned	9	6.62%	<div><div></div></div>	9	0	0
Total Votes Cast	136	100.00%	<div><div></div></div>	123	13	0
Contest Totals	182			163	19	0
Precincts Reporting	1 of 1					

**MAYOR Blossburg Borough**

Vote For 1

	TOTAL	VOTE %		Election Day	Absentee /Mail-in Ballots	Provisional
REP Tim Martin	410	99.27%	<div><div></div></div>	365	45	0
Write-In Totals	3	0.73%	<div><div></div></div>	1	2	0
Not Assigned	3	0.73%	<div><div></div></div>	1	2	0
Total Votes Cast	413	100.00%	<div><div></div></div>	366	47	0
Contest Totals	434			385	49	0
Precincts Reporting	1 of 1					

**MAYOR Elkland Borough**

Vote For 1

	TOTAL	VOTE %		Election Day	Absentee /Mail-in Ballots	Provisional
D/R Scott Tanner	266	85.81%	<div><div></div></div>	227	39	0
Write-In Totals	44	14.19%	<div><div></div></div>	38	6	0
Not Assigned	44	14.19%	<div><div></div></div>	38	6	0
Total Votes Cast	310	100.00%	<div><div></div></div>	265	45	0
Contest Totals	400			341	59	0
Precincts Reporting	1 of 1					

Summary Results Report  
General November 4 2025  
November 4 2025

OFFICIAL RESULTS

Tioga County

**MAYOR Knoxville Borough**

Vote For 1

	TOTAL	VOTE %		Election Day	Absentee /Mail-in Ballots	Provisional
DEM Gordon D Price	109	96.46%	<div><div></div></div>	98	10	1
Write-In Totals	4	3.54%	<div><div></div></div>	4	0	0
Not Assigned	4	3.54%	<div><div></div></div>	4	0	0
Total Votes Cast	113	100.00%	<div><div></div></div>	102	10	1
Contest Totals	132			120	11	1
Precincts Reporting	1 of 1					

**MAYOR Lawrenceville Borough**

Vote For 1

	TOTAL	VOTE %		Election Day	Absentee /Mail-in Ballots	Provisional
REP Kris S Davis	111	94.07%	<div><div></div></div>	101	10	0
Write-In Totals	7	5.93%	<div><div></div></div>	7	0	0
Not Assigned	7	5.93%	<div><div></div></div>	7	0	0
Total Votes Cast	118	100.00%	<div><div></div></div>	108	10	0
Contest Totals	136			119	17	0
Precincts Reporting	1 of 1					

**MAYOR Liberty Borough**

Vote For 1

	TOTAL	VOTE %		Election Day	Absentee /Mail-in Ballots	Provisional
Write-In: Darrie Mase	28	84.85%	<div><div></div></div>	27	1	0
Write-In Totals	33	100.00%	<div><div></div></div>	31	2	0
Not Assigned	5	15.15%	<div><div></div></div>	4	1	0
Total Votes Cast	33	100.00%	<div><div></div></div>	31	2	0
Contest Totals	76			69	7	0
Precincts Reporting	1 of 1					

**MAYOR Mansfield Borough**

Vote For 1

	TOTAL	VOTE %		Election Day	Absentee /Mail-in Ballots	Provisional
DEM Kathryn G Barrett	396	96.59%	<div><div></div></div>	309	86	1
Write-In Totals	14	3.41%	<div><div></div></div>	13	1	0
Not Assigned	14	3.41%	<div><div></div></div>	13	1	0
Total Votes Cast	410	100.00%	<div><div></div></div>	322	87	1
Contest Totals	500			396	103	1
Precincts Reporting	1 of 1					

Summary Results Report  
General November 4 2025  
November 4 2025

OFFICIAL RESULTS

Tioga County

**MAYOR Roseville Borough**

Vote For 1

	TOTAL	VOTE %		Election Day	Absentee /Mail-in Ballots	Provisional
Write-In: Jeffery Kennedy	9	81.82%	<div><div></div></div>	9	0	0
Write-In Totals	11	100.00%	<div><div></div></div>	11	0	0
Not Assigned	2	18.18%	<div><div></div></div>	2	0	0
Total Votes Cast	11	100.00%	<div><div></div></div>	11	0	0
Contest Totals	42			39	3	0
Precincts Reporting	1 of 1					

**MAYOR Tioga Borough**

Vote For 1

	TOTAL	VOTE %		Election Day	Absentee /Mail-in Ballots	Provisional
REP David T Wilcox	75	78.12%	<div><div></div></div>	66	9	0
Write-In Totals	21	21.88%	<div><div></div></div>	14	7	0
Not Assigned	21	21.88%	<div><div></div></div>	14	7	0
Total Votes Cast	96	100.00%	<div><div></div></div>	80	16	0
Contest Totals	112			93	19	0
Precincts Reporting	1 of 1					

**MAYOR Wellsboro Borough Ward One**

Vote For 1

	TOTAL	VOTE %		Election Day	Absentee /Mail-in Ballots	Provisional
REP Craig West	328	93.45%	<div><div></div></div>	274	54	0
Write-In Totals	23	6.55%	<div><div></div></div>	15	8	0
Not Assigned	23	6.55%	<div><div></div></div>	15	8	0
Total Votes Cast	351	100.00%	<div><div></div></div>	289	62	0
Contest Totals	452			362	90	0
Precincts Reporting	1 of 1					

**MAYOR Wellsboro Borough Ward Two**

Vote For 1

	TOTAL	VOTE %		Election Day	Absentee /Mail-in Ballots	Provisional
REP Craig West	388	93.05%	<div><div></div></div>	300	86	2
Write-In Totals	29	6.95%	<div><div></div></div>	23	6	0
Not Assigned	29	6.95%	<div><div></div></div>	23	6	0
Total Votes Cast	417	100.00%	<div><div></div></div>	323	92	2
Contest Totals	552			411	139	2
Precincts Reporting	1 of 1					

Summary Results Report  
General November 4 2025  
November 4 2025

OFFICIAL RESULTS

Tioga County

**MAYOR Westfield Borough**

Vote For 1

	TOTAL	VOTE %		Election Day	Absentee /Mail-in Ballots	Provisional
REP Faun James	153	97.45%	<div><div></div></div>	132	21	0
Write-In Totals	4	2.55%	<div><div></div></div>	2	2	0
Not Assigned	4	2.55%	<div><div></div></div>	2	2	0
Total Votes Cast	157	100.00%	<div><div></div></div>	134	23	0
Contest Totals	165			141	24	0
Precincts Reporting	1 of 1					

**MEMBER OF COUNCIL Blossburg Borough 4yr**

Vote For 4

	TOTAL	VOTE %		Election Day	Absentee /Mail-in Ballots	Provisional
REP Kenneth Johnson	334	25.61%	<div><div></div></div>	295	39	0
REP Frank A Higgins Jr.	326	25.00%	<div><div></div></div>	286	40	0
REP Kallie R Wickman	312	23.93%	<div><div></div></div>	274	38	0
REP Jolene Hall	309	23.70%	<div><div></div></div>	274	35	0
Write-In Totals	23	1.76%	<div><div></div></div>	15	8	0
Not Assigned	23	1.76%	<div><div></div></div>	15	8	0
Total Votes Cast	1,304	100.00%	<div><div></div></div>	1,144	160	0
Contest Totals	1,736			1,540	196	0
Precincts Reporting	1 of 1					

**MEMBER OF COUNCIL Elkland Borough 4yr**

Vote For 4

	TOTAL	VOTE %		Election Day	Absentee /Mail-in Ballots	Provisional
Write-In: William Hall	192	15.78%	<div><div></div></div>	184	8	0
D/R Mark Goodrich	168	13.80%	<div><div></div></div>	138	30	0
D/R Glenda Rae Marzo-Burton	162	13.31%	<div><div></div></div>	129	33	0
REP Steven E Carman	124	10.19%	<div><div></div></div>	102	22	0
Write-In: Joshua Kohut	124	10.19%	<div><div></div></div>	123	1	0
Write-In: Peter VanGorden	121	9.94%	<div><div></div></div>	120	1	0
D/R June Ann Woodard	120	9.86%	<div><div></div></div>	96	24	0
Write-In: Mike Allen	77	6.33%	<div><div></div></div>	76	1	0
Write-In: Terry Wells	60	4.93%	<div><div></div></div>	54	6	0
Write-In Totals	643	52.83%	<div><div></div></div>	618	25	0
Not Assigned	69	5.67%	<div><div></div></div>	61	8	0
Total Votes Cast	1,217	100.00%	<div><div></div></div>	1,083	134	0
Contest Totals	1,600			1,364	236	0
Precincts Reporting	1 of 1					

Summary Results Report  
General November 4 2025  
November 4 2025

OFFICIAL RESULTS

Tioga County

**MEMBER OF COUNCIL Liberty Borough 4yr**

Vote For 4

	TOTAL	VOTE %		Election Day	Absentee /Mail-in Ballots	Provisional
REP Kevin Alexander	49	28.49%	<div><div></div></div>	46	3	0
REP Staci Speary	43	25.00%	<div><div></div></div>	38	5	0
REP Brian Ferris	36	20.93%	<div><div></div></div>	33	3	0
Write-In: Tracy Gregory	17	9.88%	<div><div></div></div>	17	0	0
Write-In Totals	44	25.58%	<div><div></div></div>	41	3	0
Not Assigned	27	15.70%	<div><div></div></div>	24	3	0
Total Votes Cast	172	100.00%	<div><div></div></div>	158	14	0
Contest Totals	304			276	28	0
Precincts Reporting	1 of 1					

**MEMBER OF COUNCIL Westfield Borough 4yr**

Vote For 4

	TOTAL	VOTE %		Election Day	Absentee /Mail-in Ballots	Provisional
REP Michael James	133	42.90%	<div><div></div></div>	118	15	0
REP Holly S Zengerle	123	39.68%	<div><div></div></div>	107	16	0
Write-In: Roger Watkins	20	6.45%	<div><div></div></div>	19	1	0
Write-In: Derek Eldridge	10	3.23%	<div><div></div></div>	10	0	0
Write-In Totals	54	17.42%	<div><div></div></div>	50	4	0
Not Assigned	24	7.74%	<div><div></div></div>	21	3	0
Total Votes Cast	310	100.00%	<div><div></div></div>	275	35	0
Contest Totals	660			564	96	0
Precincts Reporting	1 of 1					

**MEMBER OF COUNCIL Knoxville Borough 4yr**

Vote For 3

	TOTAL	VOTE %		Election Day	Absentee /Mail-in Ballots	Provisional
REP Max R Clark	81	29.14%	<div><div></div></div>	76	5	0
DEM Gwen Button	74	26.62%	<div><div></div></div>	66	7	1
DEM Carl E Cox	69	24.82%	<div><div></div></div>	60	8	1
REP Vicki L Willis	53	19.06%	<div><div></div></div>	49	3	1
Write-In Totals	1	0.36%	<div><div></div></div>	1	0	0
Not Assigned	1	0.36%	<div><div></div></div>	1	0	0
Total Votes Cast	278	100.00%	<div><div></div></div>	252	23	3
Contest Totals	396			360	33	3
Precincts Reporting	1 of 1					

Summary Results Report  
General November 4 2025  
November 4 2025

OFFICIAL RESULTS

Tioga County

**MEMBER OF COUNCIL Lawrenceville Borough 4yr**

Vote For 3

	TOTAL	VOTE %		Election Day	Absentee /Mail-in Ballots	Provision al
REP Larry Barnes	99	33.45%	<div><div></div></div>	88	11	0
REP Cynthia Burrows	91	30.74%	<div><div></div></div>	83	8	0
D/R Anneliese Hotelling	80	27.03%	<div><div></div></div>	70	10	0
Write-In Totals	26	8.78%	<div><div></div></div>	23	3	0
Not Assigned	26	8.78%	<div><div></div></div>	23	3	0
Total Votes Cast	296	100.00%	<div><div></div></div>	264	32	0
Contest Totals	408			357	51	0
Precincts Reporting	1 of 1					

**MEMBER OF COUNCIL Mansfield 4yr**

Vote For 3

	TOTAL	VOTE %		Election Day	Absentee /Mail-in Ballots	Provision al
DEM William Schlosser	347	35.85%	<div><div></div></div>	263	83	1
DEM Nichole Book	305	31.51%	<div><div></div></div>	227	77	1
DEM Adrienne McEvoy	284	29.34%	<div><div></div></div>	208	75	1
Write-In Totals	32	3.31%	<div><div></div></div>	29	3	0
Not Assigned	32	3.31%	<div><div></div></div>	29	3	0
Total Votes Cast	968	100.00%	<div><div></div></div>	727	238	3
Contest Totals	1,500			1,188	309	3
Precincts Reporting	1 of 1					

**MEMBER OF COUNCIL Roseville Borough 4yr**

Vote For 3

	TOTAL	VOTE %		Election Day	Absentee /Mail-in Ballots	Provision al
REP Franklin Pilling	35	36.84%	<div><div></div></div>	34	1	0
REP Dale McKay	30	31.58%	<div><div></div></div>	30	0	0
REP Michael Bergstrom	28	29.47%	<div><div></div></div>	27	1	0
Write-In Totals	2	2.11%	<div><div></div></div>	2	0	0
Not Assigned	2	2.11%	<div><div></div></div>	2	0	0
Total Votes Cast	95	100.00%	<div><div></div></div>	93	2	0
Contest Totals	126			117	9	0
Precincts Reporting	1 of 1					



Summary Results Report  
General November 4 2025  
November 4 2025

OFFICIAL RESULTS

Tioga County

**MEMBER OF COUNCIL Tioga Borough 4yr**

Vote For 3

	TOTAL	VOTE %		Election Day	Absentee /Mail-in Ballots	Provisional
REP William Preston	85	59.03%	<div><div></div></div>	76	9	0
Write-In: Joshua Kendrick	21	14.58%	<div><div></div></div>	21	0	0
Write-In: Thomas Stafford	16	11.11%	<div><div></div></div>	16	0	0
Write-In Totals	59	40.97%	<div><div></div></div>	51	8	0
Not Assigned	22	15.28%	<div><div></div></div>	14	8	0
Total Votes Cast	144	100.00%	<div><div></div></div>	127	17	0
Contest Totals	336			279	57	0
Precincts Reporting	1 of 1					

**MEMBER OF COUNCIL Wellsboro Borough Ward Two 4yr**

Vote For 2

	TOTAL	VOTE %		Election Day	Absentee /Mail-in Ballots	Provisional
REP Matthew S DeCamp	371	54.16%	<div><div></div></div>	298	71	2
DEM Rachel Smith	302	44.09%	<div><div></div></div>	209	93	0
Write-In Totals	12	1.75%	<div><div></div></div>	8	4	0
Not Assigned	12	1.75%	<div><div></div></div>	8	4	0
Total Votes Cast	685	100.00%	<div><div></div></div>	515	168	2
Contest Totals	1,104			822	278	4
Precincts Reporting	1 of 1					

**MEMBER OF COUNCIL Lawrenceville Borough 2yr**

Vote For 1

	TOTAL	VOTE %		Election Day	Absentee /Mail-in Ballots	Provisional
D/R Mansel O'Dell	109	93.16%	<div><div></div></div>	94	15	0
Write-In Totals	8	6.84%	<div><div></div></div>	8	0	0
Not Assigned	8	6.84%	<div><div></div></div>	8	0	0
Total Votes Cast	117	100.00%	<div><div></div></div>	102	15	0
Contest Totals	136			119	17	0
Precincts Reporting	1 of 1					

**MEMBER OF COUNCIL Westfield Borough 2yr**

Vote For 1

	TOTAL	VOTE %		Election Day	Absentee /Mail-in Ballots	Provisional
Write-In: Douglas Rowland	7	28.00%	<div><div></div></div>	6	1	0
Write-In Totals	25	100.00%	<div><div></div></div>	20	5	0
Not Assigned	18	72.00%	<div><div></div></div>	14	4	0
Total Votes Cast	25	100.00%	<div><div></div></div>	20	5	0
Contest Totals	165			141	24	0
Precincts Reporting	1 of 1					

Summary Results Report  
General November 4 2025  
November 4 2025

OFFICIAL RESULTS

Tioga County

**MEMBER OF COUNCIL Wellsboro Borough Ward One 4yr**

Vote For 1

	TOTAL	VOTE %		Election Day	Absentee /Mail-in Ballots	Provisional
REP Julie A Henry	348	97.75%	<div><div></div></div>	282	66	0
Write-In Totals	8	2.25%	<div><div></div></div>	6	2	0
Not Assigned	8	2.25%	<div><div></div></div>	6	2	0
Total Votes Cast	356	100.00%	<div><div></div></div>	288	68	0
Contest Totals	452			362	90	0
Precincts Reporting	1 of 1					

**AUDITOR Bloss Township 6yr**

Vote For 1

	TOTAL	VOTE %		Election Day	Absentee /Mail-in Ballots	Provisional
Write-In: Lori Sherant	1	20.00%	<div><div></div></div>	1	0	0
Write-In Totals	5	100.00%	<div><div></div></div>	3	2	0
Not Assigned	4	80.00%	<div><div></div></div>	2	2	0
Total Votes Cast	5	100.00%	<div><div></div></div>	3	2	0
Contest Totals	125			115	10	0
Precincts Reporting	1 of 1					

**AUDITOR Brookfield Township 6yr**

Vote For 1

	TOTAL	VOTE %		Election Day	Absentee /Mail-in Ballots	Provisional
REP Erlene Reinhold	101	99.02%	<div><div></div></div>	91	10	0
Write-In Totals	1	0.98%	<div><div></div></div>	0	1	0
Not Assigned	1	0.98%	<div><div></div></div>	0	1	0
Total Votes Cast	102	100.00%	<div><div></div></div>	91	11	0
Contest Totals	117			97	20	0
Precincts Reporting	1 of 1					

**AUDITOR Charleston Township 6yr**

Vote For 1

	TOTAL	VOTE %		Election Day	Absentee /Mail-in Ballots	Provisional
REP April D Fuller	866	96.98%	<div><div></div></div>	705	161	0
Write-In Totals	27	3.02%	<div><div></div></div>	24	3	0
Not Assigned	27	3.02%	<div><div></div></div>	24	3	0
Total Votes Cast	893	100.00%	<div><div></div></div>	729	164	0
Contest Totals	1,083			815	268	0
Precincts Reporting	1 of 1					

Summary Results Report  
General November 4 2025  
November 4 2025

OFFICIAL RESULTS

Tioga County

**AUDITOR Chatham Township 6yr**

Vote For 1

	TOTAL	VOTE %		Election Day	Absentee /Mail-in Ballots	Provisional
Write-In: JoAnne Slomian	39	76.47%	<div><div></div></div>	36	3	0
Write-In Totals	51	100.00%	<div><div></div></div>	46	5	0
Not Assigned	12	23.53%	<div><div></div></div>	10	2	0
Total Votes Cast	51	100.00%	<div><div></div></div>	46	5	0
Contest Totals	190			165	25	0
Precincts Reporting	1 of 1					

**AUDITOR Clymer Township 6yr**

Vote For 1

	TOTAL	VOTE %		Election Day	Absentee /Mail-in Ballots	Provisional
REP Jessica Warren	155	100.00%	<div><div></div></div>	141	14	0
Write-In Totals	0	0.00%	<div><div></div></div>	0	0	0
Not Assigned	0	0.00%	<div><div></div></div>	0	0	0
Total Votes Cast	155	100.00%	<div><div></div></div>	141	14	0
Contest Totals	179			159	20	0
Precincts Reporting	1 of 1					

**AUDITOR Covington Township 6yr**

Vote For 1

	TOTAL	VOTE %		Election Day	Absentee /Mail-in Ballots	Provisional
Write-In: Rose Erway	1	12.50%	<div><div></div></div>	1	0	0
Write-In: George Hilfiger	1	12.50%	<div><div></div></div>	1	0	0
Write-In: Sarah Murray	1	12.50%	<div><div></div></div>	1	0	0
Write-In: Kathy Peoples	1	12.50%	<div><div></div></div>	1	0	0
Write-In Totals	8	100.00%	<div><div></div></div>	7	1	0
Not Assigned	4	50.00%	<div><div></div></div>	3	1	0
Total Votes Cast	8	100.00%	<div><div></div></div>	7	1	0
Contest Totals	286			255	31	0
Precincts Reporting	1 of 1					

**AUDITOR Deerfield Township 6yr**

Vote For 1

	TOTAL	VOTE %		Election Day	Absentee /Mail-in Ballots	Provisional
Write-In: Karmen Persing	8	72.73%	<div><div></div></div>	8	0	0
Write-In Totals	11	100.00%	<div><div></div></div>	11	0	0
Not Assigned	3	27.27%	<div><div></div></div>	3	0	0
Total Votes Cast	11	100.00%	<div><div></div></div>	11	0	0
Contest Totals	181			157	24	0
Precincts Reporting	1 of 1					

Summary Results Report  
General November 4 2025  
November 4 2025

OFFICIAL RESULTS

Tioga County

**AUDITOR Delmar Township North 6yr**

Vote For 1

	TOTAL	VOTE %		Election Day	Absentee /Mail-in Ballots	Provisional
Write-In: Atlanta Shabloski	1	11.11%	<div><div></div></div>	1	0	0
Write-In: Matt Rendos	1	11.11%	<div><div></div></div>	1	0	0
Write-In Totals	9	100.00%	<div><div></div></div>	5	4	0
Not Assigned	7	77.78%	<div><div></div></div>	3	4	0
Total Votes Cast	9	100.00%	<div><div></div></div>	5	4	0
Contest Totals	597			441	156	0
Precincts Reporting	1 of 1					

**AUDITOR Delmar Township South 6yr**

Vote For 1

	TOTAL	VOTE %		Election Day	Absentee /Mail-in Ballots	Provisional
Write-In: Jeremy Flannery	1	16.67%	<div><div></div></div>	1	0	0
Write-In Totals	6	100.00%	<div><div></div></div>	5	1	0
Not Assigned	5	83.33%	<div><div></div></div>	4	1	0
Total Votes Cast	6	100.00%	<div><div></div></div>	5	1	0
Contest Totals	273			220	53	0
Precincts Reporting	1 of 1					

**AUDITOR Duncan Township 4yr**

Vote For 1

	TOTAL	VOTE %		Election Day	Absentee /Mail-in Ballots	Provisional
Write-In: Timothy Catalano	1	16.67%	<div><div></div></div>	1	0	0
Write-In Totals	6	100.00%	<div><div></div></div>	5	1	0
Not Assigned	5	83.33%	<div><div></div></div>	4	1	0
Total Votes Cast	6	100.00%	<div><div></div></div>	5	1	0
Contest Totals	86			74	11	1
Precincts Reporting	1 of 1					

**AUDITOR Elk Township 6yr**

Vote For 1

	TOTAL	VOTE %		Election Day	Absentee /Mail-in Ballots	Provisional
Write-In: Kenneth Bonniger	4	66.67%	<div><div></div></div>	4	0	0
Write-In Totals	6	100.00%	<div><div></div></div>	6	0	0
Not Assigned	2	33.33%	<div><div></div></div>	2	0	0
Total Votes Cast	6	100.00%	<div><div></div></div>	6	0	0
Contest Totals	15			14	1	0
Precincts Reporting	1 of 1					

Summary Results Report  
General November 4 2025  
November 4 2025

OFFICIAL RESULTS

Tioga County

**AUDITOR Farmington Township 4yr**

Vote For 1

	TOTAL	VOTE %		Election Day	Absentee /Mail-in Ballots	Provisional
Write-In: Nina Wells	3	27.27%	<div><div></div></div>	3	0	0
Write-In Totals	11	100.00%	<div><div></div></div>	11	0	0
Not Assigned	8	72.73%	<div><div></div></div>	8	0	0
Total Votes Cast	11	100.00%	<div><div></div></div>	11	0	0
Contest Totals	182			163	19	0
Precincts Reporting	1 of 1					

**AUDITOR Gaines Township 4yr**

Vote For 1

	TOTAL	VOTE %		Election Day	Absentee /Mail-in Ballots	Provisional
REP Marsylvia J Weaver	138	98.57%	<div><div></div></div>	114	24	0
Write-In Totals	2	1.43%	<div><div></div></div>	0	2	0
Not Assigned	2	1.43%	<div><div></div></div>	0	2	0
Total Votes Cast	140	100.00%	<div><div></div></div>	114	26	0
Contest Totals	171			136	35	0
Precincts Reporting	1 of 1					

**AUDITOR Hamilton Township 6yr**

Vote For 1

	TOTAL	VOTE %		Election Day	Absentee /Mail-in Ballots	Provisional
REP Tara L Losinger	105	100.00%	<div><div></div></div>	96	9	0
Write-In Totals	0	0.00%	<div><div></div></div>	0	0	0
Not Assigned	0	0.00%	<div><div></div></div>	0	0	0
Total Votes Cast	105	100.00%	<div><div></div></div>	96	9	0
Contest Totals	118			104	14	0
Precincts Reporting	1 of 1					

**AUDITOR Jackson Township 6yr**

Vote For 1

	TOTAL	VOTE %		Election Day	Absentee /Mail-in Ballots	Provisional
REP Delores A Prince	399	99.75%	<div><div></div></div>	340	58	1
Write-In Totals	1	0.25%	<div><div></div></div>	1	0	0
Not Assigned	1	0.25%	<div><div></div></div>	1	0	0
Total Votes Cast	400	100.00%	<div><div></div></div>	341	58	1
Contest Totals	464			382	81	1
Precincts Reporting	1 of 1					

Summary Results Report  
General November 4 2025  
November 4 2025

OFFICIAL RESULTS

Tioga County

**AUDITOR Lawrence Township 4yr**

Vote For 1

	TOTAL	VOTE %		Election Day	Absentee /Mail-in Ballots	Provisional
REP Sylvia M Loveland	298	100.00%	<div><div></div></div>	252	46	0
Write-In Totals	0	0.00%	<div><div></div></div>	0	0	0
Not Assigned	0	0.00%	<div><div></div></div>	0	0	0
Total Votes Cast	298	100.00%	<div><div></div></div>	252	46	0
Contest Totals	325			275	50	0
Precincts Reporting	1 of 1					

**AUDITOR Liberty Township 4yr**

Vote For 1

	TOTAL	VOTE %		Election Day	Absentee /Mail-in Ballots	Provisional
Write-In Totals	5	100.00%	<div><div></div></div>	4	1	0
Not Assigned	5	100.00%	<div><div></div></div>	4	1	0
Total Votes Cast	5	100.00%	<div><div></div></div>	4	1	0
Contest Totals	306			263	43	0
Precincts Reporting	1 of 1					

**AUDITOR Liberty Borough 6yr**

Vote For 1

	TOTAL	VOTE %		Election Day	Absentee /Mail-in Ballots	Provisional
Write-In: Gail Mase	6	75.00%	<div><div></div></div>	6	0	0
Write-In Totals	8	100.00%	<div><div></div></div>	8	0	0
Not Assigned	2	25.00%	<div><div></div></div>	2	0	0
Total Votes Cast	8	100.00%	<div><div></div></div>	8	0	0
Contest Totals	76			69	7	0
Precincts Reporting	1 of 1					

**AUDITOR Middlebury Township 6yr**

Vote For 1

	TOTAL	VOTE %		Election Day	Absentee /Mail-in Ballots	Provisional
REP Patricia M Waterman	369	99.73%	<div><div></div></div>	333	36	0
Write-In Totals	1	0.27%	<div><div></div></div>	1	0	0
Not Assigned	1	0.27%	<div><div></div></div>	1	0	0
Total Votes Cast	370	100.00%	<div><div></div></div>	334	36	0
Contest Totals	429			377	52	0
Precincts Reporting	1 of 1					

AUDITOR Morris Township 6yr  
Vote For 1

	TOTAL	VOTE %		Election Day	Absentee /Mail-in Ballots	Provision al
REP Beth Alexander	178	100.00%	<div><div></div></div>	155	23	0
Write-In Totals	0	0.00%	<div><div></div></div>	0	0	0
Not Assigned	0	0.00%	<div><div></div></div>	0	0	0
Total Votes Cast	178	100.00%	<div><div></div></div>	155	23	0
Contest Totals	194			167	27	0
Precincts Reporting	1 of 1					

AUDITOR Nelson Township 6yr  
Vote For 1

	TOTAL	VOTE %		Election Day	Absentee /Mail-in Ballots	Provision al
Write-In: Deborah Chilson	4	66.67%	<div><div></div><div></div></div>	4	0	0
Write-In Totals	6	100.00%	<div><div></div></div>	6	0	0
Not Assigned	2	33.33%	<div><div></div><div></div></div>	2	0	0
Total Votes Cast	6	100.00%	<div><div></div></div>	6	0	0
Contest Totals	119			106	13	0
Precincts Reporting	1 of 1					

AUDITOR Osceola Township 6yr  
Vote For 1

	TOTAL	VOTE %		Election Day	Absentee /Mail-in Ballots	Provision al
Write-In: Brenda Main	3	50.00%	<div><div></div><div></div></div>	3	0	0
Write-In Totals	6	100.00%	<div><div></div></div>	6	0	0
Not Assigned	3	50.00%	<div><div></div><div></div></div>	3	0	0
Total Votes Cast	6	100.00%	<div><div></div></div>	6	0	0
Contest Totals	113			106	7	0
Precincts Reporting	1 of 1					

AUDITOR Putnam Township 6yr  
Vote For 1

	TOTAL	VOTE %		Election Day	Absentee /Mail-in Ballots	Provision al
Write-In Totals	0			0	0	0
Not Assigned	0			0	0	0
Total Votes Cast	0			0	0	0
Contest Totals	105			95	10	0
Precincts Reporting	1 of 1					

Summary Results Report  
General November 4 2025  
November 4 2025

OFFICIAL RESULTS

Tioga County

**AUDITOR Richmond Township 6yr**

Vote For 1

	TOTAL	VOTE %		Election Day	Absentee /Mail-in Ballots	Provisional
Write-In: Vanessa Caswell	22	46.81%	<div><div></div></div>	22	0	0
Write-In Totals	47	100.00%	<div><div></div></div>	45	2	0
Not Assigned	25	53.19%	<div><div></div></div>	23	2	0
Total Votes Cast	47	100.00%	<div><div></div></div>	45	2	0
Contest Totals	619			494	125	0
Precincts Reporting	1 of 1					

**AUDITOR Roseville Borough 6yr**

Vote For 1

	TOTAL	VOTE %		Election Day	Absentee /Mail-in Ballots	Provisional
Write-In: Renee Pratt	5	71.43%	<div><div></div></div>	5	0	0
Write-In Totals	7	100.00%	<div><div></div></div>	7	0	0
Not Assigned	2	28.57%	<div><div></div></div>	2	0	0
Total Votes Cast	7	100.00%	<div><div></div></div>	7	0	0
Contest Totals	42			39	3	0
Precincts Reporting	1 of 1					

**AUDITOR Rutland Township 6yr**

Vote For 1

	TOTAL	VOTE %		Election Day	Absentee /Mail-in Ballots	Provisional
REP Deborah Denise Curren	169	97.69%	<div><div></div></div>	150	19	0
Write-In Totals	4	2.31%	<div><div></div></div>	4	0	0
Not Assigned	4	2.31%	<div><div></div></div>	4	0	0
Total Votes Cast	173	100.00%	<div><div></div></div>	154	19	0
Contest Totals	220			194	26	0
Precincts Reporting	1 of 1					

**AUDITOR Shippen Township 6yr**

Vote For 1

	TOTAL	VOTE %		Election Day	Absentee /Mail-in Ballots	Provisional
Write-In: Catherine Kline	5	55.56%	<div><div></div></div>	5	0	0
Write-In Totals	9	100.00%	<div><div></div></div>	9	0	0
Not Assigned	4	44.44%	<div><div></div></div>	4	0	0
Total Votes Cast	9	100.00%	<div><div></div></div>	9	0	0
Contest Totals	118			100	18	0
Precincts Reporting	1 of 1					



Summary Results Report  
General November 4 2025  
November 4 2025

OFFICIAL RESULTS

Tioga County

**AUDITOR Sullivan Township 6yr**

Vote For 1

	TOTAL	VOTE %		Election Day	Absentee /Mail-in Ballots	Provisional
REP Lynnette Burton	372	98.15%	<div><div></div></div>	329	43	0
Write-In Totals	7	1.85%	<div><div></div></div>	7	0	0
Not Assigned	7	1.85%	<div><div></div></div>	7	0	0
Total Votes Cast	379	100.00%	<div><div></div></div>	336	43	0
Contest Totals	428			370	58	0
Precincts Reporting	1 of 1					

**AUDITOR Tioga Township 4yr**

Vote For 1

	TOTAL	VOTE %		Election Day	Absentee /Mail-in Ballots	Provisional
Write-In: Erin Hungerford	2	20.00%	<div><div></div></div>	2	0	0
Write-In: Charles Forsyth	2	20.00%	<div><div></div></div>	0	2	0
Write-In Totals	10	100.00%	<div><div></div></div>	5	5	0
Not Assigned	6	60.00%	<div><div></div></div>	3	3	0
Total Votes Cast	10	100.00%	<div><div></div></div>	5	5	0
Contest Totals	201			175	26	0
Precincts Reporting	1 of 1					

**AUDITOR Union Township 6yr**

Vote For 1

	TOTAL	VOTE %		Election Day	Absentee /Mail-in Ballots	Provisional
Write-In: Lori Seachrist	1	20.00%	<div><div></div></div>	1	0	0
Write-In Totals	5	100.00%	<div><div></div></div>	5	0	0
Not Assigned	4	80.00%	<div><div></div></div>	4	0	0
Total Votes Cast	5	100.00%	<div><div></div></div>	5	0	0
Contest Totals	208			185	23	0
Precincts Reporting	1 of 1					

**AUDITOR Ward Township 6yr**

Vote For 1

	TOTAL	VOTE %		Election Day	Absentee /Mail-in Ballots	Provisional
Write-In: Charles Shedden	4	100.00%	<div><div></div></div>	4	0	0
Write-In Totals	4	100.00%	<div><div></div></div>	4	0	0
Not Assigned	0	0.00%	<div><div></div></div>	0	0	0
Total Votes Cast	4	100.00%	<div><div></div></div>	4	0	0
Contest Totals	64			53	11	0
Precincts Reporting	1 of 1					

Summary Results Report  
General November 4 2025  
November 4 2025

OFFICIAL RESULTS

Tioga County

**AUDITOR Westfield Township 6yr**

Vote For 1

	TOTAL	VOTE %		Election Day	Absentee /Mail-in Ballots	Provisional
REP Daphne Zelinka	168	100.00%	<div></div>	148	20	0
Write-In Totals	0	0.00%	<div></div>	0	0	0
Not Assigned	0	0.00%	<div></div>	0	0	0
Total Votes Cast	168	100.00%	<div></div>	148	20	0
Contest Totals	196			170	26	0
Precincts Reporting	1 of 1					

**AUDITOR Liberty Borough 4yr**

Vote For 1

	TOTAL	VOTE %		Election Day	Absentee /Mail-in Ballots	Provisional
REP Sharon K Alexander	66	98.51%	<div></div>	63	3	0
Write-In Totals	1	1.49%	<div></div>	1	0	0
Not Assigned	1	1.49%	<div></div>	1	0	0
Total Votes Cast	67	100.00%	<div></div>	64	3	0
Contest Totals	76			69	7	0
Precincts Reporting	1 of 1					

**AUDITOR Bloss Township 4yr**

Vote For 1

	TOTAL	VOTE %		Election Day	Absentee /Mail-in Ballots	Provisional
Write-In Totals	5	100.00%	<div></div>	3	2	0
Not Assigned	5	100.00%	<div></div>	3	2	0
Total Votes Cast	5	100.00%	<div></div>	3	2	0
Contest Totals	125			115	10	0
Precincts Reporting	1 of 1					

**AUDITOR Clymer Township 4yr**

Vote For 1

	TOTAL	VOTE %		Election Day	Absentee /Mail-in Ballots	Provisional
DEM Lisa S Young	112	97.39%	<div></div>	98	14	0
Write-In Totals	3	2.61%	<div></div>	3	0	0
Not Assigned	3	2.61%	<div></div>	3	0	0
Total Votes Cast	115	100.00%	<div></div>	101	14	0
Contest Totals	179			159	20	0
Precincts Reporting	1 of 1					

Summary Results Report  
General November 4 2025  
November 4 2025

OFFICIAL RESULTS

Tioga County

**AUDITOR Covington Township 2yr**

Vote For 1

	TOTAL	VOTE %		Election Day	Absentee /Mail-in Ballots	Provisional
Write-In: Sarah Erway	1	16.67%	<div><div></div></div>	1	0	0
Write-In: Julie Wilson	1	16.67%	<div><div></div></div>	1	0	0
Write-In: Rosemary Erway	1	16.67%	<div><div></div></div>	1	0	0
Write-In Totals	6	100.00%	<div><div></div></div>	5	1	0
Not Assigned	3	50.00%	<div><div></div></div>	2	1	0
Total Votes Cast	6	100.00%	<div><div></div></div>	5	1	0
Contest Totals	286			255	31	0
Precincts Reporting	1 of 1					

**AUDITOR Deerfield Township 2yr**

Vote For 1

	TOTAL	VOTE %		Election Day	Absentee /Mail-in Ballots	Provisional
Write-In: Karmen Persing	1	20.00%	<div><div></div></div>	1	0	0
Write-In: Christine VanZile	1	20.00%	<div><div></div></div>	1	0	0
Write-In Totals	5	100.00%	<div><div></div></div>	5	0	0
Not Assigned	3	60.00%	<div><div></div></div>	3	0	0
Total Votes Cast	5	100.00%	<div><div></div></div>	5	0	0
Contest Totals	181			157	24	0
Precincts Reporting	1 of 1					

**AUDITOR Duncan Township 4yr**

Vote For 1

	TOTAL	VOTE %		Election Day	Absentee /Mail-in Ballots	Provisional
Write-In Totals	5	100.00%	<div><div></div></div>	4	1	0
Not Assigned	5	100.00%	<div><div></div></div>	4	1	0
Total Votes Cast	5	100.00%	<div><div></div></div>	4	1	0
Contest Totals	86			74	11	1
Precincts Reporting	1 of 1					

**AUDITOR Elk Township 4yr**

Vote For 1

	TOTAL	VOTE %		Election Day	Absentee /Mail-in Ballots	Provisional
Write-In: Kate Fisher	4	80.00%	<div><div></div></div>	4	0	0
Write-In Totals	5	100.00%	<div><div></div></div>	5	0	0
Not Assigned	1	20.00%	<div><div></div></div>	1	0	0
Total Votes Cast	5	100.00%	<div><div></div></div>	5	0	0
Contest Totals	15			14	1	0
Precincts Reporting	1 of 1					

Summary Results Report  
General November 4 2025  
November 4 2025

OFFICIAL RESULTS

Tioga County

**AUDITOR Hamilton Township 4yr**

Vote For 1

	TOTAL	VOTE %		Election Day	Absentee /Mail-in Ballots	Provisional
REP Gina M Dake	106	100.00%	<div><div></div></div>	97	9	0
Write-In Totals	0	0.00%	<div><div></div></div>	0	0	0
Not Assigned	0	0.00%	<div><div></div></div>	0	0	0
Total Votes Cast	106	100.00%	<div><div></div></div>	97	9	0
Contest Totals	118			104	14	0
Precincts Reporting	1 of 1					

**AUDITOR Jackson Township 4yr**

Vote For 1

	TOTAL	VOTE %		Election Day	Absentee /Mail-in Ballots	Provisional
REP Carol A. Zemanek	394	99.49%	<div><div></div></div>	340	53	1
Write-In Totals	2	0.51%	<div><div></div></div>	2	0	0
Not Assigned	2	0.51%	<div><div></div></div>	2	0	0
Total Votes Cast	396	100.00%	<div><div></div></div>	342	53	1
Contest Totals	464			382	81	1
Precincts Reporting	1 of 1					

**AUDITOR Nelson Township 4yr**

Vote For 1

	TOTAL	VOTE %		Election Day	Absentee /Mail-in Ballots	Provisional
Write-In: Erica Chilson	4	57.14%	<div><div></div></div>	4	0	0
Write-In Totals	7	100.00%	<div><div></div></div>	7	0	0
Not Assigned	3	42.86%	<div><div></div></div>	3	0	0
Total Votes Cast	7	100.00%	<div><div></div></div>	7	0	0
Contest Totals	119			106	13	0
Precincts Reporting	1 of 1					

**AUDITOR Putnam Township 4yr**

Vote For 1

	TOTAL	VOTE %		Election Day	Absentee /Mail-in Ballots	Provisional
Write-In Totals	0			0	0	0
Not Assigned	0			0	0	0
Total Votes Cast	0			0	0	0
Contest Totals	105			95	10	0
Precincts Reporting	1 of 1					

Summary Results Report  
General November 4 2025  
November 4 2025

OFFICIAL RESULTS

Tioga County

**AUDITOR Rutland Township 2yr**

Vote For 1

	TOTAL	VOTE %		Election Day	Absentee /Mail-in Ballots	Provisional
Write-In: Jeff Kennedy	1	25.00%	<div><div></div></div>	1	0	0
Write-In Totals	4	100.00%	<div><div></div></div>	4	0	0
Not Assigned	3	75.00%	<div><div></div></div>	3	0	0
Total Votes Cast	4	100.00%	<div><div></div></div>	4	0	0
Contest Totals	220			194	26	0
Precincts Reporting	1 of 1					

**AUDITOR Westfield Township 2yr**

Vote For 1

	TOTAL	VOTE %		Election Day	Absentee /Mail-in Ballots	Provisional
Write-In: Kristin Zaidi	2	50.00%	<div><div></div></div>	2	0	0
Write-In Totals	4	100.00%	<div><div></div></div>	4	0	0
Not Assigned	2	50.00%	<div><div></div></div>	2	0	0
Total Votes Cast	4	100.00%	<div><div></div></div>	4	0	0
Contest Totals	196			170	26	0
Precincts Reporting	1 of 1					

**AUDITOR Bloss Township 2yr**

Vote For 1

	TOTAL	VOTE %		Election Day	Absentee /Mail-in Ballots	Provisional
Write-In Totals	4	100.00%	<div><div></div></div>	2	2	0
Not Assigned	4	100.00%	<div><div></div></div>	2	2	0
Total Votes Cast	4	100.00%	<div><div></div></div>	2	2	0
Contest Totals	125			115	10	0
Precincts Reporting	1 of 1					

**AUDITOR Charleston Township 2yr**

Vote For 1

	TOTAL	VOTE %		Election Day	Absentee /Mail-in Ballots	Provisional
Write-In: Sheila Yungwirth	56	45.90%	<div><div></div></div>	46	10	0
Write-In: Lisa Banik	19	15.57%	<div><div></div></div>	17	2	0
Write-In: Kelli Willis	9	7.38%	<div><div></div></div>	9	0	0
Write-In Totals	122	100.00%	<div><div></div></div>	106	16	0
Not Assigned	38	31.15%	<div><div></div></div>	34	4	0
Total Votes Cast	122	100.00%	<div><div></div></div>	106	16	0
Contest Totals	1,083			815	268	0
Precincts Reporting	1 of 1					

Summary Results Report  
General November 4 2025  
November 4 2025

OFFICIAL RESULTS

Tioga County

**AUDITOR Clymer Township 2yr**

Vote For 1

	TOTAL	VOTE %		Election Day	Absentee /Mail-in Ballots	Provisional
REP Pamela Whitmire	155	100.00%	<div><div></div></div>	142	13	0
Write-In Totals	0	0.00%	<div><div></div></div>	0	0	0
Not Assigned	0	0.00%	<div><div></div></div>	0	0	0
Total Votes Cast	155	100.00%	<div><div></div></div>	142	13	0
Contest Totals	179			159	20	0
Precincts Reporting	1 of 1					

**AUDITOR Delmar Township North 2yr**

Vote For 1

	TOTAL	VOTE %		Election Day	Absentee /Mail-in Ballots	Provisional
Write-In Totals	7	100.00%	<div><div></div></div>	2	5	0
Not Assigned	7	100.00%	<div><div></div></div>	2	5	0
Total Votes Cast	7	100.00%	<div><div></div></div>	2	5	0
Contest Totals	597			441	156	0
Precincts Reporting	1 of 1					

**AUDITOR Delmar Township South 2yr**

Vote For 1

	TOTAL	VOTE %		Election Day	Absentee /Mail-in Ballots	Provisional
Write-In: Jeremy Flannery	1	20.00%	<div><div></div></div>	1	0	0
Write-In Totals	5	100.00%	<div><div></div></div>	4	1	0
Not Assigned	4	80.00%	<div><div></div></div>	3	1	0
Total Votes Cast	5	100.00%	<div><div></div></div>	4	1	0
Contest Totals	273			220	53	0
Precincts Reporting	1 of 1					

**AUDITOR Duncan Township 2yr**

Vote For 1

	TOTAL	VOTE %		Election Day	Absentee /Mail-in Ballots	Provisional
Write-In: Erin R. Scheetz	1	20.00%	<div><div></div></div>	1	0	0
Write-In Totals	5	100.00%	<div><div></div></div>	4	1	0
Not Assigned	4	80.00%	<div><div></div></div>	3	1	0
Total Votes Cast	5	100.00%	<div><div></div></div>	4	1	0
Contest Totals	86			74	11	1
Precincts Reporting	1 of 1					

Summary Results Report  
General November 4 2025  
November 4 2025

OFFICIAL RESULTS

Tioga County

**AUDITOR Elk Township 2yr**

Vote For 1

	TOTAL	VOTE %		Election Day	Absentee /Mail-in Ballots	Provisional
Write-In: Lee Stover	1	50.00%	<div><div></div></div>	1	0	0
Write-In: Pamela Andrus	1	50.00%	<div><div></div></div>	1	0	0
Write-In Totals	2	100.00%	<div><div></div></div>	2	0	0
Not Assigned	0	0.00%	<div><div></div></div>	0	0	0
Total Votes Cast	2	100.00%	<div><div></div></div>	2	0	0
Contest Totals	15			14	1	0
Precincts Reporting	1 of 1					

**AUDITOR Hamilton Township 2yr**

Vote For 1

	TOTAL	VOTE %		Election Day	Absentee /Mail-in Ballots	Provisional
REP Lynn Hoyt	103	100.00%	<div><div></div></div>	95	8	0
Write-In Totals	0	0.00%	<div><div></div></div>	0	0	0
Not Assigned	0	0.00%	<div><div></div></div>	0	0	0
Total Votes Cast	103	100.00%	<div><div></div></div>	95	8	0
Contest Totals	118			104	14	0
Precincts Reporting	1 of 1					

**AUDITOR Jackson Township 2yr**

Vote For 1

	TOTAL	VOTE %		Election Day	Absentee /Mail-in Ballots	Provisional
REP Melissa Lea Virasith	397	99.75%	<div><div></div></div>	340	56	1
Write-In Totals	1	0.25%	<div><div></div></div>	1	0	0
Not Assigned	1	0.25%	<div><div></div></div>	1	0	0
Total Votes Cast	398	100.00%	<div><div></div></div>	341	56	1
Contest Totals	464			382	81	1
Precincts Reporting	1 of 1					

**AUDITOR Nelson Township 2yr**

Vote For 1

	TOTAL	VOTE %		Election Day	Absentee /Mail-in Ballots	Provisional
Write-In: David Fritz	4	57.14%	<div><div></div></div>	4	0	0
Write-In Totals	7	100.00%	<div><div></div></div>	7	0	0
Not Assigned	3	42.86%	<div><div></div></div>	3	0	0
Total Votes Cast	7	100.00%	<div><div></div></div>	7	0	0
Contest Totals	119			106	13	0
Precincts Reporting	1 of 1					

Summary Results Report  
General November 4 2025  
November 4 2025

OFFICIAL RESULTS

Tioga County

**AUDITOR Putnam Township 2yr**

Vote For 1

	TOTAL	VOTE %		Election Day	Absentee /Mail-in Ballots	Provisional
Write-In Totals	1	100.00%	<div><div></div></div>	0	1	0
Not Assigned	1	100.00%	<div><div></div></div>	0	1	0
Total Votes Cast	1	100.00%	<div><div></div></div>	0	1	0
Contest Totals	105			95	10	0
Precincts Reporting	1 of 1					

**AUDITOR Sullivan Township 2yr**

Vote For 1

	TOTAL	VOTE %		Election Day	Absentee /Mail-in Ballots	Provisional
Write-In: Nancy Smith	17	47.22%	<div><div></div><div></div></div>	16	1	0
Write-In Totals	36	100.00%	<div><div></div></div>	33	3	0
Not Assigned	19	52.78%	<div><div></div><div></div></div>	17	2	0
Total Votes Cast	36	100.00%	<div><div></div></div>	33	3	0
Contest Totals	428			370	58	0
Precincts Reporting	1 of 1					

**TAX COLLECTOR Bloss Township**

Vote For 1

	TOTAL	VOTE %		Election Day	Absentee /Mail-in Ballots	Provisional
Write-In Totals	7	100.00%	<div><div></div></div>	5	2	0
Not Assigned	7	100.00%	<div><div></div></div>	5	2	0
Total Votes Cast	7	100.00%	<div><div></div></div>	5	2	0
Contest Totals	125			115	10	0
Precincts Reporting	1 of 1					

**TAX COLLECTOR Blossburg Borough**

Vote For 1

	TOTAL	VOTE %		Election Day	Absentee /Mail-in Ballots	Provisional
Write-In: Shawn Rice	2	10.00%	<div><div></div><div></div></div>	2	0	0
Write-In Totals	20	100.00%	<div><div></div></div>	16	4	0
Not Assigned	18	90.00%	<div><div></div><div></div></div>	14	4	0
Total Votes Cast	20	100.00%	<div><div></div></div>	16	4	0
Contest Totals	434			385	49	0
Precincts Reporting	1 of 1					



Summary Results Report  
General November 4 2025  
November 4 2025

OFFICIAL RESULTS

Tioga County

**TAX COLLECTOR Brookfield Township**

Vote For 1

	TOTAL	VOTE %		Election Day	Absentee /Mail-in Ballots	Provisional
REP Jade Konruff	100	98.04%	<div></div>	89	11	0
Write-In Totals	2	1.96%	<div></div>	1	1	0
Not Assigned	2	1.96%	<div></div>	1	1	0
Total Votes Cast	102	100.00%	<div></div>	90	12	0
Contest Totals	117			97	20	0
Precincts Reporting	1 of 1					

**TAX COLLECTOR Charleston Township**

Vote For 1

	TOTAL	VOTE %		Election Day	Absentee /Mail-in Ballots	Provisional
REP Barbara L A Richards	912	98.49%	<div></div>	737	175	0
Write-In Totals	14	1.51%	<div></div>	13	1	0
Not Assigned	14	1.51%	<div></div>	13	1	0
Total Votes Cast	926	100.00%	<div></div>	750	176	0
Contest Totals	1,083			815	268	0
Precincts Reporting	1 of 1					

**TAX COLLECTOR Chatham Township**

Vote For 1

	TOTAL	VOTE %		Election Day	Absentee /Mail-in Ballots	Provisional
REP Gail Short	175	99.43%	<div></div>	159	16	0
Write-In Totals	1	0.57%	<div></div>	0	1	0
Not Assigned	1	0.57%	<div></div>	0	1	0
Total Votes Cast	176	100.00%	<div></div>	159	17	0
Contest Totals	190			165	25	0
Precincts Reporting	1 of 1					

**TAX COLLECTOR Clymer Township**

Vote For 1

	TOTAL	VOTE %		Election Day	Absentee /Mail-in Ballots	Provisional
REP Trudy S Pietrzyk	163	98.79%	<div></div>	146	17	0
Write-In Totals	2	1.21%	<div></div>	2	0	0
Not Assigned	2	1.21%	<div></div>	2	0	0
Total Votes Cast	165	100.00%	<div></div>	148	17	0
Contest Totals	179			159	20	0
Precincts Reporting	1 of 1					

Summary Results Report  
General November 4 2025  
November 4 2025

OFFICIAL RESULTS

Tioga County

**TAX COLLECTOR Covington Township**

Vote For 1

	TOTAL	VOTE %		Election Day	Absentee /Mail-in Ballots	Provisional
REP Scott A Craig	259	100.00%	<div><div></div></div>	228	31	0
Write-In Totals	0	0.00%	<div><div></div></div>	0	0	0
Not Assigned	0	0.00%	<div><div></div></div>	0	0	0
Total Votes Cast	259	100.00%	<div><div></div></div>	228	31	0
Contest Totals	286			255	31	0
Precincts Reporting	1 of 1					

**TAX COLLECTOR Deerfield Township**

Vote For 1

	TOTAL	VOTE %		Election Day	Absentee /Mail-in Ballots	Provisional
Write-In: Wayne Wood	1	33.33%	<div><div></div></div>	1	0	0
Write-In Totals	3	100.00%	<div><div></div></div>	3	0	0
Not Assigned	2	66.67%	<div><div></div></div>	2	0	0
Total Votes Cast	3	100.00%	<div><div></div></div>	3	0	0
Contest Totals	181			157	24	0
Precincts Reporting	1 of 1					

**TAX COLLECTOR Delmar Township North**

Vote For 1

	TOTAL	VOTE %		Election Day	Absentee /Mail-in Ballots	Provisional
REP Marie J Kane	527	99.62%	<div><div></div></div>	400	127	0
Write-In Totals	2	0.38%	<div><div></div></div>	0	2	0
Not Assigned	2	0.38%	<div><div></div></div>	0	2	0
Total Votes Cast	529	100.00%	<div><div></div></div>	400	129	0
Contest Totals	597			441	156	0
Precincts Reporting	1 of 1					

**TAX COLLECTOR Delmar Township South**

Vote For 1

	TOTAL	VOTE %		Election Day	Absentee /Mail-in Ballots	Provisional
REP Marie J Kane	252	100.00%	<div><div></div></div>	205	47	0
Write-In Totals	0	0.00%	<div><div></div></div>	0	0	0
Not Assigned	0	0.00%	<div><div></div></div>	0	0	0
Total Votes Cast	252	100.00%	<div><div></div></div>	205	47	0
Contest Totals	273			220	53	0
Precincts Reporting	1 of 1					

Summary Results Report  
General November 4 2025  
November 4 2025

OFFICIAL RESULTS

Tioga County

**TAX COLLECTOR Duncan Township**

Vote For 1

	TOTAL	VOTE %		Election Day	Absentee /Mail-in Ballots	Provisional
Write-In Totals	6	100.00%	<div><div></div></div>	5	1	0
Not Assigned	6	100.00%	<div><div></div></div>	5	1	0
Total Votes Cast	6	100.00%	<div><div></div></div>	5	1	0
Contest Totals	86			74	11	1
Precincts Reporting	1 of 1					

**TAX COLLECTOR Elk Township**

Vote For 1

	TOTAL	VOTE %		Election Day	Absentee /Mail-in Ballots	Provisional
REP Bonita L Stover	15	100.00%	<div><div></div></div>	14	1	0
Write-In Totals	0	0.00%	<div><div></div></div>	0	0	0
Not Assigned	0	0.00%	<div><div></div></div>	0	0	0
Total Votes Cast	15	100.00%	<div><div></div></div>	14	1	0
Contest Totals	15			14	1	0
Precincts Reporting	1 of 1					

**TAX COLLECTOR Elkland Borough**

Vote For 1

	TOTAL	VOTE %		Election Day	Absentee /Mail-in Ballots	Provisional
REP Stephanie Jacobson-English	299	97.39%	<div><div></div></div>	266	33	0
Write-In Totals	8	2.61%	<div><div></div></div>	6	2	0
Not Assigned	8	2.61%	<div><div></div></div>	6	2	0
Total Votes Cast	307	100.00%	<div><div></div></div>	272	35	0
Contest Totals	400			341	59	0
Precincts Reporting	1 of 1					

**TAX COLLECTOR Farmington Township**

Vote For 1

	TOTAL	VOTE %		Election Day	Absentee /Mail-in Ballots	Provisional
Write-In: Elizabeth Costley	18	62.07%	<div><div></div></div>	18	0	0
Write-In Totals	29	100.00%	<div><div></div></div>	29	0	0
Not Assigned	11	37.93%	<div><div></div></div>	11	0	0
Total Votes Cast	29	100.00%	<div><div></div></div>	29	0	0
Contest Totals	182			163	19	0
Precincts Reporting	1 of 1					

Summary Results Report  
General November 4 2025  
November 4 2025

OFFICIAL RESULTS

Tioga County

**TAX COLLECTOR Gaines Township**

Vote For 1

	TOTAL	VOTE %		Election Day	Absentee /Mail-in Ballots	Provisional
REP Christine Mountz	158	100.00%	<div><div></div></div>	128	30	0
Write-In Totals	0	0.00%	<div><div></div></div>	0	0	0
Not Assigned	0	0.00%	<div><div></div></div>	0	0	0
Total Votes Cast	158	100.00%	<div><div></div></div>	128	30	0
Contest Totals	171			136	35	0
Precincts Reporting	1 of 1					

**TAX COLLECTOR Hamilton Township**

Vote For 1

	TOTAL	VOTE %		Election Day	Absentee /Mail-in Ballots	Provisional
Write-In: Jewel Mack	1	33.33%	<div><div></div></div>	1	0	0
Write-In Totals	3	100.00%	<div><div></div></div>	3	0	0
Not Assigned	2	66.67%	<div><div></div></div>	2	0	0
Total Votes Cast	3	100.00%	<div><div></div></div>	3	0	0
Contest Totals	118			104	14	0
Precincts Reporting	1 of 1					

**TAX COLLECTOR Jackson Township**

Vote For 1

	TOTAL	VOTE %		Election Day	Absentee /Mail-in Ballots	Provisional
D/R Kathryn A Bellows	426	99.53%	<div><div></div></div>	350	75	1
Write-In Totals	2	0.47%	<div><div></div></div>	2	0	0
Not Assigned	2	0.47%	<div><div></div></div>	2	0	0
Total Votes Cast	428	100.00%	<div><div></div></div>	352	75	1
Contest Totals	464			382	81	1
Precincts Reporting	1 of 1					

**TAX COLLECTOR Knoxville Borough**

Vote For 1

	TOTAL	VOTE %		Election Day	Absentee /Mail-in Ballots	Provisional
Write-In Totals	1	100.00%	<div><div></div></div>	1	0	0
Not Assigned	1	100.00%	<div><div></div></div>	1	0	0
Total Votes Cast	1	100.00%	<div><div></div></div>	1	0	0
Contest Totals	132			120	11	1
Precincts Reporting	1 of 1					

Summary Results Report  
General November 4 2025  
November 4 2025

OFFICIAL RESULTS

Tioga County

**TAX COLLECTOR Lawrence Township**

Vote For 1

	TOTAL	VOTE %		Election Day	Absentee /Mail-in Ballots	Provisional
Write-In: Alan Hart	3	18.75%	<div><div></div></div>	3	0	0
Write-In Totals	16	100.00%	<div><div></div></div>	14	2	0
Not Assigned	13	81.25%	<div><div></div></div>	11	2	0
Total Votes Cast	16	100.00%	<div><div></div></div>	14	2	0
Contest Totals	325			275	50	0
Precincts Reporting	1 of 1					

**TAX COLLECTOR Lawrenceville Borough**

Vote For 1

	TOTAL	VOTE %		Election Day	Absentee /Mail-in Ballots	Provisional
REP Karin R Penzone	70	62.50%	<div><div></div></div>	57	13	0
Write-In Totals	42	37.50%	<div><div></div></div>	41	1	0
Not Assigned	42	37.50%	<div><div></div></div>	41	1	0
Total Votes Cast	112	100.00%	<div><div></div></div>	98	14	0
Contest Totals	136			119	17	0
Precincts Reporting	1 of 1					

**TAX COLLECTOR Liberty Township**

Vote For 1

	TOTAL	VOTE %		Election Day	Absentee /Mail-in Ballots	Provisional
Write-In Totals	4	100.00%	<div><div></div></div>	4	0	0
Not Assigned	4	100.00%	<div><div></div></div>	4	0	0
Total Votes Cast	4	100.00%	<div><div></div></div>	4	0	0
Contest Totals	306			263	43	0
Precincts Reporting	1 of 1					

**TAX COLLECTOR Liberty Borough**

Vote For 1

	TOTAL	VOTE %		Election Day	Absentee /Mail-in Ballots	Provisional
Write-In: Vernon Wollett III	2	40.00%	<div><div></div></div>	2	0	0
Write-In Totals	5	100.00%	<div><div></div></div>	4	1	0
Not Assigned	3	60.00%	<div><div></div></div>	2	1	0
Total Votes Cast	5	100.00%	<div><div></div></div>	4	1	0
Contest Totals	76			69	7	0
Precincts Reporting	1 of 1					

Summary Results Report  
General November 4 2025  
November 4 2025

OFFICIAL RESULTS

Tioga County

**TAX COLLECTOR Mansfield Borough**

Vote For 1

	TOTAL	VOTE %		Election Day	Absentee /Mail-in Ballots	Provisional
Write-In: Janice Colegrove	2	10.53%	<div><div></div></div>	1	1	0
Write-In Totals	19	100.00%	<div><div></div></div>	14	5	0
Not Assigned	17	89.47%	<div><div></div></div>	13	4	0
Total Votes Cast	19	100.00%	<div><div></div></div>	14	5	0
Contest Totals	500			396	103	1
Precincts Reporting	1 of 1					

**TAX COLLECTOR Middlebury Township**

Vote For 1

	TOTAL	VOTE %		Election Day	Absentee /Mail-in Ballots	Provisional
REP Thomas S Perry	385	99.74%	<div><div></div></div>	347	38	0
Write-In Totals	1	0.26%	<div><div></div></div>	1	0	0
Not Assigned	1	0.26%	<div><div></div></div>	1	0	0
Total Votes Cast	386	100.00%	<div><div></div></div>	348	38	0
Contest Totals	429			377	52	0
Precincts Reporting	1 of 1					

**TAX COLLECTOR Morris Township**

Vote For 1

	TOTAL	VOTE %		Election Day	Absentee /Mail-in Ballots	Provisional
Write-In: Morgan Penn	3	27.27%	<div><div></div></div>	3	0	0
Write-In Totals	11	100.00%	<div><div></div></div>	11	0	0
Not Assigned	8	72.73%	<div><div></div></div>	8	0	0
Total Votes Cast	11	100.00%	<div><div></div></div>	11	0	0
Contest Totals	194			167	27	0
Precincts Reporting	1 of 1					

**TAX COLLECTOR Nelson Township**

Vote For 1

	TOTAL	VOTE %		Election Day	Absentee /Mail-in Ballots	Provisional
Write-In: Nancy Tubbs	1	33.33%	<div><div></div></div>	1	0	0
Write-In: Terri Card	1	33.33%	<div><div></div></div>	1	0	0
Write-In Totals	3	100.00%	<div><div></div></div>	3	0	0
Not Assigned	1	33.33%	<div><div></div></div>	1	0	0
Total Votes Cast	3	100.00%	<div><div></div></div>	3	0	0
Contest Totals	119			106	13	0
Precincts Reporting	1 of 1					

Summary Results Report  
General November 4 2025  
November 4 2025

OFFICIAL RESULTS

Tioga County

**TAX COLLECTOR Osceola Township**

Vote For 1

	TOTAL	VOTE %		Election Day	Absentee /Mail-in Ballots	Provisional
REP Jennifer Rumsey	98	100.00%	<div></div>	91	7	0
Write-In Totals	0	0.00%	<div></div>	0	0	0
Not Assigned	0	0.00%	<div></div>	0	0	0
Total Votes Cast	98	100.00%	<div></div>	91	7	0
Contest Totals	113			106	7	0
Precincts Reporting	1 of 1					

**TAX COLLECTOR Putnam Township**

Vote For 1

	TOTAL	VOTE %		Election Day	Absentee /Mail-in Ballots	Provisional
Write-In: Teresa Senchur	2	100.00%	<div></div>	1	1	0
Write-In Totals	2	100.00%	<div></div>	1	1	0
Not Assigned	0	0.00%	<div></div>	0	0	0
Total Votes Cast	2	100.00%	<div></div>	1	1	0
Contest Totals	105			95	10	0
Precincts Reporting	1 of 1					

**TAX COLLECTOR Richmond Township**

Vote For 1

	TOTAL	VOTE %		Election Day	Absentee /Mail-in Ballots	Provisional
REP Denise J Long	556	99.82%	<div></div>	453	103	0
Write-In Totals	1	0.18%	<div></div>	1	0	0
Not Assigned	1	0.18%	<div></div>	1	0	0
Total Votes Cast	557	100.00%	<div></div>	454	103	0
Contest Totals	619			494	125	0
Precincts Reporting	1 of 1					

**TAX COLLECTOR Roseville Borough**

Vote For 1

	TOTAL	VOTE %		Election Day	Absentee /Mail-in Ballots	Provisional
Write-In Totals	2	100.00%	<div></div>	2	0	0
Not Assigned	2	100.00%	<div></div>	2	0	0
Total Votes Cast	2	100.00%	<div></div>	2	0	0
Contest Totals	42			39	3	0
Precincts Reporting	1 of 1					

Summary Results Report  
General November 4 2025  
November 4 2025

OFFICIAL RESULTS

Tioga County

**TAX COLLECTOR Rutland Township**

Vote For 1

	TOTAL	VOTE %		Election Day	Absentee /Mail-in Ballots	Provisional
Write-In: Deborah Denise Curren	1	12.50%	<div><div></div></div>	0	1	0
Write-In: Laura Giles	1	12.50%	<div><div></div></div>	1	0	0
Write-In: Robert Schwoyer	1	12.50%	<div><div></div></div>	1	0	0
Write-In: Jeffery M Kennedy	1	12.50%	<div><div></div></div>	1	0	0
Write-In Totals	8	100.00%	<div><div></div></div>	7	1	0
Not Assigned	4	50.00%	<div><div></div></div>	4	0	0
Total Votes Cast	8	100.00%	<div><div></div></div>	7	1	0
Contest Totals	220			194	26	0
Precincts Reporting	1 of 1					

**TAX COLLECTOR Shippen Township**

Vote For 1

	TOTAL	VOTE %		Election Day	Absentee /Mail-in Ballots	Provisional
Write-In: Traci Citrino	1	20.00%	<div><div></div></div>	1	0	0
Write-In: Belinda Frost	1	20.00%	<div><div></div></div>	0	1	0
Write-In Totals	5	100.00%	<div><div></div></div>	4	1	0
Not Assigned	3	60.00%	<div><div></div></div>	3	0	0
Total Votes Cast	5	100.00%	<div><div></div></div>	4	1	0
Contest Totals	118			100	18	0
Precincts Reporting	1 of 1					

**TAX COLLECTOR Sullivan Township**

Vote For 1

	TOTAL	VOTE %		Election Day	Absentee /Mail-in Ballots	Provisional
Write-In: Daniel F. Oakes	3	20.00%	<div><div></div></div>	3	0	0
Write-In Totals	15	100.00%	<div><div></div></div>	13	2	0
Not Assigned	12	80.00%	<div><div></div></div>	10	2	0
Total Votes Cast	15	100.00%	<div><div></div></div>	13	2	0
Contest Totals	428			370	58	0
Precincts Reporting	1 of 1					

**TAX COLLECTOR Tioga Township**

Vote For 1

	TOTAL	VOTE %		Election Day	Absentee /Mail-in Ballots	Provisional
Write-In: Charles Forsyth	2	18.18%	<div><div></div></div>	0	2	0
Write-In Totals	11	100.00%	<div><div></div></div>	6	5	0
Not Assigned	9	81.82%	<div><div></div></div>	6	3	0
Total Votes Cast	11	100.00%	<div><div></div></div>	6	5	0
Contest Totals	201			175	26	0
Precincts Reporting	1 of 1					



Summary Results Report  
General November 4 2025  
November 4 2025

OFFICIAL RESULTS

Tioga County

**TAX COLLECTOR Tioga Borough**

Vote For 1

	TOTAL	VOTE %		Election Day	Absentee /Mail-in Ballots	Provisional
Write-In: Barbara Critcher	3	37.50%	<div><div></div></div>	2	1	0
Write-In Totals	8	100.00%	<div><div></div></div>	6	2	0
Not Assigned	5	62.50%	<div><div></div></div>	4	1	0
Total Votes Cast	8	100.00%	<div><div></div></div>	6	2	0
Contest Totals	112			93	19	0
Precincts Reporting	1 of 1					

**TAX COLLECTOR Union Township**

Vote For 1

	TOTAL	VOTE %		Election Day	Absentee /Mail-in Ballots	Provisional
Write-In: Diane Deljanovan	1	50.00%	<div><div></div></div>	1	0	0
Write-In Totals	2	100.00%	<div><div></div></div>	2	0	0
Not Assigned	1	50.00%	<div><div></div></div>	1	0	0
Total Votes Cast	2	100.00%	<div><div></div></div>	2	0	0
Contest Totals	208			185	23	0
Precincts Reporting	1 of 1					

**TAX COLLECTOR Ward Township**

Vote For 1

	TOTAL	VOTE %		Election Day	Absentee /Mail-in Ballots	Provisional
Write-In Totals	0			0	0	0
Not Assigned	0			0	0	0
Total Votes Cast	0			0	0	0
Contest Totals	64			53	11	0
Precincts Reporting	1 of 1					

**TAX COLLECTOR Wellsboro Boro Ward 1**

Vote For 1

	TOTAL	VOTE %		Election Day	Absentee /Mail-in Ballots	Provisional
REP Mary A Carson	383	98.97%	<div><div></div></div>	310	73	0
Write-In Totals	4	1.03%	<div><div></div></div>	2	2	0
Not Assigned	4	1.03%	<div><div></div></div>	2	2	0
Total Votes Cast	387	100.00%	<div><div></div></div>	312	75	0
Contest Totals	452			362	90	0
Precincts Reporting	1 of 1					

Summary Results Report  
General November 4 2025  
November 4 2025

OFFICIAL RESULTS

Tioga County

**TAX COLLECTOR Wellsboro Boro Ward 2**

Vote For 1

	TOTAL	VOTE %		Election Day	Absentee /Mail-in Ballots	Provisional
REP Mary A Carson	448	99.12%	<div><div></div></div>	343	103	2
Write-In Totals	4	0.88%	<div><div></div></div>	2	2	0
Not Assigned	4	0.88%	<div><div></div></div>	2	2	0
Total Votes Cast	452	100.00%	<div><div></div></div>	345	105	2
Contest Totals	552			411	139	2
Precincts Reporting	1 of 1					

**TAX COLLECTOR Westfield Township**

Vote For 1

	TOTAL	VOTE %		Election Day	Absentee /Mail-in Ballots	Provisional
Write-In: Julie Whitesell	2	50.00%	<div><div></div></div>	2	0	0
Write-In Totals	4	100.00%	<div><div></div></div>	4	0	0
Not Assigned	2	50.00%	<div><div></div></div>	2	0	0
Total Votes Cast	4	100.00%	<div><div></div></div>	4	0	0
Contest Totals	196			170	26	0
Precincts Reporting	1 of 1					

**TAX COLLECTOR Westfield Borough**

Vote For 1

	TOTAL	VOTE %		Election Day	Absentee /Mail-in Ballots	Provisional
DEM Constance E Reed	143	100.00%	<div><div></div></div>	120	23	0
Write-In Totals	0	0.00%	<div><div></div></div>	0	0	0
Not Assigned	0	0.00%	<div><div></div></div>	0	0	0
Total Votes Cast	143	100.00%	<div><div></div></div>	120	23	0
Contest Totals	165			141	24	0
Precincts Reporting	1 of 1					

**JUDGE OF ELECTION Bloss Township**

Vote For 1

	TOTAL	VOTE %		Election Day	Absentee /Mail-in Ballots	Provisional
REP Pamela J DeRemer	109	99.09%	<div><div></div></div>	103	6	0
Write-In Totals	1	0.91%	<div><div></div></div>	0	1	0
Not Assigned	1	0.91%	<div><div></div></div>	0	1	0
Total Votes Cast	110	100.00%	<div><div></div></div>	103	7	0
Contest Totals	125			115	10	0
Precincts Reporting	1 of 1					

Summary Results Report  
General November 4 2025  
November 4 2025

OFFICIAL RESULTS

Tioga County

**JUDGE OF ELECTION Blossburg Borough**

Vote For 1

	TOTAL	VOTE %		Election Day	Absentee /Mail-in Ballots	Provisional
REP Hazel Osborne	379	99.21%	<div><div></div></div>	341	38	0
Write-In Totals	3	0.79%	<div><div></div></div>	1	2	0
Not Assigned	3	0.79%	<div><div></div></div>	1	2	0
Total Votes Cast	382	100.00%	<div><div></div></div>	342	40	0
Contest Totals	434			385	49	0
Precincts Reporting	1 of 1					

**JUDGE OF ELECTION Brookfield Township**

Vote For 1

	TOTAL	VOTE %		Election Day	Absentee /Mail-in Ballots	Provisional
REP Cristine K Bowers	102	99.03%	<div><div></div></div>	91	11	0
Write-In Totals	1	0.97%	<div><div></div></div>	0	1	0
Not Assigned	1	0.97%	<div><div></div></div>	0	1	0
Total Votes Cast	103	100.00%	<div><div></div></div>	91	12	0
Contest Totals	117			97	20	0
Precincts Reporting	1 of 1					

**JUDGE OF ELECTION Charleston Township**

Vote For 1

	TOTAL	VOTE %		Election Day	Absentee /Mail-in Ballots	Provisional
REP Pamela J English	902	98.36%	<div><div></div></div>	738	164	0
Write-In Totals	15	1.64%	<div><div></div></div>	14	1	0
Not Assigned	15	1.64%	<div><div></div></div>	14	1	0
Total Votes Cast	917	100.00%	<div><div></div></div>	752	165	0
Contest Totals	1,083			815	268	0
Precincts Reporting	1 of 1					

**JUDGE OF ELECTION Chatham Township**

Vote For 1

	TOTAL	VOTE %		Election Day	Absentee /Mail-in Ballots	Provisional
REP Annette Miles	171	98.28%	<div><div></div></div>	155	16	0
Write-In Totals	3	1.72%	<div><div></div></div>	2	1	0
Not Assigned	3	1.72%	<div><div></div></div>	2	1	0
Total Votes Cast	174	100.00%	<div><div></div></div>	157	17	0
Contest Totals	190			165	25	0
Precincts Reporting	1 of 1					

Summary Results Report  
General November 4 2025  
November 4 2025

OFFICIAL RESULTS

Tioga County

**JUDGE OF ELECTION Clymer Township**

Vote For 1

	TOTAL	VOTE %		Election Day	Absentee /Mail-in Ballots	Provisional
Write-In: Kendra Miles	21	70.00%	<div><div></div></div>	21	0	0
Write-In Totals	30	100.00%	<div><div></div></div>	30	0	0
Not Assigned	9	30.00%	<div><div></div></div>	9	0	0
Total Votes Cast	30	100.00%	<div><div></div></div>	30	0	0
Contest Totals	179			159	20	0
Precincts Reporting	1 of 1					

**JUDGE OF ELECTION Covington Township**

Vote For 1

	TOTAL	VOTE %		Election Day	Absentee /Mail-in Ballots	Provisional
REP Kathy Peoples	249	99.60%	<div><div></div></div>	222	27	0
Write-In Totals	1	0.40%	<div><div></div></div>	1	0	0
Not Assigned	1	0.40%	<div><div></div></div>	1	0	0
Total Votes Cast	250	100.00%	<div><div></div></div>	223	27	0
Contest Totals	286			255	31	0
Precincts Reporting	1 of 1					

**JUDGE OF ELECTION Deerfield Township**

Vote For 1

	TOTAL	VOTE %		Election Day	Absentee /Mail-in Ballots	Provisional
REP Mary E Butler	167	99.40%	<div><div></div></div>	149	18	0
Write-In Totals	1	0.60%	<div><div></div></div>	1	0	0
Not Assigned	1	0.60%	<div><div></div></div>	1	0	0
Total Votes Cast	168	100.00%	<div><div></div></div>	150	18	0
Contest Totals	181			157	24	0
Precincts Reporting	1 of 1					

**JUDGE OF ELECTION Delmar Township North**

Vote For 1

	TOTAL	VOTE %		Election Day	Absentee /Mail-in Ballots	Provisional
Write-In: Melissa Taylor	3	21.43%	<div><div></div></div>	0	3	0
Write-In Totals	14	100.00%	<div><div></div></div>	9	5	0
Not Assigned	11	78.57%	<div><div></div></div>	9	2	0
Total Votes Cast	14	100.00%	<div><div></div></div>	9	5	0
Contest Totals	597			441	156	0
Precincts Reporting	1 of 1					

Summary Results Report  
General November 4 2025  
November 4 2025

OFFICIAL RESULTS

Tioga County

**JUDGE OF ELECTION Delmar Township South**

Vote For 1

	TOTAL	VOTE %		Election Day	Absentee /Mail-in Ballots	Provisional
Write-In: Janell M Neuhauser	1	16.67%	<div><div></div></div>	1	0	0
Write-In: Jeremy Flannery	1	16.67%	<div><div></div></div>	1	0	0
Write-In Totals	6	100.00%	<div><div></div></div>	5	1	0
Not Assigned	4	66.67%	<div><div></div></div>	3	1	0
Total Votes Cast	6	100.00%	<div><div></div></div>	5	1	0
Contest Totals	273			220	53	0
Precincts Reporting	1 of 1					

**JUDGE OF ELECTION Duncan Township**

Vote For 1

	TOTAL	VOTE %		Election Day	Absentee /Mail-in Ballots	Provisional
Write-In: Mark Copp	2	25.00%	<div><div></div></div>	1	1	0
Write-In Totals	8	100.00%	<div><div></div></div>	6	2	0
Not Assigned	6	75.00%	<div><div></div></div>	5	1	0
Total Votes Cast	8	100.00%	<div><div></div></div>	6	2	0
Contest Totals	86			74	11	1
Precincts Reporting	1 of 1					

**JUDGE OF ELECTION Elk Township**

Vote For 1

	TOTAL	VOTE %		Election Day	Absentee /Mail-in Ballots	Provisional
Write-In: Kelly Bonniger	5	100.00%	<div><div></div></div>	5	0	0
Write-In Totals	5	100.00%	<div><div></div></div>	5	0	0
Not Assigned	0	0.00%	<div><div></div></div>	0	0	0
Total Votes Cast	5	100.00%	<div><div></div></div>	5	0	0
Contest Totals	15			14	1	0
Precincts Reporting	1 of 1					

**JUDGE OF ELECTION Elkland Borough**

Vote For 1

	TOTAL	VOTE %		Election Day	Absentee /Mail-in Ballots	Provisional
REP Natalie Casbeer	357	99.72%	<div><div></div></div>	312	45	0
Write-In Totals	1	0.28%	<div><div></div></div>	1	0	0
Not Assigned	1	0.28%	<div><div></div></div>	1	0	0
Total Votes Cast	358	100.00%	<div><div></div></div>	313	45	0
Contest Totals	400			341	59	0
Precincts Reporting	1 of 1					

Summary Results Report  
General November 4 2025  
November 4 2025

OFFICIAL RESULTS

Tioga County

**JUDGE OF ELECTION Farmington Township**

Vote For 1

	TOTAL	VOTE %		Election Day	Absentee /Mail-in Ballots	Provisional
REP Lucinda Stratton	150	99.34%	<div><div></div></div>	138	12	0
Write-In Totals	1	0.66%	<div><div></div></div>	1	0	0
Not Assigned	1	0.66%	<div><div></div></div>	1	0	0
Total Votes Cast	151	100.00%	<div><div></div></div>	139	12	0
Contest Totals	182			163	19	0
Precincts Reporting	1 of 1					

**JUDGE OF ELECTION Gaines Township**

Vote For 1

	TOTAL	VOTE %		Election Day	Absentee /Mail-in Ballots	Provisional
DEM Deborah Jo Kearse	126	98.44%	<div><div></div></div>	97	29	0
Write-In Totals	2	1.56%	<div><div></div></div>	2	0	0
Not Assigned	2	1.56%	<div><div></div></div>	2	0	0
Total Votes Cast	128	100.00%	<div><div></div></div>	99	29	0
Contest Totals	171			136	35	0
Precincts Reporting	1 of 1					

**JUDGE OF ELECTION Hamilton Township**

Vote For 1

	TOTAL	VOTE %		Election Day	Absentee /Mail-in Ballots	Provisional
REP Susan R Berguson	108	100.00%	<div><div></div></div>	98	10	0
Write-In Totals	0	0.00%	<div><div></div></div>	0	0	0
Not Assigned	0	0.00%	<div><div></div></div>	0	0	0
Total Votes Cast	108	100.00%	<div><div></div></div>	98	10	0
Contest Totals	118			104	14	0
Precincts Reporting	1 of 1					

**JUDGE OF ELECTION Jackson Township**

Vote For 1

	TOTAL	VOTE %		Election Day	Absentee /Mail-in Ballots	Provisional
REP Margaret K Hughes	405	99.75%	<div><div></div></div>	348	56	1
Write-In Totals	1	0.25%	<div><div></div></div>	1	0	0
Not Assigned	1	0.25%	<div><div></div></div>	1	0	0
Total Votes Cast	406	100.00%	<div><div></div></div>	349	56	1
Contest Totals	464			382	81	1
Precincts Reporting	1 of 1					

Summary Results Report  
General November 4 2025  
November 4 2025

OFFICIAL RESULTS

Tioga County

**JUDGE OF ELECTION Knoxville Borough**

Vote For 1

	TOTAL	VOTE %		Election Day	Absentee /Mail-in Ballots	Provisional
REP Colleen Mortimer	125	100.00%	<div></div>	114	10	1
Write-In Totals	0	0.00%	<div></div>	0	0	0
Not Assigned	0	0.00%	<div></div>	0	0	0
Total Votes Cast	125	100.00%	<div></div>	114	10	1
Contest Totals	132			120	11	1
Precincts Reporting	1 of 1					

**JUDGE OF ELECTION Lawrence Township**

Vote For 1

	TOTAL	VOTE %		Election Day	Absentee /Mail-in Ballots	Provisional
REP Linda Whiting	297	100.00%	<div></div>	250	47	0
Write-In Totals	0	0.00%	<div></div>	0	0	0
Not Assigned	0	0.00%	<div></div>	0	0	0
Total Votes Cast	297	100.00%	<div></div>	250	47	0
Contest Totals	325			275	50	0
Precincts Reporting	1 of 1					

**JUDGE OF ELECTION Lawrenceville Borough**

Vote For 1

	TOTAL	VOTE %		Election Day	Absentee /Mail-in Ballots	Provisional
REP Alan D Losey	119	95.97%	<div></div>	106	13	0
Write-In Totals	5	4.03%	<div></div>	5	0	0
Not Assigned	5	4.03%	<div></div>	5	0	0
Total Votes Cast	124	100.00%	<div></div>	111	13	0
Contest Totals	136			119	17	0
Precincts Reporting	1 of 1					

**JUDGE OF ELECTION Liberty Township**

Vote For 1

	TOTAL	VOTE %		Election Day	Absentee /Mail-in Ballots	Provisional
REP Joan Blackwell	289	99.66%	<div></div>	253	36	0
Write-In Totals	1	0.34%	<div></div>	1	0	0
Not Assigned	1	0.34%	<div></div>	1	0	0
Total Votes Cast	290	100.00%	<div></div>	254	36	0
Contest Totals	306			263	43	0
Precincts Reporting	1 of 1					

Summary Results Report  
General November 4 2025  
November 4 2025

OFFICIAL RESULTS

Tioga County

**JUDGE OF ELECTION Liberty Borough**

Vote For 1

	TOTAL	VOTE %		Election Day	Absentee /Mail-in Ballots	Provisional
Write-In: Stephanie Calkins	1	11.11%	<div><div></div></div>	1	0	0
Write-In: Sherry Oakley	1	11.11%	<div><div></div></div>	1	0	0
Write-In: Vernon Wollett III	1	11.11%	<div><div></div></div>	1	0	0
Write-In: Sarah Colegrove	1	11.11%	<div><div></div></div>	1	0	0
Write-In: David Nearhoof	1	11.11%	<div><div></div></div>	1	0	0
Write-In Totals	9	100.00%	<div><div></div></div>	8	1	0
Not Assigned	4	44.44%	<div><div></div></div>	3	1	0
Total Votes Cast	9	100.00%	<div><div></div></div>	8	1	0
Contest Totals	76			69	7	0
Precincts Reporting	1 of 1					

**JUDGE OF ELECTION Mansfield Borough**

Vote For 1

	TOTAL	VOTE %		Election Day	Absentee /Mail-in Ballots	Provisional
REP Debra Colegrove	397	97.07%	<div><div></div></div>	320	77	0
Write-In Totals	12	2.93%	<div><div></div></div>	8	4	0
Not Assigned	12	2.93%	<div><div></div></div>	8	4	0
Total Votes Cast	409	100.00%	<div><div></div></div>	328	81	0
Contest Totals	500			396	103	1
Precincts Reporting	1 of 1					

**JUDGE OF ELECTION Middlebury Township**

Vote For 1

	TOTAL	VOTE %		Election Day	Absentee /Mail-in Ballots	Provisional
DEM Philip E Barnes	258	95.20%	<div><div></div></div>	221	37	0
Write-In Totals	13	4.80%	<div><div></div></div>	13	0	0
Not Assigned	13	4.80%	<div><div></div></div>	13	0	0
Total Votes Cast	271	100.00%	<div><div></div></div>	234	37	0
Contest Totals	429			377	52	0
Precincts Reporting	1 of 1					

**JUDGE OF ELECTION Morris Township**

Vote For 1

	TOTAL	VOTE %		Election Day	Absentee /Mail-in Ballots	Provisional
DEM Anamae Fabian	149	98.68%	<div><div></div></div>	128	21	0
Write-In Totals	2	1.32%	<div><div></div></div>	2	0	0
Not Assigned	2	1.32%	<div><div></div></div>	2	0	0
Total Votes Cast	151	100.00%	<div><div></div></div>	130	21	0
Contest Totals	194			167	27	0
Precincts Reporting	1 of 1					



Summary Results Report  
General November 4 2025  
November 4 2025

OFFICIAL RESULTS

Tioga County

**JUDGE OF ELECTION Nelson Township**

Vote For 1

	TOTAL	VOTE %		Election Day	Absentee /Mail-in Ballots	Provisional
REP Juanita Wheeler	101	100.00%	<div><div></div></div>	96	5	0
Write-In Totals	0	0.00%	<div><div></div></div>	0	0	0
Not Assigned	0	0.00%	<div><div></div></div>	0	0	0
Total Votes Cast	101	100.00%	<div><div></div></div>	96	5	0
Contest Totals	119			106	13	0
Precincts Reporting	1 of 1					

**JUDGE OF ELECTION Osceola Township**

Vote For 1

	TOTAL	VOTE %		Election Day	Absentee /Mail-in Ballots	Provisional
Write-In: Kathy Tucker	1	14.29%	<div><div></div></div>	1	0	0
Write-In: Lisa Nelson	1	14.29%	<div><div></div></div>	1	0	0
Write-In: Melissa Slocum	1	14.29%	<div><div></div></div>	1	0	0
Write-In: Robin Moore	1	14.29%	<div><div></div></div>	1	0	0
Write-In Totals	7	100.00%	<div><div></div></div>	7	0	0
Not Assigned	3	42.86%	<div><div></div></div>	3	0	0
Total Votes Cast	7	100.00%	<div><div></div></div>	7	0	0
Contest Totals	113			106	7	0
Precincts Reporting	1 of 1					

**JUDGE OF ELECTION Putnam Township**

Vote For 1

	TOTAL	VOTE %		Election Day	Absentee /Mail-in Ballots	Provisional
REP Laura Weiskopff	85	98.84%	<div><div></div></div>	77	8	0
Write-In Totals	1	1.16%	<div><div></div></div>	1	0	0
Not Assigned	1	1.16%	<div><div></div></div>	1	0	0
Total Votes Cast	86	100.00%	<div><div></div></div>	78	8	0
Contest Totals	105			95	10	0
Precincts Reporting	1 of 1					

**JUDGE OF ELECTION Richmond Township**

Vote For 1

	TOTAL	VOTE %		Election Day	Absentee /Mail-in Ballots	Provisional
REP Deborah J Calkins	563	99.82%	<div><div></div></div>	463	100	0
Write-In Totals	1	0.18%	<div><div></div></div>	1	0	0
Not Assigned	1	0.18%	<div><div></div></div>	1	0	0
Total Votes Cast	564	100.00%	<div><div></div></div>	464	100	0
Contest Totals	619			494	125	0
Precincts Reporting	1 of 1					

Summary Results Report  
General November 4 2025  
November 4 2025

OFFICIAL RESULTS

Tioga County

**JUDGE OF ELECTION Roseville Borough**

Vote For 1

	TOTAL	VOTE %		Election Day	Absentee /Mail-in Ballots	Provisional
DEM Donna Wilson	35	100.00%	<div></div>	32	3	0
Write-In Totals	0	0.00%	<div></div>	0	0	0
Not Assigned	0	0.00%	<div></div>	0	0	0
Total Votes Cast	35	100.00%	<div></div>	32	3	0
Contest Totals	42			39	3	0
Precincts Reporting	1 of 1					

**JUDGE OF ELECTION Rutland Township**

Vote For 1

	TOTAL	VOTE %		Election Day	Absentee /Mail-in Ballots	Provisional
Write-In Totals	4	100.00%	<div></div>	4	0	0
Not Assigned	4	100.00%	<div></div>	4	0	0
Total Votes Cast	4	100.00%	<div></div>	4	0	0
Contest Totals	220			194	26	0
Precincts Reporting	1 of 1					

**JUDGE OF ELECTION Shippen Township**

Vote For 1

	TOTAL	VOTE %		Election Day	Absentee /Mail-in Ballots	Provisional
REP Renee L Hider	102	100.00%	<div></div>	92	10	0
Write-In Totals	0	0.00%	<div></div>	0	0	0
Not Assigned	0	0.00%	<div></div>	0	0	0
Total Votes Cast	102	100.00%	<div></div>	92	10	0
Contest Totals	118			100	18	0
Precincts Reporting	1 of 1					

**JUDGE OF ELECTION Sullivan Township**

Vote For 1

	TOTAL	VOTE %		Election Day	Absentee /Mail-in Ballots	Provisional
REP Debra Catellier	371	98.41%	<div></div>	327	44	0
Write-In Totals	6	1.59%	<div></div>	6	0	0
Not Assigned	6	1.59%	<div></div>	6	0	0
Total Votes Cast	377	100.00%	<div></div>	333	44	0
Contest Totals	428			370	58	0
Precincts Reporting	1 of 1					

Summary Results Report  
General November 4 2025  
November 4 2025

OFFICIAL RESULTS

Tioga County

**JUDGE OF ELECTION Tioga Township**

Vote For 1

	TOTAL	VOTE %		Election Day	Absentee /Mail-in Ballots	Provisional
REP Heather J Short	179	98.90%	<div><div></div></div>	158	21	0
Write-In Totals	2	1.10%	<div><div></div></div>	0	2	0
Not Assigned	2	1.10%	<div><div></div></div>	0	2	0
Total Votes Cast	181	100.00%	<div><div></div></div>	158	23	0
Contest Totals	201			175	26	0
Precincts Reporting	1 of 1					

**JUDGE OF ELECTION Tioga Borough**

Vote For 1

	TOTAL	VOTE %		Election Day	Absentee /Mail-in Ballots	Provisional
REP Victoria M Hyde	87	94.57%	<div><div></div></div>	78	9	0
Write-In Totals	5	5.43%	<div><div></div></div>	2	3	0
Not Assigned	5	5.43%	<div><div></div></div>	2	3	0
Total Votes Cast	92	100.00%	<div><div></div></div>	80	12	0
Contest Totals	112			93	19	0
Precincts Reporting	1 of 1					

**JUDGE OF ELECTION Union Township**

Vote For 1

	TOTAL	VOTE %		Election Day	Absentee /Mail-in Ballots	Provisional
REP JoAnne Tarbox	192	100.00%	<div><div></div></div>	173	19	0
Write-In Totals	0	0.00%	<div><div></div></div>	0	0	0
Not Assigned	0	0.00%	<div><div></div></div>	0	0	0
Total Votes Cast	192	100.00%	<div><div></div></div>	173	19	0
Contest Totals	208			185	23	0
Precincts Reporting	1 of 1					

**JUDGE OF ELECTION Ward Township**

Vote For 1

	TOTAL	VOTE %		Election Day	Absentee /Mail-in Ballots	Provisional
Write-In: Candise Learn	6	75.00%	<div><div></div></div>	6	0	0
Write-In Totals	8	100.00%	<div><div></div></div>	8	0	0
Not Assigned	2	25.00%	<div><div></div></div>	2	0	0
Total Votes Cast	8	100.00%	<div><div></div></div>	8	0	0
Contest Totals	64			53	11	0
Precincts Reporting	1 of 1					

Summary Results Report  
General November 4 2025  
November 4 2025

OFFICIAL RESULTS

Tioga County

**JUDGE OF ELECTION Wellsboro Boro Ward 1**

Vote For 1

	TOTAL	VOTE %		Election Day	Absentee /Mail-in Ballots	Provisional
Write-In: Rachel Burrous	3	13.64%	<div><div></div></div>	3	0	0
Write-In Totals	22	100.00%	<div><div></div></div>	16	6	0
Not Assigned	19	86.36%	<div><div></div></div>	13	6	0
Total Votes Cast	22	100.00%	<div><div></div></div>	16	6	0
Contest Totals	452			362	90	0
Precincts Reporting	1 of 1					

**JUDGE OF ELECTION Wellsboro Boro Ward 2**

Vote For 1

	TOTAL	VOTE %		Election Day	Absentee /Mail-in Ballots	Provisional
DEM Jennifer A Roth	381	96.95%	<div><div></div></div>	275	106	0
Write-In Totals	12	3.05%	<div><div></div></div>	11	1	0
Not Assigned	12	3.05%	<div><div></div></div>	11	1	0
Total Votes Cast	393	100.00%	<div><div></div></div>	286	107	0
Contest Totals	552			411	139	2
Precincts Reporting	1 of 1					

**JUDGE OF ELECTION Westfield Township**

Vote For 1

	TOTAL	VOTE %		Election Day	Absentee /Mail-in Ballots	Provisional
Write-In: Denise Clark	6	85.71%	<div><div></div></div>	6	0	0
Write-In Totals	7	100.00%	<div><div></div></div>	7	0	0
Not Assigned	1	14.29%	<div><div></div></div>	1	0	0
Total Votes Cast	7	100.00%	<div><div></div></div>	7	0	0
Contest Totals	196			170	26	0
Precincts Reporting	1 of 1					

**JUDGE OF ELECTION Westfield Borough**

Vote For 1

	TOTAL	VOTE %		Election Day	Absentee /Mail-in Ballots	Provisional
DEM Louise J Wheaton	131	100.00%	<div><div></div></div>	110	21	0
Write-In Totals	0	0.00%	<div><div></div></div>	0	0	0
Not Assigned	0	0.00%	<div><div></div></div>	0	0	0
Total Votes Cast	131	100.00%	<div><div></div></div>	110	21	0
Contest Totals	165			141	24	0
Precincts Reporting	1 of 1					

Summary Results Report  
General November 4 2025  
November 4 2025

OFFICIAL RESULTS

Tioga County

**INSPECTOR OF ELECTION Bloss Township**

Vote For 1

	TOTAL	VOTE %		Election Day	Absentee /Mail-in Ballots	Provisional
REP Misty Mattison	63	53.39%	<div><div></div></div>	59	4	0
DEM Lori Sherant	55	46.61%	<div><div></div></div>	49	6	0
Write-In Totals	0	0.00%	<div><div></div></div>	0	0	0
Not Assigned	0	0.00%	<div><div></div></div>	0	0	0
Total Votes Cast	118	100.00%	<div><div></div></div>	108	10	0
Contest Totals	125			115	10	0
Precincts Reporting	1 of 1					

**INSPECTOR OF ELECTION Blossburg Borough**

Vote For 1

	TOTAL	VOTE %		Election Day	Absentee /Mail-in Ballots	Provisional
REP Joan B MacBlane	252	59.15%	<div><div></div></div>	229	23	0
DEM Adam Mahonske	174	40.85%	<div><div></div></div>	149	25	0
Write-In Totals	0	0.00%	<div><div></div></div>	0	0	0
Not Assigned	0	0.00%	<div><div></div></div>	0	0	0
Total Votes Cast	426	100.00%	<div><div></div></div>	378	48	0
Contest Totals	434			385	49	0
Precincts Reporting	1 of 1					

**INSPECTOR OF ELECTION Brookfield Township**

Vote For 1

	TOTAL	VOTE %		Election Day	Absentee /Mail-in Ballots	Provisional
REP Jacqueline Mills	84	73.04%	<div><div></div></div>	72	12	0
DEM Elmer E Harman III	31	26.96%	<div><div></div></div>	23	8	0
Write-In Totals	0	0.00%	<div><div></div></div>	0	0	0
Not Assigned	0	0.00%	<div><div></div></div>	0	0	0
Total Votes Cast	115	100.00%	<div><div></div></div>	95	20	0
Contest Totals	117			97	20	0
Precincts Reporting	1 of 1					

**INSPECTOR OF ELECTION Charleston Township**

Vote For 1

	TOTAL	VOTE %		Election Day	Absentee /Mail-in Ballots	Provisional
REP Kenneth P Clark	889	98.34%	<div><div></div></div>	727	162	0
Write-In: Sheila Hagar	1	0.11%	<div><div></div></div>	0	1	0
Write-In: Kevin McNett	1	0.11%	<div><div></div></div>	1	0	0
Write-In: Julianne Snyder	1	0.11%	<div><div></div></div>	1	0	0
Write-In Totals	15	1.66%	<div><div></div></div>	13	2	0
Not Assigned	12	1.33%	<div><div></div></div>	11	1	0
Total Votes Cast	904	100.00%	<div><div></div></div>	740	164	0
Contest Totals	1,083			815	268	0
Precincts Reporting	1 of 1					

**INSPECTOR OF ELECTION Chatham Township**

Vote For 1

	TOTAL	VOTE %		Election Day	Absentee /Mail-in Ballots	Provisional
REP Chelsea Miles	162	95.86%	<div><div></div></div>	148	14	0
Write-In: June A May	6	3.55%	<div><div></div></div>	6	0	0
Write-In Totals	7	4.14%	<div><div></div></div>	6	1	0
Not Assigned	1	0.59%	<div><div></div></div>	0	1	0
Total Votes Cast	169	100.00%	<div><div></div></div>	154	15	0
Contest Totals	190			165	25	0
Precincts Reporting	1 of 1					

**INSPECTOR OF ELECTION Clymer Township**

Vote For 1

	TOTAL	VOTE %		Election Day	Absentee /Mail-in Ballots	Provisional
REP Theresa Mead	152	94.41%	<div><div></div></div>	139	13	0
Write-In: Katrina Gibson	9	5.59%	<div><div></div></div>	9	0	0
Write-In Totals	9	5.59%	<div><div></div></div>	9	0	0
Not Assigned	0	0.00%	<div><div></div></div>	0	0	0
Total Votes Cast	161	100.00%	<div><div></div></div>	148	13	0
Contest Totals	179			159	20	0
Precincts Reporting	1 of 1					

**INSPECTOR OF ELECTION Covington Township**

Vote For 1

	TOTAL	VOTE %		Election Day	Absentee /Mail-in Ballots	Provisional
Write-In: Marjorie Wivell	1	25.00%	<div><div></div></div>	0	1	0
Write-In: Garion Erway	1	25.00%	<div><div></div></div>	1	0	0
Write-In: Todd Boyles	1	25.00%	<div><div></div></div>	1	0	0
Write-In Totals	4	100.00%	<div><div></div></div>	2	2	0
Not Assigned	1	25.00%	<div><div></div></div>	0	1	0
Total Votes Cast	4	100.00%	<div><div></div></div>	2	2	0
Contest Totals	286			255	31	0
Precincts Reporting	1 of 1					

**INSPECTOR OF ELECTION Deerfield Township**

Vote For 1

	TOTAL	VOTE %		Election Day	Absentee /Mail-in Ballots	Provisional
REP Lindsey J Butler	160	98.77%	<div><div></div></div>	143	17	0
Write-In: Brenda K Steadman	2	1.23%	<div><div></div></div>	2	0	0
Write-In Totals	2	1.23%	<div><div></div></div>	2	0	0
Not Assigned	0	0.00%	<div><div></div></div>	0	0	0
Total Votes Cast	162	100.00%	<div><div></div></div>	145	17	0
Contest Totals	181			157	24	0
Precincts Reporting	1 of 1					

Summary Results Report  
General November 4 2025  
November 4 2025

OFFICIAL RESULTS

Tioga County

**INSPECTOR OF ELECTION Delmar Township North**

Vote For 1

	TOTAL	VOTE %		Election Day	Absentee /Mail-in Ballots	Provisional
REP Patricia Perry	384	65.75%	<div><div></div></div>	325	59	0
DEM Melissa B Taylor	198	33.90%	<div><div></div></div>	102	96	0
Write-In Totals	2	0.34%	<div><div></div></div>	2	0	0
Not Assigned	2	0.34%	<div><div></div></div>	2	0	0
Total Votes Cast	584	100.00%	<div><div></div></div>	429	155	0
Contest Totals	597			441	156	0
Precincts Reporting	1 of 1					

**INSPECTOR OF ELECTION Delmar Township South**

Vote For 1

	TOTAL	VOTE %		Election Day	Absentee /Mail-in Ballots	Provisional
Write-In Totals	6	100.00%	<div><div></div></div>	2	4	0
Not Assigned	6	100.00%	<div><div></div></div>	2	4	0
Total Votes Cast	6	100.00%	<div><div></div></div>	2	4	0
Contest Totals	273			220	53	0
Precincts Reporting	1 of 1					

**INSPECTOR OF ELECTION Duncan Township**

Vote For 1

	TOTAL	VOTE %		Election Day	Absentee /Mail-in Ballots	Provisional
REP Lori B Copp	66	97.06%	<div><div></div></div>	56	9	1
Write-In Totals	2	2.94%	<div><div></div></div>	2	0	0
Not Assigned	2	2.94%	<div><div></div></div>	2	0	0
Total Votes Cast	68	100.00%	<div><div></div></div>	58	9	1
Contest Totals	86			74	11	1
Precincts Reporting	1 of 1					

**INSPECTOR OF ELECTION Elk Township**

Vote For 1

	TOTAL	VOTE %		Election Day	Absentee /Mail-in Ballots	Provisional
REP Sue Bonniger	13	92.86%	<div><div></div></div>	12	1	0
Write-In Totals	1	7.14%	<div><div></div></div>	1	0	0
Not Assigned	1	7.14%	<div><div></div></div>	1	0	0
Total Votes Cast	14	100.00%	<div><div></div></div>	13	1	0
Contest Totals	15			14	1	0
Precincts Reporting	1 of 1					

Summary Results Report  
General November 4 2025  
November 4 2025

OFFICIAL RESULTS

Tioga County

**INSPECTOR OF ELECTION Elkland Borough**

Vote For 1

	TOTAL	VOTE %		Election Day	Absentee /Mail-in Ballots	Provisional
REP Karen J Neal	194	50.39%	<div><div></div></div>	169	25	0
DEM Amy Rodriguez	191	49.61%	<div><div></div></div>	161	30	0
Write-In Totals	0	0.00%	<div><div></div></div>	0	0	0
Not Assigned	0	0.00%	<div><div></div></div>	0	0	0
Total Votes Cast	385	100.00%	<div><div></div></div>	330	55	0
Contest Totals	400			341	59	0
Precincts Reporting	1 of 1					

**INSPECTOR OF ELECTION Farmington Township**

Vote For 1

	TOTAL	VOTE %		Election Day	Absentee /Mail-in Ballots	Provisional
REP Maria A VanKirk	142	94.04%	<div><div></div></div>	130	12	0
Write-In: Mary T Miller	7	4.64%	<div><div></div></div>	6	1	0
Write-In Totals	9	5.96%	<div><div></div></div>	8	1	0
Not Assigned	2	1.32%	<div><div></div></div>	2	0	0
Total Votes Cast	151	100.00%	<div><div></div></div>	138	13	0
Contest Totals	182			163	19	0
Precincts Reporting	1 of 1					

**INSPECTOR OF ELECTION Gaines Township**

Vote For 1

	TOTAL	VOTE %		Election Day	Absentee /Mail-in Ballots	Provisional
REP Kathleen M Orr	110	68.75%	<div><div></div></div>	98	12	0
DEM Debra Mann	50	31.25%	<div><div></div></div>	29	21	0
Write-In Totals	0	0.00%	<div><div></div></div>	0	0	0
Not Assigned	0	0.00%	<div><div></div></div>	0	0	0
Total Votes Cast	160	100.00%	<div><div></div></div>	127	33	0
Contest Totals	171			136	35	0
Precincts Reporting	1 of 1					

**INSPECTOR OF ELECTION Hamilton Township**

Vote For 1

	TOTAL	VOTE %		Election Day	Absentee /Mail-in Ballots	Provisional
REP Patricia J Makley	101	92.66%	<div><div></div></div>	91	10	0
Write-In: Kimberly Barnes	5	4.59%	<div><div></div></div>	5	0	0
Write-In Totals	8	7.34%	<div><div></div></div>	8	0	0
Not Assigned	3	2.75%	<div><div></div></div>	3	0	0
Total Votes Cast	109	100.00%	<div><div></div></div>	99	10	0
Contest Totals	118			104	14	0
Precincts Reporting	1 of 1					



Summary Results Report  
General November 4 2025  
November 4 2025

OFFICIAL RESULTS

Tioga County

**INSPECTOR OF ELECTION Jackson Township**

Vote For 1

	TOTAL	VOTE %		Election Day	Absentee /Mail-in Ballots	Provisional
REP Phyllis Curren	382	92.27%	<div><div></div></div>	315	66	1
Write-In: Dolores D Parchesky	31	7.49%	<div><div></div></div>	31	0	0
Write-In Totals	32	7.73%	<div><div></div></div>	32	0	0
Not Assigned	1	0.24%	<div><div></div></div>	1	0	0
Total Votes Cast	414	100.00%	<div><div></div></div>	347	66	1
Contest Totals	464			382	81	1
Precincts Reporting	1 of 1					

**INSPECTOR OF ELECTION Knoxville Borough**

Vote For 1

	TOTAL	VOTE %		Election Day	Absentee /Mail-in Ballots	Provisional
REP John Mortimer	81	61.36%	<div><div></div></div>	78	3	0
DEM Amy Jo Druetto	51	38.64%	<div><div></div></div>	42	8	1
Write-In Totals	0	0.00%	<div><div></div></div>	0	0	0
Not Assigned	0	0.00%	<div><div></div></div>	0	0	0
Total Votes Cast	132	100.00%	<div><div></div></div>	120	11	1
Contest Totals	132			120	11	1
Precincts Reporting	1 of 1					

**INSPECTOR OF ELECTION Lawrence Township**

Vote For 1

	TOTAL	VOTE %		Election Day	Absentee /Mail-in Ballots	Provisional
REP Sally M Gee	305	99.67%	<div><div></div></div>	256	49	0
Write-In: Rosemary Liquori	1	0.33%	<div><div></div></div>	1	0	0
Write-In Totals	1	0.33%	<div><div></div></div>	1	0	0
Not Assigned	0	0.00%	<div><div></div></div>	0	0	0
Total Votes Cast	306	100.00%	<div><div></div></div>	257	49	0
Contest Totals	325			275	50	0
Precincts Reporting	1 of 1					

**INSPECTOR OF ELECTION Lawrenceville Borough**

Vote For 1

	TOTAL	VOTE %		Election Day	Absentee /Mail-in Ballots	Provisional
REP Linda Kilborn	64	60.38%	<div><div></div></div>	52	12	0
Write-In: Lucia Losey	37	34.91%	<div><div></div></div>	37	0	0
Write-In Totals	42	39.62%	<div><div></div></div>	42	0	0
Not Assigned	5	4.72%	<div><div></div></div>	5	0	0
Total Votes Cast	106	100.00%	<div><div></div></div>	94	12	0
Contest Totals	136			119	17	0
Precincts Reporting	1 of 1					

Summary Results Report  
General November 4 2025  
November 4 2025

OFFICIAL RESULTS

Tioga County

**INSPECTOR OF ELECTION Liberty Township**

Vote For 1

	TOTAL	VOTE %		Election Day	Absentee /Mail-in Ballots	Provisional
DEM Cheryl Mase	237	97.13%	<div><div></div></div>	201	36	0
Write-In: Ann Phelps	7	2.87%	<div><div></div></div>	7	0	0
Write-In Totals	7	2.87%	<div><div></div></div>	7	0	0
Not Assigned	0	0.00%	<div><div></div></div>	0	0	0
Total Votes Cast	244	100.00%	<div><div></div></div>	208	36	0
Contest Totals	306			263	43	0
Precincts Reporting	1 of 1					

**INSPECTOR OF ELECTION Liberty Borough**

Vote For 1

	TOTAL	VOTE %		Election Day	Absentee /Mail-in Ballots	Provisional
REP Marcille M Williams	53	71.62%	<div><div></div></div>	48	5	0
DEM Andrea L Doeblor-Gregory	21	28.38%	<div><div></div></div>	19	2	0
Write-In Totals	0	0.00%	<div><div></div></div>	0	0	0
Not Assigned	0	0.00%	<div><div></div></div>	0	0	0
Total Votes Cast	74	100.00%	<div><div></div></div>	67	7	0
Contest Totals	76			69	7	0
Precincts Reporting	1 of 1					

**INSPECTOR OF ELECTION Mansfield Borough**

Vote For 1

	TOTAL	VOTE %		Election Day	Absentee /Mail-in Ballots	Provisional
DEM David E Cummings	306	63.09%	<div><div></div></div>	222	83	1
REP Arnold M Yoder	178	36.70%	<div><div></div></div>	162	16	0
Write-In Totals	1	0.21%	<div><div></div></div>	1	0	0
Not Assigned	1	0.21%	<div><div></div></div>	1	0	0
Total Votes Cast	485	100.00%	<div><div></div></div>	385	99	1
Contest Totals	500			396	103	1
Precincts Reporting	1 of 1					

**INSPECTOR OF ELECTION Middlebury Township**

Vote For 1

	TOTAL	VOTE %		Election Day	Absentee /Mail-in Ballots	Provisional
REP Linda L Gee	383	98.46%	<div><div></div></div>	345	38	0
Write-In: Kimberly Lenher	4	1.03%	<div><div></div></div>	4	0	0
Write-In Totals	6	1.54%	<div><div></div></div>	6	0	0
Not Assigned	2	0.51%	<div><div></div></div>	2	0	0
Total Votes Cast	389	100.00%	<div><div></div></div>	351	38	0
Contest Totals	429			377	52	0
Precincts Reporting	1 of 1					

Summary Results Report  
General November 4 2025  
November 4 2025

OFFICIAL RESULTS

Tioga County

**INSPECTOR OF ELECTION Morris Township**

Vote For 1

	TOTAL	VOTE %		Election Day	Absentee /Mail-in Ballots	Provisional
REP Kathleen Phillips	176	100.00%	<div><div></div></div>	156	20	0
Write-In Totals	0	0.00%	<div><div></div></div>	0	0	0
Not Assigned	0	0.00%	<div><div></div></div>	0	0	0
Total Votes Cast	176	100.00%	<div><div></div></div>	156	20	0
Contest Totals	194			167	27	0
Precincts Reporting	1 of 1					

**INSPECTOR OF ELECTION Nelson Township**

Vote For 1

	TOTAL	VOTE %		Election Day	Absentee /Mail-in Ballots	Provisional
REP Rebecca Colegrove	89	77.39%	<div><div></div></div>	83	6	0
DEM Priscilla Price	26	22.61%	<div><div></div></div>	20	6	0
Write-In Totals	0	0.00%	<div><div></div></div>	0	0	0
Not Assigned	0	0.00%	<div><div></div></div>	0	0	0
Total Votes Cast	115	100.00%	<div><div></div></div>	103	12	0
Contest Totals	119			106	13	0
Precincts Reporting	1 of 1					

**INSPECTOR OF ELECTION Osceola Township**

Vote For 1

	TOTAL	VOTE %		Election Day	Absentee /Mail-in Ballots	Provisional
Write-In: Kathy Tucker	1	33.33%	<div><div></div></div>	1	0	0
Write-In: Lisa Nelson	1	33.33%	<div><div></div></div>	1	0	0
Write-In: Mary Brian	1	33.33%	<div><div></div></div>	1	0	0
Write-In Totals	3	100.00%	<div><div></div></div>	3	0	0
Not Assigned	0	0.00%	<div><div></div></div>	0	0	0
Total Votes Cast	3	100.00%	<div><div></div></div>	3	0	0
Contest Totals	113			106	7	0
Precincts Reporting	1 of 1					

**INSPECTOR OF ELECTION Putnam Township**

Vote For 1

	TOTAL	VOTE %		Election Day	Absentee /Mail-in Ballots	Provisional
REP Elizabeth Smith	90	98.90%	<div><div></div></div>	82	8	0
Write-In Totals	1	1.10%	<div><div></div></div>	1	0	0
Not Assigned	1	1.10%	<div><div></div></div>	1	0	0
Total Votes Cast	91	100.00%	<div><div></div></div>	83	8	0
Contest Totals	105			95	10	0
Precincts Reporting	1 of 1					

**INSPECTOR OF ELECTION Richmond Township**

Vote For 1

	TOTAL	VOTE %		Election Day	Absentee /Mail-in Ballots	Provisional
REP Cheryl A Clarke	419	68.58%	<div><div></div></div>	362	57	0
DEM Susan Coole	192	31.42%	<div><div></div></div>	125	67	0
Write-In Totals	0	0.00%	<div><div></div></div>	0	0	0
Not Assigned	0	0.00%	<div><div></div></div>	0	0	0
Total Votes Cast	611	100.00%	<div><div></div></div>	487	124	0
Contest Totals	619			494	125	0
Precincts Reporting	1 of 1					

**INSPECTOR OF ELECTION Roseville Borough**

Vote For 1

	TOTAL	VOTE %		Election Day	Absentee /Mail-in Ballots	Provisional
REP Lori Jo Colon	22	53.66%	<div><div></div></div>	22	0	0
DEM Renee Pratt	19	46.34%	<div><div></div></div>	16	3	0
Write-In Totals	0	0.00%	<div><div></div></div>	0	0	0
Not Assigned	0	0.00%	<div><div></div></div>	0	0	0
Total Votes Cast	41	100.00%	<div><div></div></div>	38	3	0
Contest Totals	42			39	3	0
Precincts Reporting	1 of 1					

**INSPECTOR OF ELECTION Rutland Township**

Vote For 1

	TOTAL	VOTE %		Election Day	Absentee /Mail-in Ballots	Provisional
Write-In Totals	3	100.00%	<div><div></div></div>	2	1	0
Not Assigned	3	100.00%	<div><div></div></div>	2	1	0
Total Votes Cast	3	100.00%	<div><div></div></div>	2	1	0
Contest Totals	220			194	26	0
Precincts Reporting	1 of 1					

**INSPECTOR OF ELECTION Shippen Township**

Vote For 1

	TOTAL	VOTE %		Election Day	Absentee /Mail-in Ballots	Provisional
REP Darla Y DeBlois	87	79.09%	<div><div></div></div>	81	6	0
DEM Traci Citrino	23	20.91%	<div><div></div></div>	14	9	0
Write-In Totals	0	0.00%	<div><div></div></div>	0	0	0
Not Assigned	0	0.00%	<div><div></div></div>	0	0	0
Total Votes Cast	110	100.00%	<div><div></div></div>	95	15	0
Contest Totals	118			100	18	0
Precincts Reporting	1 of 1					

Summary Results Report  
General November 4 2025  
November 4 2025

OFFICIAL RESULTS

Tioga County

**INSPECTOR OF ELECTION Sullivan Township**

Vote For 1

	TOTAL	VOTE %		Election Day	Absentee /Mail-in Ballots	Provisional
REP Caryl Kay Bahner	367	98.39%	<div></div>	325	42	0
Write-In: Beverly Hulslander	1	0.27%	<div></div>	1	0	0
Write-In: David McEuen	1	0.27%	<div></div>	1	0	0
Write-In: Jack C Strang Jr	1	0.27%	<div></div>	1	0	0
Write-In: Ross Shourds	1	0.27%	<div></div>	1	0	0
Write-In Totals	6	1.61%	<div></div>	6	0	0
Not Assigned	2	0.54%	<div></div>	2	0	0
Total Votes Cast	373	100.00%	<div></div>	331	42	0
Contest Totals	428			370	58	0
Precincts Reporting	1 of 1					

**INSPECTOR OF ELECTION Tioga Township**

Vote For 1

	TOTAL	VOTE %		Election Day	Absentee /Mail-in Ballots	Provisional
REP Bonnie Mosher	174	95.08%	<div></div>	154	20	0
Write-In: Erin Hungerford	7	3.83%	<div></div>	7	0	0
Write-In Totals	9	4.92%	<div></div>	7	2	0
Not Assigned	2	1.09%	<div></div>	0	2	0
Total Votes Cast	183	100.00%	<div></div>	161	22	0
Contest Totals	201			175	26	0
Precincts Reporting	1 of 1					

**INSPECTOR OF ELECTION Tioga Borough**

Vote For 1

	TOTAL	VOTE %		Election Day	Absentee /Mail-in Ballots	Provisional
REP Tiffany Penner	93	98.94%	<div></div>	82	11	0
Write-In: Nicole Horton	1	1.06%	<div></div>	1	0	0
Write-In Totals	1	1.06%	<div></div>	1	0	0
Not Assigned	0	0.00%	<div></div>	0	0	0
Total Votes Cast	94	100.00%	<div></div>	83	11	0
Contest Totals	112			93	19	0
Precincts Reporting	1 of 1					

**INSPECTOR OF ELECTION Union Township**

Vote For 1

	TOTAL	VOTE %		Election Day	Absentee /Mail-in Ballots	Provisional
REP Catherine Asbury	184	99.46%	<div></div>	167	17	0
Write-In Totals	1	0.54%	<div></div>	1	0	0
Not Assigned	1	0.54%	<div></div>	1	0	0
Total Votes Cast	185	100.00%	<div></div>	168	17	0
Contest Totals	208			185	23	0
Precincts Reporting	1 of 1					

Summary Results Report  
General November 4 2025  
November 4 2025

OFFICIAL RESULTS

Tioga County

**INSPECTOR OF ELECTION Ward Township**

Vote For 1

	TOTAL	VOTE %		Election Day	Absentee /Mail-in Ballots	Provisional
REP Jacqueline Tracy	44	89.80%	<div><div></div></div>	35	9	0
Write-In: Barbara L Machmer	4	8.16%	<div><div></div></div>	4	0	0
Write-In Totals	5	10.20%	<div><div></div></div>	5	0	0
Not Assigned	1	2.04%	<div><div></div></div>	1	0	0
Total Votes Cast	49	100.00%	<div><div></div></div>	40	9	0
Contest Totals	64			53	11	0
Precincts Reporting	1 of 1					

**INSPECTOR OF ELECTION Wellsboro Boro Ward 1**

Vote For 1

	TOTAL	VOTE %		Election Day	Absentee /Mail-in Ballots	Provisional
Write-In: Burke Carpenter	1	5.56%	<div><div></div></div>	0	1	0
Write-In: Cindy Copp	1	5.56%	<div><div></div></div>	1	0	0
Write-In: Amy Carpenter	1	5.56%	<div><div></div></div>	1	0	0
Write-In: William Killgore	1	5.56%	<div><div></div></div>	1	0	0
Write-In Totals	18	100.00%	<div><div></div></div>	14	4	0
Not Assigned	14	77.78%	<div><div></div></div>	11	3	0
Total Votes Cast	18	100.00%	<div><div></div></div>	14	4	0
Contest Totals	452			362	90	0
Precincts Reporting	1 of 1					

**INSPECTOR OF ELECTION Wellsboro Boro Ward 2**

Vote For 1

	TOTAL	VOTE %		Election Day	Absentee /Mail-in Ballots	Provisional
REP Mary Ellen Rupert	424	97.03%	<div><div></div></div>	330	92	2
Write-In: Jeffrey Poole	5	1.14%	<div><div></div></div>	4	1	0
Write-In Totals	13	2.97%	<div><div></div></div>	9	4	0
Not Assigned	8	1.83%	<div><div></div></div>	5	3	0
Total Votes Cast	437	100.00%	<div><div></div></div>	339	96	2
Contest Totals	552			411	139	2
Precincts Reporting	1 of 1					

**INSPECTOR OF ELECTION Westfield Township**

Vote For 1

	TOTAL	VOTE %		Election Day	Absentee /Mail-in Ballots	Provisional
DEM Lynda Painter	100	51.55%	<div><div></div></div>	85	15	0
REP Denise Clark	94	48.45%	<div><div></div></div>	84	10	0
Write-In Totals	0	0.00%	<div><div></div></div>	0	0	0
Not Assigned	0	0.00%	<div><div></div></div>	0	0	0
Total Votes Cast	194	100.00%	<div><div></div></div>	169	25	0
Contest Totals	196			170	26	0
Precincts Reporting	1 of 1					

Summary Results Report  
General November 4 2025  
November 4 2025

OFFICIAL RESULTS

Tioga County

**INSPECTOR OF ELECTION Westfield Borough**

Vote For 1

	TOTAL	VOTE %		Election Day	Absentee /Mail-in Ballots	Provisional
REP Gary F Bisel	105	66.04%	<div><div></div></div>	95	10	0
DEM Joan M Weidman	54	33.96%	<div><div></div></div>	40	14	0
Write-In Totals	0	0.00%	<div><div></div></div>	0	0	0
Not Assigned	0	0.00%	<div><div></div></div>	0	0	0
Total Votes Cast	159	100.00%	<div><div></div></div>	135	24	0
Contest Totals	165			141	24	0
Precincts Reporting	1 of 1					

**STSD Region 1**

Vote For 1

	TOTAL	VOTE %		Election Day	Absentee /Mail-in Ballots	Provisional
D/R Camryn G Moyer	437	53.10%	<div><div></div></div>	364	73	0
Write-In: Patrick Lindquist	345	41.92%	<div><div></div></div>	337	8	0
Write-In Totals	386	46.90%	<div><div></div></div>	370	16	0
Not Assigned	41	4.98%	<div><div></div></div>	33	8	0
Total Votes Cast	823	100.00%	<div><div></div></div>	734	89	0
Contest Totals	934			821	113	0
Precincts Reporting	4 of 4					

**STSD Region 2**

Vote For 2

	TOTAL	VOTE %		Election Day	Absentee /Mail-in Ballots	Provisional
REP James D Kreger	886	32.71%	<div><div></div></div>	788	98	0
REP Kyle Heyler	826	30.49%	<div><div></div></div>	738	88	0
DEM Janie M. Hilfiger	527	19.45%	<div><div></div></div>	446	81	0
DEM Michael Casselberry	454	16.76%	<div><div></div></div>	386	68	0
Write-In Totals	16	0.59%	<div><div></div></div>	15	1	0
Not Assigned	16	0.59%	<div><div></div></div>	15	1	0
Total Votes Cast	2,709	100.00%	<div><div></div></div>	2,373	336	0
Contest Totals	2,928			2,576	352	0
Precincts Reporting	8 of 8					

**STSD Region 3**

Vote For 1

	TOTAL	VOTE %		Election Day	Absentee /Mail-in Ballots	Provisional
REP Kristin VanLoon	584	53.43%	<div><div></div></div>	502	82	0
DEM James L Farrer	506	46.29%	<div><div></div></div>	365	140	1
Write-In Totals	3	0.27%	<div><div></div></div>	3	0	0
Not Assigned	3	0.27%	<div><div></div></div>	3	0	0
Total Votes Cast	1,093	100.00%	<div><div></div></div>	870	222	1
Contest Totals	1,119			890	228	1
Precincts Reporting	2 of 2					

Summary Results Report  
General November 4 2025  
November 4 2025

OFFICIAL RESULTS

Tioga County

**NTSD Region 1**

Vote For 2

	TOTAL	VOTE %		Election Day	Absentee /Mail-in Ballots	Provisional
D/R Julie H Preston	915	53.89%	<div><div></div></div>	764	150	1
D/R Gregory M Cummings	760	44.76%	<div><div></div></div>	637	122	1
Write-In Totals	23	1.35%	<div><div></div></div>	21	2	0
Not Assigned	23	1.35%	<div><div></div></div>	21	2	0
Total Votes Cast	1,698	100.00%	<div><div></div></div>	1,422	274	2
Contest Totals	2,476			2,088	386	2
Precincts Reporting	5 of 5					

**NTSD Region 2**

Vote For 2

	TOTAL	VOTE %		Election Day	Absentee /Mail-in Ballots	Provisional
REP Allison Dhaene	634	52.97%	<div><div></div></div>	583	51	0
D/R Roderick E Butler	552	46.12%	<div><div></div></div>	458	94	0
Write-In Totals	11	0.92%	<div><div></div></div>	9	2	0
Not Assigned	11	0.92%	<div><div></div></div>	9	2	0
Total Votes Cast	1,197	100.00%	<div><div></div></div>	1,050	147	0
Contest Totals	2,008			1,762	246	0
Precincts Reporting	5 of 5					

**NTSD Region 3**

Vote For 2

	TOTAL	VOTE %		Election Day	Absentee /Mail-in Ballots	Provisional
D/R Kimberley Strauser	686	59.91%	<div><div></div></div>	613	72	1
DEM Denise R Mack	452	39.48%	<div><div></div></div>	367	84	1
Write-In Totals	7	0.61%	<div><div></div></div>	6	1	0
Not Assigned	7	0.61%	<div><div></div></div>	6	1	0
Total Votes Cast	1,145	100.00%	<div><div></div></div>	986	157	2
Contest Totals	1,940			1,688	250	2
Precincts Reporting	6 of 6					

**WASD Wellsboro Area**

Vote For 4

	TOTAL	VOTE %		Election Day	Absentee /Mail-in Ballots	Provisional
REP Maegan McConnell	2,223	25.23%	<div><div></div></div>	1,873	347	3
D/R Christopher S Gastrock	2,204	25.02%	<div><div></div></div>	1,668	535	1
REP Eric Baldwin	2,181	24.76%	<div><div></div></div>	1,843	335	3
D/R Valerie Baltzley	2,036	23.11%	<div><div></div></div>	1,494	540	2
Write-In Totals	166	1.88%	<div><div></div></div>	130	36	0
Not Assigned	166	1.88%	<div><div></div></div>	130	36	0
Total Votes Cast	8,810	100.00%	<div><div></div></div>	7,008	1,793	9
Contest Totals	14,360			11,200	3,148	12
Precincts Reporting	8 of 8					



Summary Results Report  
General November 4 2025  
November 4 2025

OFFICIAL RESULTS

Tioga County

**CASD Region 3**

Vote For 2

	TOTAL	VOTE %		Election Day	Absentee /Mail-in Ballots	Provisional
Write-In: Judith Sourbeer	9	34.62%	<div><div></div></div>	9	0	0
Write-In: Ryan Allen	7	26.92%	<div><div></div></div>	7	0	0
Write-In Totals	26	100.00%	<div><div></div></div>	26	0	0
Not Assigned	10	38.46%	<div><div></div></div>	10	0	0
Total Votes Cast	26	100.00%	<div><div></div></div>	26	0	0
Contest Totals	416			370	46	0
Precincts Reporting	1 of 1					

**GASD Region 2 4YR**

Vote For 1

	TOTAL	VOTE %		Election Day	Absentee /Mail-in Ballots	Provisional
Write-In: Kyla Yerger	26	49.06%	<div><div></div></div>	26	0	0
Write-In Totals	53	100.00%	<div><div></div></div>	44	9	0
Not Assigned	27	50.94%	<div><div></div></div>	18	9	0
Total Votes Cast	53	100.00%	<div><div></div></div>	44	9	0
Contest Totals	186			150	36	0
Precincts Reporting	2 of 2					

**GASD Region 2 2YR**

Vote For 1

	TOTAL	VOTE %		Election Day	Absentee /Mail-in Ballots	Provisional
Write-In: Kyla Yerger	15	32.61%	<div><div></div></div>	14	1	0
Write-In Totals	46	100.00%	<div><div></div></div>	36	10	0
Not Assigned	31	67.39%	<div><div></div></div>	22	9	0
Total Votes Cast	46	100.00%	<div><div></div></div>	36	10	0
Contest Totals	186			150	36	0
Precincts Reporting	2 of 2					

**Retention Question 1 Christine Donohue**

Vote For 1

	TOTAL	VOTE %		Election Day	Absentee /Mail-in Ballots	Provisional
No	5,947	59.13%	<div><div></div></div>	5,380	564	3
Yes	4,111	40.87%	<div><div></div></div>	2,970	1,138	3
Total Votes Cast	10,058	100.00%	<div><div></div></div>	8,350	1,702	6
Contest Totals	10,713			8,903	1,804	6
Precincts Reporting	41 of 41					

Summary Results Report  
General November 4 2025  
November 4 2025

OFFICIAL RESULTS

Tioga County

**Retention Question 2 Kevin M. Dougherty**

Vote For 1

	TOTAL	VOTE %		Election Day	Absentee /Mail-in Ballots	Provisional
No	5,941	59.22%	<div><div></div></div>	5,359	579	3
Yes	4,091	40.78%	<div><div></div></div>	2,970	1,118	3
Total Votes Cast	10,032	100.00%	<div><div></div></div>	8,329	1,697	6
Contest Totals	10,713			8,903	1,804	6
Precincts Reporting	41 of 41					

**Retention Question 3 David Wecht**

Vote For 1

	TOTAL	VOTE %		Election Day	Absentee /Mail-in Ballots	Provisional
No	5,945	59.59%	<div><div></div></div>	5,367	575	3
Yes	4,032	40.41%	<div><div></div></div>	2,911	1,118	3
Total Votes Cast	9,977	100.00%	<div><div></div></div>	8,278	1,693	6
Contest Totals	10,713			8,903	1,804	6
Precincts Reporting	41 of 41					

**Retention Question 4 Alice Beck Dubow**

Vote For 1

	TOTAL	VOTE %		Election Day	Absentee /Mail-in Ballots	Provisional
No	5,547	56.57%	<div><div></div></div>	4,981	564	2
Yes	4,258	43.43%	<div><div></div></div>	3,161	1,094	3
Total Votes Cast	9,805	100.00%	<div><div></div></div>	8,142	1,658	5
Contest Totals	10,713			8,903	1,804	6
Precincts Reporting	41 of 41					

**Retention Question 5 Michael H. Wojcik**

Vote For 1

	TOTAL	VOTE %		Election Day	Absentee /Mail-in Ballots	Provisional
No	5,426	55.50%	<div><div></div></div>	4,882	543	1
Yes	4,351	44.50%	<div><div></div></div>	3,235	1,113	3
Total Votes Cast	9,777	100.00%	<div><div></div></div>	8,117	1,656	4
Contest Totals	10,713			8,903	1,804	6
Precincts Reporting	41 of 41					

**Retention Question 6 George W. Wheeler**

Vote For 1

	TOTAL	VOTE %		Election Day	Absentee /Mail-in Ballots	Provisional
Yes	6,837	68.64%	<div><div></div></div>	5,653	1,179	5
No	3,124	31.36%	<div><div></div></div>	2,666	458	0
Total Votes Cast	9,961	100.00%	<div><div></div></div>	8,319	1,637	5
Contest Totals	10,713			8,903	1,804	6
Precincts Reporting	41 of 41					

Bloss Township

Statistics	TOTAL	Election Day	Absentee /Mail-in Ballots	Provisional
Registered Voters - Total	242			
Ballots Cast - Total	125	115	10	0
Ballots Cast - Blank	0	0	0	0
Voter Turnout - Total	51.65%			

JUDGE OF THE SUPERIOR COURT  
Vote For 1

	TOTAL	VOTE %		Election Day	Absentee /Mail-in Ballots	Provisional
REP Maria Battista	92	79.31%	<div><div></div></div>	87	5	0
DEM Brandon Neuman	22	18.97%	<div><div></div></div>	17	5	0
LBR Daniel Wassmer	2	1.72%	<div><div></div></div>	2	0	0
Write-In Totals	0	0.00%	<div><div></div></div>	0	0	0
Not Assigned	0	0.00%	<div><div></div></div>	0	0	0
Total Votes Cast	116	100.00%	<div><div></div></div>	106	10	0
Contest Totals	125			115	10	0

JUDGE OF THE COMMONWEALTH COURT  
Vote For 1

	TOTAL	VOTE %		Election Day	Absentee /Mail-in Ballots	Provisional
REP Matt Wolford	92	79.31%	<div><div></div></div>	87	5	0
DEM Stella Tsai	24	20.69%	<div><div></div></div>	19	5	0
Write-In Totals	0	0.00%	<div><div></div></div>	0	0	0
Not Assigned	0	0.00%	<div><div></div></div>	0	0	0
Total Votes Cast	116	100.00%	<div><div></div></div>	106	10	0
Contest Totals	125			115	10	0

PROTHONOTARY AND CLERK OF COURTS  
Vote For 1

	TOTAL	VOTE %		Election Day	Absentee /Mail-in Ballots	Provisional
D/R Heather A Lundgren	91	91.92%	<div><div></div></div>	84	7	0
Write-In Totals	8	8.08%	<div><div></div></div>	8	0	0
Not Assigned	8	8.08%	<div><div></div></div>	8	0	0
Total Votes Cast	99	100.00%	<div><div></div></div>	92	7	0
Contest Totals	125			115	10	0

Bloss Township

SHERIFF  
Vote For 1

	TOTAL	VOTE %		Election Day	Absentee /Mail-in Ballots	Provisional
D/R Frank Levindoski	111	99.11%	<div><div></div></div>	104	7	0
Write-In Totals	1	0.89%	<div><div></div></div>	1	0	0
Not Assigned	1	0.89%	<div><div></div></div>	1	0	0
Total Votes Cast	112	100.00%	<div><div></div></div>	105	7	0
Contest Totals	125			115	10	0

COUNTY TREASURER  
Vote For 1

	TOTAL	VOTE %		Election Day	Absentee /Mail-in Ballots	Provisional
D/R Kera L Hackett	101	99.02%	<div><div></div></div>	94	7	0
Write-In Totals	1	0.98%	<div><div></div></div>	1	0	0
Not Assigned	1	0.98%	<div><div></div></div>	1	0	0
Total Votes Cast	102	100.00%	<div><div></div></div>	95	7	0
Contest Totals	125			115	10	0

MAGISTERIAL DISTRICT JUDGE 04-3-03  
Vote For 1

	TOTAL	VOTE %		Election Day	Absentee /Mail-in Ballots	Provisional
D/R Tiffany L Cummings	92	100.00%	<div><div></div></div>	86	6	0
Write-In Totals	0	0.00%	<div><div></div></div>	0	0	0
Not Assigned	0	0.00%	<div><div></div></div>	0	0	0
Total Votes Cast	92	100.00%	<div><div></div></div>	86	6	0
Contest Totals	125			115	10	0

SUPERVISOR Bloss Township 6yr  
Vote For 1

	TOTAL	VOTE %		Election Day	Absentee /Mail-in Ballots	Provisional
REP Robert F Harzinski	89	86.41%	<div><div></div></div>	83	6	0
Write-In Totals	14	13.59%	<div><div></div></div>	13	1	0
Not Assigned	14	13.59%	<div><div></div></div>	13	1	0
Total Votes Cast	103	100.00%	<div><div></div></div>	96	7	0
Contest Totals	125			115	10	0

Bloss Township

SUPERVISOR Bloss Township 2yr  
Vote For 1

	TOTAL	VOTE %		Election Day	Absentee /Mail-in Ballots	Provisional
DEM Raymond Sherant	96	96.97%	<div><div></div></div>	90	6	0
Write-In Totals	3	3.03%	<div><div></div></div>	3	0	0
Not Assigned	3	3.03%	<div><div></div></div>	3	0	0
Total Votes Cast	99	100.00%	<div><div></div></div>	93	6	0
Contest Totals	125			115	10	0

AUDITOR Bloss Township 6yr  
Vote For 1

	TOTAL	VOTE %		Election Day	Absentee /Mail-in Ballots	Provisional
Write-In: Lori Sherant	1	20.00%	<div><div></div></div>	1	0	0
Write-In Totals	5	100.00%	<div><div></div></div>	3	2	0
Not Assigned	4	80.00%	<div><div></div></div>	2	2	0
Total Votes Cast	5	100.00%	<div><div></div></div>	3	2	0
Contest Totals	125			115	10	0

AUDITOR Bloss Township 4yr  
Vote For 1

	TOTAL	VOTE %		Election Day	Absentee /Mail-in Ballots	Provisional
Write-In Totals	5	100.00%	<div><div></div></div>	3	2	0
Not Assigned	5	100.00%	<div><div></div></div>	3	2	0
Total Votes Cast	5	100.00%	<div><div></div></div>	3	2	0
Contest Totals	125			115	10	0

AUDITOR Bloss Township 2yr  
Vote For 1

	TOTAL	VOTE %		Election Day	Absentee /Mail-in Ballots	Provisional
Write-In Totals	4	100.00%	<div><div></div></div>	2	2	0
Not Assigned	4	100.00%	<div><div></div></div>	2	2	0
Total Votes Cast	4	100.00%	<div><div></div></div>	2	2	0
Contest Totals	125			115	10	0

TAX COLLECTOR Bloss Township  
Vote For 1

	TOTAL	VOTE %		Election Day	Absentee /Mail-in Ballots	Provisional
Write-In Totals	7	100.00%	<div><div></div></div>	5	2	0
Not Assigned	7	100.00%	<div><div></div></div>	5	2	0
Total Votes Cast	7	100.00%	<div><div></div></div>	5	2	0
Contest Totals	125			115	10	0

Bloss Township

JUDGE OF ELECTION Bloss Township  
Vote For 1

	TOTAL	VOTE %		Election Day	Absentee /Mail-in Ballots	Provisional
REP Pamela J DeRemer	109	99.09%	<div><div></div></div>	103	6	0
Write-In Totals	1	0.91%	<div><div></div></div>	0	1	0
Not Assigned	1	0.91%	<div><div></div></div>	0	1	0
Total Votes Cast	110	100.00%	<div><div></div></div>	103	7	0
Contest Totals	125			115	10	0

INSPECTOR OF ELECTION Bloss Township  
Vote For 1

	TOTAL	VOTE %		Election Day	Absentee /Mail-in Ballots	Provisional
REP Misty Mattison	63	53.39%	<div><div></div></div>	59	4	0
DEM Lori Sherant	55	46.61%	<div><div></div></div>	49	6	0
Write-In Totals	0	0.00%	<div><div></div></div>	0	0	0
Not Assigned	0	0.00%	<div><div></div></div>	0	0	0
Total Votes Cast	118	100.00%	<div><div></div></div>	108	10	0
Contest Totals	125			115	10	0

STSD Region 2  
Vote For 2

	TOTAL	VOTE %		Election Day	Absentee /Mail-in Ballots	Provisional
DEM Janie M. Hilfiger	76	34.55%	<div><div></div></div>	67	9	0
DEM Michael Casselberry	50	22.73%	<div><div></div></div>	43	7	0
REP James D Kreger	48	21.82%	<div><div></div></div>	46	2	0
REP Kyle Heyler	45	20.45%	<div><div></div></div>	44	1	0
Write-In Totals	1	0.45%	<div><div></div></div>	1	0	0
Not Assigned	1	0.45%	<div><div></div></div>	1	0	0
Total Votes Cast	220	100.00%	<div><div></div></div>	201	19	0
Contest Totals	250			230	20	0

Retention Question 1 Christine Donohue  
Vote For 1

	TOTAL	VOTE %		Election Day	Absentee /Mail-in Ballots	Provisional
No	64	62.75%	<div><div></div></div>	61	3	0
Yes	38	37.25%	<div><div></div></div>	31	7	0
Total Votes Cast	102	100.00%	<div><div></div></div>	92	10	0
Contest Totals	125			115	10	0

Bloss Township

Retention Question 2 Kevin M. Dougherty  
Vote For 1

	TOTAL	VOTE %		Election Day	Absentee /Mail-in Ballots	Provisional
No	60	60.00%	<div><div></div></div>	57	3	0
Yes	40	40.00%	<div><div></div></div>	33	7	0
Total Votes Cast	100	100.00%	<div><div></div></div>	90	10	0
Contest Totals	125			115	10	0

Retention Question 3 David Wecht  
Vote For 1

	TOTAL	VOTE %		Election Day	Absentee /Mail-in Ballots	Provisional
No	63	63.64%	<div><div></div></div>	60	3	0
Yes	36	36.36%	<div><div></div></div>	29	7	0
Total Votes Cast	99	100.00%	<div><div></div></div>	89	10	0
Contest Totals	125			115	10	0

Retention Question 4 Alice Beck Dubow  
Vote For 1

	TOTAL	VOTE %		Election Day	Absentee /Mail-in Ballots	Provisional
No	59	60.20%	<div><div></div></div>	55	4	0
Yes	39	39.80%	<div><div></div></div>	33	6	0
Total Votes Cast	98	100.00%	<div><div></div></div>	88	10	0
Contest Totals	125			115	10	0

Retention Question 5 Michael H. Wojcik  
Vote For 1

	TOTAL	VOTE %		Election Day	Absentee /Mail-in Ballots	Provisional
No	59	59.60%	<div><div></div></div>	55	4	0
Yes	40	40.40%	<div><div></div></div>	34	6	0
Total Votes Cast	99	100.00%	<div><div></div></div>	89	10	0
Contest Totals	125			115	10	0

Retention Question 6 George W. Wheeler  
Vote For 1

	TOTAL	VOTE %		Election Day	Absentee /Mail-in Ballots	Provisional
Yes	66	68.04%	<div><div></div></div>	62	4	0
No	31	31.96%	<div><div></div></div>	27	4	0
Total Votes Cast	97	100.00%	<div><div></div></div>	89	8	0
Contest Totals	125			115	10	0

Blossburg Borough

Statistics	TOTAL	Election Day	Absentee /Mail-in Ballots	Provisional
Registered Voters - Total	977			
Ballots Cast - Total	434	385	49	0
Ballots Cast - Blank	0	0	0	0
Voter Turnout - Total	44.42%			

JUDGE OF THE SUPERIOR COURT  
Vote For 1

	TOTAL	VOTE %		Election Day	Absentee /Mail-in Ballots	Provisional
REP Maria Battista	269	64.51%	<div><div></div></div>	245	24	0
DEM Brandon Neuman	133	31.89%	<div><div></div></div>	112	21	0
LBR Daniel Wassmer	14	3.36%	<div><div></div></div>	12	2	0
Write-In Totals	1	0.24%	<div><div></div></div>	1	0	0
Not Assigned	1	0.24%	<div><div></div></div>	1	0	0
Total Votes Cast	417	100.00%	<div><div></div></div>	370	47	0
Contest Totals	434			385	49	0

JUDGE OF THE COMMONWEALTH COURT  
Vote For 1

	TOTAL	VOTE %		Election Day	Absentee /Mail-in Ballots	Provisional
REP Matt Wolford	277	67.73%	<div><div></div></div>	253	24	0
DEM Stella Tsai	132	32.27%	<div><div></div></div>	111	21	0
Write-In Totals	0	0.00%	<div><div></div></div>	0	0	0
Not Assigned	0	0.00%	<div><div></div></div>	0	0	0
Total Votes Cast	409	100.00%	<div><div></div></div>	364	45	0
Contest Totals	434			385	49	0

PROTHONOTARY AND CLERK OF COURTS  
Vote For 1

	TOTAL	VOTE %		Election Day	Absentee /Mail-in Ballots	Provisional
D/R Heather A Lundgren	355	91.73%	<div><div></div></div>	318	37	0
Write-In Totals	32	8.27%	<div><div></div></div>	29	3	0
Not Assigned	32	8.27%	<div><div></div></div>	29	3	0
Total Votes Cast	387	100.00%	<div><div></div></div>	347	40	0
Contest Totals	434			385	49	0



## Blossburg Borough

### SHERIFF

Vote For 1

	TOTAL	VOTE %		Election Day	Absentee /Mail-in Ballots	Provisional
D/R Frank Levindoski	396	98.75%	<div><div></div></div>	354	42	0
Write-In Totals	5	1.25%	<div><div></div></div>	4	1	0
Not Assigned	5	1.25%	<div><div></div></div>	4	1	0
Total Votes Cast	401	100.00%	<div><div></div></div>	358	43	0
Contest Totals	434			385	49	0

### COUNTY TREASURER

Vote For 1

	TOTAL	VOTE %		Election Day	Absentee /Mail-in Ballots	Provisional
D/R Kera L Hackett	391	99.49%	<div><div></div></div>	353	38	0
Write-In Totals	2	0.51%	<div><div></div></div>	0	2	0
Not Assigned	2	0.51%	<div><div></div></div>	0	2	0
Total Votes Cast	393	100.00%	<div><div></div></div>	353	40	0
Contest Totals	434			385	49	0

### MAGISTERIAL DISTRICT JUDGE 04-3-03

Vote For 1

	TOTAL	VOTE %		Election Day	Absentee /Mail-in Ballots	Provisional
D/R Tiffany L Cummings	394	99.49%	<div><div></div></div>	352	42	0
Write-In Totals	2	0.51%	<div><div></div></div>	1	1	0
Not Assigned	2	0.51%	<div><div></div></div>	1	1	0
Total Votes Cast	396	100.00%	<div><div></div></div>	353	43	0
Contest Totals	434			385	49	0

### MAYOR Blossburg Borough

Vote For 1

	TOTAL	VOTE %		Election Day	Absentee /Mail-in Ballots	Provisional
REP Tim Martin	410	99.27%	<div><div></div></div>	365	45	0
Write-In Totals	3	0.73%	<div><div></div></div>	1	2	0
Not Assigned	3	0.73%	<div><div></div></div>	1	2	0
Total Votes Cast	413	100.00%	<div><div></div></div>	366	47	0
Contest Totals	434			385	49	0

## Blossburg Borough

### MEMBER OF COUNCIL Blossburg Borough 4yr

Vote For 4

	TOTAL	VOTE %		Election Day	Absentee /Mail-in Ballots	Provisional
REP Kenneth Johnson	334	25.61%	<div><div></div></div>	295	39	0
REP Frank A Higgins Jr.	326	25.00%	<div><div></div></div>	286	40	0
REP Kallie R Wickman	312	23.93%	<div><div></div></div>	274	38	0
REP Jolene Hall	309	23.70%	<div><div></div></div>	274	35	0
Write-In Totals	23	1.76%	<div><div></div></div>	15	8	0
Not Assigned	23	1.76%	<div><div></div></div>	15	8	0
Total Votes Cast	1,304	100.00%	<div><div></div></div>	1,144	160	0
Contest Totals	1,736			1,540	196	0

### TAX COLLECTOR Blossburg Borough

Vote For 1

	TOTAL	VOTE %		Election Day	Absentee /Mail-in Ballots	Provisional
Write-In: Shawn Rice	2	10.00%	<div><div></div></div>	2	0	0
Write-In Totals	20	100.00%	<div><div></div></div>	16	4	0
Not Assigned	18	90.00%	<div><div></div></div>	14	4	0
Total Votes Cast	20	100.00%	<div><div></div></div>	16	4	0
Contest Totals	434			385	49	0

### JUDGE OF ELECTION Blossburg Borough

Vote For 1

	TOTAL	VOTE %		Election Day	Absentee /Mail-in Ballots	Provisional
REP Hazel Osborne	379	99.21%	<div><div></div></div>	341	38	0
Write-In Totals	3	0.79%	<div><div></div></div>	1	2	0
Not Assigned	3	0.79%	<div><div></div></div>	1	2	0
Total Votes Cast	382	100.00%	<div><div></div></div>	342	40	0
Contest Totals	434			385	49	0

### INSPECTOR OF ELECTION Blossburg Borough

Vote For 1

	TOTAL	VOTE %		Election Day	Absentee /Mail-in Ballots	Provisional
REP Joan B MacBlane	252	59.15%	<div><div></div></div>	229	23	0
DEM Adam Mahonske	174	40.85%	<div><div></div></div>	149	25	0
Write-In Totals	0	0.00%	<div><div></div></div>	0	0	0
Not Assigned	0	0.00%	<div><div></div></div>	0	0	0
Total Votes Cast	426	100.00%	<div><div></div></div>	378	48	0
Contest Totals	434			385	49	0

## Blossburg Borough

### STSD Region 1

Vote For 1

	TOTAL	VOTE %		Election Day	Absentee /Mail-in Ballots	Provisional
Write-In: Patrick Lindquist	253	65.04%	<div><div></div></div>	247	6	0
D/R Camryn G Moyer	118	30.33%	<div><div></div></div>	91	27	0
Write-In Totals	271	69.67%	<div><div></div></div>	259	12	0
Not Assigned	18	4.63%	<div><div></div></div>	12	6	0
Total Votes Cast	389	100.00%	<div><div></div></div>	350	39	0
Contest Totals	434			385	49	0

### Retention Question 1 Christine Donohue

Vote For 1

	TOTAL	VOTE %		Election Day	Absentee /Mail-in Ballots	Provisional
Yes	226	55.39%	<div><div></div></div>	199	27	0
No	182	44.61%	<div><div></div></div>	163	19	0
Total Votes Cast	408	100.00%	<div><div></div></div>	362	46	0
Contest Totals	434			385	49	0

### Retention Question 2 Kevin M. Dougherty

Vote For 1

	TOTAL	VOTE %		Election Day	Absentee /Mail-in Ballots	Provisional
Yes	230	56.10%	<div><div></div></div>	202	28	0
No	180	43.90%	<div><div></div></div>	162	18	0
Total Votes Cast	410	100.00%	<div><div></div></div>	364	46	0
Contest Totals	434			385	49	0

### Retention Question 3 David Wecht

Vote For 1

	TOTAL	VOTE %		Election Day	Absentee /Mail-in Ballots	Provisional
Yes	222	54.95%	<div><div></div></div>	195	27	0
No	182	45.05%	<div><div></div></div>	165	17	0
Total Votes Cast	404	100.00%	<div><div></div></div>	360	44	0
Contest Totals	434			385	49	0

### Retention Question 4 Alice Beck Dubow

Vote For 1

	TOTAL	VOTE %		Election Day	Absentee /Mail-in Ballots	Provisional
Yes	212	53.40%	<div><div></div></div>	187	25	0
No	185	46.60%	<div><div></div></div>	167	18	0
Total Votes Cast	397	100.00%	<div><div></div></div>	354	43	0
Contest Totals	434			385	49	0

Blossburg Borough

Retention Question 5 Michael H. Wojcik						
Vote For 1						
	TOTAL	VOTE %		Election Day	Absentee /Mail-in Ballots	Provisional
Yes	222	55.78%	<div><div></div></div>	194	28	0
No	176	44.22%	<div><div></div></div>	159	17	0
Total Votes Cast	398	100.00%	<div><div></div></div>	353	45	0
Contest Totals	434			385	49	0

Retention Question 6 George W. Wheeler						
Vote For 1						
	TOTAL	VOTE %		Election Day	Absentee /Mail-in Ballots	Provisional
Yes	311	74.40%	<div><div></div></div>	277	34	0
No	107	25.60%	<div><div></div></div>	95	12	0
Total Votes Cast	418	100.00%	<div><div></div></div>	372	46	0
Contest Totals	434			385	49	0

Brookfield Township

Statistics	TOTAL	Election Day	Absentee /Mail-in Ballots	Provisional
Registered Voters - Total	262			
Ballots Cast - Total	117	97	20	0
Ballots Cast - Blank	0	0	0	0
Voter Turnout - Total	44.66%			

JUDGE OF THE SUPERIOR COURT  
Vote For 1

	TOTAL	VOTE %		Election Day	Absentee /Mail-in Ballots	Provisional
REP Maria Battista	83	73.45%	<div><div></div></div>	73	10	0
DEM Brandon Neuman	28	24.78%	<div><div></div></div>	20	8	0
LBR Daniel Wassmer	2	1.77%	<div><div></div></div>	2	0	0
Write-In Totals	0	0.00%	<div><div></div></div>	0	0	0
Not Assigned	0	0.00%	<div><div></div></div>	0	0	0
Total Votes Cast	113	100.00%	<div><div></div></div>	95	18	0
Contest Totals	117			97	20	0

JUDGE OF THE COMMONWEALTH COURT  
Vote For 1

	TOTAL	VOTE %		Election Day	Absentee /Mail-in Ballots	Provisional
REP Matt Wolford	87	76.32%	<div><div></div></div>	77	10	0
DEM Stella Tsai	27	23.68%	<div><div></div></div>	19	8	0
Write-In Totals	0	0.00%	<div><div></div></div>	0	0	0
Not Assigned	0	0.00%	<div><div></div></div>	0	0	0
Total Votes Cast	114	100.00%	<div><div></div></div>	96	18	0
Contest Totals	117			97	20	0

PROTHONOTARY AND CLERK OF COURTS  
Vote For 1

	TOTAL	VOTE %		Election Day	Absentee /Mail-in Ballots	Provisional
D/R Heather A Lundgren	109	99.09%	<div><div></div></div>	89	20	0
Write-In Totals	1	0.91%	<div><div></div></div>	1	0	0
Not Assigned	1	0.91%	<div><div></div></div>	1	0	0
Total Votes Cast	110	100.00%	<div><div></div></div>	90	20	0
Contest Totals	117			97	20	0

Brookfield Township

SHERIFF  
Vote For 1

	TOTAL	VOTE %		Election Day	Absentee /Mail-in Ballots	Provisional
D/R Frank Levindoski	106	100.00%	<div><div></div></div>	89	17	0
Write-In Totals	0	0.00%	<div><div></div></div>	0	0	0
Not Assigned	0	0.00%	<div><div></div></div>	0	0	0
Total Votes Cast	106	100.00%	<div><div></div></div>	89	17	0
Contest Totals	117			97	20	0

COUNTY TREASURER  
Vote For 1

	TOTAL	VOTE %		Election Day	Absentee /Mail-in Ballots	Provisional
D/R Kera L Hackett	107	100.00%	<div><div></div></div>	90	17	0
Write-In Totals	0	0.00%	<div><div></div></div>	0	0	0
Not Assigned	0	0.00%	<div><div></div></div>	0	0	0
Total Votes Cast	107	100.00%	<div><div></div></div>	90	17	0
Contest Totals	117			97	20	0

SUPERVISOR Brookfield Township 6yr  
Vote For 1

	TOTAL	VOTE %		Election Day	Absentee /Mail-in Ballots	Provisional
REP Jared Clark	92	92.00%	<div><div></div></div>	82	10	0
Write-In Totals	8	8.00%	<div><div></div></div>	6	2	0
Not Assigned	8	8.00%	<div><div></div></div>	6	2	0
Total Votes Cast	100	100.00%	<div><div></div></div>	88	12	0
Contest Totals	117			97	20	0

AUDITOR Brookfield Township 6yr  
Vote For 1

	TOTAL	VOTE %		Election Day	Absentee /Mail-in Ballots	Provisional
REP Erlene Reinhold	101	99.02%	<div><div></div></div>	91	10	0
Write-In Totals	1	0.98%	<div><div></div></div>	0	1	0
Not Assigned	1	0.98%	<div><div></div></div>	0	1	0
Total Votes Cast	102	100.00%	<div><div></div></div>	91	11	0
Contest Totals	117			97	20	0

## Brookfield Township

### TAX COLLECTOR Brookfield Township

Vote For 1

	TOTAL	VOTE %		Election Day	Absentee /Mail-in Ballots	Provisional
REP Jade Konruff	100	98.04%	<div><div></div></div>	89	11	0
Write-In Totals	2	1.96%	<div><div></div></div>	1	1	0
Not Assigned	2	1.96%	<div><div></div></div>	1	1	0
Total Votes Cast	102	100.00%	<div><div></div></div>	90	12	0
Contest Totals	117			97	20	0

### JUDGE OF ELECTION Brookfield Township

Vote For 1

	TOTAL	VOTE %		Election Day	Absentee /Mail-in Ballots	Provisional
REP Cristine K Bowers	102	99.03%	<div><div></div></div>	91	11	0
Write-In Totals	1	0.97%	<div><div></div></div>	0	1	0
Not Assigned	1	0.97%	<div><div></div></div>	0	1	0
Total Votes Cast	103	100.00%	<div><div></div></div>	91	12	0
Contest Totals	117			97	20	0

### INSPECTOR OF ELECTION Brookfield Township

Vote For 1

	TOTAL	VOTE %		Election Day	Absentee /Mail-in Ballots	Provisional
REP Jacqueline Mills	84	73.04%	<div><div></div></div>	72	12	0
DEM Elmer E Harman III	31	26.96%	<div><div></div></div>	23	8	0
Write-In Totals	0	0.00%	<div><div></div></div>	0	0	0
Not Assigned	0	0.00%	<div><div></div></div>	0	0	0
Total Votes Cast	115	100.00%	<div><div></div></div>	95	20	0
Contest Totals	117			97	20	0

### NTSD Region 3

Vote For 2

	TOTAL	VOTE %		Election Day	Absentee /Mail-in Ballots	Provisional
D/R Kimberley Strauser	84	61.31%	<div><div></div></div>	71	13	0
DEM Denise R Mack	51	37.23%	<div><div></div></div>	41	10	0
Write-In Totals	2	1.46%	<div><div></div></div>	2	0	0
Not Assigned	2	1.46%	<div><div></div></div>	2	0	0
Total Votes Cast	137	100.00%	<div><div></div></div>	114	23	0
Contest Totals	234			194	40	0

Brookfield Township

Retention Question 1 Christine Donohue  
Vote For 1

	TOTAL	VOTE %		Election Day	Absentee /Mail-in Ballots	Provisional
No	71	61.74%	<div><div></div></div>	62	9	0
Yes	44	38.26%	<div><div></div></div>	33	11	0
Total Votes Cast	115	100.00%	<div><div></div></div>	95	20	0
Contest Totals	117			97	20	0

Retention Question 2 Kevin M. Dougherty  
Vote For 1

	TOTAL	VOTE %		Election Day	Absentee /Mail-in Ballots	Provisional
No	72	63.16%	<div><div></div></div>	63	9	0
Yes	42	36.84%	<div><div></div></div>	31	11	0
Total Votes Cast	114	100.00%	<div><div></div></div>	94	20	0
Contest Totals	117			97	20	0

Retention Question 3 David Wecht  
Vote For 1

	TOTAL	VOTE %		Election Day	Absentee /Mail-in Ballots	Provisional
No	72	63.16%	<div><div></div></div>	63	9	0
Yes	42	36.84%	<div><div></div></div>	31	11	0
Total Votes Cast	114	100.00%	<div><div></div></div>	94	20	0
Contest Totals	117			97	20	0

Retention Question 4 Alice Beck Dubow  
Vote For 1

	TOTAL	VOTE %		Election Day	Absentee /Mail-in Ballots	Provisional
No	67	58.77%	<div><div></div></div>	59	8	0
Yes	47	41.23%	<div><div></div></div>	35	12	0
Total Votes Cast	114	100.00%	<div><div></div></div>	94	20	0
Contest Totals	117			97	20	0

Retention Question 5 Michael H. Wojcik  
Vote For 1

	TOTAL	VOTE %		Election Day	Absentee /Mail-in Ballots	Provisional
No	70	60.87%	<div><div></div></div>	62	8	0
Yes	45	39.13%	<div><div></div></div>	33	12	0
Total Votes Cast	115	100.00%	<div><div></div></div>	95	20	0
Contest Totals	117			97	20	0



Brookfield Township

Retention Question 6 George W. Wheeler						
Vote For 1						
	TOTAL	VOTE %		Election Day	Absentee /Mail-in Ballots	Provisional
Yes	60	52.17%	<div><div></div></div>	48	12	0
No	55	47.83%	<div><div></div></div>	47	8	0
Total Votes Cast	115	100.00%	<div><div></div></div>	95	20	0
Contest Totals	117			97	20	0

Charleston Township

Statistics	TOTAL	Election Day	Absentee /Mail-in Ballots	Provisional
Registered Voters - Total	2,440			
Ballots Cast - Total	1,083	815	268	0
Ballots Cast - Blank	1	0	1	0
Voter Turnout - Total	44.39%			

JUDGE OF THE SUPERIOR COURT

Vote For 1

	TOTAL	VOTE %		Election Day	Absentee /Mail-in Ballots	Provisional
REP Maria Battista	743	70.29%	<div><div></div></div>	638	105	0
DEM Brandon Neuman	294	27.81%	<div><div></div></div>	145	149	0
LBR Daniel Wassmer	19	1.80%	<div><div></div></div>	12	7	0
Write-In Totals	1	0.09%	<div><div></div></div>	1	0	0
Not Assigned	1	0.09%	<div><div></div></div>	1	0	0
Total Votes Cast	1,057	100.00%	<div><div></div></div>	796	261	0
Contest Totals	1,083			815	268	0

JUDGE OF THE COMMONWEALTH COURT

Vote For 1

	TOTAL	VOTE %		Election Day	Absentee /Mail-in Ballots	Provisional
REP Matt Wolford	748	71.10%	<div><div></div></div>	641	107	0
DEM Stella Tsai	303	28.80%	<div><div></div></div>	151	152	0
Write-In Totals	1	0.10%	<div><div></div></div>	1	0	0
Not Assigned	1	0.10%	<div><div></div></div>	1	0	0
Total Votes Cast	1,052	100.00%	<div><div></div></div>	793	259	0
Contest Totals	1,083			815	268	0

PROTHONOTARY AND CLERK OF COURTS

Vote For 1

	TOTAL	VOTE %		Election Day	Absentee /Mail-in Ballots	Provisional
D/R Heather A Lundgren	877	89.95%	<div><div></div></div>	661	216	0
Write-In Totals	98	10.05%	<div><div></div></div>	90	8	0
Not Assigned	98	10.05%	<div><div></div></div>	90	8	0
Total Votes Cast	975	100.00%	<div><div></div></div>	751	224	0
Contest Totals	1,083			815	268	0

## Charleston Township

### SHERIFF

Vote For 1

	TOTAL	VOTE %		Election Day	Absentee /Mail-in Ballots	Provisional
D/R Frank Levindoski	981	98.30%	<div><div></div></div>	754	227	0
Write-In Totals	17	1.70%	<div><div></div></div>	15	2	0
Not Assigned	17	1.70%	<div><div></div></div>	15	2	0
Total Votes Cast	998	100.00%	<div><div></div></div>	769	229	0
Contest Totals	1,083			815	268	0

### COUNTY TREASURER

Vote For 1

	TOTAL	VOTE %		Election Day	Absentee /Mail-in Ballots	Provisional
D/R Kera L Hackett	959	99.79%	<div><div></div></div>	735	224	0
Write-In Totals	2	0.21%	<div><div></div></div>	1	1	0
Not Assigned	2	0.21%	<div><div></div></div>	1	1	0
Total Votes Cast	961	100.00%	<div><div></div></div>	736	225	0
Contest Totals	1,083			815	268	0

### SUPERVISOR Charleston Township 6yr

Vote For 1

	TOTAL	VOTE %		Election Day	Absentee /Mail-in Ballots	Provisional
D/R Gary D Phelps	785	83.69%	<div><div></div></div>	586	199	0
Write-In Totals	153	16.31%	<div><div></div></div>	139	14	0
Not Assigned	153	16.31%	<div><div></div></div>	139	14	0
Total Votes Cast	938	100.00%	<div><div></div></div>	725	213	0
Contest Totals	1,083			815	268	0

### AUDITOR Charleston Township 6yr

Vote For 1

	TOTAL	VOTE %		Election Day	Absentee /Mail-in Ballots	Provisional
REP April D Fuller	866	96.98%	<div><div></div></div>	705	161	0
Write-In Totals	27	3.02%	<div><div></div></div>	24	3	0
Not Assigned	27	3.02%	<div><div></div></div>	24	3	0
Total Votes Cast	893	100.00%	<div><div></div></div>	729	164	0
Contest Totals	1,083			815	268	0

## Charleston Township

### AUDITOR Charleston Township 2yr

Vote For 1

	TOTAL	VOTE %		Election Day	Absentee /Mail-in Ballots	Provisional
Write-In: Sheila Yungwirth	56	45.90%	<div><div></div></div>	46	10	0
Write-In: Lisa Banik	19	15.57%	<div><div></div></div>	17	2	0
Write-In: Kelli Willis	9	7.38%	<div><div></div></div>	9	0	0
Write-In Totals	122	100.00%	<div><div></div></div>	106	16	0
Not Assigned	38	31.15%	<div><div></div></div>	34	4	0
Total Votes Cast	122	100.00%	<div><div></div></div>	106	16	0
Contest Totals	1,083			815	268	0

### TAX COLLECTOR Charleston Township

Vote For 1

	TOTAL	VOTE %		Election Day	Absentee /Mail-in Ballots	Provisional
REP Barbara L A Richards	912	98.49%	<div><div></div></div>	737	175	0
Write-In Totals	14	1.51%	<div><div></div></div>	13	1	0
Not Assigned	14	1.51%	<div><div></div></div>	13	1	0
Total Votes Cast	926	100.00%	<div><div></div></div>	750	176	0
Contest Totals	1,083			815	268	0

### JUDGE OF ELECTION Charleston Township

Vote For 1

	TOTAL	VOTE %		Election Day	Absentee /Mail-in Ballots	Provisional
REP Pamela J English	902	98.36%	<div><div></div></div>	738	164	0
Write-In Totals	15	1.64%	<div><div></div></div>	14	1	0
Not Assigned	15	1.64%	<div><div></div></div>	14	1	0
Total Votes Cast	917	100.00%	<div><div></div></div>	752	165	0
Contest Totals	1,083			815	268	0

### INSPECTOR OF ELECTION Charleston Township

Vote For 1

	TOTAL	VOTE %		Election Day	Absentee /Mail-in Ballots	Provisional
REP Kenneth P Clark	889	98.34%	<div><div></div></div>	727	162	0
Write-In: Sheila Hagar	1	0.11%	<div><div></div></div>	0	1	0
Write-In: Kevin McNett	1	0.11%	<div><div></div></div>	1	0	0
Write-In: Julianne Snyder	1	0.11%	<div><div></div></div>	1	0	0
Write-In Totals	15	1.66%	<div><div></div></div>	13	2	0
Not Assigned	12	1.33%	<div><div></div></div>	11	1	0
Total Votes Cast	904	100.00%	<div><div></div></div>	740	164	0
Contest Totals	1,083			815	268	0

## Charleston Township

### WASD Wellsboro Area

Vote For 4

	TOTAL	VOTE %		Election Day	Absentee /Mail-in Ballots	Provisional
REP Eric Baldwin	687	25.44%	<div><div></div></div>	572	115	0
REP Maegan McConnell	680	25.19%	<div><div></div></div>	560	120	0
D/R Christopher S Gastrock	662	24.52%	<div><div></div></div>	493	169	0
D/R Valerie Baltzley	612	22.67%	<div><div></div></div>	426	186	0
Write-In Totals	59	2.19%	<div><div></div></div>	47	12	0
Not Assigned	59	2.19%	<div><div></div></div>	47	12	0
Total Votes Cast	2,700	100.00%	<div><div></div></div>	2,098	602	0
Contest Totals	4,332			3,260	1,072	0

### Retention Question 1 Christine Donohue

Vote For 1

	TOTAL	VOTE %		Election Day	Absentee /Mail-in Ballots	Provisional
No	634	60.73%	<div><div></div></div>	548	86	0
Yes	410	39.27%	<div><div></div></div>	238	172	0
Total Votes Cast	1,044	100.00%	<div><div></div></div>	786	258	0
Contest Totals	1,083			815	268	0

### Retention Question 2 Kevin M. Dougherty

Vote For 1

	TOTAL	VOTE %		Election Day	Absentee /Mail-in Ballots	Provisional
No	637	61.07%	<div><div></div></div>	549	88	0
Yes	406	38.93%	<div><div></div></div>	237	169	0
Total Votes Cast	1,043	100.00%	<div><div></div></div>	786	257	0
Contest Totals	1,083			815	268	0

### Retention Question 3 David Wecht

Vote For 1

	TOTAL	VOTE %		Election Day	Absentee /Mail-in Ballots	Provisional
No	638	61.35%	<div><div></div></div>	551	87	0
Yes	402	38.65%	<div><div></div></div>	231	171	0
Total Votes Cast	1,040	100.00%	<div><div></div></div>	782	258	0
Contest Totals	1,083			815	268	0

### Retention Question 4 Alice Beck Dubow

Vote For 1

	TOTAL	VOTE %		Election Day	Absentee /Mail-in Ballots	Provisional
No	600	59.17%	<div><div></div></div>	524	76	0
Yes	414	40.83%	<div><div></div></div>	240	174	0
Total Votes Cast	1,014	100.00%	<div><div></div></div>	764	250	0
Contest Totals	1,083			815	268	0

Charleston Township

Retention Question 5 Michael H. Wojcik						
Vote For 1						
	TOTAL	VOTE %		Election Day	Absentee /Mail-in Ballots	Provisional
No	585	57.86%	<div><div></div></div>	511	74	0
Yes	426	42.14%	<div><div></div></div>	249	177	0
Total Votes Cast	1,011	100.00%	<div><div></div></div>	760	251	0
Contest Totals	1,083			815	268	0

Retention Question 6 George W. Wheeler						
Vote For 1						
	TOTAL	VOTE %		Election Day	Absentee /Mail-in Ballots	Provisional
Yes	744	72.73%	<div><div></div></div>	556	188	0
No	279	27.27%	<div><div></div></div>	229	50	0
Total Votes Cast	1,023	100.00%	<div><div></div></div>	785	238	0
Contest Totals	1,083			815	268	0

Chatham Township

Statistics	TOTAL	Election Day	Absentee /Mail-in Ballots	Provisional
Registered Voters - Total	464			
Ballots Cast - Total	190	165	25	0
Ballots Cast - Blank	0	0	0	0
Voter Turnout - Total	40.95%			

JUDGE OF THE SUPERIOR COURT  
Vote For 1

	TOTAL	VOTE %		Election Day	Absentee /Mail-in Ballots	Provisional
REP Maria Battista	132	73.74%	<div><div></div></div>	123	9	0
DEM Brandon Neuman	43	24.02%	<div><div></div></div>	27	16	0
LBR Daniel Wassmer	4	2.23%	<div><div></div></div>	4	0	0
Write-In Totals	0	0.00%	<div><div></div></div>	0	0	0
Not Assigned	0	0.00%	<div><div></div></div>	0	0	0
Total Votes Cast	179	100.00%	<div><div></div></div>	154	25	0
Contest Totals	190			165	25	0

JUDGE OF THE COMMONWEALTH COURT  
Vote For 1

	TOTAL	VOTE %		Election Day	Absentee /Mail-in Ballots	Provisional
REP Matt Wolford	134	75.71%	<div><div></div></div>	125	9	0
DEM Stella Tsai	43	24.29%	<div><div></div></div>	27	16	0
Write-In Totals	0	0.00%	<div><div></div></div>	0	0	0
Not Assigned	0	0.00%	<div><div></div></div>	0	0	0
Total Votes Cast	177	100.00%	<div><div></div></div>	152	25	0
Contest Totals	190			165	25	0

PROTHONOTARY AND CLERK OF COURTS  
Vote For 1

	TOTAL	VOTE %		Election Day	Absentee /Mail-in Ballots	Provisional
D/R Heather A Lundgren	149	94.90%	<div><div></div></div>	130	19	0
Write-In Totals	8	5.10%	<div><div></div></div>	6	2	0
Not Assigned	8	5.10%	<div><div></div></div>	6	2	0
Total Votes Cast	157	100.00%	<div><div></div></div>	136	21	0
Contest Totals	190			165	25	0

Chatham Township

SHERIFF						
Vote For 1						
	TOTAL	VOTE %		Election Day	Absentee /Mail-in Ballots	Provisional
D/R Frank Levindoski	166	98.81%	<div><div></div></div>	146	20	0
Write-In Totals	2	1.19%	<div><div></div></div>	2	0	0
Not Assigned	2	1.19%	<div><div></div></div>	2	0	0
Total Votes Cast	168	100.00%	<div><div></div></div>	148	20	0
Contest Totals	190			165	25	0

COUNTY TREASURER						
Vote For 1						
	TOTAL	VOTE %		Election Day	Absentee /Mail-in Ballots	Provisional
D/R Kera L Hackett	163	99.39%	<div><div></div></div>	143	20	0
Write-In Totals	1	0.61%	<div><div></div></div>	1	0	0
Not Assigned	1	0.61%	<div><div></div></div>	1	0	0
Total Votes Cast	164	100.00%	<div><div></div></div>	144	20	0
Contest Totals	190			165	25	0

SUPERVISOR Chatham Township 6yr						
Vote For 1						
	TOTAL	VOTE %		Election Day	Absentee /Mail-in Ballots	Provisional
REP Chad M Smeltz	174	98.86%	<div><div></div></div>	159	15	0
Write-In Totals	2	1.14%	<div><div></div></div>	0	2	0
Not Assigned	2	1.14%	<div><div></div></div>	0	2	0
Total Votes Cast	176	100.00%	<div><div></div></div>	159	17	0
Contest Totals	190			165	25	0

AUDITOR Chatham Township 6yr						
Vote For 1						
	TOTAL	VOTE %		Election Day	Absentee /Mail-in Ballots	Provisional
Write-In: JoAnne Slomian	39	76.47%	<div><div></div></div>	36	3	0
Write-In Totals	51	100.00%	<div><div></div></div>	46	5	0
Not Assigned	12	23.53%	<div><div></div></div>	10	2	0
Total Votes Cast	51	100.00%	<div><div></div></div>	46	5	0
Contest Totals	190			165	25	0



## Chatham Township

### TAX COLLECTOR Chatham Township

Vote For 1

	TOTAL	VOTE %		Election Day	Absentee /Mail-in Ballots	Provisional
REP Gail Short	175	99.43%	<div><div></div></div>	159	16	0
Write-In Totals	1	0.57%	<div><div></div></div>	0	1	0
Not Assigned	1	0.57%	<div><div></div></div>	0	1	0
Total Votes Cast	176	100.00%	<div><div></div></div>	159	17	0
Contest Totals	190			165	25	0

### JUDGE OF ELECTION Chatham Township

Vote For 1

	TOTAL	VOTE %		Election Day	Absentee /Mail-in Ballots	Provisional
REP Annette Miles	171	98.28%	<div><div></div></div>	155	16	0
Write-In Totals	3	1.72%	<div><div></div></div>	2	1	0
Not Assigned	3	1.72%	<div><div></div></div>	2	1	0
Total Votes Cast	174	100.00%	<div><div></div></div>	157	17	0
Contest Totals	190			165	25	0

### INSPECTOR OF ELECTION Chatham Township

Vote For 1

	TOTAL	VOTE %		Election Day	Absentee /Mail-in Ballots	Provisional
REP Chelsea Miles	162	95.86%	<div><div></div></div>	148	14	0
Write-In: June A May	6	3.55%	<div><div></div></div>	6	0	0
Write-In Totals	7	4.14%	<div><div></div></div>	6	1	0
Not Assigned	1	0.59%	<div><div></div></div>	0	1	0
Total Votes Cast	169	100.00%	<div><div></div></div>	154	15	0
Contest Totals	190			165	25	0

### NTSD Region 2

Vote For 2

	TOTAL	VOTE %		Election Day	Absentee /Mail-in Ballots	Provisional
REP Allison Dhaene	121	57.08%	<div><div></div></div>	112	9	0
D/R Roderick E Butler	88	41.51%	<div><div></div></div>	68	20	0
Write-In Totals	3	1.42%	<div><div></div></div>	2	1	0
Not Assigned	3	1.42%	<div><div></div></div>	2	1	0
Total Votes Cast	212	100.00%	<div><div></div></div>	182	30	0
Contest Totals	380			330	50	0

Chatham Township

Retention Question 1 Christine Donohue						
Vote For 1						
	TOTAL	VOTE %		Election Day	Absentee /Mail-in Ballots	Provisional
No	108	61.36%	<div><div></div></div>	102	6	0
Yes	68	38.64%	<div><div></div></div>	49	19	0
Total Votes Cast	176	100.00%	<div><div></div></div>	151	25	0
Contest Totals	190			165	25	0

Retention Question 2 Kevin M. Dougherty						
Vote For 1						
	TOTAL	VOTE %		Election Day	Absentee /Mail-in Ballots	Provisional
No	105	60.34%	<div><div></div></div>	98	7	0
Yes	69	39.66%	<div><div></div></div>	51	18	0
Total Votes Cast	174	100.00%	<div><div></div></div>	149	25	0
Contest Totals	190			165	25	0

Retention Question 3 David Wecht						
Vote For 1						
	TOTAL	VOTE %		Election Day	Absentee /Mail-in Ballots	Provisional
No	108	62.79%	<div><div></div></div>	101	7	0
Yes	64	37.21%	<div><div></div></div>	47	17	0
Total Votes Cast	172	100.00%	<div><div></div></div>	148	24	0
Contest Totals	190			165	25	0

Retention Question 4 Alice Beck Dubow						
Vote For 1						
	TOTAL	VOTE %		Election Day	Absentee /Mail-in Ballots	Provisional
No	94	54.65%	<div><div></div></div>	88	6	0
Yes	78	45.35%	<div><div></div></div>	59	19	0
Total Votes Cast	172	100.00%	<div><div></div></div>	147	25	0
Contest Totals	190			165	25	0

Retention Question 5 Michael H. Wojcik						
Vote For 1						
	TOTAL	VOTE %		Election Day	Absentee /Mail-in Ballots	Provisional
No	96	55.81%	<div><div></div></div>	91	5	0
Yes	76	44.19%	<div><div></div></div>	57	19	0
Total Votes Cast	172	100.00%	<div><div></div></div>	148	24	0
Contest Totals	190			165	25	0

Chatham Township

Retention Question 6 George W. Wheeler						
Vote For 1						
	TOTAL	VOTE %		Election Day	Absentee /Mail-in Ballots	Provisional
Yes	117	66.10%	<div><div></div></div>	95	22	0
No	60	33.90%	<div><div></div></div>	57	3	0
Total Votes Cast	177	100.00%	<div><div></div></div>	152	25	0
Contest Totals	190			165	25	0

Clymer Township

Statistics	TOTAL	Election Day	Absentee /Mail-in Ballots	Provisional
Registered Voters - Total	428			
Ballots Cast - Total	179	159	20	0
Ballots Cast - Blank	0	0	0	0
Voter Turnout - Total	41.82%			

JUDGE OF THE SUPERIOR COURT  
Vote For 1

	TOTAL	VOTE %		Election Day	Absentee /Mail-in Ballots	Provisional
REP Maria Battista	128	73.99%	<div><div></div></div>	124	4	0
DEM Brandon Neuman	42	24.28%	<div><div></div></div>	26	16	0
LBR Daniel Wassmer	2	1.16%	<div><div></div></div>	2	0	0
Write-In Totals	1	0.58%	<div><div></div></div>	1	0	0
Not Assigned	1	0.58%	<div><div></div></div>	1	0	0
Total Votes Cast	173	100.00%	<div><div></div></div>	153	20	0
Contest Totals	179			159	20	0

JUDGE OF THE COMMONWEALTH COURT  
Vote For 1

	TOTAL	VOTE %		Election Day	Absentee /Mail-in Ballots	Provisional
REP Matt Wolford	134	76.57%	<div><div></div></div>	130	4	0
DEM Stella Tsai	41	23.43%	<div><div></div></div>	25	16	0
Write-In Totals	0	0.00%	<div><div></div></div>	0	0	0
Not Assigned	0	0.00%	<div><div></div></div>	0	0	0
Total Votes Cast	175	100.00%	<div><div></div></div>	155	20	0
Contest Totals	179			159	20	0

PROTHONOTARY AND CLERK OF COURTS  
Vote For 1

	TOTAL	VOTE %		Election Day	Absentee /Mail-in Ballots	Provisional
D/R Heather A Lundgren	145	91.77%	<div><div></div></div>	129	16	0
Write-In Totals	13	8.23%	<div><div></div></div>	11	2	0
Not Assigned	13	8.23%	<div><div></div></div>	11	2	0
Total Votes Cast	158	100.00%	<div><div></div></div>	140	18	0
Contest Totals	179			159	20	0

## Clymer Township

### SHERIFF

Vote For 1

	TOTAL	VOTE %		Election Day	Absentee /Mail-in Ballots	Provisional
D/R Frank Levindoski	159	98.76%	<div><div></div></div>	144	15	0
Write-In Totals	2	1.24%	<div><div></div></div>	1	1	0
Not Assigned	2	1.24%	<div><div></div></div>	1	1	0
Total Votes Cast	161	100.00%	<div><div></div></div>	145	16	0
Contest Totals	179			159	20	0

### COUNTY TREASURER

Vote For 1

	TOTAL	VOTE %		Election Day	Absentee /Mail-in Ballots	Provisional
D/R Kera L Hackett	152	98.70%	<div><div></div></div>	135	17	0
Write-In Totals	2	1.30%	<div><div></div></div>	2	0	0
Not Assigned	2	1.30%	<div><div></div></div>	2	0	0
Total Votes Cast	154	100.00%	<div><div></div></div>	137	17	0
Contest Totals	179			159	20	0

### SUPERVISOR Clymer Township 6yr

Vote For 1

	TOTAL	VOTE %		Election Day	Absentee /Mail-in Ballots	Provisional
Write-In: Terry Patterson	32	68.09%	<div><div></div></div>	32	0	0
Write-In: Phillip Druck	10	21.28%	<div><div></div></div>	8	2	0
Write-In Totals	47	100.00%	<div><div></div></div>	45	2	0
Not Assigned	5	10.64%	<div><div></div></div>	5	0	0
Total Votes Cast	47	100.00%	<div><div></div></div>	45	2	0
Contest Totals	179			159	20	0

### AUDITOR Clymer Township 6yr

Vote For 1

	TOTAL	VOTE %		Election Day	Absentee /Mail-in Ballots	Provisional
REP Jessica Warren	155	100.00%	<div><div></div></div>	141	14	0
Write-In Totals	0	0.00%	<div><div></div></div>	0	0	0
Not Assigned	0	0.00%	<div><div></div></div>	0	0	0
Total Votes Cast	155	100.00%	<div><div></div></div>	141	14	0
Contest Totals	179			159	20	0

Clymer Township

AUDITOR Clymer Township 4yr  
Vote For 1

	TOTAL	VOTE %		Election Day	Absentee /Mail-in Ballots	Provisional
DEM Lisa S Young	112	97.39%	<div><div></div></div>	98	14	0
Write-In Totals	3	2.61%	<div><div></div></div>	3	0	0
Not Assigned	3	2.61%	<div><div></div></div>	3	0	0
Total Votes Cast	115	100.00%	<div><div></div></div>	101	14	0
Contest Totals	179			159	20	0

AUDITOR Clymer Township 2yr  
Vote For 1

	TOTAL	VOTE %		Election Day	Absentee /Mail-in Ballots	Provisional
REP Pamela Whitmire	155	100.00%	<div><div></div></div>	142	13	0
Write-In Totals	0	0.00%	<div><div></div></div>	0	0	0
Not Assigned	0	0.00%	<div><div></div></div>	0	0	0
Total Votes Cast	155	100.00%	<div><div></div></div>	142	13	0
Contest Totals	179			159	20	0

TAX COLLECTOR Clymer Township  
Vote For 1

	TOTAL	VOTE %		Election Day	Absentee /Mail-in Ballots	Provisional
REP Trudy S Pietrzyk	163	98.79%	<div><div></div></div>	146	17	0
Write-In Totals	2	1.21%	<div><div></div></div>	2	0	0
Not Assigned	2	1.21%	<div><div></div></div>	2	0	0
Total Votes Cast	165	100.00%	<div><div></div></div>	148	17	0
Contest Totals	179			159	20	0

JUDGE OF ELECTION Clymer Township  
Vote For 1

	TOTAL	VOTE %		Election Day	Absentee /Mail-in Ballots	Provisional
Write-In: Kendra Miles	21	70.00%	<div><div></div></div>	21	0	0
Write-In Totals	30	100.00%	<div><div></div></div>	30	0	0
Not Assigned	9	30.00%	<div><div></div></div>	9	0	0
Total Votes Cast	30	100.00%	<div><div></div></div>	30	0	0
Contest Totals	179			159	20	0

## Clymer Township

### INSPECTOR OF ELECTION Clymer Township

Vote For 1

	TOTAL	VOTE %		Election Day	Absentee /Mail-in Ballots	Provisional
REP Theresa Mead	152	94.41%	<div><div></div></div>	139	13	0
Write-In: Katrina Gibson	9	5.59%	<div><div></div></div>	9	0	0
Write-In Totals	9	5.59%	<div><div></div></div>	9	0	0
Not Assigned	0	0.00%	<div><div></div></div>	0	0	0
Total Votes Cast	161	100.00%	<div><div></div></div>	148	13	0
Contest Totals	179			159	20	0

### NTSD Region 3

Vote For 2

	TOTAL	VOTE %		Election Day	Absentee /Mail-in Ballots	Provisional
D/R Kimberley Strauser	116	56.86%	<div><div></div></div>	104	12	0
DEM Denise R Mack	86	42.16%	<div><div></div></div>	70	16	0
Write-In Totals	2	0.98%	<div><div></div></div>	2	0	0
Not Assigned	2	0.98%	<div><div></div></div>	2	0	0
Total Votes Cast	204	100.00%	<div><div></div></div>	176	28	0
Contest Totals	358			318	40	0

### Retention Question 1 Christine Donohue

Vote For 1

	TOTAL	VOTE %		Election Day	Absentee /Mail-in Ballots	Provisional
No	111	65.68%	<div><div></div></div>	108	3	0
Yes	58	34.32%	<div><div></div></div>	42	16	0
Total Votes Cast	169	100.00%	<div><div></div></div>	150	19	0
Contest Totals	179			159	20	0

### Retention Question 2 Kevin M. Dougherty

Vote For 1

	TOTAL	VOTE %		Election Day	Absentee /Mail-in Ballots	Provisional
No	108	63.91%	<div><div></div></div>	105	3	0
Yes	61	36.09%	<div><div></div></div>	45	16	0
Total Votes Cast	169	100.00%	<div><div></div></div>	150	19	0
Contest Totals	179			159	20	0

### Retention Question 3 David Wecht

Vote For 1

	TOTAL	VOTE %		Election Day	Absentee /Mail-in Ballots	Provisional
No	108	64.67%	<div><div></div></div>	105	3	0
Yes	59	35.33%	<div><div></div></div>	43	16	0
Total Votes Cast	167	100.00%	<div><div></div></div>	148	19	0
Contest Totals	179			159	20	0

Clymer Township

Retention Question 4 Alice Beck Dubow  
Vote For 1

	TOTAL	VOTE %		Election Day	Absentee /Mail-in Ballots	Provisional
No	99	60.74%	<div><div></div></div>	96	3	0
Yes	64	39.26%	<div><div></div></div>	50	14	0
Total Votes Cast	163	100.00%	<div><div></div></div>	146	17	0
Contest Totals	179			159	20	0

Retention Question 5 Michael H. Wojcik  
Vote For 1

	TOTAL	VOTE %		Election Day	Absentee /Mail-in Ballots	Provisional
No	96	60.38%	<div><div></div></div>	93	3	0
Yes	63	39.62%	<div><div></div></div>	49	14	0
Total Votes Cast	159	100.00%	<div><div></div></div>	142	17	0
Contest Totals	179			159	20	0

Retention Question 6 George W. Wheeler  
Vote For 1

	TOTAL	VOTE %		Election Day	Absentee /Mail-in Ballots	Provisional
Yes	96	59.63%	<div><div></div></div>	83	13	0
No	65	40.37%	<div><div></div></div>	62	3	0
Total Votes Cast	161	100.00%	<div><div></div></div>	145	16	0
Contest Totals	179			159	20	0



Covington Township

Statistics

	TOTAL	Election Day	Absentee /Mail-in Ballots	Provisional
Registered Voters - Total	700			
Ballots Cast - Total	286	255	31	0
Ballots Cast - Blank	0	0	0	0
Voter Turnout - Total	40.86%			

JUDGE OF THE SUPERIOR COURT

Vote For 1

	TOTAL	VOTE %		Election Day	Absentee /Mail-in Ballots	Provisional
REP Maria Battista	218	77.30%	<div><div></div></div>	200	18	0
DEM Brandon Neuman	62	21.99%	<div><div></div></div>	51	11	0
LBR Daniel Wassmer	2	0.71%	<div><div></div></div>	1	1	0
Write-In Totals	0	0.00%	<div><div></div></div>	0	0	0
Not Assigned	0	0.00%	<div><div></div></div>	0	0	0
Total Votes Cast	282	100.00%	<div><div></div></div>	252	30	0
Contest Totals	286			255	31	0

JUDGE OF THE COMMONWEALTH COURT

Vote For 1

	TOTAL	VOTE %		Election Day	Absentee /Mail-in Ballots	Provisional
REP Matt Wolford	218	77.86%	<div><div></div></div>	200	18	0
DEM Stella Tsai	62	22.14%	<div><div></div></div>	50	12	0
Write-In Totals	0	0.00%	<div><div></div></div>	0	0	0
Not Assigned	0	0.00%	<div><div></div></div>	0	0	0
Total Votes Cast	280	100.00%	<div><div></div></div>	250	30	0
Contest Totals	286			255	31	0

PROTHONOTARY AND CLERK OF COURTS

Vote For 1

	TOTAL	VOTE %		Election Day	Absentee /Mail-in Ballots	Provisional
D/R Heather A Lundgren	224	90.69%	<div><div></div></div>	199	25	0
Write-In Totals	23	9.31%	<div><div></div></div>	20	3	0
Not Assigned	23	9.31%	<div><div></div></div>	20	3	0
Total Votes Cast	247	100.00%	<div><div></div></div>	219	28	0
Contest Totals	286			255	31	0

Covington Township

SHERIFF						
Vote For 1						
	TOTAL	VOTE %		Election Day	Absentee /Mail-in Ballots	Provisional
D/R Frank Levindoski	262	99.24%	<div></div>	231	31	0
Write-In Totals	2	0.76%	<div></div>	2	0	0
Not Assigned	2	0.76%	<div></div>	2	0	0
Total Votes Cast	264	100.00%	<div></div>	233	31	0
Contest Totals	286			255	31	0

COUNTY TREASURER						
Vote For 1						
	TOTAL	VOTE %		Election Day	Absentee /Mail-in Ballots	Provisional
D/R Kera L Hackett	248	100.00%	<div></div>	219	29	0
Write-In Totals	0	0.00%	<div></div>	0	0	0
Not Assigned	0	0.00%	<div></div>	0	0	0
Total Votes Cast	248	100.00%	<div></div>	219	29	0
Contest Totals	286			255	31	0

MAGISTERIAL DISTRICT JUDGE 04-3-03						
Vote For 1						
	TOTAL	VOTE %		Election Day	Absentee /Mail-in Ballots	Provisional
D/R Tiffany L Cummings	234	99.15%	<div></div>	204	30	0
Write-In Totals	2	0.85%	<div></div>	2	0	0
Not Assigned	2	0.85%	<div></div>	2	0	0
Total Votes Cast	236	100.00%	<div></div>	206	30	0
Contest Totals	286			255	31	0

SUPERVISOR Covington Township 6yr						
Vote For 1						
	TOTAL	VOTE %		Election Day	Absentee /Mail-in Ballots	Provisional
REP Stuart Lisowski	243	97.98%	<div></div>	217	26	0
Write-In Totals	5	2.02%	<div></div>	5	0	0
Not Assigned	5	2.02%	<div></div>	5	0	0
Total Votes Cast	248	100.00%	<div></div>	222	26	0
Contest Totals	286			255	31	0

## Covington Township

### AUDITOR Covington Township 6yr

Vote For 1

	TOTAL	VOTE %		Election Day	Absentee /Mail-in Ballots	Provisional
Write-In: Rose Erway	1	12.50%	<div><div></div></div>	1	0	0
Write-In: George Hilfiger	1	12.50%	<div><div></div></div>	1	0	0
Write-In: Sarah Murray	1	12.50%	<div><div></div></div>	1	0	0
Write-In: Kathy Peoples	1	12.50%	<div><div></div></div>	1	0	0
Write-In Totals	8	100.00%	<div><div></div></div>	7	1	0
Not Assigned	4	50.00%	<div><div></div></div>	3	1	0
Total Votes Cast	8	100.00%	<div><div></div></div>	7	1	0
Contest Totals	286			255	31	0

### AUDITOR Covington Township 2yr

Vote For 1

	TOTAL	VOTE %		Election Day	Absentee /Mail-in Ballots	Provisional
Write-In: Sarah Erway	1	16.67%	<div><div></div></div>	1	0	0
Write-In: Julie Wilson	1	16.67%	<div><div></div></div>	1	0	0
Write-In: Rosemary Erway	1	16.67%	<div><div></div></div>	1	0	0
Write-In Totals	6	100.00%	<div><div></div></div>	5	1	0
Not Assigned	3	50.00%	<div><div></div></div>	2	1	0
Total Votes Cast	6	100.00%	<div><div></div></div>	5	1	0
Contest Totals	286			255	31	0

### TAX COLLECTOR Covington Township

Vote For 1

	TOTAL	VOTE %		Election Day	Absentee /Mail-in Ballots	Provisional
REP Scott A Craig	259	100.00%	<div><div></div></div>	228	31	0
Write-In Totals	0	0.00%	<div><div></div></div>	0	0	0
Not Assigned	0	0.00%	<div><div></div></div>	0	0	0
Total Votes Cast	259	100.00%	<div><div></div></div>	228	31	0
Contest Totals	286			255	31	0

### JUDGE OF ELECTION Covington Township

Vote For 1

	TOTAL	VOTE %		Election Day	Absentee /Mail-in Ballots	Provisional
REP Kathy Peoples	249	99.60%	<div><div></div></div>	222	27	0
Write-In Totals	1	0.40%	<div><div></div></div>	1	0	0
Not Assigned	1	0.40%	<div><div></div></div>	1	0	0
Total Votes Cast	250	100.00%	<div><div></div></div>	223	27	0
Contest Totals	286			255	31	0

## Covington Township

### INSPECTOR OF ELECTION Covington Township

Vote For 1

	TOTAL	VOTE %		Election Day	Absentee /Mail-in Ballots	Provisional
Write-In: Marjorie Wivell	1	25.00%	<div><div></div></div>	0	1	0
Write-In: Garion Erway	1	25.00%	<div><div></div></div>	1	0	0
Write-In: Todd Boyles	1	25.00%	<div><div></div></div>	1	0	0
Write-In Totals	4	100.00%	<div><div></div></div>	2	2	0
Not Assigned	1	25.00%	<div><div></div></div>	0	1	0
Total Votes Cast	4	100.00%	<div><div></div></div>	2	2	0
Contest Totals	286			255	31	0

### STSD Region 2

Vote For 2

	TOTAL	VOTE %		Election Day	Absentee /Mail-in Ballots	Provisional
DEM Janie M. Hilfiger	150	29.07%	<div><div></div></div>	137	13	0
REP James D Kreger	129	25.00%	<div><div></div></div>	111	18	0
DEM Michael Casselberry	128	24.81%	<div><div></div></div>	118	10	0
REP Kyle Heyler	104	20.16%	<div><div></div></div>	88	16	0
Write-In Totals	5	0.97%	<div><div></div></div>	4	1	0
Not Assigned	5	0.97%	<div><div></div></div>	4	1	0
Total Votes Cast	516	100.00%	<div><div></div></div>	458	58	0
Contest Totals	572			510	62	0

### Retention Question 1 Christine Donohue

Vote For 1

	TOTAL	VOTE %		Election Day	Absentee /Mail-in Ballots	Provisional
No	172	64.18%	<div><div></div></div>	157	15	0
Yes	96	35.82%	<div><div></div></div>	81	15	0
Total Votes Cast	268	100.00%	<div><div></div></div>	238	30	0
Contest Totals	286			255	31	0

### Retention Question 2 Kevin M. Dougherty

Vote For 1

	TOTAL	VOTE %		Election Day	Absentee /Mail-in Ballots	Provisional
No	172	64.42%	<div><div></div></div>	157	15	0
Yes	95	35.58%	<div><div></div></div>	80	15	0
Total Votes Cast	267	100.00%	<div><div></div></div>	237	30	0
Contest Totals	286			255	31	0

Covington Township

Retention Question 3 David Wecht  
Vote For 1

	TOTAL	VOTE %		Election Day	Absentee /Mail-in Ballots	Provisional
No	173	64.55%	<div><div></div></div>	156	17	0
Yes	95	35.45%	<div><div></div></div>	82	13	0
Total Votes Cast	268	100.00%	<div><div></div></div>	238	30	0
Contest Totals	286			255	31	0

Retention Question 4 Alice Beck Dubow  
Vote For 1

	TOTAL	VOTE %		Election Day	Absentee /Mail-in Ballots	Provisional
No	163	61.74%	<div><div></div></div>	148	15	0
Yes	101	38.26%	<div><div></div></div>	86	15	0
Total Votes Cast	264	100.00%	<div><div></div></div>	234	30	0
Contest Totals	286			255	31	0

Retention Question 5 Michael H. Wojcik  
Vote For 1

	TOTAL	VOTE %		Election Day	Absentee /Mail-in Ballots	Provisional
No	148	55.85%	<div><div></div></div>	135	13	0
Yes	117	44.15%	<div><div></div></div>	100	17	0
Total Votes Cast	265	100.00%	<div><div></div></div>	235	30	0
Contest Totals	286			255	31	0

Retention Question 6 George W. Wheeler  
Vote For 1

	TOTAL	VOTE %		Election Day	Absentee /Mail-in Ballots	Provisional
Yes	204	75.00%	<div><div></div></div>	180	24	0
No	68	25.00%	<div><div></div></div>	61	7	0
Total Votes Cast	272	100.00%	<div><div></div></div>	241	31	0
Contest Totals	286			255	31	0

Deerfield Township

Statistics	TOTAL	Election Day	Absentee /Mail-in Ballots	Provisional
Registered Voters - Total	403			
Ballots Cast - Total	181	157	24	0
Ballots Cast - Blank	0	0	0	0
Voter Turnout - Total	44.91%			

JUDGE OF THE SUPERIOR COURT  
Vote For 1

	TOTAL	VOTE %		Election Day	Absentee /Mail-in Ballots	Provisional
REP Maria Battista	138	79.31%	<div><div></div></div>	127	11	0
DEM Brandon Neuman	32	18.39%	<div><div></div></div>	21	11	0
LBR Daniel Wassmer	4	2.30%	<div><div></div></div>	3	1	0
Write-In Totals	0	0.00%	<div><div></div></div>	0	0	0
Not Assigned	0	0.00%	<div><div></div></div>	0	0	0
Total Votes Cast	174	100.00%	<div><div></div></div>	151	23	0
Contest Totals	181			157	24	0

JUDGE OF THE COMMONWEALTH COURT  
Vote For 1

	TOTAL	VOTE %		Election Day	Absentee /Mail-in Ballots	Provisional
REP Matt Wolford	142	82.56%	<div><div></div></div>	129	13	0
DEM Stella Tsai	29	16.86%	<div><div></div></div>	19	10	0
Write-In Totals	1	0.58%	<div><div></div></div>	1	0	0
Not Assigned	1	0.58%	<div><div></div></div>	1	0	0
Total Votes Cast	172	100.00%	<div><div></div></div>	149	23	0
Contest Totals	181			157	24	0

PROTHONOTARY AND CLERK OF COURTS  
Vote For 1

	TOTAL	VOTE %		Election Day	Absentee /Mail-in Ballots	Provisional
D/R Heather A Lundgren	154	96.25%	<div><div></div></div>	132	22	0
Write-In Totals	6	3.75%	<div><div></div></div>	6	0	0
Not Assigned	6	3.75%	<div><div></div></div>	6	0	0
Total Votes Cast	160	100.00%	<div><div></div></div>	138	22	0
Contest Totals	181			157	24	0

Deerfield Township

SHERIFF						
Vote For 1						
	TOTAL	VOTE %		Election Day	Absentee /Mail-in Ballots	Provisional
D/R Frank Levindoski	158	98.14%	<div><div></div></div>	139	19	0
Write-In Totals	3	1.86%	<div><div></div></div>	1	2	0
Not Assigned	3	1.86%	<div><div></div></div>	1	2	0
Total Votes Cast	161	100.00%	<div><div></div></div>	140	21	0
Contest Totals	181			157	24	0

COUNTY TREASURER						
Vote For 1						
	TOTAL	VOTE %		Election Day	Absentee /Mail-in Ballots	Provisional
D/R Kera L Hackett	157	98.74%	<div><div></div></div>	137	20	0
Write-In Totals	2	1.26%	<div><div></div></div>	0	2	0
Not Assigned	2	1.26%	<div><div></div></div>	0	2	0
Total Votes Cast	159	100.00%	<div><div></div></div>	137	22	0
Contest Totals	181			157	24	0

SUPERVISOR Deerfield Township 6yr						
Vote For 1						
	TOTAL	VOTE %		Election Day	Absentee /Mail-in Ballots	Provisional
REP Lorry Butler	161	95.83%	<div><div></div></div>	144	17	0
Write-In Totals	7	4.17%	<div><div></div></div>	7	0	0
Not Assigned	7	4.17%	<div><div></div></div>	7	0	0
Total Votes Cast	168	100.00%	<div><div></div></div>	151	17	0
Contest Totals	181			157	24	0

AUDITOR Deerfield Township 6yr						
Vote For 1						
	TOTAL	VOTE %		Election Day	Absentee /Mail-in Ballots	Provisional
Write-In: Karmen Persing	8	72.73%	<div><div></div></div>	8	0	0
Write-In Totals	11	100.00%	<div><div></div></div>	11	0	0
Not Assigned	3	27.27%	<div><div></div></div>	3	0	0
Total Votes Cast	11	100.00%	<div><div></div></div>	11	0	0
Contest Totals	181			157	24	0

## Deerfield Township

### AUDITOR Deerfield Township 2yr

Vote For 1

	TOTAL	VOTE %		Election Day	Absentee /Mail-in Ballots	Provision al
Write-In: Karmen Persing	1	20.00%	<div><div></div></div>	1	0	0
Write-In: Christine VanZile	1	20.00%	<div><div></div></div>	1	0	0
Write-In Totals	5	100.00%	<div><div></div></div>	5	0	0
Not Assigned	3	60.00%	<div><div></div></div>	3	0	0
Total Votes Cast	5	100.00%	<div><div></div></div>	5	0	0
Contest Totals	181			157	24	0

### TAX COLLECTOR Deerfield Township

Vote For 1

	TOTAL	VOTE %		Election Day	Absentee /Mail-in Ballots	Provision al
Write-In: Wayne Wood	1	33.33%	<div><div></div></div>	1	0	0
Write-In Totals	3	100.00%	<div><div></div></div>	3	0	0
Not Assigned	2	66.67%	<div><div></div></div>	2	0	0
Total Votes Cast	3	100.00%	<div><div></div></div>	3	0	0
Contest Totals	181			157	24	0

### JUDGE OF ELECTION Deerfield Township

Vote For 1

	TOTAL	VOTE %		Election Day	Absentee /Mail-in Ballots	Provision al
REP Mary E Butler	167	99.40%	<div><div></div></div>	149	18	0
Write-In Totals	1	0.60%	<div><div></div></div>	1	0	0
Not Assigned	1	0.60%	<div><div></div></div>	1	0	0
Total Votes Cast	168	100.00%	<div><div></div></div>	150	18	0
Contest Totals	181			157	24	0

### INSPECTOR OF ELECTION Deerfield Township

Vote For 1

	TOTAL	VOTE %		Election Day	Absentee /Mail-in Ballots	Provision al
REP Lindsey J Butler	160	98.77%	<div><div></div></div>	143	17	0
Write-In: Brenda K Steadman	2	1.23%	<div><div></div></div>	2	0	0
Write-In Totals	2	1.23%	<div><div></div></div>	2	0	0
Not Assigned	0	0.00%	<div><div></div></div>	0	0	0
Total Votes Cast	162	100.00%	<div><div></div></div>	145	17	0
Contest Totals	181			157	24	0



## Deerfield Township

### NTSD Region 3

Vote For 2

	TOTAL	VOTE %		Election Day	Absentee /Mail-in Ballots	Provisional
D/R Kimberley Strauser	138	70.05%	<div><div></div></div>	124	14	0
DEM Denise R Mack	58	29.44%	<div><div></div></div>	46	12	0
Write-In Totals	1	0.51%	<div><div></div></div>	0	1	0
Not Assigned	1	0.51%	<div><div></div></div>	0	1	0
Total Votes Cast	197	100.00%	<div><div></div></div>	170	27	0
Contest Totals	362			314	48	0

### Retention Question 1 Christine Donohue

Vote For 1

	TOTAL	VOTE %		Election Day	Absentee /Mail-in Ballots	Provisional
No	114	70.37%	<div><div></div></div>	104	10	0
Yes	48	29.63%	<div><div></div></div>	34	14	0
Total Votes Cast	162	100.00%	<div><div></div></div>	138	24	0
Contest Totals	181			157	24	0

### Retention Question 2 Kevin M. Dougherty

Vote For 1

	TOTAL	VOTE %		Election Day	Absentee /Mail-in Ballots	Provisional
No	113	69.75%	<div><div></div></div>	103	10	0
Yes	49	30.25%	<div><div></div></div>	35	14	0
Total Votes Cast	162	100.00%	<div><div></div></div>	138	24	0
Contest Totals	181			157	24	0

### Retention Question 3 David Wecht

Vote For 1

	TOTAL	VOTE %		Election Day	Absentee /Mail-in Ballots	Provisional
No	112	69.57%	<div><div></div></div>	101	11	0
Yes	49	30.43%	<div><div></div></div>	36	13	0
Total Votes Cast	161	100.00%	<div><div></div></div>	137	24	0
Contest Totals	181			157	24	0

### Retention Question 4 Alice Beck Dubow

Vote For 1

	TOTAL	VOTE %		Election Day	Absentee /Mail-in Ballots	Provisional
No	97	61.39%	<div><div></div></div>	82	15	0
Yes	61	38.61%	<div><div></div></div>	52	9	0
Total Votes Cast	158	100.00%	<div><div></div></div>	134	24	0
Contest Totals	181			157	24	0

Deerfield Township

Retention Question 5 Michael H. Wojcik						
Vote For 1						
	TOTAL	VOTE %		Election Day	Absentee /Mail-in Ballots	Provisional
No	97	61.78%	<div><div></div></div>	83	14	0
Yes	60	38.22%	<div><div></div></div>	51	9	0
Total Votes Cast	157	100.00%	<div><div></div></div>	134	23	0
Contest Totals	181			157	24	0

Retention Question 6 George W. Wheeler						
Vote For 1						
	TOTAL	VOTE %		Election Day	Absentee /Mail-in Ballots	Provisional
Yes	89	56.33%	<div><div></div></div>	79	10	0
No	69	43.67%	<div><div></div></div>	56	13	0
Total Votes Cast	158	100.00%	<div><div></div></div>	135	23	0
Contest Totals	181			157	24	0

Delmar Township North

Statistics	TOTAL	Election Day	Absentee /Mail-in Ballots	Provisional
Registered Voters - Total	1,303			
Ballots Cast - Total	597	441	156	0
Ballots Cast - Blank	0	0	0	0
Voter Turnout - Total	45.82%			

JUDGE OF THE SUPERIOR COURT  
Vote For 1

	TOTAL	VOTE %		Election Day	Absentee /Mail-in Ballots	Provisional
REP Maria Battista	376	65.96%	<div><div></div></div>	320	56	0
DEM Brandon Neuman	188	32.98%	<div><div></div></div>	101	87	0
LBR Daniel Wassmer	6	1.05%	<div><div></div></div>	3	3	0
Write-In Totals	0	0.00%	<div><div></div></div>	0	0	0
Not Assigned	0	0.00%	<div><div></div></div>	0	0	0
Total Votes Cast	570	100.00%	<div><div></div></div>	424	146	0
Contest Totals	597			441	156	0

JUDGE OF THE COMMONWEALTH COURT  
Vote For 1

	TOTAL	VOTE %		Election Day	Absentee /Mail-in Ballots	Provisional
REP Matt Wolford	379	66.03%	<div><div></div></div>	323	56	0
DEM Stella Tsai	194	33.80%	<div><div></div></div>	102	92	0
Write-In Totals	1	0.17%	<div><div></div></div>	1	0	0
Not Assigned	1	0.17%	<div><div></div></div>	1	0	0
Total Votes Cast	574	100.00%	<div><div></div></div>	426	148	0
Contest Totals	597			441	156	0

PROTHONOTARY AND CLERK OF COURTS  
Vote For 1

	TOTAL	VOTE %		Election Day	Absentee /Mail-in Ballots	Provisional
D/R Heather A Lundgren	497	92.90%	<div><div></div></div>	368	129	0
Write-In Totals	38	7.10%	<div><div></div></div>	26	12	0
Not Assigned	38	7.10%	<div><div></div></div>	26	12	0
Total Votes Cast	535	100.00%	<div><div></div></div>	394	141	0
Contest Totals	597			441	156	0

Delmar Township North

SHERIFF						
Vote For 1						
	TOTAL	VOTE %		Election Day	Absentee /Mail-in Ballots	Provisional
D/R Frank Levindoski	557	100.00%	<div><div></div></div>	414	143	0
Write-In Totals	0	0.00%	<div><div></div></div>	0	0	0
Not Assigned	0	0.00%	<div><div></div></div>	0	0	0
Total Votes Cast	557	100.00%	<div><div></div></div>	414	143	0
Contest Totals	597			441	156	0

COUNTY TREASURER						
Vote For 1						
	TOTAL	VOTE %		Election Day	Absentee /Mail-in Ballots	Provisional
D/R Kera L Hackett	528	99.25%	<div><div></div></div>	390	138	0
Write-In Totals	4	0.75%	<div><div></div></div>	2	2	0
Not Assigned	4	0.75%	<div><div></div></div>	2	2	0
Total Votes Cast	532	100.00%	<div><div></div></div>	392	140	0
Contest Totals	597			441	156	0

SUPERVISOR Delmar Township North 6yr						
Vote For 1						
	TOTAL	VOTE %		Election Day	Absentee /Mail-in Ballots	Provisional
REP Garry L Clark	363	61.84%	<div><div></div></div>	306	57	0
DEM Terry Davis	221	37.65%	<div><div></div></div>	123	98	0
Write-In Totals	3	0.51%	<div><div></div></div>	3	0	0
Not Assigned	3	0.51%	<div><div></div></div>	3	0	0
Total Votes Cast	587	100.00%	<div><div></div></div>	432	155	0
Contest Totals	597			441	156	0

AUDITOR Delmar Township North 6yr						
Vote For 1						
	TOTAL	VOTE %		Election Day	Absentee /Mail-in Ballots	Provisional
Write-In: Atlanta Shabloski	1	11.11%	<div><div></div></div>	1	0	0
Write-In: Matt Rendos	1	11.11%	<div><div></div></div>	1	0	0
Write-In Totals	9	100.00%	<div><div></div></div>	5	4	0
Not Assigned	7	77.78%	<div><div></div></div>	3	4	0
Total Votes Cast	9	100.00%	<div><div></div></div>	5	4	0
Contest Totals	597			441	156	0

Delmar Township North

AUDITOR Delmar Township North 2yr  
Vote For 1

	TOTAL	VOTE %		Election Day	Absentee /Mail-in Ballots	Provisional
Write-In Totals	7	100.00%	<div><div></div></div>	2	5	0
Not Assigned	7	100.00%	<div><div></div></div>	2	5	0
Total Votes Cast	7	100.00%	<div><div></div></div>	2	5	0
Contest Totals	597			441	156	0

TAX COLLECTOR Delmar Township North  
Vote For 1

	TOTAL	VOTE %		Election Day	Absentee /Mail-in Ballots	Provisional
REP Marie J Kane	527	99.62%	<div><div></div></div>	400	127	0
Write-In Totals	2	0.38%	<div><div></div></div>	0	2	0
Not Assigned	2	0.38%	<div><div></div></div>	0	2	0
Total Votes Cast	529	100.00%	<div><div></div></div>	400	129	0
Contest Totals	597			441	156	0

JUDGE OF ELECTION Delmar Township North  
Vote For 1

	TOTAL	VOTE %		Election Day	Absentee /Mail-in Ballots	Provisional
Write-In: Melissa Taylor	3	21.43%	<div><div></div></div>	0	3	0
Write-In Totals	14	100.00%	<div><div></div></div>	9	5	0
Not Assigned	11	78.57%	<div><div></div></div>	9	2	0
Total Votes Cast	14	100.00%	<div><div></div></div>	9	5	0
Contest Totals	597			441	156	0

INSPECTOR OF ELECTION Delmar Township North  
Vote For 1

	TOTAL	VOTE %		Election Day	Absentee /Mail-in Ballots	Provisional
REP Patricia Perry	384	65.75%	<div><div></div></div>	325	59	0
DEM Melissa B Taylor	198	33.90%	<div><div></div></div>	102	96	0
Write-In Totals	2	0.34%	<div><div></div></div>	2	0	0
Not Assigned	2	0.34%	<div><div></div></div>	2	0	0
Total Votes Cast	584	100.00%	<div><div></div></div>	429	155	0
Contest Totals	597			441	156	0

## Delmar Township North

### WASD Wellsboro Area

Vote For 4

	TOTAL	VOTE %		Election Day	Absentee /Mail-in Ballots	Provisional
D/R Christopher S Gastrock	366	25.49%	<div><div></div></div>	247	119	0
REP Eric Baldwin	354	24.65%	<div><div></div></div>	288	66	0
REP Maegan McConnell	350	24.37%	<div><div></div></div>	294	56	0
D/R Valerie Baltzley	336	23.40%	<div><div></div></div>	224	112	0
Write-In Totals	30	2.09%	<div><div></div></div>	22	8	0
Not Assigned	30	2.09%	<div><div></div></div>	22	8	0
Total Votes Cast	1,436	100.00%	<div><div></div></div>	1,075	361	0
Contest Totals	2,388			1,764	624	0

### Retention Question 1 Christine Donohue

Vote For 1

	TOTAL	VOTE %		Election Day	Absentee /Mail-in Ballots	Provisional
No	312	56.52%	<div><div></div></div>	273	39	0
Yes	240	43.48%	<div><div></div></div>	137	103	0
Total Votes Cast	552	100.00%	<div><div></div></div>	410	142	0
Contest Totals	597			441	156	0

### Retention Question 2 Kevin M. Dougherty

Vote For 1

	TOTAL	VOTE %		Election Day	Absentee /Mail-in Ballots	Provisional
No	310	56.78%	<div><div></div></div>	270	40	0
Yes	236	43.22%	<div><div></div></div>	136	100	0
Total Votes Cast	546	100.00%	<div><div></div></div>	406	140	0
Contest Totals	597			441	156	0

### Retention Question 3 David Wecht

Vote For 1

	TOTAL	VOTE %		Election Day	Absentee /Mail-in Ballots	Provisional
No	312	57.04%	<div><div></div></div>	269	43	0
Yes	235	42.96%	<div><div></div></div>	136	99	0
Total Votes Cast	547	100.00%	<div><div></div></div>	405	142	0
Contest Totals	597			441	156	0

### Retention Question 4 Alice Beck Dubow

Vote For 1

	TOTAL	VOTE %		Election Day	Absentee /Mail-in Ballots	Provisional
No	294	55.79%	<div><div></div></div>	248	46	0
Yes	233	44.21%	<div><div></div></div>	148	85	0
Total Votes Cast	527	100.00%	<div><div></div></div>	396	131	0
Contest Totals	597			441	156	0

Delmar Township North

Retention Question 5 Michael H. Wojcik						
Vote For 1						
	TOTAL	VOTE %		Election Day	Absentee /Mail-in Ballots	Provisional
No	297	56.68%	<div><div></div></div>	247	50	0
Yes	227	43.32%	<div><div></div></div>	147	80	0
Total Votes Cast	524	100.00%	<div><div></div></div>	394	130	0
Contest Totals	597			441	156	0

Retention Question 6 George W. Wheeler						
Vote For 1						
	TOTAL	VOTE %		Election Day	Absentee /Mail-in Ballots	Provisional
Yes	373	70.38%	<div><div></div></div>	282	91	0
No	157	29.62%	<div><div></div></div>	118	39	0
Total Votes Cast	530	100.00%	<div><div></div></div>	400	130	0
Contest Totals	597			441	156	0

Delmar Township South

Statistics	TOTAL	Election Day	Absentee /Mail-in Ballots	Provisional
Registered Voters - Total	675			
Ballots Cast - Total	273	220	53	0
Ballots Cast - Blank	0	0	0	0
Voter Turnout - Total	40.44%			

JUDGE OF THE SUPERIOR COURT  
Vote For 1

	TOTAL	VOTE %		Election Day	Absentee /Mail-in Ballots	Provisional
REP Maria Battista	197	74.34%	<div><div></div></div>	177	20	0
DEM Brandon Neuman	62	23.40%	<div><div></div></div>	31	31	0
LBR Daniel Wassmer	6	2.26%	<div><div></div></div>	5	1	0
Write-In Totals	0	0.00%	<div><div></div></div>	0	0	0
Not Assigned	0	0.00%	<div><div></div></div>	0	0	0
Total Votes Cast	265	100.00%	<div><div></div></div>	213	52	0
Contest Totals	273			220	53	0

JUDGE OF THE COMMONWEALTH COURT  
Vote For 1

	TOTAL	VOTE %		Election Day	Absentee /Mail-in Ballots	Provisional
REP Matt Wolford	198	75.29%	<div><div></div></div>	177	21	0
DEM Stella Tsai	65	24.71%	<div><div></div></div>	34	31	0
Write-In Totals	0	0.00%	<div><div></div></div>	0	0	0
Not Assigned	0	0.00%	<div><div></div></div>	0	0	0
Total Votes Cast	263	100.00%	<div><div></div></div>	211	52	0
Contest Totals	273			220	53	0

PROTHONOTARY AND CLERK OF COURTS  
Vote For 1

	TOTAL	VOTE %		Election Day	Absentee /Mail-in Ballots	Provisional
D/R Heather A Lundgren	232	95.08%	<div><div></div></div>	188	44	0
Write-In Totals	12	4.92%	<div><div></div></div>	9	3	0
Not Assigned	12	4.92%	<div><div></div></div>	9	3	0
Total Votes Cast	244	100.00%	<div><div></div></div>	197	47	0
Contest Totals	273			220	53	0



## Delmar Township South

### SHERIFF

Vote For 1

	TOTAL	VOTE %		Election Day	Absentee /Mail-in Ballots	Provisional
D/R Frank Levindoski	259	100.00%	<div><div></div></div>	209	50	0
Write-In Totals	0	0.00%	<div><div></div></div>	0	0	0
Not Assigned	0	0.00%	<div><div></div></div>	0	0	0
Total Votes Cast	259	100.00%	<div><div></div></div>	209	50	0
Contest Totals	273			220	53	0

### COUNTY TREASURER

Vote For 1

	TOTAL	VOTE %		Election Day	Absentee /Mail-in Ballots	Provisional
D/R Kera L Hackett	250	100.00%	<div><div></div></div>	203	47	0
Write-In Totals	0	0.00%	<div><div></div></div>	0	0	0
Not Assigned	0	0.00%	<div><div></div></div>	0	0	0
Total Votes Cast	250	100.00%	<div><div></div></div>	203	47	0
Contest Totals	273			220	53	0

### SUPERVISOR Delmar Township South 6yr

Vote For 1

	TOTAL	VOTE %		Election Day	Absentee /Mail-in Ballots	Provisional
REP Garry L Clark	188	70.68%	<div><div></div></div>	162	26	0
DEM Terry Davis	78	29.32%	<div><div></div></div>	51	27	0
Write-In Totals	0	0.00%	<div><div></div></div>	0	0	0
Not Assigned	0	0.00%	<div><div></div></div>	0	0	0
Total Votes Cast	266	100.00%	<div><div></div></div>	213	53	0
Contest Totals	273			220	53	0

### AUDITOR Delmar Township South 6yr

Vote For 1

	TOTAL	VOTE %		Election Day	Absentee /Mail-in Ballots	Provisional
Write-In: Jeremy Flannery	1	16.67%	<div><div></div></div>	1	0	0
Write-In Totals	6	100.00%	<div><div></div></div>	5	1	0
Not Assigned	5	83.33%	<div><div></div></div>	4	1	0
Total Votes Cast	6	100.00%	<div><div></div></div>	5	1	0
Contest Totals	273			220	53	0

## Delmar Township South

### AUDITOR Delmar Township South 2yr

Vote For 1

	TOTAL	VOTE %		Election Day	Absentee /Mail-in Ballots	Provisional
Write-In: Jeremy Flannery	1	20.00%	<div><div></div></div>	1	0	0
Write-In Totals	5	100.00%	<div><div></div></div>	4	1	0
Not Assigned	4	80.00%	<div><div></div></div>	3	1	0
Total Votes Cast	5	100.00%	<div><div></div></div>	4	1	0
Contest Totals	273			220	53	0

### TAX COLLECTOR Delmar Township South

Vote For 1

	TOTAL	VOTE %		Election Day	Absentee /Mail-in Ballots	Provisional
REP Marie J Kane	252	100.00%	<div><div></div></div>	205	47	0
Write-In Totals	0	0.00%	<div><div></div></div>	0	0	0
Not Assigned	0	0.00%	<div><div></div></div>	0	0	0
Total Votes Cast	252	100.00%	<div><div></div></div>	205	47	0
Contest Totals	273			220	53	0

### JUDGE OF ELECTION Delmar Township South

Vote For 1

	TOTAL	VOTE %		Election Day	Absentee /Mail-in Ballots	Provisional
Write-In: Janell M Neuhauser	1	16.67%	<div><div></div></div>	1	0	0
Write-In: Jeremy Flannery	1	16.67%	<div><div></div></div>	1	0	0
Write-In Totals	6	100.00%	<div><div></div></div>	5	1	0
Not Assigned	4	66.67%	<div><div></div></div>	3	1	0
Total Votes Cast	6	100.00%	<div><div></div></div>	5	1	0
Contest Totals	273			220	53	0

### INSPECTOR OF ELECTION Delmar Township South

Vote For 1

	TOTAL	VOTE %		Election Day	Absentee /Mail-in Ballots	Provisional
Write-In Totals	6	100.00%	<div><div></div></div>	2	4	0
Not Assigned	6	100.00%	<div><div></div></div>	2	4	0
Total Votes Cast	6	100.00%	<div><div></div></div>	2	4	0
Contest Totals	273			220	53	0

## Delmar Township South

### WASD Wellsboro Area

Vote For 4

	TOTAL	VOTE %		Election Day	Absentee /Mail-in Ballots	Provisional
REP Eric Baldwin	189	28.59%	<div><div></div></div>	165	24	0
REP Maegan McConnell	186	28.14%	<div><div></div></div>	160	26	0
D/R Christopher S Gastrock	143	21.63%	<div><div></div></div>	106	37	0
D/R Valerie Baltzley	136	20.57%	<div><div></div></div>	102	34	0
Write-In Totals	7	1.06%	<div><div></div></div>	5	2	0
Not Assigned	7	1.06%	<div><div></div></div>	5	2	0
Total Votes Cast	661	100.00%	<div><div></div></div>	538	123	0
Contest Totals	1,092			880	212	0

### Retention Question 1 Christine Donohue

Vote For 1

	TOTAL	VOTE %		Election Day	Absentee /Mail-in Ballots	Provisional
No	173	68.92%	<div><div></div></div>	156	17	0
Yes	78	31.08%	<div><div></div></div>	47	31	0
Total Votes Cast	251	100.00%	<div><div></div></div>	203	48	0
Contest Totals	273			220	53	0

### Retention Question 2 Kevin M. Dougherty

Vote For 1

	TOTAL	VOTE %		Election Day	Absentee /Mail-in Ballots	Provisional
No	173	68.65%	<div><div></div></div>	156	17	0
Yes	79	31.35%	<div><div></div></div>	48	31	0
Total Votes Cast	252	100.00%	<div><div></div></div>	204	48	0
Contest Totals	273			220	53	0

### Retention Question 3 David Wecht

Vote For 1

	TOTAL	VOTE %		Election Day	Absentee /Mail-in Ballots	Provisional
No	173	69.20%	<div><div></div></div>	155	18	0
Yes	77	30.80%	<div><div></div></div>	46	31	0
Total Votes Cast	250	100.00%	<div><div></div></div>	201	49	0
Contest Totals	273			220	53	0

### Retention Question 4 Alice Beck Dubow

Vote For 1

	TOTAL	VOTE %		Election Day	Absentee /Mail-in Ballots	Provisional
No	167	68.44%	<div><div></div></div>	149	18	0
Yes	77	31.56%	<div><div></div></div>	47	30	0
Total Votes Cast	244	100.00%	<div><div></div></div>	196	48	0
Contest Totals	273			220	53	0

Delmar Township South

Retention Question 5 Michael H. Wojcik  
Vote For 1

	TOTAL	VOTE %		Election Day	Absentee /Mail-in Ballots	Provisional
No	157	65.15%	<div><div></div></div>	141	16	0
Yes	84	34.85%	<div><div></div></div>	53	31	0
Total Votes Cast	241	100.00%	<div><div></div></div>	194	47	0
Contest Totals	273			220	53	0

Retention Question 6 George W. Wheeler  
Vote For 1

	TOTAL	VOTE %		Election Day	Absentee /Mail-in Ballots	Provisional
Yes	155	63.79%	<div><div></div></div>	118	37	0
No	88	36.21%	<div><div></div></div>	76	12	0
Total Votes Cast	243	100.00%	<div><div></div></div>	194	49	0
Contest Totals	273			220	53	0

Duncan Township

Statistics	TOTAL	Election Day	Absentee /Mail-in Ballots	Provisional
Registered Voters - Total	125			
Ballots Cast - Total	86	74	11	1
Ballots Cast - Blank	0	0	0	0
Voter Turnout - Total	68.80%			

JUDGE OF THE SUPERIOR COURT  
Vote For 1

	TOTAL	VOTE %		Election Day	Absentee /Mail-in Ballots	Provisional
REP Maria Battista	60	78.95%	<div><div></div></div>	51	8	1
DEM Brandon Neuman	14	18.42%	<div><div></div></div>	11	3	0
LBR Daniel Wassmer	2	2.63%	<div><div></div></div>	2	0	0
Write-In Totals	0	0.00%	<div><div></div></div>	0	0	0
Not Assigned	0	0.00%	<div><div></div></div>	0	0	0
Total Votes Cast	76	100.00%	<div><div></div></div>	64	11	1
Contest Totals	86			74	11	1

JUDGE OF THE COMMONWEALTH COURT  
Vote For 1

	TOTAL	VOTE %		Election Day	Absentee /Mail-in Ballots	Provisional
REP Matt Wolford	62	80.52%	<div><div></div></div>	53	8	1
DEM Stella Tsai	15	19.48%	<div><div></div></div>	12	3	0
Write-In Totals	0	0.00%	<div><div></div></div>	0	0	0
Not Assigned	0	0.00%	<div><div></div></div>	0	0	0
Total Votes Cast	77	100.00%	<div><div></div></div>	65	11	1
Contest Totals	86			74	11	1

PROTHONOTARY AND CLERK OF COURTS  
Vote For 1

	TOTAL	VOTE %		Election Day	Absentee /Mail-in Ballots	Provisional
D/R Heather A Lundgren	44	63.77%	<div><div></div></div>	36	7	1
Write-In Totals	25	36.23%	<div><div></div></div>	24	1	0
Not Assigned	25	36.23%	<div><div></div></div>	24	1	0
Total Votes Cast	69	100.00%	<div><div></div></div>	60	8	1
Contest Totals	86			74	11	1

## Duncan Township

### SHERIFF

Vote For 1

	TOTAL	VOTE %		Election Day	Absentee /Mail-in Ballots	Provisional
D/R Frank Levindoski	76	97.44%	<div><div></div></div>	64	11	1
Write-In Totals	2	2.56%	<div><div></div></div>	2	0	0
Not Assigned	2	2.56%	<div><div></div></div>	2	0	0
Total Votes Cast	78	100.00%	<div><div></div></div>	66	11	1
Contest Totals	86			74	11	1

### COUNTY TREASURER

Vote For 1

	TOTAL	VOTE %		Election Day	Absentee /Mail-in Ballots	Provisional
D/R Kera L Hackett	73	98.65%	<div><div></div></div>	61	11	1
Write-In Totals	1	1.35%	<div><div></div></div>	1	0	0
Not Assigned	1	1.35%	<div><div></div></div>	1	0	0
Total Votes Cast	74	100.00%	<div><div></div></div>	62	11	1
Contest Totals	86			74	11	1

### SUPERVISOR Duncan Township 6yr

Vote For 1

	TOTAL	VOTE %		Election Day	Absentee /Mail-in Ballots	Provisional
Write-In: Timothy Catalano	40	51.28%	<div><div></div></div>	39	1	0
REP Larry D Stewart	38	48.72%	<div><div></div></div>	29	8	1
Write-In Totals	40	51.28%	<div><div></div></div>	39	1	0
Not Assigned	0	0.00%	<div><div></div></div>	0	0	0
Total Votes Cast	78	100.00%	<div><div></div></div>	68	9	1
Contest Totals	86			74	11	1

### AUDITOR Duncan Township 4yr

Vote For 1

	TOTAL	VOTE %		Election Day	Absentee /Mail-in Ballots	Provisional
Write-In: Timothy Catalano	1	16.67%	<div><div></div></div>	1	0	0
Write-In Totals	6	100.00%	<div><div></div></div>	5	1	0
Not Assigned	5	83.33%	<div><div></div></div>	4	1	0
Total Votes Cast	6	100.00%	<div><div></div></div>	5	1	0
Contest Totals	86			74	11	1

## Duncan Township

### AUDITOR Duncan Township 4yr

Vote For 1

	TOTAL	VOTE %		Election Day	Absentee /Mail-in Ballots	Provisional
Write-In Totals	5	100.00%	<div><div></div></div>	4	1	0
Not Assigned	5	100.00%	<div><div></div></div>	4	1	0
Total Votes Cast	5	100.00%	<div><div></div></div>	4	1	0
Contest Totals	86			74	11	1

### AUDITOR Duncan Township 2yr

Vote For 1

	TOTAL	VOTE %		Election Day	Absentee /Mail-in Ballots	Provisional
Write-In: Erin R. Scheetz	1	20.00%	<div><div></div></div>	1	0	0
Write-In Totals	5	100.00%	<div><div></div></div>	4	1	0
Not Assigned	4	80.00%	<div><div></div></div>	3	1	0
Total Votes Cast	5	100.00%	<div><div></div></div>	4	1	0
Contest Totals	86			74	11	1

### TAX COLLECTOR Duncan Township

Vote For 1

	TOTAL	VOTE %		Election Day	Absentee /Mail-in Ballots	Provisional
Write-In Totals	6	100.00%	<div><div></div></div>	5	1	0
Not Assigned	6	100.00%	<div><div></div></div>	5	1	0
Total Votes Cast	6	100.00%	<div><div></div></div>	5	1	0
Contest Totals	86			74	11	1

### JUDGE OF ELECTION Duncan Township

Vote For 1

	TOTAL	VOTE %		Election Day	Absentee /Mail-in Ballots	Provisional
Write-In: Mark Copp	2	25.00%	<div><div></div></div>	1	1	0
Write-In Totals	8	100.00%	<div><div></div></div>	6	2	0
Not Assigned	6	75.00%	<div><div></div></div>	5	1	0
Total Votes Cast	8	100.00%	<div><div></div></div>	6	2	0
Contest Totals	86			74	11	1

### INSPECTOR OF ELECTION Duncan Township

Vote For 1

	TOTAL	VOTE %		Election Day	Absentee /Mail-in Ballots	Provisional
REP Lori B Copp	66	97.06%	<div><div></div></div>	56	9	1
Write-In Totals	2	2.94%	<div><div></div></div>	2	0	0
Not Assigned	2	2.94%	<div><div></div></div>	2	0	0
Total Votes Cast	68	100.00%	<div><div></div></div>	58	9	1
Contest Totals	86			74	11	1

## Duncan Township

### WASD Wellsboro Area

Vote For 4

	TOTAL	VOTE %		Election Day	Absentee /Mail-in Ballots	Provisional
REP Eric Baldwin	56	29.17%	<div><div></div></div>	46	9	1
REP Maegan McConnell	53	27.60%	<div><div></div></div>	45	7	1
D/R Christopher S Gastrock	46	23.96%	<div><div></div></div>	36	10	0
D/R Valerie Baltzley	37	19.27%	<div><div></div></div>	30	7	0
Write-In Totals	0	0.00%	<div><div></div></div>	0	0	0
Not Assigned	0	0.00%	<div><div></div></div>	0	0	0
Total Votes Cast	192	100.00%	<div><div></div></div>	157	33	2
Contest Totals	344			296	44	4

### Retention Question 1 Christine Donohue

Vote For 1

	TOTAL	VOTE %		Election Day	Absentee /Mail-in Ballots	Provisional
No	46	62.16%	<div><div></div></div>	39	7	0
Yes	28	37.84%	<div><div></div></div>	24	3	1
Total Votes Cast	74	100.00%	<div><div></div></div>	63	10	1
Contest Totals	86			74	11	1

### Retention Question 2 Kevin M. Dougherty

Vote For 1

	TOTAL	VOTE %		Election Day	Absentee /Mail-in Ballots	Provisional
No	44	60.27%	<div><div></div></div>	37	7	0
Yes	29	39.73%	<div><div></div></div>	25	3	1
Total Votes Cast	73	100.00%	<div><div></div></div>	62	10	1
Contest Totals	86			74	11	1

### Retention Question 3 David Wecht

Vote For 1

	TOTAL	VOTE %		Election Day	Absentee /Mail-in Ballots	Provisional
No	43	58.90%	<div><div></div></div>	36	7	0
Yes	30	41.10%	<div><div></div></div>	26	3	1
Total Votes Cast	73	100.00%	<div><div></div></div>	62	10	1
Contest Totals	86			74	11	1

### Retention Question 4 Alice Beck Dubow

Vote For 1

	TOTAL	VOTE %		Election Day	Absentee /Mail-in Ballots	Provisional
No	40	56.34%	<div><div></div></div>	35	5	0
Yes	31	43.66%	<div><div></div></div>	25	5	1
Total Votes Cast	71	100.00%	<div><div></div></div>	60	10	1
Contest Totals	86			74	11	1



Duncan Township

Retention Question 5 Michael H. Wojcik						
Vote For 1						
	TOTAL	VOTE %		Election Day	Absentee /Mail-in Ballots	Provisional
No	41	57.75%	<div><div></div></div>	35	6	0
Yes	30	42.25%	<div><div></div></div>	25	4	1
Total Votes Cast	71	100.00%	<div><div></div></div>	60	10	1
Contest Totals	86			74	11	1

Retention Question 6 George W. Wheeler						
Vote For 1						
	TOTAL	VOTE %		Election Day	Absentee /Mail-in Ballots	Provisional
Yes	54	72.97%	<div><div></div></div>	49	4	1
No	20	27.03%	<div><div></div></div>	14	6	0
Total Votes Cast	74	100.00%	<div><div></div></div>	63	10	1
Contest Totals	86			74	11	1

Elk Township

Statistics	TOTAL	Election Day	Absentee /Mail-in Ballots	Provisional
Registered Voters - Total	27			
Ballots Cast - Total	15	14	1	0
Ballots Cast - Blank	0	0	0	0
Voter Turnout - Total	55.56%			

JUDGE OF THE SUPERIOR COURT  
Vote For 1

	TOTAL	VOTE %		Election Day	Absentee /Mail-in Ballots	Provisional
REP Maria Battista	13	92.86%	<div><div></div></div>	13	0	0
DEM Brandon Neuman	1	7.14%	<div><div></div></div>	0	1	0
LBR Daniel Wassmer	0	0.00%	<div><div></div></div>	0	0	0
Write-In Totals	0	0.00%	<div><div></div></div>	0	0	0
Not Assigned	0	0.00%	<div><div></div></div>	0	0	0
Total Votes Cast	14	100.00%	<div><div></div></div>	13	1	0
Contest Totals	15			14	1	0

JUDGE OF THE COMMONWEALTH COURT  
Vote For 1

	TOTAL	VOTE %		Election Day	Absentee /Mail-in Ballots	Provisional
REP Matt Wolford	13	92.86%	<div><div></div></div>	13	0	0
DEM Stella Tsai	1	7.14%	<div><div></div></div>	0	1	0
Write-In Totals	0	0.00%	<div><div></div></div>	0	0	0
Not Assigned	0	0.00%	<div><div></div></div>	0	0	0
Total Votes Cast	14	100.00%	<div><div></div></div>	13	1	0
Contest Totals	15			14	1	0

PROTHONOTARY AND CLERK OF COURTS  
Vote For 1

	TOTAL	VOTE %		Election Day	Absentee /Mail-in Ballots	Provisional
D/R Heather A Lundgren	15	100.00%	<div><div></div></div>	14	1	0
Write-In Totals	0	0.00%	<div><div></div></div>	0	0	0
Not Assigned	0	0.00%	<div><div></div></div>	0	0	0
Total Votes Cast	15	100.00%	<div><div></div></div>	14	1	0
Contest Totals	15			14	1	0

Elk Township

SHERIFF						
Vote For 1						
	TOTAL	VOTE %		Election Day	Absentee /Mail-in Ballots	Provisional
D/R Frank Levindoski	14	100.00%	<div><div></div></div>	13	1	0
Write-In Totals	0	0.00%	<div><div></div></div>	0	0	0
Not Assigned	0	0.00%	<div><div></div></div>	0	0	0
Total Votes Cast	14	100.00%	<div><div></div></div>	13	1	0
Contest Totals	15			14	1	0

COUNTY TREASURER						
Vote For 1						
	TOTAL	VOTE %		Election Day	Absentee /Mail-in Ballots	Provisional
D/R Kera L Hackett	14	100.00%	<div><div></div></div>	13	1	0
Write-In Totals	0	0.00%	<div><div></div></div>	0	0	0
Not Assigned	0	0.00%	<div><div></div></div>	0	0	0
Total Votes Cast	14	100.00%	<div><div></div></div>	13	1	0
Contest Totals	15			14	1	0

SUPERVISOR Elk Township 6yr						
Vote For 1						
	TOTAL	VOTE %		Election Day	Absentee /Mail-in Ballots	Provisional
Write-In: Craig Unger	6	75.00%	<div><div></div></div>	6	0	0
Write-In Totals	8	100.00%	<div><div></div></div>	8	0	0
Not Assigned	2	25.00%	<div><div></div></div>	2	0	0
Total Votes Cast	8	100.00%	<div><div></div></div>	8	0	0
Contest Totals	15			14	1	0

AUDITOR Elk Township 6yr						
Vote For 1						
	TOTAL	VOTE %		Election Day	Absentee /Mail-in Ballots	Provisional
Write-In: Kenneth Bonniger	4	66.67%	<div><div></div></div>	4	0	0
Write-In Totals	6	100.00%	<div><div></div></div>	6	0	0
Not Assigned	2	33.33%	<div><div></div></div>	2	0	0
Total Votes Cast	6	100.00%	<div><div></div></div>	6	0	0
Contest Totals	15			14	1	0

## Elk Township

### AUDITOR Elk Township 4yr

Vote For 1

	TOTAL	VOTE %		Election Day	Absentee /Mail-in Ballots	Provisional
Write-In: Kate Fisher	4	80.00%	<div><div></div></div>	4	0	0
Write-In Totals	5	100.00%	<div><div></div></div>	5	0	0
Not Assigned	1	20.00%	<div><div></div></div>	1	0	0
Total Votes Cast	5	100.00%	<div><div></div></div>	5	0	0
Contest Totals	15			14	1	0

### AUDITOR Elk Township 2yr

Vote For 1

	TOTAL	VOTE %		Election Day	Absentee /Mail-in Ballots	Provisional
Write-In: Lee Stover	1	50.00%	<div><div></div></div>	1	0	0
Write-In: Pamela Andrus	1	50.00%	<div><div></div></div>	1	0	0
Write-In Totals	2	100.00%	<div><div></div></div>	2	0	0
Not Assigned	0	0.00%	<div><div></div></div>	0	0	0
Total Votes Cast	2	100.00%	<div><div></div></div>	2	0	0
Contest Totals	15			14	1	0

### TAX COLLECTOR Elk Township

Vote For 1

	TOTAL	VOTE %		Election Day	Absentee /Mail-in Ballots	Provisional
REP Bonita L Stover	15	100.00%	<div><div></div></div>	14	1	0
Write-In Totals	0	0.00%	<div><div></div></div>	0	0	0
Not Assigned	0	0.00%	<div><div></div></div>	0	0	0
Total Votes Cast	15	100.00%	<div><div></div></div>	14	1	0
Contest Totals	15			14	1	0

### JUDGE OF ELECTION Elk Township

Vote For 1

	TOTAL	VOTE %		Election Day	Absentee /Mail-in Ballots	Provisional
Write-In: Kelly Bonniger	5	100.00%	<div><div></div></div>	5	0	0
Write-In Totals	5	100.00%	<div><div></div></div>	5	0	0
Not Assigned	0	0.00%	<div><div></div></div>	0	0	0
Total Votes Cast	5	100.00%	<div><div></div></div>	5	0	0
Contest Totals	15			14	1	0

Elk Township

INSPECTOR OF ELECTION Elk Township  
Vote For 1

	TOTAL	VOTE %		Election Day	Absentee /Mail-in Ballots	Provisional
REP Sue Bonniger	13	92.86%	<div><div></div></div>	12	1	0
Write-In Totals	1	7.14%	<div><div></div></div>	1	0	0
Not Assigned	1	7.14%	<div><div></div></div>	1	0	0
Total Votes Cast	14	100.00%	<div><div></div></div>	13	1	0
Contest Totals	15			14	1	0

GASD Region 2 4YR  
Vote For 1

	TOTAL	VOTE %		Election Day	Absentee /Mail-in Ballots	Provisional
Write-In: Kyla Yerger	1	11.11%	<div><div></div></div>	1	0	0
Write-In Totals	9	100.00%	<div><div></div></div>	9	0	0
Not Assigned	8	88.89%	<div><div></div></div>	8	0	0
Total Votes Cast	9	100.00%	<div><div></div></div>	9	0	0
Contest Totals	15			14	1	0

GASD Region 2 2YR  
Vote For 1

	TOTAL	VOTE %		Election Day	Absentee /Mail-in Ballots	Provisional
Write-In: Kyla Yerger	1	25.00%	<div><div></div></div>	1	0	0
Write-In Totals	4	100.00%	<div><div></div></div>	4	0	0
Not Assigned	3	75.00%	<div><div></div></div>	3	0	0
Total Votes Cast	4	100.00%	<div><div></div></div>	4	0	0
Contest Totals	15			14	1	0

Retention Question 1 Christine Donohue  
Vote For 1

	TOTAL	VOTE %		Election Day	Absentee /Mail-in Ballots	Provisional
No	5	55.56%	<div><div></div></div>	5	0	0
Yes	4	44.44%	<div><div></div></div>	3	1	0
Total Votes Cast	9	100.00%	<div><div></div></div>	8	1	0
Contest Totals	15			14	1	0

Retention Question 2 Kevin M. Dougherty  
Vote For 1

	TOTAL	VOTE %		Election Day	Absentee /Mail-in Ballots	Provisional
No	5	55.56%	<div><div></div></div>	5	0	0
Yes	4	44.44%	<div><div></div></div>	3	1	0
Total Votes Cast	9	100.00%	<div><div></div></div>	8	1	0
Contest Totals	15			14	1	0

Elk Township

Retention Question 3 David Wecht  
Vote For 1

	TOTAL	VOTE %		Election Day	Absentee /Mail-in Ballots	Provisional
No	5	55.56%	<div><div></div></div>	5	0	0
Yes	4	44.44%	<div><div></div></div>	3	1	0
Total Votes Cast	9	100.00%	<div><div></div></div>	8	1	0
Contest Totals	15			14	1	0

Retention Question 4 Alice Beck Dubow  
Vote For 1

	TOTAL	VOTE %		Election Day	Absentee /Mail-in Ballots	Provisional
No	5	55.56%	<div><div></div></div>	5	0	0
Yes	4	44.44%	<div><div></div></div>	3	1	0
Total Votes Cast	9	100.00%	<div><div></div></div>	8	1	0
Contest Totals	15			14	1	0

Retention Question 5 Michael H. Wojcik  
Vote For 1

	TOTAL	VOTE %		Election Day	Absentee /Mail-in Ballots	Provisional
Yes	5	50.00%	<div><div></div></div>	4	1	0
No	5	50.00%	<div><div></div></div>	5	0	0
Total Votes Cast	10	100.00%	<div><div></div></div>	9	1	0
Contest Totals	15			14	1	0

Retention Question 6 George W. Wheeler  
Vote For 1

	TOTAL	VOTE %		Election Day	Absentee /Mail-in Ballots	Provisional
No	5	55.56%	<div><div></div></div>	5	0	0
Yes	4	44.44%	<div><div></div></div>	3	1	0
Total Votes Cast	9	100.00%	<div><div></div></div>	8	1	0
Contest Totals	15			14	1	0

Elkland Borough

Statistics	TOTAL	Election Day	Absentee /Mail-in Ballots	Provisional
Registered Voters - Total	1,012			
Ballots Cast - Total	400	341	59	0
Ballots Cast - Blank	0	0	0	0
Voter Turnout - Total	39.53%			

JUDGE OF THE SUPERIOR COURT  
Vote For 1

	TOTAL	VOTE %		Election Day	Absentee /Mail-in Ballots	Provisional
REP Maria Battista	249	66.22%	<div><div></div></div>	226	23	0
DEM Brandon Neuman	115	30.59%	<div><div></div></div>	82	33	0
LBR Daniel Wassmer	12	3.19%	<div><div></div></div>	12	0	0
Write-In Totals	0	0.00%	<div><div></div></div>	0	0	0
Not Assigned	0	0.00%	<div><div></div></div>	0	0	0
Total Votes Cast	376	100.00%	<div><div></div></div>	320	56	0
Contest Totals	400			341	59	0

JUDGE OF THE COMMONWEALTH COURT  
Vote For 1

	TOTAL	VOTE %		Election Day	Absentee /Mail-in Ballots	Provisional
REP Matt Wolford	251	67.29%	<div><div></div></div>	227	24	0
DEM Stella Tsai	122	32.71%	<div><div></div></div>	90	32	0
Write-In Totals	0	0.00%	<div><div></div></div>	0	0	0
Not Assigned	0	0.00%	<div><div></div></div>	0	0	0
Total Votes Cast	373	100.00%	<div><div></div></div>	317	56	0
Contest Totals	400			341	59	0

PROTHONOTARY AND CLERK OF COURTS  
Vote For 1

	TOTAL	VOTE %		Election Day	Absentee /Mail-in Ballots	Provisional
D/R Heather A Lundgren	346	97.19%	<div><div></div></div>	296	50	0
Write-In Totals	10	2.81%	<div><div></div></div>	6	4	0
Not Assigned	10	2.81%	<div><div></div></div>	6	4	0
Total Votes Cast	356	100.00%	<div><div></div></div>	302	54	0
Contest Totals	400			341	59	0

## Elkland Borough

### SHERIFF

Vote For 1

	TOTAL	VOTE %		Election Day	Absentee /Mail-in Ballots	Provisional
D/R Frank Levindoski	358	98.62%	<div><div></div></div>	307	51	0
Write-In Totals	5	1.38%	<div><div></div></div>	3	2	0
Not Assigned	5	1.38%	<div><div></div></div>	3	2	0
Total Votes Cast	363	100.00%	<div><div></div></div>	310	53	0
Contest Totals	400			341	59	0

### COUNTY TREASURER

Vote For 1

	TOTAL	VOTE %		Election Day	Absentee /Mail-in Ballots	Provisional
D/R Kera L Hackett	364	99.73%	<div><div></div></div>	311	53	0
Write-In Totals	1	0.27%	<div><div></div></div>	0	1	0
Not Assigned	1	0.27%	<div><div></div></div>	0	1	0
Total Votes Cast	365	100.00%	<div><div></div></div>	311	54	0
Contest Totals	400			341	59	0

### MAYOR Elkland Borough

Vote For 1

	TOTAL	VOTE %		Election Day	Absentee /Mail-in Ballots	Provisional
D/R Scott Tanner	266	85.81%	<div><div></div></div>	227	39	0
Write-In Totals	44	14.19%	<div><div></div></div>	38	6	0
Not Assigned	44	14.19%	<div><div></div></div>	38	6	0
Total Votes Cast	310	100.00%	<div><div></div></div>	265	45	0
Contest Totals	400			341	59	0

### MEMBER OF COUNCIL Elkland Borough 4yr

Vote For 4

	TOTAL	VOTE %		Election Day	Absentee /Mail-in Ballots	Provisional
Write-In: William Hall	192	15.78%	<div><div></div></div>	184	8	0
D/R Mark Goodrich	168	13.80%	<div><div></div></div>	138	30	0
D/R Glenda Rae Marzo-Burton	162	13.31%	<div><div></div></div>	129	33	0
REP Steven E Carman	124	10.19%	<div><div></div></div>	102	22	0
Write-In: Joshua Kohut	124	10.19%	<div><div></div></div>	123	1	0
Write-In: Peter VanGorden	121	9.94%	<div><div></div></div>	120	1	0
D/R June Ann Woodard	120	9.86%	<div><div></div></div>	96	24	0
Write-In: Mike Allen	77	6.33%	<div><div></div></div>	76	1	0
Write-In: Terry Wells	60	4.93%	<div><div></div></div>	54	6	0
Write-In Totals	643	52.83%	<div><div></div></div>	618	25	0
Not Assigned	69	5.67%	<div><div></div></div>	61	8	0
Total Votes Cast	1,217	100.00%	<div><div></div></div>	1,083	134	0
Contest Totals	1,600			1,364	236	0



## Elkland Borough

### TAX COLLECTOR Elkland Borough

Vote For 1

	TOTAL	VOTE %		Election Day	Absentee /Mail-in Ballots	Provisional
REP Stephanie Jacobson-English	299	97.39%	<div><div></div></div>	266	33	0
Write-In Totals	8	2.61%	<div><div></div></div>	6	2	0
Not Assigned	8	2.61%	<div><div></div></div>	6	2	0
Total Votes Cast	307	100.00%	<div><div></div></div>	272	35	0
Contest Totals	400			341	59	0

### JUDGE OF ELECTION Elkland Borough

Vote For 1

	TOTAL	VOTE %		Election Day	Absentee /Mail-in Ballots	Provisional
REP Natalie Casbeer	357	99.72%	<div><div></div></div>	312	45	0
Write-In Totals	1	0.28%	<div><div></div></div>	1	0	0
Not Assigned	1	0.28%	<div><div></div></div>	1	0	0
Total Votes Cast	358	100.00%	<div><div></div></div>	313	45	0
Contest Totals	400			341	59	0

### INSPECTOR OF ELECTION Elkland Borough

Vote For 1

	TOTAL	VOTE %		Election Day	Absentee /Mail-in Ballots	Provisional
REP Karen J Neal	194	50.39%	<div><div></div></div>	169	25	0
DEM Amy Rodriguez	191	49.61%	<div><div></div></div>	161	30	0
Write-In Totals	0	0.00%	<div><div></div></div>	0	0	0
Not Assigned	0	0.00%	<div><div></div></div>	0	0	0
Total Votes Cast	385	100.00%	<div><div></div></div>	330	55	0
Contest Totals	400			341	59	0

### NTSD Region 2

Vote For 2

	TOTAL	VOTE %		Election Day	Absentee /Mail-in Ballots	Provisional
REP Allison Dhaene	247	50.93%	<div><div></div></div>	222	25	0
D/R Roderick E Butler	233	48.04%	<div><div></div></div>	193	40	0
Write-In Totals	5	1.03%	<div><div></div></div>	4	1	0
Not Assigned	5	1.03%	<div><div></div></div>	4	1	0
Total Votes Cast	485	100.00%	<div><div></div></div>	419	66	0
Contest Totals	800			682	118	0

Elkland Borough

Retention Question 1 Christine Donohue						
Vote For 1						
	TOTAL	VOTE %		Election Day	Absentee /Mail-in Ballots	Provisional
Yes	179	50.42%	<div><div></div></div>	142	37	0
No	176	49.58%	<div><div></div></div>	157	19	0
Total Votes Cast	355	100.00%	<div><div></div></div>	299	56	0
Contest Totals	400			341	59	0

Retention Question 2 Kevin M. Dougherty						
Vote For 1						
	TOTAL	VOTE %		Election Day	Absentee /Mail-in Ballots	Provisional
No	181	51.13%	<div><div></div></div>	164	17	0
Yes	173	48.87%	<div><div></div></div>	133	40	0
Total Votes Cast	354	100.00%	<div><div></div></div>	297	57	0
Contest Totals	400			341	59	0

Retention Question 3 David Wecht						
Vote For 1						
	TOTAL	VOTE %		Election Day	Absentee /Mail-in Ballots	Provisional
No	177	50.57%	<div><div></div></div>	161	16	0
Yes	173	49.43%	<div><div></div></div>	133	40	0
Total Votes Cast	350	100.00%	<div><div></div></div>	294	56	0
Contest Totals	400			341	59	0

Retention Question 4 Alice Beck Dubow						
Vote For 1						
	TOTAL	VOTE %		Election Day	Absentee /Mail-in Ballots	Provisional
Yes	177	51.45%	<div><div></div></div>	138	39	0
No	167	48.55%	<div><div></div></div>	149	18	0
Total Votes Cast	344	100.00%	<div><div></div></div>	287	57	0
Contest Totals	400			341	59	0

Retention Question 5 Michael H. Wojcik						
Vote For 1						
	TOTAL	VOTE %		Election Day	Absentee /Mail-in Ballots	Provisional
Yes	179	52.19%	<div><div></div></div>	142	37	0
No	164	47.81%	<div><div></div></div>	144	20	0
Total Votes Cast	343	100.00%	<div><div></div></div>	286	57	0
Contest Totals	400			341	59	0

Elkland Borough

Retention Question 6 George W. Wheeler						
Vote For 1						
	TOTAL	VOTE %		Election Day	Absentee /Mail-in Ballots	Provisional
Yes	214	60.45%	<div><div></div></div>	178	36	0
No	140	39.55%	<div><div></div></div>	119	21	0
Total Votes Cast	354	100.00%	<div><div></div></div>	297	57	0
Contest Totals	400			341	59	0

Farmington Township

Statistics	TOTAL	Election Day	Absentee /Mail-in Ballots	Provisional
Registered Voters - Total	479			
Ballots Cast - Total	182	163	19	0
Ballots Cast - Blank	0	0	0	0
Voter Turnout - Total	38.00%			

JUDGE OF THE SUPERIOR COURT  
Vote For 1

	TOTAL	VOTE %		Election Day	Absentee /Mail-in Ballots	Provisional
REP Maria Battista	124	70.06%	<div><div></div></div>	119	5	0
DEM Brandon Neuman	51	28.81%	<div><div></div></div>	37	14	0
LBR Daniel Wassmer	2	1.13%	<div><div></div></div>	2	0	0
Write-In Totals	0	0.00%	<div><div></div></div>	0	0	0
Not Assigned	0	0.00%	<div><div></div></div>	0	0	0
Total Votes Cast	177	100.00%	<div><div></div></div>	158	19	0
Contest Totals	182			163	19	0

JUDGE OF THE COMMONWEALTH COURT  
Vote For 1

	TOTAL	VOTE %		Election Day	Absentee /Mail-in Ballots	Provisional
REP Matt Wolford	128	72.73%	<div><div></div></div>	123	5	0
DEM Stella Tsai	48	27.27%	<div><div></div></div>	34	14	0
Write-In Totals	0	0.00%	<div><div></div></div>	0	0	0
Not Assigned	0	0.00%	<div><div></div></div>	0	0	0
Total Votes Cast	176	100.00%	<div><div></div></div>	157	19	0
Contest Totals	182			163	19	0

PROTHONOTARY AND CLERK OF COURTS  
Vote For 1

	TOTAL	VOTE %		Election Day	Absentee /Mail-in Ballots	Provisional
D/R Heather A Lundgren	147	95.45%	<div><div></div></div>	132	15	0
Write-In Totals	7	4.55%	<div><div></div></div>	7	0	0
Not Assigned	7	4.55%	<div><div></div></div>	7	0	0
Total Votes Cast	154	100.00%	<div><div></div></div>	139	15	0
Contest Totals	182			163	19	0

Farmington Township

SHERIFF						
Vote For 1						
	TOTAL	VOTE %		Election Day	Absentee /Mail-in Ballots	Provisional
D/R Frank Levindoski	160	99.38%	<div><div></div></div>	143	17	0
Write-In Totals	1	0.62%	<div><div></div></div>	1	0	0
Not Assigned	1	0.62%	<div><div></div></div>	1	0	0
Total Votes Cast	161	100.00%	<div><div></div></div>	144	17	0
Contest Totals	182			163	19	0

COUNTY TREASURER						
Vote For 1						
	TOTAL	VOTE %		Election Day	Absentee /Mail-in Ballots	Provisional
D/R Kera L Hackett	161	100.00%	<div><div></div></div>	145	16	0
Write-In Totals	0	0.00%	<div><div></div></div>	0	0	0
Not Assigned	0	0.00%	<div><div></div></div>	0	0	0
Total Votes Cast	161	100.00%	<div><div></div></div>	145	16	0
Contest Totals	182			163	19	0

SUPERVISOR Farmington Township 6yr						
Vote For 1						
	TOTAL	VOTE %		Election Day	Absentee /Mail-in Ballots	Provisional
REP Joseph H Farris	138	97.87%	<div><div></div></div>	124	14	0
Write-In Totals	3	2.13%	<div><div></div></div>	3	0	0
Not Assigned	3	2.13%	<div><div></div></div>	3	0	0
Total Votes Cast	141	100.00%	<div><div></div></div>	127	14	0
Contest Totals	182			163	19	0

SUPERVISOR Farmington Township 2yr						
Vote For 1						
	TOTAL	VOTE %		Election Day	Absentee /Mail-in Ballots	Provisional
REP John R Bledsoe Sr.	127	93.38%	<div><div></div></div>	114	13	0
Write-In Totals	9	6.62%	<div><div></div></div>	9	0	0
Not Assigned	9	6.62%	<div><div></div></div>	9	0	0
Total Votes Cast	136	100.00%	<div><div></div></div>	123	13	0
Contest Totals	182			163	19	0

## Farmington Township

### AUDITOR Farmington Township 4yr

Vote For 1

	TOTAL	VOTE %		Election Day	Absentee /Mail-in Ballots	Provisional
Write-In: Nina Wells	3	27.27%	<div><div></div></div>	3	0	0
Write-In Totals	11	100.00%	<div><div></div></div>	11	0	0
Not Assigned	8	72.73%	<div><div></div></div>	8	0	0
Total Votes Cast	11	100.00%	<div><div></div></div>	11	0	0
Contest Totals	182			163	19	0

### TAX COLLECTOR Farmington Township

Vote For 1

	TOTAL	VOTE %		Election Day	Absentee /Mail-in Ballots	Provisional
Write-In: Elizabeth Costley	18	62.07%	<div><div></div></div>	18	0	0
Write-In Totals	29	100.00%	<div><div></div></div>	29	0	0
Not Assigned	11	37.93%	<div><div></div></div>	11	0	0
Total Votes Cast	29	100.00%	<div><div></div></div>	29	0	0
Contest Totals	182			163	19	0

### JUDGE OF ELECTION Farmington Township

Vote For 1

	TOTAL	VOTE %		Election Day	Absentee /Mail-in Ballots	Provisional
REP Lucinda Stratton	150	99.34%	<div><div></div></div>	138	12	0
Write-In Totals	1	0.66%	<div><div></div></div>	1	0	0
Not Assigned	1	0.66%	<div><div></div></div>	1	0	0
Total Votes Cast	151	100.00%	<div><div></div></div>	139	12	0
Contest Totals	182			163	19	0

### INSPECTOR OF ELECTION Farmington Township

Vote For 1

	TOTAL	VOTE %		Election Day	Absentee /Mail-in Ballots	Provisional
REP Maria A VanKirk	142	94.04%	<div><div></div></div>	130	12	0
Write-In: Mary T Miller	7	4.64%	<div><div></div></div>	6	1	0
Write-In Totals	9	5.96%	<div><div></div></div>	8	1	0
Not Assigned	2	1.32%	<div><div></div></div>	2	0	0
Total Votes Cast	151	100.00%	<div><div></div></div>	138	13	0
Contest Totals	182			163	19	0

## Farmington Township

### NTSD Region 2

Vote For 2

	TOTAL	VOTE %		Election Day	Absentee /Mail-in Ballots	Provisional
REP Allison Dhaene	111	50.23%	<div><div></div></div>	101	10	0
D/R Roderick E Butler	109	49.32%	<div><div></div></div>	92	17	0
Write-In Totals	1	0.45%	<div><div></div></div>	1	0	0
Not Assigned	1	0.45%	<div><div></div></div>	1	0	0
Total Votes Cast	221	100.00%	<div><div></div></div>	194	27	0
Contest Totals	364			326	38	0

### Retention Question 1 Christine Donohue

Vote For 1

	TOTAL	VOTE %		Election Day	Absentee /Mail-in Ballots	Provisional
No	103	60.23%	<div><div></div></div>	99	4	0
Yes	68	39.77%	<div><div></div></div>	54	14	0
Total Votes Cast	171	100.00%	<div><div></div></div>	153	18	0
Contest Totals	182			163	19	0

### Retention Question 2 Kevin M. Dougherty

Vote For 1

	TOTAL	VOTE %		Election Day	Absentee /Mail-in Ballots	Provisional
No	107	62.94%	<div><div></div></div>	103	4	0
Yes	63	37.06%	<div><div></div></div>	49	14	0
Total Votes Cast	170	100.00%	<div><div></div></div>	152	18	0
Contest Totals	182			163	19	0

### Retention Question 3 David Wecht

Vote For 1

	TOTAL	VOTE %		Election Day	Absentee /Mail-in Ballots	Provisional
No	105	62.87%	<div><div></div></div>	101	4	0
Yes	62	37.13%	<div><div></div></div>	48	14	0
Total Votes Cast	167	100.00%	<div><div></div></div>	149	18	0
Contest Totals	182			163	19	0

### Retention Question 4 Alice Beck Dubow

Vote For 1

	TOTAL	VOTE %		Election Day	Absentee /Mail-in Ballots	Provisional
No	95	57.58%	<div><div></div></div>	90	5	0
Yes	70	42.42%	<div><div></div></div>	57	13	0
Total Votes Cast	165	100.00%	<div><div></div></div>	147	18	0
Contest Totals	182			163	19	0

Farmington Township

Retention Question 5 Michael H. Wojcik						
Vote For 1						
	TOTAL	VOTE %		Election Day	Absentee /Mail-in Ballots	Provisional
No	88	52.69%	<div><div></div></div>	83	5	0
Yes	79	47.31%	<div><div></div></div>	66	13	0
Total Votes Cast	167	100.00%	<div><div></div></div>	149	18	0
Contest Totals	182			163	19	0

Retention Question 6 George W. Wheeler						
Vote For 1						
	TOTAL	VOTE %		Election Day	Absentee /Mail-in Ballots	Provisional
Yes	110	64.33%	<div><div></div></div>	97	13	0
No	61	35.67%	<div><div></div></div>	55	6	0
Total Votes Cast	171	100.00%	<div><div></div></div>	152	19	0
Contest Totals	182			163	19	0



Gaines Township

Statistics

	TOTAL	Election Day	Absentee /Mail-in Ballots	Provision al
Registered Voters - Total	391			
Ballots Cast - Total	171	136	35	0
Ballots Cast - Blank	1	0	1	0
Voter Turnout - Total	43.73%			

JUDGE OF THE SUPERIOR COURT

Vote For 1

	TOTAL	VOTE %		Election Day	Absentee /Mail-in Ballots	Provision al
REP Maria Battista	120	73.17%	<div><div></div></div>	108	12	0
DEM Brandon Neuman	42	25.61%	<div><div></div></div>	23	19	0
LBR Daniel Wassmer	2	1.22%	<div><div></div></div>	1	1	0
Write-In Totals	0	0.00%	<div><div></div></div>	0	0	0
Not Assigned	0	0.00%	<div><div></div></div>	0	0	0
Total Votes Cast	164	100.00%	<div><div></div></div>	132	32	0
Contest Totals	171			136	35	0

JUDGE OF THE COMMONWEALTH COURT

Vote For 1

	TOTAL	VOTE %		Election Day	Absentee /Mail-in Ballots	Provision al
REP Matt Wolford	121	73.78%	<div><div></div></div>	107	14	0
DEM Stella Tsai	43	26.22%	<div><div></div></div>	24	19	0
Write-In Totals	0	0.00%	<div><div></div></div>	0	0	0
Not Assigned	0	0.00%	<div><div></div></div>	0	0	0
Total Votes Cast	164	100.00%	<div><div></div></div>	131	33	0
Contest Totals	171			136	35	0

PROTHONOTARY AND CLERK OF COURTS

Vote For 1

	TOTAL	VOTE %		Election Day	Absentee /Mail-in Ballots	Provision al
D/R Heather A Lundgren	141	94.00%	<div><div></div></div>	112	29	0
Write-In Totals	9	6.00%	<div><div></div></div>	7	2	0
Not Assigned	9	6.00%	<div><div></div></div>	7	2	0
Total Votes Cast	150	100.00%	<div><div></div></div>	119	31	0
Contest Totals	171			136	35	0

Gaines Township

SHERIFF						
Vote For 1						
	TOTAL	VOTE %		Election Day	Absentee /Mail-in Ballots	Provisional
D/R Frank Levindoski	158	99.37%	<div><div></div></div>	126	32	0
Write-In Totals	1	0.63%	<div><div></div></div>	1	0	0
Not Assigned	1	0.63%	<div><div></div></div>	1	0	0
Total Votes Cast	159	100.00%	<div><div></div></div>	127	32	0
Contest Totals	171			136	35	0

COUNTY TREASURER						
Vote For 1						
	TOTAL	VOTE %		Election Day	Absentee /Mail-in Ballots	Provisional
D/R Kera L Hackett	148	99.33%	<div><div></div></div>	119	29	0
Write-In Totals	1	0.67%	<div><div></div></div>	1	0	0
Not Assigned	1	0.67%	<div><div></div></div>	1	0	0
Total Votes Cast	149	100.00%	<div><div></div></div>	120	29	0
Contest Totals	171			136	35	0

SUPERVISOR Gaines Township 6yr						
Vote For 1						
	TOTAL	VOTE %		Election Day	Absentee /Mail-in Ballots	Provisional
Write-In: Kevin Sykora	6	25.00%	<div><div></div></div>	5	1	0
Write-In: Jeremy McLamb	5	20.83%	<div><div></div></div>	5	0	0
Write-In Totals	24	100.00%	<div><div></div></div>	17	7	0
Not Assigned	13	54.17%	<div><div></div></div>	7	6	0
Total Votes Cast	24	100.00%	<div><div></div></div>	17	7	0
Contest Totals	171			136	35	0

AUDITOR Gaines Township 4yr						
Vote For 1						
	TOTAL	VOTE %		Election Day	Absentee /Mail-in Ballots	Provisional
REP Marsylvia J Weaver	138	98.57%	<div><div></div></div>	114	24	0
Write-In Totals	2	1.43%	<div><div></div></div>	0	2	0
Not Assigned	2	1.43%	<div><div></div></div>	0	2	0
Total Votes Cast	140	100.00%	<div><div></div></div>	114	26	0
Contest Totals	171			136	35	0

## Gaines Township

### TAX COLLECTOR Gaines Township

Vote For 1

	TOTAL	VOTE %		Election Day	Absentee /Mail-in Ballots	Provisional
REP Christine Mountz	158	100.00%	<div><div></div></div>	128	30	0
Write-In Totals	0	0.00%	<div><div></div></div>	0	0	0
Not Assigned	0	0.00%	<div><div></div></div>	0	0	0
Total Votes Cast	158	100.00%	<div><div></div></div>	128	30	0
Contest Totals	171			136	35	0

### JUDGE OF ELECTION Gaines Township

Vote For 1

	TOTAL	VOTE %		Election Day	Absentee /Mail-in Ballots	Provisional
DEM Deborah Jo Kearse	126	98.44%	<div><div></div></div>	97	29	0
Write-In Totals	2	1.56%	<div><div></div></div>	2	0	0
Not Assigned	2	1.56%	<div><div></div></div>	2	0	0
Total Votes Cast	128	100.00%	<div><div></div></div>	99	29	0
Contest Totals	171			136	35	0

### INSPECTOR OF ELECTION Gaines Township

Vote For 1

	TOTAL	VOTE %		Election Day	Absentee /Mail-in Ballots	Provisional
REP Kathleen M Orr	110	68.75%	<div><div></div></div>	98	12	0
DEM Debra Mann	50	31.25%	<div><div></div></div>	29	21	0
Write-In Totals	0	0.00%	<div><div></div></div>	0	0	0
Not Assigned	0	0.00%	<div><div></div></div>	0	0	0
Total Votes Cast	160	100.00%	<div><div></div></div>	127	33	0
Contest Totals	171			136	35	0

### GASD Region 2 4YR

Vote For 1

	TOTAL	VOTE %		Election Day	Absentee /Mail-in Ballots	Provisional
Write-In: Kyla Yerger	25	56.82%	<div><div></div></div>	25	0	0
Write-In Totals	44	100.00%	<div><div></div></div>	35	9	0
Not Assigned	19	43.18%	<div><div></div></div>	10	9	0
Total Votes Cast	44	100.00%	<div><div></div></div>	35	9	0
Contest Totals	171			136	35	0

## Gaines Township

### GASD Region 2 2YR

Vote For 1

	TOTAL	VOTE %		Election Day	Absentee /Mail-in Ballots	Provisional
Write-In: Kyla Yerger	14	33.33%	<div><div></div></div>	13	1	0
Write-In Totals	42	100.00%	<div><div></div></div>	32	10	0
Not Assigned	28	66.67%	<div><div></div></div>	19	9	0
Total Votes Cast	42	100.00%	<div><div></div></div>	32	10	0
Contest Totals	171			136	35	0

### Retention Question 1 Christine Donohue

Vote For 1

	TOTAL	VOTE %		Election Day	Absentee /Mail-in Ballots	Provisional
No	109	68.12%	<div><div></div></div>	96	13	0
Yes	51	31.88%	<div><div></div></div>	32	19	0
Total Votes Cast	160	100.00%	<div><div></div></div>	128	32	0
Contest Totals	171			136	35	0

### Retention Question 2 Kevin M. Dougherty

Vote For 1

	TOTAL	VOTE %		Election Day	Absentee /Mail-in Ballots	Provisional
No	106	66.25%	<div><div></div></div>	93	13	0
Yes	54	33.75%	<div><div></div></div>	35	19	0
Total Votes Cast	160	100.00%	<div><div></div></div>	128	32	0
Contest Totals	171			136	35	0

### Retention Question 3 David Wecht

Vote For 1

	TOTAL	VOTE %		Election Day	Absentee /Mail-in Ballots	Provisional
No	109	68.99%	<div><div></div></div>	96	13	0
Yes	49	31.01%	<div><div></div></div>	30	19	0
Total Votes Cast	158	100.00%	<div><div></div></div>	126	32	0
Contest Totals	171			136	35	0

### Retention Question 4 Alice Beck Dubow

Vote For 1

	TOTAL	VOTE %		Election Day	Absentee /Mail-in Ballots	Provisional
No	96	61.15%	<div><div></div></div>	87	9	0
Yes	61	38.85%	<div><div></div></div>	38	23	0
Total Votes Cast	157	100.00%	<div><div></div></div>	125	32	0
Contest Totals	171			136	35	0

Gaines Township

Retention Question 5 Michael H. Wojcik						
Vote For 1						
	TOTAL	VOTE %		Election Day	Absentee /Mail-in Ballots	Provisional
No	98	62.42%	<div><div></div></div>	89	9	0
Yes	59	37.58%	<div><div></div></div>	37	22	0
Total Votes Cast	157	100.00%	<div><div></div></div>	126	31	0
Contest Totals	171			136	35	0

Retention Question 6 George W. Wheeler						
Vote For 1						
	TOTAL	VOTE %		Election Day	Absentee /Mail-in Ballots	Provisional
Yes	83	52.20%	<div><div></div></div>	60	23	0
No	76	47.80%	<div><div></div></div>	68	8	0
Total Votes Cast	159	100.00%	<div><div></div></div>	128	31	0
Contest Totals	171			136	35	0

Hamilton Township

Statistics	TOTAL	Election Day	Absentee /Mail-in Ballots	Provisional
Registered Voters - Total	303			
Ballots Cast - Total	118	104	14	0
Ballots Cast - Blank	0	0	0	0
Voter Turnout - Total	38.94%			

JUDGE OF THE SUPERIOR COURT  
Vote For 1

	TOTAL	VOTE %		Election Day	Absentee /Mail-in Ballots	Provisional
REP Maria Battista	84	77.06%	<div><div></div></div>	78	6	0
DEM Brandon Neuman	25	22.94%	<div><div></div></div>	17	8	0
LBR Daniel Wassmer	0	0.00%	<div><div></div></div>	0	0	0
Write-In Totals	0	0.00%	<div><div></div></div>	0	0	0
Not Assigned	0	0.00%	<div><div></div></div>	0	0	0
Total Votes Cast	109	100.00%	<div><div></div></div>	95	14	0
Contest Totals	118			104	14	0

JUDGE OF THE COMMONWEALTH COURT  
Vote For 1

	TOTAL	VOTE %		Election Day	Absentee /Mail-in Ballots	Provisional
REP Matt Wolford	86	77.48%	<div><div></div></div>	80	6	0
DEM Stella Tsai	25	22.52%	<div><div></div></div>	18	7	0
Write-In Totals	0	0.00%	<div><div></div></div>	0	0	0
Not Assigned	0	0.00%	<div><div></div></div>	0	0	0
Total Votes Cast	111	100.00%	<div><div></div></div>	98	13	0
Contest Totals	118			104	14	0

PROTHONOTARY AND CLERK OF COURTS  
Vote For 1

	TOTAL	VOTE %		Election Day	Absentee /Mail-in Ballots	Provisional
D/R Heather A Lundgren	91	95.79%	<div><div></div></div>	82	9	0
Write-In Totals	4	4.21%	<div><div></div></div>	3	1	0
Not Assigned	4	4.21%	<div><div></div></div>	3	1	0
Total Votes Cast	95	100.00%	<div><div></div></div>	85	10	0
Contest Totals	118			104	14	0

Hamilton Township

SHERIFF  
Vote For 1

	TOTAL	VOTE %		Election Day	Absentee /Mail-in Ballots	Provisional
D/R Frank Levindoski	112	99.12%	<div></div>	101	11	0
Write-In Totals	1	0.88%	<div></div>	1	0	0
Not Assigned	1	0.88%	<div></div>	1	0	0
Total Votes Cast	113	100.00%	<div></div>	102	11	0
Contest Totals	118			104	14	0

COUNTY TREASURER  
Vote For 1

	TOTAL	VOTE %		Election Day	Absentee /Mail-in Ballots	Provisional
D/R Kera L Hackett	104	99.05%	<div></div>	92	12	0
Write-In Totals	1	0.95%	<div></div>	1	0	0
Not Assigned	1	0.95%	<div></div>	1	0	0
Total Votes Cast	105	100.00%	<div></div>	93	12	0
Contest Totals	118			104	14	0

MAGISTERIAL DISTRICT JUDGE 04-3-03  
Vote For 1

	TOTAL	VOTE %		Election Day	Absentee /Mail-in Ballots	Provisional
D/R Tiffany L Cummings	99	99.00%	<div></div>	88	11	0
Write-In Totals	1	1.00%	<div></div>	1	0	0
Not Assigned	1	1.00%	<div></div>	1	0	0
Total Votes Cast	100	100.00%	<div></div>	89	11	0
Contest Totals	118			104	14	0

SUPERVISOR Hamilton Township 6yr  
Vote For 1

	TOTAL	VOTE %		Election Day	Absentee /Mail-in Ballots	Provisional
REP Carl N Olson Jr.	103	98.10%	<div></div>	96	7	0
Write-In Totals	2	1.90%	<div></div>	1	1	0
Not Assigned	2	1.90%	<div></div>	1	1	0
Total Votes Cast	105	100.00%	<div></div>	97	8	0
Contest Totals	118			104	14	0

Hamilton Township

AUDITOR Hamilton Township 6yr  
Vote For 1

	TOTAL	VOTE %		Election Day	Absentee /Mail-in Ballots	Provisional
REP Tara L Losinger	105	100.00%	<div><div></div></div>	96	9	0
Write-In Totals	0	0.00%	<div><div></div></div>	0	0	0
Not Assigned	0	0.00%	<div><div></div></div>	0	0	0
Total Votes Cast	105	100.00%	<div><div></div></div>	96	9	0
Contest Totals	118			104	14	0

AUDITOR Hamilton Township 4yr  
Vote For 1

	TOTAL	VOTE %		Election Day	Absentee /Mail-in Ballots	Provisional
REP Gina M Dake	106	100.00%	<div><div></div></div>	97	9	0
Write-In Totals	0	0.00%	<div><div></div></div>	0	0	0
Not Assigned	0	0.00%	<div><div></div></div>	0	0	0
Total Votes Cast	106	100.00%	<div><div></div></div>	97	9	0
Contest Totals	118			104	14	0

AUDITOR Hamilton Township 2yr  
Vote For 1

	TOTAL	VOTE %		Election Day	Absentee /Mail-in Ballots	Provisional
REP Lynn Hoyt	103	100.00%	<div><div></div></div>	95	8	0
Write-In Totals	0	0.00%	<div><div></div></div>	0	0	0
Not Assigned	0	0.00%	<div><div></div></div>	0	0	0
Total Votes Cast	103	100.00%	<div><div></div></div>	95	8	0
Contest Totals	118			104	14	0

TAX COLLECTOR Hamilton Township  
Vote For 1

	TOTAL	VOTE %		Election Day	Absentee /Mail-in Ballots	Provisional
Write-In: Jewel Mack	1	33.33%	<div><div></div></div>	1	0	0
Write-In Totals	3	100.00%	<div><div></div></div>	3	0	0
Not Assigned	2	66.67%	<div><div></div></div>	2	0	0
Total Votes Cast	3	100.00%	<div><div></div></div>	3	0	0
Contest Totals	118			104	14	0



Hamilton Township

JUDGE OF ELECTION Hamilton Township  
Vote For 1

	TOTAL	VOTE %		Election Day	Absentee /Mail-in Ballots	Provisional
REP Susan R Berguson	108	100.00%	<div><div></div></div>	98	10	0
Write-In Totals	0	0.00%	<div><div></div></div>	0	0	0
Not Assigned	0	0.00%	<div><div></div></div>	0	0	0
Total Votes Cast	108	100.00%	<div><div></div></div>	98	10	0
Contest Totals	118			104	14	0

INSPECTOR OF ELECTION Hamilton Township  
Vote For 1

	TOTAL	VOTE %		Election Day	Absentee /Mail-in Ballots	Provisional
REP Patricia J Makley	101	92.66%	<div><div></div></div>	91	10	0
Write-In: Kimberly Barnes	5	4.59%	<div><div></div></div>	5	0	0
Write-In Totals	8	7.34%	<div><div></div></div>	8	0	0
Not Assigned	3	2.75%	<div><div></div></div>	3	0	0
Total Votes Cast	109	100.00%	<div><div></div></div>	99	10	0
Contest Totals	118			104	14	0

STSD Region 1  
Vote For 1

	TOTAL	VOTE %		Election Day	Absentee /Mail-in Ballots	Provisional
D/R Camryn G Moyer	51	49.51%	<div><div></div></div>	42	9	0
Write-In: Patrick Lindquist	46	44.66%	<div><div></div></div>	46	0	0
Write-In Totals	52	50.49%	<div><div></div></div>	52	0	0
Not Assigned	6	5.83%	<div><div></div></div>	6	0	0
Total Votes Cast	103	100.00%	<div><div></div></div>	94	9	0
Contest Totals	118			104	14	0

Retention Question 1 Christine Donohue  
Vote For 1

	TOTAL	VOTE %		Election Day	Absentee /Mail-in Ballots	Provisional
No	71	66.98%	<div><div></div></div>	68	3	0
Yes	35	33.02%	<div><div></div></div>	24	11	0
Total Votes Cast	106	100.00%	<div><div></div></div>	92	14	0
Contest Totals	118			104	14	0

Hamilton Township

Retention Question 2 Kevin M. Dougherty  
Vote For 1

	TOTAL	VOTE %		Election Day	Absentee /Mail-in Ballots	Provisional
No	66	64.71%	<div><div></div></div>	63	3	0
Yes	36	35.29%	<div><div></div></div>	25	11	0
Total Votes Cast	102	100.00%	<div><div></div></div>	88	14	0
Contest Totals	118			104	14	0

Retention Question 3 David Wecht  
Vote For 1

	TOTAL	VOTE %		Election Day	Absentee /Mail-in Ballots	Provisional
No	69	66.99%	<div><div></div></div>	66	3	0
Yes	34	33.01%	<div><div></div></div>	23	11	0
Total Votes Cast	103	100.00%	<div><div></div></div>	89	14	0
Contest Totals	118			104	14	0

Retention Question 4 Alice Beck Dubow  
Vote For 1

	TOTAL	VOTE %		Election Day	Absentee /Mail-in Ballots	Provisional
No	65	63.73%	<div><div></div></div>	62	3	0
Yes	37	36.27%	<div><div></div></div>	26	11	0
Total Votes Cast	102	100.00%	<div><div></div></div>	88	14	0
Contest Totals	118			104	14	0

Retention Question 5 Michael H. Wojcik  
Vote For 1

	TOTAL	VOTE %		Election Day	Absentee /Mail-in Ballots	Provisional
No	65	63.11%	<div><div></div></div>	61	4	0
Yes	38	36.89%	<div><div></div></div>	28	10	0
Total Votes Cast	103	100.00%	<div><div></div></div>	89	14	0
Contest Totals	118			104	14	0

Retention Question 6 George W. Wheeler  
Vote For 1

	TOTAL	VOTE %		Election Day	Absentee /Mail-in Ballots	Provisional
Yes	65	61.32%	<div><div></div></div>	54	11	0
No	41	38.68%	<div><div></div></div>	38	3	0
Total Votes Cast	106	100.00%	<div><div></div></div>	92	14	0
Contest Totals	118			104	14	0

Jackson Township

Statistics	TOTAL	Election Day	Absentee /Mail-in Ballots	Provisional
Registered Voters - Total	1,297			
Ballots Cast - Total	464	382	81	1
Ballots Cast - Blank	0	0	0	0
Voter Turnout - Total	35.77%			

JUDGE OF THE SUPERIOR COURT  
Vote For 1

	TOTAL	VOTE %		Election Day	Absentee /Mail-in Ballots	Provisional
REP Maria Battista	328	71.46%	<div><div></div></div>	296	31	1
DEM Brandon Neuman	121	26.36%	<div><div></div></div>	75	46	0
LBR Daniel Wassmer	10	2.18%	<div><div></div></div>	8	2	0
Write-In Totals	0	0.00%	<div><div></div></div>	0	0	0
Not Assigned	0	0.00%	<div><div></div></div>	0	0	0
Total Votes Cast	459	100.00%	<div><div></div></div>	379	79	1
Contest Totals	464			382	81	1

JUDGE OF THE COMMONWEALTH COURT  
Vote For 1

	TOTAL	VOTE %		Election Day	Absentee /Mail-in Ballots	Provisional
REP Matt Wolford	336	73.04%	<div><div></div></div>	300	35	1
DEM Stella Tsai	124	26.96%	<div><div></div></div>	78	46	0
Write-In Totals	0	0.00%	<div><div></div></div>	0	0	0
Not Assigned	0	0.00%	<div><div></div></div>	0	0	0
Total Votes Cast	460	100.00%	<div><div></div></div>	378	81	1
Contest Totals	464			382	81	1

PROTHONOTARY AND CLERK OF COURTS  
Vote For 1

	TOTAL	VOTE %		Election Day	Absentee /Mail-in Ballots	Provisional
D/R Heather A Lundgren	375	93.28%	<div><div></div></div>	307	67	1
Write-In Totals	27	6.72%	<div><div></div></div>	26	1	0
Not Assigned	27	6.72%	<div><div></div></div>	26	1	0
Total Votes Cast	402	100.00%	<div><div></div></div>	333	68	1
Contest Totals	464			382	81	1

## Jackson Township

### SHERIFF

Vote For 1

	TOTAL	VOTE %		Election Day	Absentee /Mail-in Ballots	Provisional
D/R Frank Levindoski	417	99.52%	<div><div></div></div>	345	71	1
Write-In Totals	2	0.48%	<div><div></div></div>	2	0	0
Not Assigned	2	0.48%	<div><div></div></div>	2	0	0
Total Votes Cast	419	100.00%	<div><div></div></div>	347	71	1
Contest Totals	464			382	81	1

### COUNTY TREASURER

Vote For 1

	TOTAL	VOTE %		Election Day	Absentee /Mail-in Ballots	Provisional
D/R Kera L Hackett	407	99.75%	<div><div></div></div>	339	67	1
Write-In Totals	1	0.25%	<div><div></div></div>	1	0	0
Not Assigned	1	0.25%	<div><div></div></div>	1	0	0
Total Votes Cast	408	100.00%	<div><div></div></div>	340	67	1
Contest Totals	464			382	81	1

### SUPERVISOR Jackson Township 6yr

Vote For 1

	TOTAL	VOTE %		Election Day	Absentee /Mail-in Ballots	Provisional
REP Macory D Button	397	97.54%	<div><div></div></div>	342	54	1
Write-In Totals	10	2.46%	<div><div></div></div>	9	1	0
Not Assigned	10	2.46%	<div><div></div></div>	9	1	0
Total Votes Cast	407	100.00%	<div><div></div></div>	351	55	1
Contest Totals	464			382	81	1

### AUDITOR Jackson Township 6yr

Vote For 1

	TOTAL	VOTE %		Election Day	Absentee /Mail-in Ballots	Provisional
REP Delores A Prince	399	99.75%	<div><div></div></div>	340	58	1
Write-In Totals	1	0.25%	<div><div></div></div>	1	0	0
Not Assigned	1	0.25%	<div><div></div></div>	1	0	0
Total Votes Cast	400	100.00%	<div><div></div></div>	341	58	1
Contest Totals	464			382	81	1

Jackson Township

AUDITOR Jackson Township 4yr  
Vote For 1

	TOTAL	VOTE %		Election Day	Absentee /Mail-in Ballots	Provisional
REP Carol A. Zemanek	394	99.49%	<div></div>	340	53	1
Write-In Totals	2	0.51%	<div></div>	2	0	0
Not Assigned	2	0.51%	<div></div>	2	0	0
Total Votes Cast	396	100.00%	<div></div>	342	53	1
Contest Totals	464			382	81	1

AUDITOR Jackson Township 2yr  
Vote For 1

	TOTAL	VOTE %		Election Day	Absentee /Mail-in Ballots	Provisional
REP Melissa Lea Virasith	397	99.75%	<div></div>	340	56	1
Write-In Totals	1	0.25%	<div></div>	1	0	0
Not Assigned	1	0.25%	<div></div>	1	0	0
Total Votes Cast	398	100.00%	<div></div>	341	56	1
Contest Totals	464			382	81	1

TAX COLLECTOR Jackson Township  
Vote For 1

	TOTAL	VOTE %		Election Day	Absentee /Mail-in Ballots	Provisional
D/R Kathryn A Bellows	426	99.53%	<div></div>	350	75	1
Write-In Totals	2	0.47%	<div></div>	2	0	0
Not Assigned	2	0.47%	<div></div>	2	0	0
Total Votes Cast	428	100.00%	<div></div>	352	75	1
Contest Totals	464			382	81	1

JUDGE OF ELECTION Jackson Township  
Vote For 1

	TOTAL	VOTE %		Election Day	Absentee /Mail-in Ballots	Provisional
REP Margaret K Hughes	405	99.75%	<div></div>	348	56	1
Write-In Totals	1	0.25%	<div></div>	1	0	0
Not Assigned	1	0.25%	<div></div>	1	0	0
Total Votes Cast	406	100.00%	<div></div>	349	56	1
Contest Totals	464			382	81	1

## Jackson Township

### INSPECTOR OF ELECTION Jackson Township

Vote For 1

	TOTAL	VOTE %		Election Day	Absentee /Mail-in Ballots	Provisional
REP Phyllis Curren	382	92.27%	<div><div></div></div>	315	66	1
Write-In: Dolores D Parchesky	31	7.49%	<div><div></div></div>	31	0	0
Write-In Totals	32	7.73%	<div><div></div></div>	32	0	0
Not Assigned	1	0.24%	<div><div></div></div>	1	0	0
Total Votes Cast	414	100.00%	<div><div></div></div>	347	66	1
Contest Totals	464			382	81	1

### NTSD Region 1

Vote For 2

	TOTAL	VOTE %		Election Day	Absentee /Mail-in Ballots	Provisional
D/R Julie H Preston	342	52.13%	<div><div></div></div>	278	63	1
D/R Gregory M Cummings	311	47.41%	<div><div></div></div>	260	50	1
Write-In Totals	3	0.46%	<div><div></div></div>	3	0	0
Not Assigned	3	0.46%	<div><div></div></div>	3	0	0
Total Votes Cast	656	100.00%	<div><div></div></div>	541	113	2
Contest Totals	928			764	162	2

### Retention Question 1 Christine Donohue

Vote For 1

	TOTAL	VOTE %		Election Day	Absentee /Mail-in Ballots	Provisional
No	279	61.73%	<div><div></div></div>	252	26	1
Yes	173	38.27%	<div><div></div></div>	120	53	0
Total Votes Cast	452	100.00%	<div><div></div></div>	372	79	1
Contest Totals	464			382	81	1

### Retention Question 2 Kevin M. Dougherty

Vote For 1

	TOTAL	VOTE %		Election Day	Absentee /Mail-in Ballots	Provisional
No	285	62.91%	<div><div></div></div>	256	28	1
Yes	168	37.09%	<div><div></div></div>	117	51	0
Total Votes Cast	453	100.00%	<div><div></div></div>	373	79	1
Contest Totals	464			382	81	1

### Retention Question 3 David Wecht

Vote For 1

	TOTAL	VOTE %		Election Day	Absentee /Mail-in Ballots	Provisional
No	284	62.83%	<div><div></div></div>	258	25	1
Yes	168	37.17%	<div><div></div></div>	114	54	0
Total Votes Cast	452	100.00%	<div><div></div></div>	372	79	1
Contest Totals	464			382	81	1

Jackson Township

Retention Question 4 Alice Beck Dubow  
Vote For 1

	TOTAL	VOTE %		Election Day	Absentee /Mail-in Ballots	Provisional
No	259	58.60%	<div><div></div></div>	234	25	0
Yes	183	41.40%	<div><div></div></div>	131	51	1
Total Votes Cast	442	100.00%	<div><div></div></div>	365	76	1
Contest Totals	464			382	81	1

Retention Question 5 Michael H. Wojcik  
Vote For 1

	TOTAL	VOTE %		Election Day	Absentee /Mail-in Ballots	Provisional
No	260	58.56%	<div><div></div></div>	239	21	0
Yes	184	41.44%	<div><div></div></div>	126	57	1
Total Votes Cast	444	100.00%	<div><div></div></div>	365	78	1
Contest Totals	464			382	81	1

Retention Question 6 George W. Wheeler  
Vote For 1

	TOTAL	VOTE %		Election Day	Absentee /Mail-in Ballots	Provisional
Yes	283	64.17%	<div><div></div></div>	233	49	1
No	158	35.83%	<div><div></div></div>	131	27	0
Total Votes Cast	441	100.00%	<div><div></div></div>	364	76	1
Contest Totals	464			382	81	1

Knoxville Borough

Statistics	TOTAL	Election Day	Absentee /Mail-in Ballots	Provisional
Registered Voters - Total	412			
Ballots Cast - Total	132	120	11	1
Ballots Cast - Blank	0	0	0	0
Voter Turnout - Total	32.04%			

JUDGE OF THE SUPERIOR COURT  
Vote For 1

	TOTAL	VOTE %		Election Day	Absentee /Mail-in Ballots	Provisional
REP Maria Battista	78	60.00%	<div><div></div></div>	76	2	0
DEM Brandon Neuman	43	33.08%	<div><div></div></div>	34	8	1
LBR Daniel Wassmer	9	6.92%	<div><div></div></div>	8	1	0
Write-In Totals	0	0.00%	<div><div></div></div>	0	0	0
Not Assigned	0	0.00%	<div><div></div></div>	0	0	0
Total Votes Cast	130	100.00%	<div><div></div></div>	118	11	1
Contest Totals	132			120	11	1

JUDGE OF THE COMMONWEALTH COURT  
Vote For 1

	TOTAL	VOTE %		Election Day	Absentee /Mail-in Ballots	Provisional
REP Matt Wolford	81	62.31%	<div><div></div></div>	78	3	0
DEM Stella Tsai	49	37.69%	<div><div></div></div>	40	8	1
Write-In Totals	0	0.00%	<div><div></div></div>	0	0	0
Not Assigned	0	0.00%	<div><div></div></div>	0	0	0
Total Votes Cast	130	100.00%	<div><div></div></div>	118	11	1
Contest Totals	132			120	11	1

PROTHONOTARY AND CLERK OF COURTS  
Vote For 1

	TOTAL	VOTE %		Election Day	Absentee /Mail-in Ballots	Provisional
D/R Heather A Lundgren	114	95.00%	<div><div></div></div>	105	8	1
Write-In Totals	6	5.00%	<div><div></div></div>	6	0	0
Not Assigned	6	5.00%	<div><div></div></div>	6	0	0
Total Votes Cast	120	100.00%	<div><div></div></div>	111	8	1
Contest Totals	132			120	11	1



## Knoxville Borough

### SHERIFF

Vote For 1

	TOTAL	VOTE %		Election Day	Absentee /Mail-in Ballots	Provisional
D/R Frank Levindoski	123	99.19%	<div><div></div></div>	112	10	1
Write-In Totals	1	0.81%	<div><div></div></div>	1	0	0
Not Assigned	1	0.81%	<div><div></div></div>	1	0	0
Total Votes Cast	124	100.00%	<div><div></div></div>	113	10	1
Contest Totals	132			120	11	1

### COUNTY TREASURER

Vote For 1

	TOTAL	VOTE %		Election Day	Absentee /Mail-in Ballots	Provisional
D/R Kera L Hackett	117	99.15%	<div><div></div></div>	110	6	1
Write-In Totals	1	0.85%	<div><div></div></div>	1	0	0
Not Assigned	1	0.85%	<div><div></div></div>	1	0	0
Total Votes Cast	118	100.00%	<div><div></div></div>	111	6	1
Contest Totals	132			120	11	1

### MAYOR Knoxville Borough

Vote For 1

	TOTAL	VOTE %		Election Day	Absentee /Mail-in Ballots	Provisional
DEM Gordon D Price	109	96.46%	<div><div></div></div>	98	10	1
Write-In Totals	4	3.54%	<div><div></div></div>	4	0	0
Not Assigned	4	3.54%	<div><div></div></div>	4	0	0
Total Votes Cast	113	100.00%	<div><div></div></div>	102	10	1
Contest Totals	132			120	11	1

### MEMBER OF COUNCIL Knoxville Borough 4yr

Vote For 3

	TOTAL	VOTE %		Election Day	Absentee /Mail-in Ballots	Provisional
REP Max R Clark	81	29.14%	<div><div></div></div>	76	5	0
DEM Gwen Button	74	26.62%	<div><div></div></div>	66	7	1
DEM Carl E Cox	69	24.82%	<div><div></div></div>	60	8	1
REP Vicki L Willis	53	19.06%	<div><div></div></div>	49	3	1
Write-In Totals	1	0.36%	<div><div></div></div>	1	0	0
Not Assigned	1	0.36%	<div><div></div></div>	1	0	0
Total Votes Cast	278	100.00%	<div><div></div></div>	252	23	3
Contest Totals	396			360	33	3

Knoxville Borough

TAX COLLECTOR Knoxville Borough  
Vote For 1

	TOTAL	VOTE %		Election Day	Absentee /Mail-in Ballots	Provisional
Write-In Totals	1	100.00%	<div><div></div></div>	1	0	0
Not Assigned	1	100.00%	<div><div></div></div>	1	0	0
Total Votes Cast	1	100.00%	<div><div></div></div>	1	0	0
Contest Totals	132			120	11	1

JUDGE OF ELECTION Knoxville Borough  
Vote For 1

	TOTAL	VOTE %		Election Day	Absentee /Mail-in Ballots	Provisional
REP Colleen Mortimer	125	100.00%	<div><div></div></div>	114	10	1
Write-In Totals	0	0.00%	<div><div></div></div>	0	0	0
Not Assigned	0	0.00%	<div><div></div></div>	0	0	0
Total Votes Cast	125	100.00%	<div><div></div></div>	114	10	1
Contest Totals	132			120	11	1

INSPECTOR OF ELECTION Knoxville Borough  
Vote For 1

	TOTAL	VOTE %		Election Day	Absentee /Mail-in Ballots	Provisional
REP John Mortimer	81	61.36%	<div><div></div></div>	78	3	0
DEM Amy Jo Druetto	51	38.64%	<div><div></div></div>	42	8	1
Write-In Totals	0	0.00%	<div><div></div></div>	0	0	0
Not Assigned	0	0.00%	<div><div></div></div>	0	0	0
Total Votes Cast	132	100.00%	<div><div></div></div>	120	11	1
Contest Totals	132			120	11	1

NTSD Region 3  
Vote For 2

	TOTAL	VOTE %		Election Day	Absentee /Mail-in Ballots	Provisional
D/R Kimberley Strauser	96	58.54%	<div><div></div></div>	88	7	1
DEM Denise R Mack	67	40.85%	<div><div></div></div>	59	7	1
Write-In Totals	1	0.61%	<div><div></div></div>	1	0	0
Not Assigned	1	0.61%	<div><div></div></div>	1	0	0
Total Votes Cast	164	100.00%	<div><div></div></div>	148	14	2
Contest Totals	264			240	22	2

Knoxville Borough

Retention Question 1 Christine Donohue  
Vote For 1

	TOTAL	VOTE %		Election Day	Absentee /Mail-in Ballots	Provisional
No	65	50.78%	<div><div></div></div>	64	1	0
Yes	63	49.22%	<div><div></div></div>	53	9	1
Total Votes Cast	128	100.00%	<div><div></div></div>	117	10	1
Contest Totals	132			120	11	1

Retention Question 2 Kevin M. Dougherty  
Vote For 1

	TOTAL	VOTE %		Election Day	Absentee /Mail-in Ballots	Provisional
Yes	66	51.97%	<div><div></div></div>	56	9	1
No	61	48.03%	<div><div></div></div>	60	1	0
Total Votes Cast	127	100.00%	<div><div></div></div>	116	10	1
Contest Totals	132			120	11	1

Retention Question 3 David Wecht  
Vote For 1

	TOTAL	VOTE %		Election Day	Absentee /Mail-in Ballots	Provisional
Yes	66	52.38%	<div><div></div></div>	55	10	1
No	60	47.62%	<div><div></div></div>	60	0	0
Total Votes Cast	126	100.00%	<div><div></div></div>	115	10	1
Contest Totals	132			120	11	1

Retention Question 4 Alice Beck Dubow  
Vote For 1

	TOTAL	VOTE %		Election Day	Absentee /Mail-in Ballots	Provisional
Yes	63	50.40%	<div><div></div></div>	53	9	1
No	62	49.60%	<div><div></div></div>	61	1	0
Total Votes Cast	125	100.00%	<div><div></div></div>	114	10	1
Contest Totals	132			120	11	1

Retention Question 5 Michael H. Wojcik  
Vote For 1

	TOTAL	VOTE %		Election Day	Absentee /Mail-in Ballots	Provisional
Yes	67	53.60%	<div><div></div></div>	57	9	1
No	58	46.40%	<div><div></div></div>	57	1	0
Total Votes Cast	125	100.00%	<div><div></div></div>	114	10	1
Contest Totals	132			120	11	1

Knoxville Borough

Retention Question 6 George W. Wheeler						
Vote For 1						
	TOTAL	VOTE %		Election Day	Absentee /Mail-in Ballots	Provisional
Yes	88	70.40%	<div><div></div></div>	78	9	1
No	37	29.60%	<div><div></div></div>	36	1	0
Total Votes Cast	125	100.00%	<div><div></div></div>	114	10	1
Contest Totals	132			120	11	1

Lawrence Township

Statistics	TOTAL	Election Day	Absentee /Mail-in Ballots	Provision al
Registered Voters - Total	1,057			
Ballots Cast - Total	325	275	50	0
Ballots Cast - Blank	0	0	0	0
Voter Turnout - Total	30.75%			

JUDGE OF THE SUPERIOR COURT  
Vote For 1

	TOTAL	VOTE %		Election Day	Absentee /Mail-in Ballots	Provision al
REP Maria Battista	252	78.02%	<div><div></div></div>	222	30	0
DEM Brandon Neuman	68	21.05%	<div><div></div></div>	49	19	0
LBR Daniel Wassmer	3	0.93%	<div><div></div></div>	2	1	0
Write-In Totals	0	0.00%	<div><div></div></div>	0	0	0
Not Assigned	0	0.00%	<div><div></div></div>	0	0	0
Total Votes Cast	323	100.00%	<div><div></div></div>	273	50	0
Contest Totals	325			275	50	0

JUDGE OF THE COMMONWEALTH COURT  
Vote For 1

	TOTAL	VOTE %		Election Day	Absentee /Mail-in Ballots	Provision al
REP Matt Wolford	253	79.06%	<div><div></div></div>	222	31	0
DEM Stella Tsai	67	20.94%	<div><div></div></div>	48	19	0
Write-In Totals	0	0.00%	<div><div></div></div>	0	0	0
Not Assigned	0	0.00%	<div><div></div></div>	0	0	0
Total Votes Cast	320	100.00%	<div><div></div></div>	270	50	0
Contest Totals	325			275	50	0

PROTHONOTARY AND CLERK OF COURTS  
Vote For 1

	TOTAL	VOTE %		Election Day	Absentee /Mail-in Ballots	Provision al
D/R Heather A Lundgren	288	97.30%	<div><div></div></div>	240	48	0
Write-In Totals	8	2.70%	<div><div></div></div>	8	0	0
Not Assigned	8	2.70%	<div><div></div></div>	8	0	0
Total Votes Cast	296	100.00%	<div><div></div></div>	248	48	0
Contest Totals	325			275	50	0

## Lawrence Township

### SHERIFF

Vote For 1

	TOTAL	VOTE %		Election Day	Absentee /Mail-in Ballots	Provisional
D/R Frank Levindoski	289	97.64%	<div><div></div></div>	240	49	0
Write-In Totals	7	2.36%	<div><div></div></div>	7	0	0
Not Assigned	7	2.36%	<div><div></div></div>	7	0	0
Total Votes Cast	296	100.00%	<div><div></div></div>	247	49	0
Contest Totals	325			275	50	0

### COUNTY TREASURER

Vote For 1

	TOTAL	VOTE %		Election Day	Absentee /Mail-in Ballots	Provisional
D/R Kera L Hackett	295	99.66%	<div><div></div></div>	246	49	0
Write-In Totals	1	0.34%	<div><div></div></div>	1	0	0
Not Assigned	1	0.34%	<div><div></div></div>	1	0	0
Total Votes Cast	296	100.00%	<div><div></div></div>	247	49	0
Contest Totals	325			275	50	0

### SUPERVISOR Lawrence Township 6yr

Vote For 1

	TOTAL	VOTE %		Election Day	Absentee /Mail-in Ballots	Provisional
REP Dirk Dhaene	300	100.00%	<div><div></div></div>	254	46	0
Write-In Totals	0	0.00%	<div><div></div></div>	0	0	0
Not Assigned	0	0.00%	<div><div></div></div>	0	0	0
Total Votes Cast	300	100.00%	<div><div></div></div>	254	46	0
Contest Totals	325			275	50	0

### AUDITOR Lawrence Township 4yr

Vote For 1

	TOTAL	VOTE %		Election Day	Absentee /Mail-in Ballots	Provisional
REP Sylvia M Loveland	298	100.00%	<div><div></div></div>	252	46	0
Write-In Totals	0	0.00%	<div><div></div></div>	0	0	0
Not Assigned	0	0.00%	<div><div></div></div>	0	0	0
Total Votes Cast	298	100.00%	<div><div></div></div>	252	46	0
Contest Totals	325			275	50	0

## Lawrence Township

### TAX COLLECTOR Lawrence Township

Vote For 1

	TOTAL	VOTE %		Election Day	Absentee /Mail-in Ballots	Provisional
Write-In: Alan Hart	3	18.75%	<div><div></div></div>	3	0	0
Write-In Totals	16	100.00%	<div><div></div></div>	14	2	0
Not Assigned	13	81.25%	<div><div></div></div>	11	2	0
Total Votes Cast	16	100.00%	<div><div></div></div>	14	2	0
Contest Totals	325			275	50	0

### JUDGE OF ELECTION Lawrence Township

Vote For 1

	TOTAL	VOTE %		Election Day	Absentee /Mail-in Ballots	Provisional
REP Linda Whiting	297	100.00%	<div><div></div></div>	250	47	0
Write-In Totals	0	0.00%	<div><div></div></div>	0	0	0
Not Assigned	0	0.00%	<div><div></div></div>	0	0	0
Total Votes Cast	297	100.00%	<div><div></div></div>	250	47	0
Contest Totals	325			275	50	0

### INSPECTOR OF ELECTION Lawrence Township

Vote For 1

	TOTAL	VOTE %		Election Day	Absentee /Mail-in Ballots	Provisional
REP Sally M Gee	305	99.67%	<div><div></div></div>	256	49	0
Write-In: Rosemary Liquori	1	0.33%	<div><div></div></div>	1	0	0
Write-In Totals	1	0.33%	<div><div></div></div>	1	0	0
Not Assigned	0	0.00%	<div><div></div></div>	0	0	0
Total Votes Cast	306	100.00%	<div><div></div></div>	257	49	0
Contest Totals	325			275	50	0

### NTSD Region 1

Vote For 2

	TOTAL	VOTE %		Election Day	Absentee /Mail-in Ballots	Provisional
D/R Julie H Preston	250	54.59%	<div><div></div></div>	205	45	0
D/R Gregory M Cummings	200	43.67%	<div><div></div></div>	166	34	0
Write-In Totals	8	1.75%	<div><div></div></div>	8	0	0
Not Assigned	8	1.75%	<div><div></div></div>	8	0	0
Total Votes Cast	458	100.00%	<div><div></div></div>	379	79	0
Contest Totals	650			550	100	0

Lawrence Township

Retention Question 1 Christine Donohue  
Vote For 1

	TOTAL	VOTE %		Election Day	Absentee /Mail-in Ballots	Provisional
No	193	64.77%	<div><div></div></div>	176	17	0
Yes	105	35.23%	<div><div></div></div>	78	27	0
Total Votes Cast	298	100.00%	<div><div></div></div>	254	44	0
Contest Totals	325			275	50	0

Retention Question 2 Kevin M. Dougherty  
Vote For 1

	TOTAL	VOTE %		Election Day	Absentee /Mail-in Ballots	Provisional
No	196	65.99%	<div><div></div></div>	177	19	0
Yes	101	34.01%	<div><div></div></div>	76	25	0
Total Votes Cast	297	100.00%	<div><div></div></div>	253	44	0
Contest Totals	325			275	50	0

Retention Question 3 David Wecht  
Vote For 1

	TOTAL	VOTE %		Election Day	Absentee /Mail-in Ballots	Provisional
No	192	65.31%	<div><div></div></div>	174	18	0
Yes	102	34.69%	<div><div></div></div>	77	25	0
Total Votes Cast	294	100.00%	<div><div></div></div>	251	43	0
Contest Totals	325			275	50	0

Retention Question 4 Alice Beck Dubow  
Vote For 1

	TOTAL	VOTE %		Election Day	Absentee /Mail-in Ballots	Provisional
No	185	63.57%	<div><div></div></div>	167	18	0
Yes	106	36.43%	<div><div></div></div>	81	25	0
Total Votes Cast	291	100.00%	<div><div></div></div>	248	43	0
Contest Totals	325			275	50	0

Retention Question 5 Michael H. Wojcik  
Vote For 1

	TOTAL	VOTE %		Election Day	Absentee /Mail-in Ballots	Provisional
No	175	60.34%	<div><div></div></div>	159	16	0
Yes	115	39.66%	<div><div></div></div>	88	27	0
Total Votes Cast	290	100.00%	<div><div></div></div>	247	43	0
Contest Totals	325			275	50	0



Lawrence Township

Retention Question 6 George W. Wheeler						
Vote For 1						
	TOTAL	VOTE %		Election Day	Absentee /Mail-in Ballots	Provisional
Yes	218	72.19%	<div><div></div></div>	186	32	0
No	84	27.81%	<div><div></div></div>	74	10	0
Total Votes Cast	302	100.00%	<div><div></div></div>	260	42	0
Contest Totals	325			275	50	0

Lawrenceville Borough

Statistics	TOTAL	Election Day	Absentee /Mail-in Ballots	Provisional
Registered Voters - Total	416			
Ballots Cast - Total	136	119	17	0
Ballots Cast - Blank	0	0	0	0
Voter Turnout - Total	32.69%			

JUDGE OF THE SUPERIOR COURT  
Vote For 1

	TOTAL	VOTE %		Election Day	Absentee /Mail-in Ballots	Provisional
REP Maria Battista	85	67.46%	<div><div></div></div>	78	7	0
DEM Brandon Neuman	39	30.95%	<div><div></div></div>	30	9	0
LBR Daniel Wassmer	2	1.59%	<div><div></div></div>	2	0	0
Write-In Totals	0	0.00%	<div><div></div></div>	0	0	0
Not Assigned	0	0.00%	<div><div></div></div>	0	0	0
Total Votes Cast	126	100.00%	<div><div></div></div>	110	16	0
Contest Totals	136			119	17	0

JUDGE OF THE COMMONWEALTH COURT  
Vote For 1

	TOTAL	VOTE %		Election Day	Absentee /Mail-in Ballots	Provisional
REP Matt Wolford	86	68.25%	<div><div></div></div>	80	6	0
DEM Stella Tsai	40	31.75%	<div><div></div></div>	30	10	0
Write-In Totals	0	0.00%	<div><div></div></div>	0	0	0
Not Assigned	0	0.00%	<div><div></div></div>	0	0	0
Total Votes Cast	126	100.00%	<div><div></div></div>	110	16	0
Contest Totals	136			119	17	0

PROTHONOTARY AND CLERK OF COURTS  
Vote For 1

	TOTAL	VOTE %		Election Day	Absentee /Mail-in Ballots	Provisional
D/R Heather A Lundgren	108	96.43%	<div><div></div></div>	98	10	0
Write-In Totals	4	3.57%	<div><div></div></div>	3	1	0
Not Assigned	4	3.57%	<div><div></div></div>	3	1	0
Total Votes Cast	112	100.00%	<div><div></div></div>	101	11	0
Contest Totals	136			119	17	0

Lawrenceville Borough

SHERIFF						
Vote For 1						
	TOTAL	VOTE %		Election Day	Absentee /Mail-in Ballots	Provisional
D/R Frank Levindoski	111	96.52%	<div><div></div></div>	97	14	0
Write-In Totals	4	3.48%	<div><div></div></div>	4	0	0
Not Assigned	4	3.48%	<div><div></div></div>	4	0	0
Total Votes Cast	115	100.00%	<div><div></div></div>	101	14	0
Contest Totals	136			119	17	0

COUNTY TREASURER						
Vote For 1						
	TOTAL	VOTE %		Election Day	Absentee /Mail-in Ballots	Provisional
D/R Kera L Hackett	112	99.12%	<div><div></div></div>	98	14	0
Write-In Totals	1	0.88%	<div><div></div></div>	1	0	0
Not Assigned	1	0.88%	<div><div></div></div>	1	0	0
Total Votes Cast	113	100.00%	<div><div></div></div>	99	14	0
Contest Totals	136			119	17	0

MAYOR Lawrenceville Borough						
Vote For 1						
	TOTAL	VOTE %		Election Day	Absentee /Mail-in Ballots	Provisional
REP Kris S Davis	111	94.07%	<div><div></div></div>	101	10	0
Write-In Totals	7	5.93%	<div><div></div></div>	7	0	0
Not Assigned	7	5.93%	<div><div></div></div>	7	0	0
Total Votes Cast	118	100.00%	<div><div></div></div>	108	10	0
Contest Totals	136			119	17	0

MEMBER OF COUNCIL Lawrenceville Borough 4yr						
Vote For 3						
	TOTAL	VOTE %		Election Day	Absentee /Mail-in Ballots	Provisional
REP Larry Barnes	99	33.45%	<div><div></div></div>	88	11	0
REP Cynthia Burrows	91	30.74%	<div><div></div></div>	83	8	0
D/R Anneliese Hotelling	80	27.03%	<div><div></div></div>	70	10	0
Write-In Totals	26	8.78%	<div><div></div></div>	23	3	0
Not Assigned	26	8.78%	<div><div></div></div>	23	3	0
Total Votes Cast	296	100.00%	<div><div></div></div>	264	32	0
Contest Totals	408			357	51	0

## Lawrenceville Borough

### MEMBER OF COUNCIL Lawrenceville Borough 2yr

Vote For 1

	TOTAL	VOTE %		Election Day	Absentee /Mail-in Ballots	Provisional
D/R Mansel O'Dell	109	93.16%	<div><div></div></div>	94	15	0
Write-In Totals	8	6.84%	<div><div></div></div>	8	0	0
Not Assigned	8	6.84%	<div><div></div></div>	8	0	0
Total Votes Cast	117	100.00%	<div><div></div></div>	102	15	0
Contest Totals	136			119	17	0

### TAX COLLECTOR Lawrenceville Borough

Vote For 1

	TOTAL	VOTE %		Election Day	Absentee /Mail-in Ballots	Provisional
REP Karin R Penzone	70	62.50%	<div><div></div></div>	57	13	0
Write-In Totals	42	37.50%	<div><div></div></div>	41	1	0
Not Assigned	42	37.50%	<div><div></div></div>	41	1	0
Total Votes Cast	112	100.00%	<div><div></div></div>	98	14	0
Contest Totals	136			119	17	0

### JUDGE OF ELECTION Lawrenceville Borough

Vote For 1

	TOTAL	VOTE %		Election Day	Absentee /Mail-in Ballots	Provisional
REP Alan D Losey	119	95.97%	<div><div></div></div>	106	13	0
Write-In Totals	5	4.03%	<div><div></div></div>	5	0	0
Not Assigned	5	4.03%	<div><div></div></div>	5	0	0
Total Votes Cast	124	100.00%	<div><div></div></div>	111	13	0
Contest Totals	136			119	17	0

### INSPECTOR OF ELECTION Lawrenceville Borough

Vote For 1

	TOTAL	VOTE %		Election Day	Absentee /Mail-in Ballots	Provisional
REP Linda Kilborn	64	60.38%	<div><div></div></div>	52	12	0
Write-In: Lucia Losey	37	34.91%	<div><div></div></div>	37	0	0
Write-In Totals	42	39.62%	<div><div></div></div>	42	0	0
Not Assigned	5	4.72%	<div><div></div></div>	5	0	0
Total Votes Cast	106	100.00%	<div><div></div></div>	94	12	0
Contest Totals	136			119	17	0

## Lawrenceville Borough

### NTSD Region 1

Vote For 2

	TOTAL	VOTE %		Election Day	Absentee /Mail-in Ballots	Provisional
D/R Julie H Preston	93	52.25%	<div><div></div></div>	83	10	0
D/R Gregory M Cummings	84	47.19%	<div><div></div></div>	76	8	0
Write-In Totals	1	0.56%	<div><div></div></div>	1	0	0
Not Assigned	1	0.56%	<div><div></div></div>	1	0	0
Total Votes Cast	178	100.00%	<div><div></div></div>	160	18	0
Contest Totals	272			238	34	0

### Retention Question 1 Christine Donohue

Vote For 1

	TOTAL	VOTE %		Election Day	Absentee /Mail-in Ballots	Provisional
No	73	59.84%	<div><div></div></div>	67	6	0
Yes	49	40.16%	<div><div></div></div>	39	10	0
Total Votes Cast	122	100.00%	<div><div></div></div>	106	16	0
Contest Totals	136			119	17	0

### Retention Question 2 Kevin M. Dougherty

Vote For 1

	TOTAL	VOTE %		Election Day	Absentee /Mail-in Ballots	Provisional
No	72	59.50%	<div><div></div></div>	66	6	0
Yes	49	40.50%	<div><div></div></div>	39	10	0
Total Votes Cast	121	100.00%	<div><div></div></div>	105	16	0
Contest Totals	136			119	17	0

### Retention Question 3 David Wecht

Vote For 1

	TOTAL	VOTE %		Election Day	Absentee /Mail-in Ballots	Provisional
No	72	59.50%	<div><div></div></div>	66	6	0
Yes	49	40.50%	<div><div></div></div>	39	10	0
Total Votes Cast	121	100.00%	<div><div></div></div>	105	16	0
Contest Totals	136			119	17	0

### Retention Question 4 Alice Beck Dubow

Vote For 1

	TOTAL	VOTE %		Election Day	Absentee /Mail-in Ballots	Provisional
No	66	56.90%	<div><div></div></div>	60	6	0
Yes	50	43.10%	<div><div></div></div>	42	8	0
Total Votes Cast	116	100.00%	<div><div></div></div>	102	14	0
Contest Totals	136			119	17	0

Lawrenceville Borough

Retention Question 5 Michael H. Wojcik						
Vote For 1						
	TOTAL	VOTE %		Election Day	Absentee /Mail-in Ballots	Provisional
No	65	55.56%	<div><div></div></div>	59	6	0
Yes	52	44.44%	<div><div></div></div>	43	9	0
Total Votes Cast	117	100.00%	<div><div></div></div>	102	15	0
Contest Totals	136			119	17	0

Retention Question 6 George W. Wheeler						
Vote For 1						
	TOTAL	VOTE %		Election Day	Absentee /Mail-in Ballots	Provisional
Yes	85	70.25%	<div><div></div></div>	77	8	0
No	36	29.75%	<div><div></div></div>	30	6	0
Total Votes Cast	121	100.00%	<div><div></div></div>	107	14	0
Contest Totals	136			119	17	0

Liberty Township

Statistics	TOTAL	Election Day	Absentee /Mail-in Ballots	Provisional
Registered Voters - Total	701			
Ballots Cast - Total	306	263	43	0
Ballots Cast - Blank	0	0	0	0
Voter Turnout - Total	43.65%			

JUDGE OF THE SUPERIOR COURT

Vote For 1

	TOTAL	VOTE %		Election Day	Absentee /Mail-in Ballots	Provisional
REP Maria Battista	237	79.80%	<div><div></div></div>	217	20	0
DEM Brandon Neuman	55	18.52%	<div><div></div></div>	36	19	0
LBR Daniel Wassmer	5	1.68%	<div><div></div></div>	5	0	0
Write-In Totals	0	0.00%	<div><div></div></div>	0	0	0
Not Assigned	0	0.00%	<div><div></div></div>	0	0	0
Total Votes Cast	297	100.00%	<div><div></div></div>	258	39	0
Contest Totals	306			263	43	0

JUDGE OF THE COMMONWEALTH COURT

Vote For 1

	TOTAL	VOTE %		Election Day	Absentee /Mail-in Ballots	Provisional
REP Matt Wolford	240	80.81%	<div><div></div></div>	220	20	0
DEM Stella Tsai	57	19.19%	<div><div></div></div>	38	19	0
Write-In Totals	0	0.00%	<div><div></div></div>	0	0	0
Not Assigned	0	0.00%	<div><div></div></div>	0	0	0
Total Votes Cast	297	100.00%	<div><div></div></div>	258	39	0
Contest Totals	306			263	43	0

PROTHONOTARY AND CLERK OF COURTS

Vote For 1

	TOTAL	VOTE %		Election Day	Absentee /Mail-in Ballots	Provisional
D/R Heather A Lundgren	254	95.13%	<div><div></div></div>	221	33	0
Write-In Totals	13	4.87%	<div><div></div></div>	13	0	0
Not Assigned	13	4.87%	<div><div></div></div>	13	0	0
Total Votes Cast	267	100.00%	<div><div></div></div>	234	33	0
Contest Totals	306			263	43	0

## Liberty Township

### SHERIFF

Vote For 1

	TOTAL	VOTE %		Election Day	Absentee /Mail-in Ballots	Provisional
D/R Frank Levindoski	278	98.58%	<div><div></div></div>	241	37	0
Write-In Totals	4	1.42%	<div><div></div></div>	4	0	0
Not Assigned	4	1.42%	<div><div></div></div>	4	0	0
Total Votes Cast	282	100.00%	<div><div></div></div>	245	37	0
Contest Totals	306			263	43	0

### COUNTY TREASURER

Vote For 1

	TOTAL	VOTE %		Election Day	Absentee /Mail-in Ballots	Provisional
D/R Kera L Hackett	272	100.00%	<div><div></div></div>	236	36	0
Write-In Totals	0	0.00%	<div><div></div></div>	0	0	0
Not Assigned	0	0.00%	<div><div></div></div>	0	0	0
Total Votes Cast	272	100.00%	<div><div></div></div>	236	36	0
Contest Totals	306			263	43	0

### SUPERVISOR Liberty Township 6yr

Vote For 1

	TOTAL	VOTE %		Election Day	Absentee /Mail-in Ballots	Provisional
REP Ernest P Norman	260	94.20%	<div><div></div></div>	230	30	0
Write-In Totals	16	5.80%	<div><div></div></div>	12	4	0
Not Assigned	16	5.80%	<div><div></div></div>	12	4	0
Total Votes Cast	276	100.00%	<div><div></div></div>	242	34	0
Contest Totals	306			263	43	0

### AUDITOR Liberty Township 4yr

Vote For 1

	TOTAL	VOTE %		Election Day	Absentee /Mail-in Ballots	Provisional
Write-In Totals	5	100.00%	<div><div></div></div>	4	1	0
Not Assigned	5	100.00%	<div><div></div></div>	4	1	0
Total Votes Cast	5	100.00%	<div><div></div></div>	4	1	0
Contest Totals	306			263	43	0

### TAX COLLECTOR Liberty Township

Vote For 1

	TOTAL	VOTE %		Election Day	Absentee /Mail-in Ballots	Provisional
Write-In Totals	4	100.00%	<div><div></div></div>	4	0	0
Not Assigned	4	100.00%	<div><div></div></div>	4	0	0
Total Votes Cast	4	100.00%	<div><div></div></div>	4	0	0
Contest Totals	306			263	43	0



## Liberty Township

### JUDGE OF ELECTION Liberty Township

Vote For 1

	TOTAL	VOTE %		Election Day	Absentee /Mail-in Ballots	Provisional
REP Joan Blackwell	289	99.66%	<div><div></div></div>	253	36	0
Write-In Totals	1	0.34%	<div><div></div></div>	1	0	0
Not Assigned	1	0.34%	<div><div></div></div>	1	0	0
Total Votes Cast	290	100.00%	<div><div></div></div>	254	36	0
Contest Totals	306			263	43	0

### INSPECTOR OF ELECTION Liberty Township

Vote For 1

	TOTAL	VOTE %		Election Day	Absentee /Mail-in Ballots	Provisional
DEM Cheryl Mase	237	97.13%	<div><div></div></div>	201	36	0
Write-In: Ann Phelps	7	2.87%	<div><div></div></div>	7	0	0
Write-In Totals	7	2.87%	<div><div></div></div>	7	0	0
Not Assigned	0	0.00%	<div><div></div></div>	0	0	0
Total Votes Cast	244	100.00%	<div><div></div></div>	208	36	0
Contest Totals	306			263	43	0

### STSD Region 1

Vote For 1

	TOTAL	VOTE %		Election Day	Absentee /Mail-in Ballots	Provisional
D/R Camryn G Moyer	223	82.90%	<div><div></div></div>	188	35	0
Write-In: Patrick Lindquist	36	13.38%	<div><div></div></div>	34	2	0
Write-In Totals	46	17.10%	<div><div></div></div>	44	2	0
Not Assigned	10	3.72%	<div><div></div></div>	10	0	0
Total Votes Cast	269	100.00%	<div><div></div></div>	232	37	0
Contest Totals	306			263	43	0

### Retention Question 1 Christine Donohue

Vote For 1

	TOTAL	VOTE %		Election Day	Absentee /Mail-in Ballots	Provisional
No	199	67.23%	<div><div></div></div>	182	17	0
Yes	97	32.77%	<div><div></div></div>	72	25	0
Total Votes Cast	296	100.00%	<div><div></div></div>	254	42	0
Contest Totals	306			263	43	0

Liberty Township

Retention Question 2 Kevin M. Dougherty  
Vote For 1

	TOTAL	VOTE %		Election Day	Absentee /Mail-in Ballots	Provisional
No	197	66.78%	<div><div></div></div>	180	17	0
Yes	98	33.22%	<div><div></div></div>	73	25	0
Total Votes Cast	295	100.00%	<div><div></div></div>	253	42	0
Contest Totals	306			263	43	0

Retention Question 3 David Wecht  
Vote For 1

	TOTAL	VOTE %		Election Day	Absentee /Mail-in Ballots	Provisional
No	200	68.03%	<div><div></div></div>	183	17	0
Yes	94	31.97%	<div><div></div></div>	69	25	0
Total Votes Cast	294	100.00%	<div><div></div></div>	252	42	0
Contest Totals	306			263	43	0

Retention Question 4 Alice Beck Dubow  
Vote For 1

	TOTAL	VOTE %		Election Day	Absentee /Mail-in Ballots	Provisional
No	183	63.10%	<div><div></div></div>	166	17	0
Yes	107	36.90%	<div><div></div></div>	82	25	0
Total Votes Cast	290	100.00%	<div><div></div></div>	248	42	0
Contest Totals	306			263	43	0

Retention Question 5 Michael H. Wojcik  
Vote For 1

	TOTAL	VOTE %		Election Day	Absentee /Mail-in Ballots	Provisional
No	181	62.41%	<div><div></div></div>	164	17	0
Yes	109	37.59%	<div><div></div></div>	83	26	0
Total Votes Cast	290	100.00%	<div><div></div></div>	247	43	0
Contest Totals	306			263	43	0

Retention Question 6 George W. Wheeler  
Vote For 1

	TOTAL	VOTE %		Election Day	Absentee /Mail-in Ballots	Provisional
Yes	181	61.56%	<div><div></div></div>	150	31	0
No	113	38.44%	<div><div></div></div>	101	12	0
Total Votes Cast	294	100.00%	<div><div></div></div>	251	43	0
Contest Totals	306			263	43	0

Liberty Borough

Statistics	TOTAL	Election Day	Absentee /Mail-in Ballots	Provisional
Registered Voters - Total	153			
Ballots Cast - Total	76	69	7	0
Ballots Cast - Blank	0	0	0	0
Voter Turnout - Total	49.67%			

JUDGE OF THE SUPERIOR COURT  
Vote For 1

	TOTAL	VOTE %		Election Day	Absentee /Mail-in Ballots	Provisional
REP Maria Battista	59	80.82%	<div><div></div></div>	55	4	0
DEM Brandon Neuman	12	16.44%	<div><div></div></div>	9	3	0
LBR Daniel Wassmer	2	2.74%	<div><div></div></div>	2	0	0
Write-In Totals	0	0.00%	<div><div></div></div>	0	0	0
Not Assigned	0	0.00%	<div><div></div></div>	0	0	0
Total Votes Cast	73	100.00%	<div><div></div></div>	66	7	0
Contest Totals	76			69	7	0

JUDGE OF THE COMMONWEALTH COURT  
Vote For 1

	TOTAL	VOTE %		Election Day	Absentee /Mail-in Ballots	Provisional
REP Matt Wolford	61	83.56%	<div><div></div></div>	56	5	0
DEM Stella Tsai	12	16.44%	<div><div></div></div>	10	2	0
Write-In Totals	0	0.00%	<div><div></div></div>	0	0	0
Not Assigned	0	0.00%	<div><div></div></div>	0	0	0
Total Votes Cast	73	100.00%	<div><div></div></div>	66	7	0
Contest Totals	76			69	7	0

PROTHONOTARY AND CLERK OF COURTS  
Vote For 1

	TOTAL	VOTE %		Election Day	Absentee /Mail-in Ballots	Provisional
D/R Heather A Lundgren	56	83.58%	<div><div></div></div>	52	4	0
Write-In Totals	11	16.42%	<div><div></div></div>	9	2	0
Not Assigned	11	16.42%	<div><div></div></div>	9	2	0
Total Votes Cast	67	100.00%	<div><div></div></div>	61	6	0
Contest Totals	76			69	7	0

## Liberty Borough

### SHERIFF

Vote For 1

	TOTAL	VOTE %		Election Day	Absentee /Mail-in Ballots	Provisional
D/R Frank Levindoski	66	95.65%	<div><div></div></div>	61	5	0
Write-In Totals	3	4.35%	<div><div></div></div>	3	0	0
Not Assigned	3	4.35%	<div><div></div></div>	3	0	0
Total Votes Cast	69	100.00%	<div><div></div></div>	64	5	0
Contest Totals	76			69	7	0

### COUNTY TREASURER

Vote For 1

	TOTAL	VOTE %		Election Day	Absentee /Mail-in Ballots	Provisional
D/R Kera L Hackett	64	95.52%	<div><div></div></div>	59	5	0
Write-In Totals	3	4.48%	<div><div></div></div>	2	1	0
Not Assigned	3	4.48%	<div><div></div></div>	2	1	0
Total Votes Cast	67	100.00%	<div><div></div></div>	61	6	0
Contest Totals	76			69	7	0

### MAYOR Liberty Borough

Vote For 1

	TOTAL	VOTE %		Election Day	Absentee /Mail-in Ballots	Provisional
Write-In: Darrie Mase	28	84.85%	<div><div></div></div>	27	1	0
Write-In Totals	33	100.00%	<div><div></div></div>	31	2	0
Not Assigned	5	15.15%	<div><div></div></div>	4	1	0
Total Votes Cast	33	100.00%	<div><div></div></div>	31	2	0
Contest Totals	76			69	7	0

### MEMBER OF COUNCIL Liberty Borough 4yr

Vote For 4

	TOTAL	VOTE %		Election Day	Absentee /Mail-in Ballots	Provisional
REP Kevin Alexander	49	28.49%	<div><div></div></div>	46	3	0
REP Staci Speary	43	25.00%	<div><div></div></div>	38	5	0
REP Brian Ferris	36	20.93%	<div><div></div></div>	33	3	0
Write-In: Tracy Gregory	17	9.88%	<div><div></div></div>	17	0	0
Write-In Totals	44	25.58%	<div><div></div></div>	41	3	0
Not Assigned	27	15.70%	<div><div></div></div>	24	3	0
Total Votes Cast	172	100.00%	<div><div></div></div>	158	14	0
Contest Totals	304			276	28	0

## Liberty Borough

### AUDITOR Liberty Borough 6yr

Vote For 1

	TOTAL	VOTE %		Election Day	Absentee /Mail-in Ballots	Provisional
Write-In: Gail Mase	6	75.00%	<div><div></div></div>	6	0	0
Write-In Totals	8	100.00%	<div><div></div></div>	8	0	0
Not Assigned	2	25.00%	<div><div></div></div>	2	0	0
Total Votes Cast	8	100.00%	<div><div></div></div>	8	0	0
Contest Totals	76			69	7	0

### AUDITOR Liberty Borough 4yr

Vote For 1

	TOTAL	VOTE %		Election Day	Absentee /Mail-in Ballots	Provisional
REP Sharon K Alexander	66	98.51%	<div><div></div></div>	63	3	0
Write-In Totals	1	1.49%	<div><div></div></div>	1	0	0
Not Assigned	1	1.49%	<div><div></div></div>	1	0	0
Total Votes Cast	67	100.00%	<div><div></div></div>	64	3	0
Contest Totals	76			69	7	0

### TAX COLLECTOR Liberty Borough

Vote For 1

	TOTAL	VOTE %		Election Day	Absentee /Mail-in Ballots	Provisional
Write-In: Vernon Wollett III	2	40.00%	<div><div></div></div>	2	0	0
Write-In Totals	5	100.00%	<div><div></div></div>	4	1	0
Not Assigned	3	60.00%	<div><div></div></div>	2	1	0
Total Votes Cast	5	100.00%	<div><div></div></div>	4	1	0
Contest Totals	76			69	7	0

### JUDGE OF ELECTION Liberty Borough

Vote For 1

	TOTAL	VOTE %		Election Day	Absentee /Mail-in Ballots	Provisional
Write-In: Stephanie Calkins	1	11.11%	<div><div></div></div>	1	0	0
Write-In: Sherry Oakley	1	11.11%	<div><div></div></div>	1	0	0
Write-In: Vernon Wollett III	1	11.11%	<div><div></div></div>	1	0	0
Write-In: Sarah Colegrove	1	11.11%	<div><div></div></div>	1	0	0
Write-In: David Nearhoof	1	11.11%	<div><div></div></div>	1	0	0
Write-In Totals	9	100.00%	<div><div></div></div>	8	1	0
Not Assigned	4	44.44%	<div><div></div></div>	3	1	0
Total Votes Cast	9	100.00%	<div><div></div></div>	8	1	0
Contest Totals	76			69	7	0

## Liberty Borough

### INSPECTOR OF ELECTION Liberty Borough

Vote For 1

	TOTAL	VOTE %		Election Day	Absentee /Mail-in Ballots	Provisional
REP Marcille M Williams	53	71.62%	<div><div></div></div>	48	5	0
DEM Andrea L Doebler-Gregory	21	28.38%	<div><div></div></div>	19	2	0
Write-In Totals	0	0.00%	<div><div></div></div>	0	0	0
Not Assigned	0	0.00%	<div><div></div></div>	0	0	0
Total Votes Cast	74	100.00%	<div><div></div></div>	67	7	0
Contest Totals	76			69	7	0

### STSD Region 1

Vote For 1

	TOTAL	VOTE %		Election Day	Absentee /Mail-in Ballots	Provisional
D/R Camryn G Moyer	45	72.58%	<div><div></div></div>	43	2	0
Write-In: Patrick Lindquist	10	16.13%	<div><div></div></div>	10	0	0
Write-In Totals	17	27.42%	<div><div></div></div>	15	2	0
Not Assigned	7	11.29%	<div><div></div></div>	5	2	0
Total Votes Cast	62	100.00%	<div><div></div></div>	58	4	0
Contest Totals	76			69	7	0

### Retention Question 1 Christine Donohue

Vote For 1

	TOTAL	VOTE %		Election Day	Absentee /Mail-in Ballots	Provisional
No	45	65.22%	<div><div></div></div>	42	3	0
Yes	24	34.78%	<div><div></div></div>	20	4	0
Total Votes Cast	69	100.00%	<div><div></div></div>	62	7	0
Contest Totals	76			69	7	0

### Retention Question 2 Kevin M. Dougherty

Vote For 1

	TOTAL	VOTE %		Election Day	Absentee /Mail-in Ballots	Provisional
No	47	67.14%	<div><div></div></div>	44	3	0
Yes	23	32.86%	<div><div></div></div>	19	4	0
Total Votes Cast	70	100.00%	<div><div></div></div>	63	7	0
Contest Totals	76			69	7	0

### Retention Question 3 David Wecht

Vote For 1

	TOTAL	VOTE %		Election Day	Absentee /Mail-in Ballots	Provisional
No	48	68.57%	<div><div></div></div>	45	3	0
Yes	22	31.43%	<div><div></div></div>	18	4	0
Total Votes Cast	70	100.00%	<div><div></div></div>	63	7	0
Contest Totals	76			69	7	0

Liberty Borough

Retention Question 4 Alice Beck Dubow  
Vote For 1

	TOTAL	VOTE %		Election Day	Absentee /Mail-in Ballots	Provisional
No	42	60.87%	<div><div></div></div>	39	3	0
Yes	27	39.13%	<div><div></div></div>	23	4	0
Total Votes Cast	69	100.00%	<div><div></div></div>	62	7	0
Contest Totals	76			69	7	0

Retention Question 5 Michael H. Wojcik  
Vote For 1

	TOTAL	VOTE %		Election Day	Absentee /Mail-in Ballots	Provisional
No	44	63.77%	<div><div></div></div>	41	3	0
Yes	25	36.23%	<div><div></div></div>	21	4	0
Total Votes Cast	69	100.00%	<div><div></div></div>	62	7	0
Contest Totals	76			69	7	0

Retention Question 6 George W. Wheeler  
Vote For 1

	TOTAL	VOTE %		Election Day	Absentee /Mail-in Ballots	Provisional
Yes	37	52.86%	<div><div></div></div>	34	3	0
No	33	47.14%	<div><div></div></div>	29	4	0
Total Votes Cast	70	100.00%	<div><div></div></div>	63	7	0
Contest Totals	76			69	7	0

Mansfield Borough

Statistics	TOTAL	Election Day	Absentee /Mail-in Ballots	Provisional
Registered Voters - Total	1,276			
Ballots Cast - Total	500	396	103	1
Ballots Cast - Blank	0	0	0	0
Voter Turnout - Total	39.18%			

JUDGE OF THE SUPERIOR COURT  
Vote For 1

	TOTAL	VOTE %		Election Day	Absentee /Mail-in Ballots	Provisional
DEM Brandon Neuman	265	54.19%	<div><div></div></div>	190	74	1
REP Maria Battista	217	44.38%	<div><div></div></div>	191	26	0
LBR Daniel Wassmer	6	1.23%	<div><div></div></div>	4	2	0
Write-In Totals	1	0.20%	<div><div></div></div>	1	0	0
Not Assigned	1	0.20%	<div><div></div></div>	1	0	0
Total Votes Cast	489	100.00%	<div><div></div></div>	386	102	1
Contest Totals	500			396	103	1

JUDGE OF THE COMMONWEALTH COURT  
Vote For 1

	TOTAL	VOTE %		Election Day	Absentee /Mail-in Ballots	Provisional
DEM Stella Tsai	276	56.44%	<div><div></div></div>	197	78	1
REP Matt Wolford	213	43.56%	<div><div></div></div>	189	24	0
Write-In Totals	0	0.00%	<div><div></div></div>	0	0	0
Not Assigned	0	0.00%	<div><div></div></div>	0	0	0
Total Votes Cast	489	100.00%	<div><div></div></div>	386	102	1
Contest Totals	500			396	103	1

PROTHONOTARY AND CLERK OF COURTS  
Vote For 1

	TOTAL	VOTE %		Election Day	Absentee /Mail-in Ballots	Provisional
D/R Heather A Lundgren	376	84.68%	<div><div></div></div>	289	86	1
Write-In Totals	68	15.32%	<div><div></div></div>	64	4	0
Not Assigned	68	15.32%	<div><div></div></div>	64	4	0
Total Votes Cast	444	100.00%	<div><div></div></div>	353	90	1
Contest Totals	500			396	103	1



Mansfield Borough

SHERIFF						
Vote For 1						
	TOTAL	VOTE %		Election Day	Absentee /Mail-in Ballots	Provisional
D/R Frank Levindoski	446	99.55%	<div></div>	354	91	1
Write-In Totals	2	0.45%	<div></div>	1	1	0
Not Assigned	2	0.45%	<div></div>	1	1	0
Total Votes Cast	448	100.00%	<div></div>	355	92	1
Contest Totals	500			396	103	1

COUNTY TREASURER						
Vote For 1						
	TOTAL	VOTE %		Election Day	Absentee /Mail-in Ballots	Provisional
D/R Kera L Hackett	443	99.55%	<div></div>	351	91	1
Write-In Totals	2	0.45%	<div></div>	1	1	0
Not Assigned	2	0.45%	<div></div>	1	1	0
Total Votes Cast	445	100.00%	<div></div>	352	92	1
Contest Totals	500			396	103	1

MAGISTERIAL DISTRICT JUDGE 04-3-03						
Vote For 1						
	TOTAL	VOTE %		Election Day	Absentee /Mail-in Ballots	Provisional
D/R Tiffany L Cummings	438	98.43%	<div></div>	347	90	1
Write-In Totals	7	1.57%	<div></div>	5	2	0
Not Assigned	7	1.57%	<div></div>	5	2	0
Total Votes Cast	445	100.00%	<div></div>	352	92	1
Contest Totals	500			396	103	1

MAYOR Mansfield Borough						
Vote For 1						
	TOTAL	VOTE %		Election Day	Absentee /Mail-in Ballots	Provisional
DEM Kathryn G Barrett	396	96.59%	<div></div>	309	86	1
Write-In Totals	14	3.41%	<div></div>	13	1	0
Not Assigned	14	3.41%	<div></div>	13	1	0
Total Votes Cast	410	100.00%	<div></div>	322	87	1
Contest Totals	500			396	103	1

## Mansfield Borough

### MEMBER OF COUNCIL Mansfield 4yr

Vote For 3

	TOTAL	VOTE %		Election Day	Absentee /Mail-in Ballots	Provisional
DEM William Schlosser	347	35.85%	<div><div></div></div>	263	83	1
DEM Nichole Book	305	31.51%	<div><div></div></div>	227	77	1
DEM Adrienne McEvoy	284	29.34%	<div><div></div></div>	208	75	1
Write-In Totals	32	3.31%	<div><div></div></div>	29	3	0
Not Assigned	32	3.31%	<div><div></div></div>	29	3	0
Total Votes Cast	968	100.00%	<div><div></div></div>	727	238	3
Contest Totals	1,500			1,188	309	3

### TAX COLLECTOR Mansfield Borough

Vote For 1

	TOTAL	VOTE %		Election Day	Absentee /Mail-in Ballots	Provisional
Write-In: Janice Colegrove	2	10.53%	<div><div></div></div>	1	1	0
Write-In Totals	19	100.00%	<div><div></div></div>	14	5	0
Not Assigned	17	89.47%	<div><div></div></div>	13	4	0
Total Votes Cast	19	100.00%	<div><div></div></div>	14	5	0
Contest Totals	500			396	103	1

### JUDGE OF ELECTION Mansfield Borough

Vote For 1

	TOTAL	VOTE %		Election Day	Absentee /Mail-in Ballots	Provisional
REP Debra Colegrove	397	97.07%	<div><div></div></div>	320	77	0
Write-In Totals	12	2.93%	<div><div></div></div>	8	4	0
Not Assigned	12	2.93%	<div><div></div></div>	8	4	0
Total Votes Cast	409	100.00%	<div><div></div></div>	328	81	0
Contest Totals	500			396	103	1

### INSPECTOR OF ELECTION Mansfield Borough

Vote For 1

	TOTAL	VOTE %		Election Day	Absentee /Mail-in Ballots	Provisional
DEM David E Cummings	306	63.09%	<div><div></div></div>	222	83	1
REP Arnold M Yoder	178	36.70%	<div><div></div></div>	162	16	0
Write-In Totals	1	0.21%	<div><div></div></div>	1	0	0
Not Assigned	1	0.21%	<div><div></div></div>	1	0	0
Total Votes Cast	485	100.00%	<div><div></div></div>	385	99	1
Contest Totals	500			396	103	1

## Mansfield Borough

### STSD Region 3

Vote For 1

	TOTAL	VOTE %		Election Day	Absentee /Mail-in Ballots	Provisional
DEM James L Farrer	293	60.04%	<div><div></div></div>	215	77	1
REP Kristin VanLoon	195	39.96%	<div><div></div></div>	173	22	0
Write-In Totals	0	0.00%	<div><div></div></div>	0	0	0
Not Assigned	0	0.00%	<div><div></div></div>	0	0	0
Total Votes Cast	488	100.00%	<div><div></div></div>	388	99	1
Contest Totals	500			396	103	1

### Retention Question 1 Christine Donohue

Vote For 1

	TOTAL	VOTE %		Election Day	Absentee /Mail-in Ballots	Provisional
Yes	303	63.52%	<div><div></div></div>	221	81	1
No	174	36.48%	<div><div></div></div>	154	20	0
Total Votes Cast	477	100.00%	<div><div></div></div>	375	101	1
Contest Totals	500			396	103	1

### Retention Question 2 Kevin M. Dougherty

Vote For 1

	TOTAL	VOTE %		Election Day	Absentee /Mail-in Ballots	Provisional
Yes	301	63.10%	<div><div></div></div>	219	81	1
No	176	36.90%	<div><div></div></div>	156	20	0
Total Votes Cast	477	100.00%	<div><div></div></div>	375	101	1
Contest Totals	500			396	103	1

### Retention Question 3 David Wecht

Vote For 1

	TOTAL	VOTE %		Election Day	Absentee /Mail-in Ballots	Provisional
Yes	299	62.82%	<div><div></div></div>	218	80	1
No	177	37.18%	<div><div></div></div>	156	21	0
Total Votes Cast	476	100.00%	<div><div></div></div>	374	101	1
Contest Totals	500			396	103	1

### Retention Question 4 Alice Beck Dubow

Vote For 1

	TOTAL	VOTE %		Election Day	Absentee /Mail-in Ballots	Provisional
Yes	302	64.39%	<div><div></div></div>	220	82	0
No	167	35.61%	<div><div></div></div>	149	18	0
Total Votes Cast	469	100.00%	<div><div></div></div>	369	100	0
Contest Totals	500			396	103	1

Mansfield Borough

Retention Question 5 Michael H. Wojcik						
Vote For 1						
	TOTAL	VOTE %		Election Day	Absentee /Mail-in Ballots	Provisional
Yes	302	64.53%	<div><div></div></div>	221	81	0
No	166	35.47%	<div><div></div></div>	147	19	0
Total Votes Cast	468	100.00%	<div><div></div></div>	368	100	0
Contest Totals	500			396	103	1

Retention Question 6 George W. Wheeler						
Vote For 1						
	TOTAL	VOTE %		Election Day	Absentee /Mail-in Ballots	Provisional
Yes	369	77.52%	<div><div></div></div>	292	77	0
No	107	22.48%	<div><div></div></div>	88	19	0
Total Votes Cast	476	100.00%	<div><div></div></div>	380	96	0
Contest Totals	500			396	103	1

Middlebury Township

Statistics	TOTAL	Election Day	Absentee /Mail-in Ballots	Provisional
Registered Voters - Total	884			
Ballots Cast - Total	429	377	52	0
Ballots Cast - Blank	0	0	0	0
Voter Turnout - Total	48.53%			

JUDGE OF THE SUPERIOR COURT  
Vote For 1

	TOTAL	VOTE %		Election Day	Absentee /Mail-in Ballots	Provisional
REP Maria Battista	331	79.95%	<div><div></div></div>	305	26	0
DEM Brandon Neuman	77	18.60%	<div><div></div></div>	57	20	0
LBR Daniel Wassmer	6	1.45%	<div><div></div></div>	6	0	0
Write-In Totals	0	0.00%	<div><div></div></div>	0	0	0
Not Assigned	0	0.00%	<div><div></div></div>	0	0	0
Total Votes Cast	414	100.00%	<div><div></div></div>	368	46	0
Contest Totals	429			377	52	0

JUDGE OF THE COMMONWEALTH COURT  
Vote For 1

	TOTAL	VOTE %		Election Day	Absentee /Mail-in Ballots	Provisional
REP Matt Wolford	334	80.87%	<div><div></div></div>	308	26	0
DEM Stella Tsai	79	19.13%	<div><div></div></div>	59	20	0
Write-In Totals	0	0.00%	<div><div></div></div>	0	0	0
Not Assigned	0	0.00%	<div><div></div></div>	0	0	0
Total Votes Cast	413	100.00%	<div><div></div></div>	367	46	0
Contest Totals	429			377	52	0

PROTHONOTARY AND CLERK OF COURTS  
Vote For 1

	TOTAL	VOTE %		Election Day	Absentee /Mail-in Ballots	Provisional
D/R Heather A Lundgren	376	96.41%	<div><div></div></div>	335	41	0
Write-In Totals	14	3.59%	<div><div></div></div>	13	1	0
Not Assigned	14	3.59%	<div><div></div></div>	13	1	0
Total Votes Cast	390	100.00%	<div><div></div></div>	348	42	0
Contest Totals	429			377	52	0

## Middlebury Township

### SHERIFF

Vote For 1

	TOTAL	VOTE %		Election Day	Absentee /Mail-in Ballots	Provisional
D/R Frank Levindoski	403	98.77%	<div><div></div></div>	359	44	0
Write-In Totals	5	1.23%	<div><div></div></div>	5	0	0
Not Assigned	5	1.23%	<div><div></div></div>	5	0	0
Total Votes Cast	408	100.00%	<div><div></div></div>	364	44	0
Contest Totals	429			377	52	0

### COUNTY TREASURER

Vote For 1

	TOTAL	VOTE %		Election Day	Absentee /Mail-in Ballots	Provisional
D/R Kera L Hackett	387	99.49%	<div><div></div></div>	344	43	0
Write-In Totals	2	0.51%	<div><div></div></div>	2	0	0
Not Assigned	2	0.51%	<div><div></div></div>	2	0	0
Total Votes Cast	389	100.00%	<div><div></div></div>	346	43	0
Contest Totals	429			377	52	0

### SUPERVISOR Middlebury Township 6yr

Vote For 1

	TOTAL	VOTE %		Election Day	Absentee /Mail-in Ballots	Provisional
REP Kyle K Owlett	254	66.15%	<div><div></div></div>	227	27	0
Write-In Totals	130	33.85%	<div><div></div></div>	119	11	0
Not Assigned	130	33.85%	<div><div></div></div>	119	11	0
Total Votes Cast	384	100.00%	<div><div></div></div>	346	38	0
Contest Totals	429			377	52	0

### AUDITOR Middlebury Township 6yr

Vote For 1

	TOTAL	VOTE %		Election Day	Absentee /Mail-in Ballots	Provisional
REP Patricia M Waterman	369	99.73%	<div><div></div></div>	333	36	0
Write-In Totals	1	0.27%	<div><div></div></div>	1	0	0
Not Assigned	1	0.27%	<div><div></div></div>	1	0	0
Total Votes Cast	370	100.00%	<div><div></div></div>	334	36	0
Contest Totals	429			377	52	0

## Middlebury Township

### TAX COLLECTOR Middlebury Township

Vote For 1

	TOTAL	VOTE %		Election Day	Absentee /Mail-in Ballots	Provisional
REP Thomas S Perry	385	99.74%	<div><div></div></div>	347	38	0
Write-In Totals	1	0.26%	<div><div></div></div>	1	0	0
Not Assigned	1	0.26%	<div><div></div></div>	1	0	0
Total Votes Cast	386	100.00%	<div><div></div></div>	348	38	0
Contest Totals	429			377	52	0

### JUDGE OF ELECTION Middlebury Township

Vote For 1

	TOTAL	VOTE %		Election Day	Absentee /Mail-in Ballots	Provisional
DEM Philip E Barnes	258	95.20%	<div><div></div></div>	221	37	0
Write-In Totals	13	4.80%	<div><div></div></div>	13	0	0
Not Assigned	13	4.80%	<div><div></div></div>	13	0	0
Total Votes Cast	271	100.00%	<div><div></div></div>	234	37	0
Contest Totals	429			377	52	0

### INSPECTOR OF ELECTION Middlebury Township

Vote For 1

	TOTAL	VOTE %		Election Day	Absentee /Mail-in Ballots	Provisional
REP Linda L Gee	383	98.46%	<div><div></div></div>	345	38	0
Write-In: Kimberly Lenher	4	1.03%	<div><div></div></div>	4	0	0
Write-In Totals	6	1.54%	<div><div></div></div>	6	0	0
Not Assigned	2	0.51%	<div><div></div></div>	2	0	0
Total Votes Cast	389	100.00%	<div><div></div></div>	351	38	0
Contest Totals	429			377	52	0

### WASD Wellsboro Area

Vote For 4

	TOTAL	VOTE %		Election Day	Absentee /Mail-in Ballots	Provisional
REP Maegan McConnell	306	27.30%	<div><div></div></div>	279	27	0
REP Eric Baldwin	303	27.03%	<div><div></div></div>	279	24	0
D/R Christopher S Gastrock	282	25.16%	<div><div></div></div>	248	34	0
D/R Valerie Baltzley	213	19.00%	<div><div></div></div>	178	35	0
Write-In Totals	17	1.52%	<div><div></div></div>	16	1	0
Not Assigned	17	1.52%	<div><div></div></div>	16	1	0
Total Votes Cast	1,121	100.00%	<div><div></div></div>	1,000	121	0
Contest Totals	1,716			1,508	208	0

Middlebury Township

Retention Question 1 Christine Donohue

	TOTAL	VOTE %		Election Day	Absentee /Mail-in Ballots	Provisional
No	285	68.67%	<div><div></div></div>	263	22	0
Yes	130	31.33%	<div><div></div></div>	104	26	0
Total Votes Cast	415	100.00%	<div><div></div></div>	367	48	0
Contest Totals	429			377	52	0

Retention Question 2 Kevin M. Dougherty

	TOTAL	VOTE %		Election Day	Absentee /Mail-in Ballots	Provisional
No	283	68.36%	<div><div></div></div>	261	22	0
Yes	131	31.64%	<div><div></div></div>	105	26	0
Total Votes Cast	414	100.00%	<div><div></div></div>	366	48	0
Contest Totals	429			377	52	0

Retention Question 3 David Wecht

	TOTAL	VOTE %		Election Day	Absentee /Mail-in Ballots	Provisional
No	277	67.89%	<div><div></div></div>	256	21	0
Yes	131	32.11%	<div><div></div></div>	105	26	0
Total Votes Cast	408	100.00%	<div><div></div></div>	361	47	0
Contest Totals	429			377	52	0

Retention Question 4 Alice Beck Dubow

	TOTAL	VOTE %		Election Day	Absentee /Mail-in Ballots	Provisional
No	262	64.37%	<div><div></div></div>	241	21	0
Yes	145	35.63%	<div><div></div></div>	118	27	0
Total Votes Cast	407	100.00%	<div><div></div></div>	359	48	0
Contest Totals	429			377	52	0

Retention Question 5 Michael H. Wojcik

	TOTAL	VOTE %		Election Day	Absentee /Mail-in Ballots	Provisional
No	265	65.92%	<div><div></div></div>	245	20	0
Yes	137	34.08%	<div><div></div></div>	111	26	0
Total Votes Cast	402	100.00%	<div><div></div></div>	356	46	0
Contest Totals	429			377	52	0



Middlebury Township

Retention Question 6 George W. Wheeler						
Vote For 1						
	TOTAL	VOTE %		Election Day	Absentee /Mail-in Ballots	Provisional
Yes	318	76.44%	<div><div></div></div>	284	34	0
No	98	23.56%	<div><div></div></div>	85	13	0
Total Votes Cast	416	100.00%	<div><div></div></div>	369	47	0
Contest Totals	429			377	52	0

Morris Township

Statistics	TOTAL	Election Day	Absentee /Mail-in Ballots	Provisional
Registered Voters - Total	404			
Ballots Cast - Total	194	167	27	0
Ballots Cast - Blank	0	0	0	0
Voter Turnout - Total	48.02%			

JUDGE OF THE SUPERIOR COURT  
Vote For 1

	TOTAL	VOTE %		Election Day	Absentee /Mail-in Ballots	Provisional
REP Maria Battista	150	81.97%	<div><div></div></div>	139	11	0
DEM Brandon Neuman	33	18.03%	<div><div></div></div>	22	11	0
LBR Daniel Wassmer	0	0.00%	<div><div></div></div>	0	0	0
Write-In Totals	0	0.00%	<div><div></div></div>	0	0	0
Not Assigned	0	0.00%	<div><div></div></div>	0	0	0
Total Votes Cast	183	100.00%	<div><div></div></div>	161	22	0
Contest Totals	194			167	27	0

JUDGE OF THE COMMONWEALTH COURT  
Vote For 1

	TOTAL	VOTE %		Election Day	Absentee /Mail-in Ballots	Provisional
REP Matt Wolford	153	83.15%	<div><div></div></div>	140	13	0
DEM Stella Tsai	30	16.30%	<div><div></div></div>	20	10	0
Write-In Totals	1	0.54%	<div><div></div></div>	1	0	0
Not Assigned	1	0.54%	<div><div></div></div>	1	0	0
Total Votes Cast	184	100.00%	<div><div></div></div>	161	23	0
Contest Totals	194			167	27	0

PROTHONOTARY AND CLERK OF COURTS  
Vote For 1

	TOTAL	VOTE %		Election Day	Absentee /Mail-in Ballots	Provisional
D/R Heather A Lundgren	136	83.95%	<div><div></div></div>	114	22	0
Write-In Totals	26	16.05%	<div><div></div></div>	26	0	0
Not Assigned	26	16.05%	<div><div></div></div>	26	0	0
Total Votes Cast	162	100.00%	<div><div></div></div>	140	22	0
Contest Totals	194			167	27	0

Morris Township

SHERIFF  
Vote For 1

	TOTAL	VOTE %		Election Day	Absentee /Mail-in Ballots	Provisional
D/R Frank Levindoski	174	96.13%	<div></div>	149	25	0
Write-In Totals	7	3.87%	<div></div>	7	0	0
Not Assigned	7	3.87%	<div></div>	7	0	0
Total Votes Cast	181	100.00%	<div></div>	156	25	0
Contest Totals	194			167	27	0

COUNTY TREASURER  
Vote For 1

	TOTAL	VOTE %		Election Day	Absentee /Mail-in Ballots	Provisional
D/R Kera L Hackett	166	99.40%	<div></div>	143	23	0
Write-In Totals	1	0.60%	<div></div>	1	0	0
Not Assigned	1	0.60%	<div></div>	1	0	0
Total Votes Cast	167	100.00%	<div></div>	144	23	0
Contest Totals	194			167	27	0

SUPERVISOR Morris Township 6yr  
Vote For 1

	TOTAL	VOTE %		Election Day	Absentee /Mail-in Ballots	Provisional
REP Joseph T Bohnert	170	97.14%	<div></div>	147	23	0
Write-In Totals	5	2.86%	<div></div>	4	1	0
Not Assigned	5	2.86%	<div></div>	4	1	0
Total Votes Cast	175	100.00%	<div></div>	151	24	0
Contest Totals	194			167	27	0

AUDITOR Morris Township 6yr  
Vote For 1

	TOTAL	VOTE %		Election Day	Absentee /Mail-in Ballots	Provisional
REP Beth Alexander	178	100.00%	<div></div>	155	23	0
Write-In Totals	0	0.00%	<div></div>	0	0	0
Not Assigned	0	0.00%	<div></div>	0	0	0
Total Votes Cast	178	100.00%	<div></div>	155	23	0
Contest Totals	194			167	27	0

## Morris Township

### TAX COLLECTOR Morris Township

Vote For 1

	TOTAL	VOTE %		Election Day	Absentee /Mail-in Ballots	Provisional
Write-In: Morgan Penn	3	27.27%	<div><div></div></div>	3	0	0
Write-In Totals	11	100.00%	<div><div></div></div>	11	0	0
Not Assigned	8	72.73%	<div><div></div></div>	8	0	0
Total Votes Cast	11	100.00%	<div><div></div></div>	11	0	0
Contest Totals	194			167	27	0

### JUDGE OF ELECTION Morris Township

Vote For 1

	TOTAL	VOTE %		Election Day	Absentee /Mail-in Ballots	Provisional
DEM Anamae Fabian	149	98.68%	<div><div></div></div>	128	21	0
Write-In Totals	2	1.32%	<div><div></div></div>	2	0	0
Not Assigned	2	1.32%	<div><div></div></div>	2	0	0
Total Votes Cast	151	100.00%	<div><div></div></div>	130	21	0
Contest Totals	194			167	27	0

### INSPECTOR OF ELECTION Morris Township

Vote For 1

	TOTAL	VOTE %		Election Day	Absentee /Mail-in Ballots	Provisional
REP Kathleen Phillips	176	100.00%	<div><div></div></div>	156	20	0
Write-In Totals	0	0.00%	<div><div></div></div>	0	0	0
Not Assigned	0	0.00%	<div><div></div></div>	0	0	0
Total Votes Cast	176	100.00%	<div><div></div></div>	156	20	0
Contest Totals	194			167	27	0

### STSD Region 2

Vote For 2

	TOTAL	VOTE %		Election Day	Absentee /Mail-in Ballots	Provisional
REP James D Kreger	161	44.11%	<div><div></div></div>	144	17	0
REP Kyle Heyler	154	42.19%	<div><div></div></div>	136	18	0
DEM Janie M. Hilfiger	30	8.22%	<div><div></div></div>	19	11	0
DEM Michael Casselberry	19	5.21%	<div><div></div></div>	12	7	0
Write-In Totals	1	0.27%	<div><div></div></div>	1	0	0
Not Assigned	1	0.27%	<div><div></div></div>	1	0	0
Total Votes Cast	365	100.00%	<div><div></div></div>	312	53	0
Contest Totals	388			334	54	0

## Morris Township

### Retention Question 1 Christine Donohue

Vote For 1

	TOTAL	VOTE %		Election Day	Absentee /Mail-in Ballots	Provisional
No	125	68.68%	<div><div></div></div>	117	8	0
Yes	57	31.32%	<div><div></div></div>	41	16	0
Total Votes Cast	182	100.00%	<div><div></div></div>	158	24	0
Contest Totals	194			167	27	0

### Retention Question 2 Kevin M. Dougherty

Vote For 1

	TOTAL	VOTE %		Election Day	Absentee /Mail-in Ballots	Provisional
No	126	68.85%	<div><div></div></div>	117	9	0
Yes	57	31.15%	<div><div></div></div>	42	15	0
Total Votes Cast	183	100.00%	<div><div></div></div>	159	24	0
Contest Totals	194			167	27	0

### Retention Question 3 David Wecht

Vote For 1

	TOTAL	VOTE %		Election Day	Absentee /Mail-in Ballots	Provisional
No	128	70.33%	<div><div></div></div>	119	9	0
Yes	54	29.67%	<div><div></div></div>	40	14	0
Total Votes Cast	182	100.00%	<div><div></div></div>	159	23	0
Contest Totals	194			167	27	0

### Retention Question 4 Alice Beck Dubow

Vote For 1

	TOTAL	VOTE %		Election Day	Absentee /Mail-in Ballots	Provisional
No	121	67.22%	<div><div></div></div>	112	9	0
Yes	59	32.78%	<div><div></div></div>	44	15	0
Total Votes Cast	180	100.00%	<div><div></div></div>	156	24	0
Contest Totals	194			167	27	0

### Retention Question 5 Michael H. Wojcik

Vote For 1

	TOTAL	VOTE %		Election Day	Absentee /Mail-in Ballots	Provisional
No	116	65.91%	<div><div></div></div>	107	9	0
Yes	60	34.09%	<div><div></div></div>	45	15	0
Total Votes Cast	176	100.00%	<div><div></div></div>	152	24	0
Contest Totals	194			167	27	0

Morris Township

Retention Question 6 George W. Wheeler						
Vote For 1						
	TOTAL	VOTE %		Election Day	Absentee /Mail-in Ballots	Provisional
Yes	142	77.17%	<div><div></div></div>	125	17	0
No	42	22.83%	<div><div></div></div>	36	6	0
Total Votes Cast	184	100.00%	<div><div></div></div>	161	23	0
Contest Totals	194			167	27	0

Nelson Township

Statistics	TOTAL	Election Day	Absentee /Mail-in Ballots	Provisional
Registered Voters - Total	348			
Ballots Cast - Total	119	106	13	0
Ballots Cast - Blank	0	0	0	0
Voter Turnout - Total	34.20%			

JUDGE OF THE SUPERIOR COURT  
Vote For 1

	TOTAL	VOTE %		Election Day	Absentee /Mail-in Ballots	Provisional
REP Maria Battista	81	69.23%	<div><div></div></div>	77	4	0
DEM Brandon Neuman	33	28.21%	<div><div></div></div>	24	9	0
LBR Daniel Wassmer	3	2.56%	<div><div></div></div>	3	0	0
Write-In Totals	0	0.00%	<div><div></div></div>	0	0	0
Not Assigned	0	0.00%	<div><div></div></div>	0	0	0
Total Votes Cast	117	100.00%	<div><div></div></div>	104	13	0
Contest Totals	119			106	13	0

JUDGE OF THE COMMONWEALTH COURT  
Vote For 1

	TOTAL	VOTE %		Election Day	Absentee /Mail-in Ballots	Provisional
REP Matt Wolford	84	71.79%	<div><div></div></div>	80	4	0
DEM Stella Tsai	33	28.21%	<div><div></div></div>	24	9	0
Write-In Totals	0	0.00%	<div><div></div></div>	0	0	0
Not Assigned	0	0.00%	<div><div></div></div>	0	0	0
Total Votes Cast	117	100.00%	<div><div></div></div>	104	13	0
Contest Totals	119			106	13	0

PROTHONOTARY AND CLERK OF COURTS  
Vote For 1

	TOTAL	VOTE %		Election Day	Absentee /Mail-in Ballots	Provisional
D/R Heather A Lundgren	106	98.15%	<div><div></div></div>	94	12	0
Write-In Totals	2	1.85%	<div><div></div></div>	2	0	0
Not Assigned	2	1.85%	<div><div></div></div>	2	0	0
Total Votes Cast	108	100.00%	<div><div></div></div>	96	12	0
Contest Totals	119			106	13	0

Nelson Township

SHERIFF						
Vote For 1						
	TOTAL	VOTE %		Election Day	Absentee /Mail-in Ballots	Provisional
D/R Frank Levindoski	105	99.06%	<div><div></div></div>	93	12	0
Write-In Totals	1	0.94%	<div><div></div></div>	1	0	0
Not Assigned	1	0.94%	<div><div></div></div>	1	0	0
Total Votes Cast	106	100.00%	<div><div></div></div>	94	12	0
Contest Totals	119			106	13	0

COUNTY TREASURER						
Vote For 1						
	TOTAL	VOTE %		Election Day	Absentee /Mail-in Ballots	Provisional
D/R Kera L Hackett	111	100.00%	<div><div></div></div>	99	12	0
Write-In Totals	0	0.00%	<div><div></div></div>	0	0	0
Not Assigned	0	0.00%	<div><div></div></div>	0	0	0
Total Votes Cast	111	100.00%	<div><div></div></div>	99	12	0
Contest Totals	119			106	13	0

SUPERVISOR Nelson Township 6yr						
Vote For 1						
	TOTAL	VOTE %		Election Day	Absentee /Mail-in Ballots	Provisional
REP Terri L Card	57	62.64%	<div><div></div></div>	52	5	0
Write-In Totals	34	37.36%	<div><div></div></div>	32	2	0
Not Assigned	34	37.36%	<div><div></div></div>	32	2	0
Total Votes Cast	91	100.00%	<div><div></div></div>	84	7	0
Contest Totals	119			106	13	0

AUDITOR Nelson Township 6yr						
Vote For 1						
	TOTAL	VOTE %		Election Day	Absentee /Mail-in Ballots	Provisional
Write-In: Deborah Chilson	4	66.67%	<div><div></div></div>	4	0	0
Write-In Totals	6	100.00%	<div><div></div></div>	6	0	0
Not Assigned	2	33.33%	<div><div></div></div>	2	0	0
Total Votes Cast	6	100.00%	<div><div></div></div>	6	0	0
Contest Totals	119			106	13	0



Nelson Township

AUDITOR Nelson Township 4yr  
Vote For 1

	TOTAL	VOTE %		Election Day	Absentee /Mail-in Ballots	Provisional
Write-In: Erica Chilson	4	57.14%	<div><div></div></div>	4	0	0
Write-In Totals	7	100.00%	<div><div></div></div>	7	0	0
Not Assigned	3	42.86%	<div><div></div></div>	3	0	0
Total Votes Cast	7	100.00%	<div><div></div></div>	7	0	0
Contest Totals	119			106	13	0

AUDITOR Nelson Township 2yr  
Vote For 1

	TOTAL	VOTE %		Election Day	Absentee /Mail-in Ballots	Provisional
Write-In: David Fritz	4	57.14%	<div><div></div></div>	4	0	0
Write-In Totals	7	100.00%	<div><div></div></div>	7	0	0
Not Assigned	3	42.86%	<div><div></div></div>	3	0	0
Total Votes Cast	7	100.00%	<div><div></div></div>	7	0	0
Contest Totals	119			106	13	0

TAX COLLECTOR Nelson Township  
Vote For 1

	TOTAL	VOTE %		Election Day	Absentee /Mail-in Ballots	Provisional
Write-In: Nancy Tubbs	1	33.33%	<div><div></div></div>	1	0	0
Write-In: Terri Card	1	33.33%	<div><div></div></div>	1	0	0
Write-In Totals	3	100.00%	<div><div></div></div>	3	0	0
Not Assigned	1	33.33%	<div><div></div></div>	1	0	0
Total Votes Cast	3	100.00%	<div><div></div></div>	3	0	0
Contest Totals	119			106	13	0

JUDGE OF ELECTION Nelson Township  
Vote For 1

	TOTAL	VOTE %		Election Day	Absentee /Mail-in Ballots	Provisional
REP Juanita Wheeler	101	100.00%	<div><div></div></div>	96	5	0
Write-In Totals	0	0.00%	<div><div></div></div>	0	0	0
Not Assigned	0	0.00%	<div><div></div></div>	0	0	0
Total Votes Cast	101	100.00%	<div><div></div></div>	96	5	0
Contest Totals	119			106	13	0

## Nelson Township

### INSPECTOR OF ELECTION Nelson Township

Vote For 1

	TOTAL	VOTE %		Election Day	Absentee /Mail-in Ballots	Provisional
REP Rebecca Colegrove	89	77.39%	<div><div></div></div>	83	6	0
DEM Priscilla Price	26	22.61%	<div><div></div></div>	20	6	0
Write-In Totals	0	0.00%	<div><div></div></div>	0	0	0
Not Assigned	0	0.00%	<div><div></div></div>	0	0	0
Total Votes Cast	115	100.00%	<div><div></div></div>	103	12	0
Contest Totals	119			106	13	0

### NTSD Region 2

Vote For 2

	TOTAL	VOTE %		Election Day	Absentee /Mail-in Ballots	Provisional
REP Allison Dhaene	77	56.20%	<div><div></div></div>	74	3	0
D/R Roderick E Butler	59	43.07%	<div><div></div></div>	48	11	0
Write-In Totals	1	0.73%	<div><div></div></div>	1	0	0
Not Assigned	1	0.73%	<div><div></div></div>	1	0	0
Total Votes Cast	137	100.00%	<div><div></div></div>	123	14	0
Contest Totals	238			212	26	0

### Retention Question 1 Christine Donohue

Vote For 1

	TOTAL	VOTE %		Election Day	Absentee /Mail-in Ballots	Provisional
No	66	58.41%	<div><div></div></div>	62	4	0
Yes	47	41.59%	<div><div></div></div>	38	9	0
Total Votes Cast	113	100.00%	<div><div></div></div>	100	13	0
Contest Totals	119			106	13	0

### Retention Question 2 Kevin M. Dougherty

Vote For 1

	TOTAL	VOTE %		Election Day	Absentee /Mail-in Ballots	Provisional
No	67	59.82%	<div><div></div></div>	63	4	0
Yes	45	40.18%	<div><div></div></div>	36	9	0
Total Votes Cast	112	100.00%	<div><div></div></div>	99	13	0
Contest Totals	119			106	13	0

### Retention Question 3 David Wecht

Vote For 1

	TOTAL	VOTE %		Election Day	Absentee /Mail-in Ballots	Provisional
No	68	60.71%	<div><div></div></div>	64	4	0
Yes	44	39.29%	<div><div></div></div>	35	9	0
Total Votes Cast	112	100.00%	<div><div></div></div>	99	13	0
Contest Totals	119			106	13	0

Nelson Township

Retention Question 4 Alice Beck Dubow  
Vote For 1

	TOTAL	VOTE %		Election Day	Absentee /Mail-in Ballots	Provisional
No	65	57.52%	<div><div></div></div>	61	4	0
Yes	48	42.48%	<div><div></div></div>	39	9	0
Total Votes Cast	113	100.00%	<div><div></div></div>	100	13	0
Contest Totals	119			106	13	0

Retention Question 5 Michael H. Wojcik  
Vote For 1

	TOTAL	VOTE %		Election Day	Absentee /Mail-in Ballots	Provisional
No	61	54.96%	<div><div></div></div>	57	4	0
Yes	50	45.04%	<div><div></div></div>	41	9	0
Total Votes Cast	111	100.00%	<div><div></div></div>	98	13	0
Contest Totals	119			106	13	0

Retention Question 6 George W. Wheeler  
Vote For 1

	TOTAL	VOTE %		Election Day	Absentee /Mail-in Ballots	Provisional
Yes	68	61.26%	<div><div></div></div>	60	8	0
No	43	38.74%	<div><div></div></div>	39	4	0
Total Votes Cast	111	100.00%	<div><div></div></div>	99	12	0
Contest Totals	119			106	13	0

Osceola Township

Statistics	TOTAL	Election Day	Absentee /Mail-in Ballots	Provisional
Registered Voters - Total	357			
Ballots Cast - Total	113	106	7	0
Ballots Cast - Blank	0	0	0	0
Voter Turnout - Total	31.65%			

JUDGE OF THE SUPERIOR COURT  
Vote For 1

	TOTAL	VOTE %		Election Day	Absentee /Mail-in Ballots	Provisional
REP Maria Battista	82	73.87%	<div><div></div></div>	79	3	0
DEM Brandon Neuman	25	22.52%	<div><div></div></div>	21	4	0
LBR Daniel Wassmer	4	3.60%	<div><div></div></div>	4	0	0
Write-In Totals	0	0.00%	<div><div></div></div>	0	0	0
Not Assigned	0	0.00%	<div><div></div></div>	0	0	0
Total Votes Cast	111	100.00%	<div><div></div></div>	104	7	0
Contest Totals	113			106	7	0

JUDGE OF THE COMMONWEALTH COURT  
Vote For 1

	TOTAL	VOTE %		Election Day	Absentee /Mail-in Ballots	Provisional
REP Matt Wolford	85	77.27%	<div><div></div></div>	82	3	0
DEM Stella Tsai	25	22.73%	<div><div></div></div>	21	4	0
Write-In Totals	0	0.00%	<div><div></div></div>	0	0	0
Not Assigned	0	0.00%	<div><div></div></div>	0	0	0
Total Votes Cast	110	100.00%	<div><div></div></div>	103	7	0
Contest Totals	113			106	7	0

PROTHONOTARY AND CLERK OF COURTS  
Vote For 1

	TOTAL	VOTE %		Election Day	Absentee /Mail-in Ballots	Provisional
D/R Heather A Lundgren	105	99.06%	<div><div></div></div>	99	6	0
Write-In Totals	1	0.94%	<div><div></div></div>	1	0	0
Not Assigned	1	0.94%	<div><div></div></div>	1	0	0
Total Votes Cast	106	100.00%	<div><div></div></div>	100	6	0
Contest Totals	113			106	7	0

Osceola Township

SHERIFF  
Vote For 1

	TOTAL	VOTE %		Election Day	Absentee /Mail-in Ballots	Provisional
D/R Frank Levindoski	107	99.07%	<div><div></div></div>	101	6	0
Write-In Totals	1	0.93%	<div><div></div></div>	1	0	0
Not Assigned	1	0.93%	<div><div></div></div>	1	0	0
Total Votes Cast	108	100.00%	<div><div></div></div>	102	6	0
Contest Totals	113			106	7	0

COUNTY TREASURER  
Vote For 1

	TOTAL	VOTE %		Election Day	Absentee /Mail-in Ballots	Provisional
D/R Kera L Hackett	106	100.00%	<div><div></div></div>	100	6	0
Write-In Totals	0	0.00%	<div><div></div></div>	0	0	0
Not Assigned	0	0.00%	<div><div></div></div>	0	0	0
Total Votes Cast	106	100.00%	<div><div></div></div>	100	6	0
Contest Totals	113			106	7	0

SUPERVISOR Osceola Township 6yr  
Vote For 1

	TOTAL	VOTE %		Election Day	Absentee /Mail-in Ballots	Provisional
CON Bob Goodrich	87	93.55%	<div><div></div></div>	80	7	0
Write-In Totals	6	6.45%	<div><div></div></div>	6	0	0
Not Assigned	6	6.45%	<div><div></div></div>	6	0	0
Total Votes Cast	93	100.00%	<div><div></div></div>	86	7	0
Contest Totals	113			106	7	0

AUDITOR Osceola Township 6yr  
Vote For 1

	TOTAL	VOTE %		Election Day	Absentee /Mail-in Ballots	Provisional
Write-In: Brenda Main	3	50.00%	<div><div></div></div>	3	0	0
Write-In Totals	6	100.00%	<div><div></div></div>	6	0	0
Not Assigned	3	50.00%	<div><div></div></div>	3	0	0
Total Votes Cast	6	100.00%	<div><div></div></div>	6	0	0
Contest Totals	113			106	7	0

## Osceola Township

### TAX COLLECTOR Osceola Township

Vote For 1

	TOTAL	VOTE %		Election Day	Absentee /Mail-in Ballots	Provisional
REP Jennifer Rumsey	98	100.00%	<div><div></div></div>	91	7	0
Write-In Totals	0	0.00%	<div><div></div></div>	0	0	0
Not Assigned	0	0.00%	<div><div></div></div>	0	0	0
Total Votes Cast	98	100.00%	<div><div></div></div>	91	7	0
Contest Totals	113			106	7	0

### JUDGE OF ELECTION Osceola Township

Vote For 1

	TOTAL	VOTE %		Election Day	Absentee /Mail-in Ballots	Provisional
Write-In: Kathy Tucker	1	14.29%	<div><div></div></div>	1	0	0
Write-In: Lisa Nelson	1	14.29%	<div><div></div></div>	1	0	0
Write-In: Melissa Slocum	1	14.29%	<div><div></div></div>	1	0	0
Write-In: Robin Moore	1	14.29%	<div><div></div></div>	1	0	0
Write-In Totals	7	100.00%	<div><div></div></div>	7	0	0
Not Assigned	3	42.86%	<div><div></div></div>	3	0	0
Total Votes Cast	7	100.00%	<div><div></div></div>	7	0	0
Contest Totals	113			106	7	0

### INSPECTOR OF ELECTION Osceola Township

Vote For 1

	TOTAL	VOTE %		Election Day	Absentee /Mail-in Ballots	Provisional
Write-In: Kathy Tucker	1	33.33%	<div><div></div></div>	1	0	0
Write-In: Lisa Nelson	1	33.33%	<div><div></div></div>	1	0	0
Write-In: Mary Brian	1	33.33%	<div><div></div></div>	1	0	0
Write-In Totals	3	100.00%	<div><div></div></div>	3	0	0
Not Assigned	0	0.00%	<div><div></div></div>	0	0	0
Total Votes Cast	3	100.00%	<div><div></div></div>	3	0	0
Contest Totals	113			106	7	0

### NTSD Region 2

Vote For 2

	TOTAL	VOTE %		Election Day	Absentee /Mail-in Ballots	Provisional
REP Allison Dhaene	78	54.93%	<div><div></div></div>	74	4	0
D/R Roderick E Butler	63	44.37%	<div><div></div></div>	57	6	0
Write-In Totals	1	0.70%	<div><div></div></div>	1	0	0
Not Assigned	1	0.70%	<div><div></div></div>	1	0	0
Total Votes Cast	142	100.00%	<div><div></div></div>	132	10	0
Contest Totals	226			212	14	0

Osceola Township

Retention Question 1 Christine Donohue  
Vote For 1

	TOTAL	VOTE %		Election Day	Absentee /Mail-in Ballots	Provisional
No	72	67.29%	<div><div></div></div>	70	2	0
Yes	35	32.71%	<div><div></div></div>	31	4	0
Total Votes Cast	107	100.00%	<div><div></div></div>	101	6	0
Contest Totals	113			106	7	0

Retention Question 2 Kevin M. Dougherty  
Vote For 1

	TOTAL	VOTE %		Election Day	Absentee /Mail-in Ballots	Provisional
No	69	65.09%	<div><div></div></div>	67	2	0
Yes	37	34.91%	<div><div></div></div>	33	4	0
Total Votes Cast	106	100.00%	<div><div></div></div>	100	6	0
Contest Totals	113			106	7	0

Retention Question 3 David Wecht  
Vote For 1

	TOTAL	VOTE %		Election Day	Absentee /Mail-in Ballots	Provisional
No	71	65.74%	<div><div></div></div>	69	2	0
Yes	37	34.26%	<div><div></div></div>	33	4	0
Total Votes Cast	108	100.00%	<div><div></div></div>	102	6	0
Contest Totals	113			106	7	0

Retention Question 4 Alice Beck Dubow  
Vote For 1

	TOTAL	VOTE %		Election Day	Absentee /Mail-in Ballots	Provisional
No	67	65.69%	<div><div></div></div>	64	3	0
Yes	35	34.31%	<div><div></div></div>	32	3	0
Total Votes Cast	102	100.00%	<div><div></div></div>	96	6	0
Contest Totals	113			106	7	0

Retention Question 5 Michael H. Wojcik  
Vote For 1

	TOTAL	VOTE %		Election Day	Absentee /Mail-in Ballots	Provisional
No	69	66.35%	<div><div></div></div>	67	2	0
Yes	35	33.65%	<div><div></div></div>	31	4	0
Total Votes Cast	104	100.00%	<div><div></div></div>	98	6	0
Contest Totals	113			106	7	0

Osceola Township

Retention Question 6 George W. Wheeler						
Vote For 1						
	TOTAL	VOTE %		Election Day	Absentee /Mail-in Ballots	Provisional
No	57	53.77%	<div><div></div></div>	53	4	0
Yes	49	46.23%	<div><div></div></div>	46	3	0
Total Votes Cast	106	100.00%	<div><div></div></div>	99	7	0
Contest Totals	113			106	7	0



Putnam Township

Statistics	TOTAL	Election Day	Absentee /Mail-in Ballots	Provisional
Registered Voters - Total	252			
Ballots Cast - Total	105	95	10	0
Ballots Cast - Blank	0	0	0	0
Voter Turnout - Total	41.67%			

JUDGE OF THE SUPERIOR COURT  
Vote For 1

	TOTAL	VOTE %		Election Day	Absentee /Mail-in Ballots	Provisional
REP Maria Battista	62	63.27%	<div><div></div></div>	58	4	0
DEM Brandon Neuman	34	34.69%	<div><div></div></div>	28	6	0
LBR Daniel Wassmer	2	2.04%	<div><div></div></div>	2	0	0
Write-In Totals	0	0.00%	<div><div></div></div>	0	0	0
Not Assigned	0	0.00%	<div><div></div></div>	0	0	0
Total Votes Cast	98	100.00%	<div><div></div></div>	88	10	0
Contest Totals	105			95	10	0

JUDGE OF THE COMMONWEALTH COURT  
Vote For 1

	TOTAL	VOTE %		Election Day	Absentee /Mail-in Ballots	Provisional
REP Matt Wolford	64	66.67%	<div><div></div></div>	59	5	0
DEM Stella Tsai	32	33.33%	<div><div></div></div>	27	5	0
Write-In Totals	0	0.00%	<div><div></div></div>	0	0	0
Not Assigned	0	0.00%	<div><div></div></div>	0	0	0
Total Votes Cast	96	100.00%	<div><div></div></div>	86	10	0
Contest Totals	105			95	10	0

PROTHONOTARY AND CLERK OF COURTS  
Vote For 1

	TOTAL	VOTE %		Election Day	Absentee /Mail-in Ballots	Provisional
D/R Heather A Lundgren	74	84.09%	<div><div></div></div>	64	10	0
Write-In Totals	14	15.91%	<div><div></div></div>	14	0	0
Not Assigned	14	15.91%	<div><div></div></div>	14	0	0
Total Votes Cast	88	100.00%	<div><div></div></div>	78	10	0
Contest Totals	105			95	10	0

Putnam Township

SHERIFF						
Vote For 1						
	TOTAL	VOTE %		Election Day	Absentee /Mail-in Ballots	Provisional
D/R Frank Levindoski	95	98.96%	<div><div></div></div>	85	10	0
Write-In Totals	1	1.04%	<div><div></div></div>	1	0	0
Not Assigned	1	1.04%	<div><div></div></div>	1	0	0
Total Votes Cast	96	100.00%	<div><div></div></div>	86	10	0
Contest Totals	105			95	10	0

COUNTY TREASURER						
Vote For 1						
	TOTAL	VOTE %		Election Day	Absentee /Mail-in Ballots	Provisional
D/R Kera L Hackett	87	100.00%	<div><div></div></div>	77	10	0
Write-In Totals	0	0.00%	<div><div></div></div>	0	0	0
Not Assigned	0	0.00%	<div><div></div></div>	0	0	0
Total Votes Cast	87	100.00%	<div><div></div></div>	77	10	0
Contest Totals	105			95	10	0

MAGISTERIAL DISTRICT JUDGE 04-3-03						
Vote For 1						
	TOTAL	VOTE %		Election Day	Absentee /Mail-in Ballots	Provisional
D/R Tiffany L Cummings	84	97.67%	<div><div></div></div>	74	10	0
Write-In Totals	2	2.33%	<div><div></div></div>	2	0	0
Not Assigned	2	2.33%	<div><div></div></div>	2	0	0
Total Votes Cast	86	100.00%	<div><div></div></div>	76	10	0
Contest Totals	105			95	10	0

SUPERVISOR Putnam Township 6yr						
Vote For 1						
	TOTAL	VOTE %		Election Day	Absentee /Mail-in Ballots	Provisional
Write-In: Charles Irwin	6	75.00%	<div><div></div></div>	6	0	0
Write-In Totals	8	100.00%	<div><div></div></div>	8	0	0
Not Assigned	2	25.00%	<div><div></div></div>	2	0	0
Total Votes Cast	8	100.00%	<div><div></div></div>	8	0	0
Contest Totals	105			95	10	0

AUDITOR Putnam Township 6yr						
Vote For 1						
	TOTAL	VOTE %		Election Day	Absentee /Mail-in Ballots	Provisional
Write-In Totals	0			0	0	0
Not Assigned	0			0	0	0
Total Votes Cast	0			0	0	0
Contest Totals	105			95	10	0

## Putnam Township

### AUDITOR Putnam Township 4yr

Vote For 1

	TOTAL	VOTE %		Election Day	Absentee /Mail-in Ballots	Provisional
Write-In Totals	0			0	0	0
Not Assigned	0			0	0	0
Total Votes Cast	0			0	0	0
Contest Totals	105			95	10	0

### AUDITOR Putnam Township 2yr

Vote For 1

	TOTAL	VOTE %		Election Day	Absentee /Mail-in Ballots	Provisional
Write-In Totals	1	100.00%	<div></div>	0	1	0
Not Assigned	1	100.00%	<div></div>	0	1	0
Total Votes Cast	1	100.00%	<div></div>	0	1	0
Contest Totals	105			95	10	0

### TAX COLLECTOR Putnam Township

Vote For 1

	TOTAL	VOTE %		Election Day	Absentee /Mail-in Ballots	Provisional
Write-In: Teresa Senchur	2	100.00%	<div></div>	1	1	0
Write-In Totals	2	100.00%	<div></div>	1	1	0
Not Assigned	0	0.00%	<div></div>	0	0	0
Total Votes Cast	2	100.00%	<div></div>	1	1	0
Contest Totals	105			95	10	0

### JUDGE OF ELECTION Putnam Township

Vote For 1

	TOTAL	VOTE %		Election Day	Absentee /Mail-in Ballots	Provisional
REP Laura Weiskopff	85	98.84%	<div></div>	77	8	0
Write-In Totals	1	1.16%	<div></div>	1	0	0
Not Assigned	1	1.16%	<div></div>	1	0	0
Total Votes Cast	86	100.00%	<div></div>	78	8	0
Contest Totals	105			95	10	0

### INSPECTOR OF ELECTION Putnam Township

Vote For 1

	TOTAL	VOTE %		Election Day	Absentee /Mail-in Ballots	Provisional
REP Elizabeth Smith	90	98.90%	<div></div>	82	8	0
Write-In Totals	1	1.10%	<div></div>	1	0	0
Not Assigned	1	1.10%	<div></div>	1	0	0
Total Votes Cast	91	100.00%	<div></div>	83	8	0
Contest Totals	105			95	10	0

## Putnam Township

### STSD Region 2

Vote For 2

	TOTAL	VOTE %		Election Day	Absentee /Mail-in Ballots	Provisional
DEM Michael Casselberry	61	32.11%	<div><div></div></div>	56	5	0
DEM Janie M. Hilfiger	59	31.05%	<div><div></div></div>	55	4	0
REP James D Kreger	42	22.11%	<div><div></div></div>	36	6	0
REP Kyle Heyler	27	14.21%	<div><div></div></div>	23	4	0
Write-In Totals	1	0.53%	<div><div></div></div>	1	0	0
Not Assigned	1	0.53%	<div><div></div></div>	1	0	0
Total Votes Cast	190	100.00%	<div><div></div></div>	171	19	0
Contest Totals	210			190	20	0

### Retention Question 1 Christine Donohue

Vote For 1

	TOTAL	VOTE %		Election Day	Absentee /Mail-in Ballots	Provisional
No	52	56.52%	<div><div></div></div>	45	7	0
Yes	40	43.48%	<div><div></div></div>	37	3	0
Total Votes Cast	92	100.00%	<div><div></div></div>	82	10	0
Contest Totals	105			95	10	0

### Retention Question 2 Kevin M. Dougherty

Vote For 1

	TOTAL	VOTE %		Election Day	Absentee /Mail-in Ballots	Provisional
No	51	54.26%	<div><div></div></div>	45	6	0
Yes	43	45.74%	<div><div></div></div>	39	4	0
Total Votes Cast	94	100.00%	<div><div></div></div>	84	10	0
Contest Totals	105			95	10	0

### Retention Question 3 David Wecht

Vote For 1

	TOTAL	VOTE %		Election Day	Absentee /Mail-in Ballots	Provisional
No	52	56.52%	<div><div></div></div>	46	6	0
Yes	40	43.48%	<div><div></div></div>	36	4	0
Total Votes Cast	92	100.00%	<div><div></div></div>	82	10	0
Contest Totals	105			95	10	0

### Retention Question 4 Alice Beck Dubow

Vote For 1

	TOTAL	VOTE %		Election Day	Absentee /Mail-in Ballots	Provisional
No	51	56.04%	<div><div></div></div>	44	7	0
Yes	40	43.96%	<div><div></div></div>	37	3	0
Total Votes Cast	91	100.00%	<div><div></div></div>	81	10	0
Contest Totals	105			95	10	0

Putnam Township

Retention Question 5 Michael H. Wojcik						
Vote For 1						
	TOTAL	VOTE %		Election Day	Absentee /Mail-in Ballots	Provisional
Yes	46	50.00%	<div><div></div></div>	42	4	0
No	46	50.00%	<div><div></div></div>	40	6	0
Total Votes Cast	92	100.00%	<div><div></div></div>	82	10	0
Contest Totals	105			95	10	0

Retention Question 6 George W. Wheeler						
Vote For 1						
	TOTAL	VOTE %		Election Day	Absentee /Mail-in Ballots	Provisional
Yes	66	68.75%	<div><div></div></div>	61	5	0
No	30	31.25%	<div><div></div></div>	25	5	0
Total Votes Cast	96	100.00%	<div><div></div></div>	86	10	0
Contest Totals	105			95	10	0

Richmond Township

Statistics	TOTAL	Election Day	Absentee /Mail-in Ballots	Provisional
Registered Voters - Total	1,554			
Ballots Cast - Total	619	494	125	0
Ballots Cast - Blank	1	1	0	0
Voter Turnout - Total	39.83%			

JUDGE OF THE SUPERIOR COURT  
Vote For 1

	TOTAL	VOTE %		Election Day	Absentee /Mail-in Ballots	Provisional
REP Maria Battista	431	71.71%	<div><div></div></div>	371	60	0
DEM Brandon Neuman	162	26.96%	<div><div></div></div>	103	59	0
LBR Daniel Wassmer	7	1.16%	<div><div></div></div>	5	2	0
Write-In Totals	1	0.17%	<div><div></div></div>	1	0	0
Not Assigned	1	0.17%	<div><div></div></div>	1	0	0
Total Votes Cast	601	100.00%	<div><div></div></div>	480	121	0
Contest Totals	619			494	125	0

JUDGE OF THE COMMONWEALTH COURT  
Vote For 1

	TOTAL	VOTE %		Election Day	Absentee /Mail-in Ballots	Provisional
REP Matt Wolford	440	72.85%	<div><div></div></div>	379	61	0
DEM Stella Tsai	164	27.15%	<div><div></div></div>	104	60	0
Write-In Totals	0	0.00%	<div><div></div></div>	0	0	0
Not Assigned	0	0.00%	<div><div></div></div>	0	0	0
Total Votes Cast	604	100.00%	<div><div></div></div>	483	121	0
Contest Totals	619			494	125	0

PROTHONOTARY AND CLERK OF COURTS  
Vote For 1

	TOTAL	VOTE %		Election Day	Absentee /Mail-in Ballots	Provisional
D/R Heather A Lundgren	492	86.77%	<div><div></div></div>	389	103	0
Write-In Totals	75	13.23%	<div><div></div></div>	62	13	0
Not Assigned	75	13.23%	<div><div></div></div>	62	13	0
Total Votes Cast	567	100.00%	<div><div></div></div>	451	116	0
Contest Totals	619			494	125	0

## Richmond Township

### SHERIFF

Vote For 1

	TOTAL	VOTE %		Election Day	Absentee /Mail-in Ballots	Provisional
D/R Frank Levindoski	571	99.13%	<div><div></div></div>	455	116	0
Write-In Totals	5	0.87%	<div><div></div></div>	4	1	0
Not Assigned	5	0.87%	<div><div></div></div>	4	1	0
Total Votes Cast	576	100.00%	<div><div></div></div>	459	117	0
Contest Totals	619			494	125	0

### COUNTY TREASURER

Vote For 1

	TOTAL	VOTE %		Election Day	Absentee /Mail-in Ballots	Provisional
D/R Kera L Hackett	550	99.64%	<div><div></div></div>	438	112	0
Write-In Totals	2	0.36%	<div><div></div></div>	2	0	0
Not Assigned	2	0.36%	<div><div></div></div>	2	0	0
Total Votes Cast	552	100.00%	<div><div></div></div>	440	112	0
Contest Totals	619			494	125	0

### MAGISTERIAL DISTRICT JUDGE 04-3-03

Vote For 1

	TOTAL	VOTE %		Election Day	Absentee /Mail-in Ballots	Provisional
D/R Tiffany L Cummings	547	98.20%	<div><div></div></div>	435	112	0
Write-In Totals	10	1.80%	<div><div></div></div>	10	0	0
Not Assigned	10	1.80%	<div><div></div></div>	10	0	0
Total Votes Cast	557	100.00%	<div><div></div></div>	445	112	0
Contest Totals	619			494	125	0

### SUPERVISOR Richmond Township 6yr

Vote For 1

	TOTAL	VOTE %		Election Day	Absentee /Mail-in Ballots	Provisional
REP Jeffrey Martin	535	99.07%	<div><div></div></div>	437	98	0
Write-In Totals	5	0.93%	<div><div></div></div>	5	0	0
Not Assigned	5	0.93%	<div><div></div></div>	5	0	0
Total Votes Cast	540	100.00%	<div><div></div></div>	442	98	0
Contest Totals	619			494	125	0

## Richmond Township

### AUDITOR Richmond Township 6yr

Vote For 1

	TOTAL	VOTE %		Election Day	Absentee /Mail-in Ballots	Provisional
Write-In: Vanessa Caswell	22	46.81%	<div><div></div></div>	22	0	0
Write-In Totals	47	100.00%	<div><div></div></div>	45	2	0
Not Assigned	25	53.19%	<div><div></div></div>	23	2	0
Total Votes Cast	47	100.00%	<div><div></div></div>	45	2	0
Contest Totals	619			494	125	0

### TAX COLLECTOR Richmond Township

Vote For 1

	TOTAL	VOTE %		Election Day	Absentee /Mail-in Ballots	Provisional
REP Denise J Long	556	99.82%	<div><div></div></div>	453	103	0
Write-In Totals	1	0.18%	<div><div></div></div>	1	0	0
Not Assigned	1	0.18%	<div><div></div></div>	1	0	0
Total Votes Cast	557	100.00%	<div><div></div></div>	454	103	0
Contest Totals	619			494	125	0

### JUDGE OF ELECTION Richmond Township

Vote For 1

	TOTAL	VOTE %		Election Day	Absentee /Mail-in Ballots	Provisional
REP Deborah J Calkins	563	99.82%	<div><div></div></div>	463	100	0
Write-In Totals	1	0.18%	<div><div></div></div>	1	0	0
Not Assigned	1	0.18%	<div><div></div></div>	1	0	0
Total Votes Cast	564	100.00%	<div><div></div></div>	464	100	0
Contest Totals	619			494	125	0

### INSPECTOR OF ELECTION Richmond Township

Vote For 1

	TOTAL	VOTE %		Election Day	Absentee /Mail-in Ballots	Provisional
REP Cheryl A Clarke	419	68.58%	<div><div></div></div>	362	57	0
DEM Susan Coole	192	31.42%	<div><div></div></div>	125	67	0
Write-In Totals	0	0.00%	<div><div></div></div>	0	0	0
Not Assigned	0	0.00%	<div><div></div></div>	0	0	0
Total Votes Cast	611	100.00%	<div><div></div></div>	487	124	0
Contest Totals	619			494	125	0



## Richmond Township

### STSD Region 3

Vote For 1

	TOTAL	VOTE %		Election Day	Absentee /Mail-in Ballots	Provisional
REP Kristin VanLoon	389	64.30%	<div><div></div></div>	329	60	0
DEM James L Farrer	213	35.21%	<div><div></div></div>	150	63	0
Write-In Totals	3	0.50%	<div><div></div></div>	3	0	0
Not Assigned	3	0.50%	<div><div></div></div>	3	0	0
Total Votes Cast	605	100.00%	<div><div></div></div>	482	123	0
Contest Totals	619			494	125	0

### Retention Question 1 Christine Donohue

Vote For 1

	TOTAL	VOTE %		Election Day	Absentee /Mail-in Ballots	Provisional
No	334	58.09%	<div><div></div></div>	291	43	0
Yes	241	41.91%	<div><div></div></div>	167	74	0
Total Votes Cast	575	100.00%	<div><div></div></div>	458	117	0
Contest Totals	619			494	125	0

### Retention Question 2 Kevin M. Dougherty

Vote For 1

	TOTAL	VOTE %		Election Day	Absentee /Mail-in Ballots	Provisional
No	337	59.02%	<div><div></div></div>	293	44	0
Yes	234	40.98%	<div><div></div></div>	162	72	0
Total Votes Cast	571	100.00%	<div><div></div></div>	455	116	0
Contest Totals	619			494	125	0

### Retention Question 3 David Wecht

Vote For 1

	TOTAL	VOTE %		Election Day	Absentee /Mail-in Ballots	Provisional
No	338	59.09%	<div><div></div></div>	295	43	0
Yes	234	40.91%	<div><div></div></div>	161	73	0
Total Votes Cast	572	100.00%	<div><div></div></div>	456	116	0
Contest Totals	619			494	125	0

### Retention Question 4 Alice Beck Dubow

Vote For 1

	TOTAL	VOTE %		Election Day	Absentee /Mail-in Ballots	Provisional
No	318	55.89%	<div><div></div></div>	277	41	0
Yes	251	44.11%	<div><div></div></div>	178	73	0
Total Votes Cast	569	100.00%	<div><div></div></div>	455	114	0
Contest Totals	619			494	125	0

Richmond Township

Retention Question 5 Michael H. Wojcik						
Vote For 1						
	TOTAL	VOTE %		Election Day	Absentee /Mail-in Ballots	Provisional
No	298	52.74%	<div><div></div></div>	262	36	0
Yes	267	47.26%	<div><div></div></div>	187	80	0
Total Votes Cast	565	100.00%	<div><div></div></div>	449	116	0
Contest Totals	619			494	125	0

Retention Question 6 George W. Wheeler						
Vote For 1						
	TOTAL	VOTE %		Election Day	Absentee /Mail-in Ballots	Provisional
Yes	425	74.17%	<div><div></div></div>	338	87	0
No	148	25.83%	<div><div></div></div>	121	27	0
Total Votes Cast	573	100.00%	<div><div></div></div>	459	114	0
Contest Totals	619			494	125	0

Roseville Borough

Statistics	TOTAL	Election Day	Absentee /Mail-in Ballots	Provisional
Registered Voters - Total	106			
Ballots Cast - Total	42	39	3	0
Ballots Cast - Blank	0	0	0	0
Voter Turnout - Total	39.62%			

JUDGE OF THE SUPERIOR COURT  
Vote For 1

	TOTAL	VOTE %		Election Day	Absentee /Mail-in Ballots	Provisional
REP Maria Battista	31	73.81%	<div><div></div></div>	31	0	0
DEM Brandon Neuman	11	26.19%	<div><div></div></div>	8	3	0
LBR Daniel Wassmer	0	0.00%	<div><div></div></div>	0	0	0
Write-In Totals	0	0.00%	<div><div></div></div>	0	0	0
Not Assigned	0	0.00%	<div><div></div></div>	0	0	0
Total Votes Cast	42	100.00%	<div><div></div></div>	39	3	0
Contest Totals	42			39	3	0

JUDGE OF THE COMMONWEALTH COURT  
Vote For 1

	TOTAL	VOTE %		Election Day	Absentee /Mail-in Ballots	Provisional
REP Matt Wolford	31	73.81%	<div><div></div></div>	31	0	0
DEM Stella Tsai	11	26.19%	<div><div></div></div>	8	3	0
Write-In Totals	0	0.00%	<div><div></div></div>	0	0	0
Not Assigned	0	0.00%	<div><div></div></div>	0	0	0
Total Votes Cast	42	100.00%	<div><div></div></div>	39	3	0
Contest Totals	42			39	3	0

PROTHONOTARY AND CLERK OF COURTS  
Vote For 1

	TOTAL	VOTE %		Election Day	Absentee /Mail-in Ballots	Provisional
D/R Heather A Lundgren	34	87.18%	<div><div></div></div>	31	3	0
Write-In Totals	5	12.82%	<div><div></div></div>	5	0	0
Not Assigned	5	12.82%	<div><div></div></div>	5	0	0
Total Votes Cast	39	100.00%	<div><div></div></div>	36	3	0
Contest Totals	42			39	3	0

Roseville Borough

SHERIFF						
Vote For 1						
	TOTAL	VOTE %		Election Day	Absentee /Mail-in Ballots	Provisional
D/R Frank Levindoski	42	100.00%	<div><div></div></div>	39	3	0
Write-In Totals	0	0.00%	<div><div></div></div>	0	0	0
Not Assigned	0	0.00%	<div><div></div></div>	0	0	0
Total Votes Cast	42	100.00%	<div><div></div></div>	39	3	0
Contest Totals	42			39	3	0

COUNTY TREASURER						
Vote For 1						
	TOTAL	VOTE %		Election Day	Absentee /Mail-in Ballots	Provisional
D/R Kera L Hackett	38	100.00%	<div><div></div></div>	36	2	0
Write-In Totals	0	0.00%	<div><div></div></div>	0	0	0
Not Assigned	0	0.00%	<div><div></div></div>	0	0	0
Total Votes Cast	38	100.00%	<div><div></div></div>	36	2	0
Contest Totals	42			39	3	0

MAGISTERIAL DISTRICT JUDGE 04-3-03						
Vote For 1						
	TOTAL	VOTE %		Election Day	Absentee /Mail-in Ballots	Provisional
D/R Tiffany L Cummings	38	100.00%	<div><div></div></div>	35	3	0
Write-In Totals	0	0.00%	<div><div></div></div>	0	0	0
Not Assigned	0	0.00%	<div><div></div></div>	0	0	0
Total Votes Cast	38	100.00%	<div><div></div></div>	35	3	0
Contest Totals	42			39	3	0

MAYOR Roseville Borough						
Vote For 1						
	TOTAL	VOTE %		Election Day	Absentee /Mail-in Ballots	Provisional
Write-In: Jeffery Kennedy	9	81.82%	<div><div></div></div>	9	0	0
Write-In Totals	11	100.00%	<div><div></div></div>	11	0	0
Not Assigned	2	18.18%	<div><div></div></div>	2	0	0
Total Votes Cast	11	100.00%	<div><div></div></div>	11	0	0
Contest Totals	42			39	3	0

## Roseville Borough

### MEMBER OF COUNCIL Roseville Borough 4yr

Vote For 3

	TOTAL	VOTE %		Election Day	Absentee /Mail-in Ballots	Provisional
REP Franklin Pilling	35	36.84%	<div><div></div></div>	34	1	0
REP Dale McKay	30	31.58%	<div><div></div></div>	30	0	0
REP Michael Bergstrom	28	29.47%	<div><div></div></div>	27	1	0
Write-In Totals	2	2.11%	<div><div></div></div>	2	0	0
Not Assigned	2	2.11%	<div><div></div></div>	2	0	0
Total Votes Cast	95	100.00%	<div><div></div></div>	93	2	0
Contest Totals	126			117	9	0

### AUDITOR Roseville Borough 6yr

Vote For 1

	TOTAL	VOTE %		Election Day	Absentee /Mail-in Ballots	Provisional
Write-In: Renee Pratt	5	71.43%	<div><div></div></div>	5	0	0
Write-In Totals	7	100.00%	<div><div></div></div>	7	0	0
Not Assigned	2	28.57%	<div><div></div></div>	2	0	0
Total Votes Cast	7	100.00%	<div><div></div></div>	7	0	0
Contest Totals	42			39	3	0

### TAX COLLECTOR Roseville Borough

Vote For 1

	TOTAL	VOTE %		Election Day	Absentee /Mail-in Ballots	Provisional
Write-In Totals	2	100.00%	<div><div></div></div>	2	0	0
Not Assigned	2	100.00%	<div><div></div></div>	2	0	0
Total Votes Cast	2	100.00%	<div><div></div></div>	2	0	0
Contest Totals	42			39	3	0

### JUDGE OF ELECTION Roseville Borough

Vote For 1

	TOTAL	VOTE %		Election Day	Absentee /Mail-in Ballots	Provisional
DEM Donna Wilson	35	100.00%	<div><div></div></div>	32	3	0
Write-In Totals	0	0.00%	<div><div></div></div>	0	0	0
Not Assigned	0	0.00%	<div><div></div></div>	0	0	0
Total Votes Cast	35	100.00%	<div><div></div></div>	32	3	0
Contest Totals	42			39	3	0

## Roseville Borough

### INSPECTOR OF ELECTION Roseville Borough

Vote For 1

	TOTAL	VOTE %		Election Day	Absentee /Mail-in Ballots	Provisional
REP Lori Jo Colon	22	53.66%	<div><div></div></div>	22	0	0
DEM Renee Pratt	19	46.34%	<div><div></div></div>	16	3	0
Write-In Totals	0	0.00%	<div><div></div></div>	0	0	0
Not Assigned	0	0.00%	<div><div></div></div>	0	0	0
Total Votes Cast	41	100.00%	<div><div></div></div>	38	3	0
Contest Totals	42			39	3	0

### STSD Region 2

Vote For 2

	TOTAL	VOTE %		Election Day	Absentee /Mail-in Ballots	Provisional
REP James D Kreger	28	34.15%	<div><div></div></div>	28	0	0
REP Kyle Heyler	28	34.15%	<div><div></div></div>	28	0	0
DEM Michael Casselberry	13	15.85%	<div><div></div></div>	10	3	0
DEM Janie M. Hilfiger	12	14.63%	<div><div></div></div>	9	3	0
Write-In Totals	1	1.22%	<div><div></div></div>	1	0	0
Not Assigned	1	1.22%	<div><div></div></div>	1	0	0
Total Votes Cast	82	100.00%	<div><div></div></div>	76	6	0
Contest Totals	84			78	6	0

### Retention Question 1 Christine Donohue

Vote For 1

	TOTAL	VOTE %		Election Day	Absentee /Mail-in Ballots	Provisional
No	24	63.16%	<div><div></div></div>	24	0	0
Yes	14	36.84%	<div><div></div></div>	11	3	0
Total Votes Cast	38	100.00%	<div><div></div></div>	35	3	0
Contest Totals	42			39	3	0

### Retention Question 2 Kevin M. Dougherty

Vote For 1

	TOTAL	VOTE %		Election Day	Absentee /Mail-in Ballots	Provisional
No	23	60.53%	<div><div></div></div>	23	0	0
Yes	15	39.47%	<div><div></div></div>	12	3	0
Total Votes Cast	38	100.00%	<div><div></div></div>	35	3	0
Contest Totals	42			39	3	0

Roseville Borough

Retention Question 3 David Wecht  
Vote For 1

	TOTAL	VOTE %		Election Day	Absentee /Mail-in Ballots	Provisional
No	23	60.53%	<div><div></div></div>	23	0	0
Yes	15	39.47%	<div><div></div></div>	12	3	0
Total Votes Cast	38	100.00%	<div><div></div></div>	35	3	0
Contest Totals	42			39	3	0

Retention Question 4 Alice Beck Dubow  
Vote For 1

	TOTAL	VOTE %		Election Day	Absentee /Mail-in Ballots	Provisional
No	22	57.89%	<div><div></div></div>	22	0	0
Yes	16	42.11%	<div><div></div></div>	13	3	0
Total Votes Cast	38	100.00%	<div><div></div></div>	35	3	0
Contest Totals	42			39	3	0

Retention Question 5 Michael H. Wojcik  
Vote For 1

	TOTAL	VOTE %		Election Day	Absentee /Mail-in Ballots	Provisional
No	21	55.26%	<div><div></div></div>	21	0	0
Yes	17	44.74%	<div><div></div></div>	14	3	0
Total Votes Cast	38	100.00%	<div><div></div></div>	35	3	0
Contest Totals	42			39	3	0

Retention Question 6 George W. Wheeler  
Vote For 1

	TOTAL	VOTE %		Election Day	Absentee /Mail-in Ballots	Provisional
Yes	23	60.53%	<div><div></div></div>	21	2	0
No	15	39.47%	<div><div></div></div>	14	1	0
Total Votes Cast	38	100.00%	<div><div></div></div>	35	3	0
Contest Totals	42			39	3	0

Rutland Township

Statistics	TOTAL	Election Day	Absentee /Mail-in Ballots	Provisional
Registered Voters - Total	563			
Ballots Cast - Total	220	194	26	0
Ballots Cast - Blank	0	0	0	0
Voter Turnout - Total	39.08%			

JUDGE OF THE SUPERIOR COURT  
Vote For 1

	TOTAL	VOTE %		Election Day	Absentee /Mail-in Ballots	Provisional
REP Maria Battista	148	69.81%	<div><div></div></div>	130	18	0
DEM Brandon Neuman	57	26.89%	<div><div></div></div>	50	7	0
LBR Daniel Wassmer	7	3.30%	<div><div></div></div>	6	1	0
Write-In Totals	0	0.00%	<div><div></div></div>	0	0	0
Not Assigned	0	0.00%	<div><div></div></div>	0	0	0
Total Votes Cast	212	100.00%	<div><div></div></div>	186	26	0
Contest Totals	220			194	26	0

JUDGE OF THE COMMONWEALTH COURT  
Vote For 1

	TOTAL	VOTE %		Election Day	Absentee /Mail-in Ballots	Provisional
REP Matt Wolford	152	71.70%	<div><div></div></div>	133	19	0
DEM Stella Tsai	60	28.30%	<div><div></div></div>	53	7	0
Write-In Totals	0	0.00%	<div><div></div></div>	0	0	0
Not Assigned	0	0.00%	<div><div></div></div>	0	0	0
Total Votes Cast	212	100.00%	<div><div></div></div>	186	26	0
Contest Totals	220			194	26	0

PROTHONOTARY AND CLERK OF COURTS  
Vote For 1

	TOTAL	VOTE %		Election Day	Absentee /Mail-in Ballots	Provisional
D/R Heather A Lundgren	153	81.82%	<div><div></div></div>	130	23	0
Write-In Totals	34	18.18%	<div><div></div></div>	33	1	0
Not Assigned	34	18.18%	<div><div></div></div>	33	1	0
Total Votes Cast	187	100.00%	<div><div></div></div>	163	24	0
Contest Totals	220			194	26	0



## Rutland Township

### SHERIFF

Vote For 1

	TOTAL	VOTE %		Election Day	Absentee /Mail-in Ballots	Provisional
D/R Frank Levindoski	202	99.51%	<div><div></div></div>	179	23	0
Write-In Totals	1	0.49%	<div><div></div></div>	1	0	0
Not Assigned	1	0.49%	<div><div></div></div>	1	0	0
Total Votes Cast	203	100.00%	<div><div></div></div>	180	23	0
Contest Totals	220			194	26	0

### COUNTY TREASURER

Vote For 1

	TOTAL	VOTE %		Election Day	Absentee /Mail-in Ballots	Provisional
D/R Kera L Hackett	189	100.00%	<div><div></div></div>	167	22	0
Write-In Totals	0	0.00%	<div><div></div></div>	0	0	0
Not Assigned	0	0.00%	<div><div></div></div>	0	0	0
Total Votes Cast	189	100.00%	<div><div></div></div>	167	22	0
Contest Totals	220			194	26	0

### MAGISTERIAL DISTRICT JUDGE 04-3-03

Vote For 1

	TOTAL	VOTE %		Election Day	Absentee /Mail-in Ballots	Provisional
D/R Tiffany L Cummings	191	99.48%	<div><div></div></div>	170	21	0
Write-In Totals	1	0.52%	<div><div></div></div>	1	0	0
Not Assigned	1	0.52%	<div><div></div></div>	1	0	0
Total Votes Cast	192	100.00%	<div><div></div></div>	171	21	0
Contest Totals	220			194	26	0

### SUPERVISOR Rutland Township 6yr

Vote For 1

	TOTAL	VOTE %		Election Day	Absentee /Mail-in Ballots	Provisional
REP Keith Robbins	173	95.05%	<div><div></div></div>	155	18	0
Write-In Totals	9	4.95%	<div><div></div></div>	8	1	0
Not Assigned	9	4.95%	<div><div></div></div>	8	1	0
Total Votes Cast	182	100.00%	<div><div></div></div>	163	19	0
Contest Totals	220			194	26	0

Rutland Township

AUDITOR Rutland Township 6yr  
Vote For 1

	TOTAL	VOTE %		Election Day	Absentee /Mail-in Ballots	Provisional
REP Deborah Denise Curren	169	97.69%	<div><div></div></div>	150	19	0
Write-In Totals	4	2.31%	<div><div></div></div>	4	0	0
Not Assigned	4	2.31%	<div><div></div></div>	4	0	0
Total Votes Cast	173	100.00%	<div><div></div></div>	154	19	0
Contest Totals	220			194	26	0

AUDITOR Rutland Township 2yr  
Vote For 1

	TOTAL	VOTE %		Election Day	Absentee /Mail-in Ballots	Provisional
Write-In: Jeff Kennedy	1	25.00%	<div><div></div></div>	1	0	0
Write-In Totals	4	100.00%	<div><div></div></div>	4	0	0
Not Assigned	3	75.00%	<div><div></div></div>	3	0	0
Total Votes Cast	4	100.00%	<div><div></div></div>	4	0	0
Contest Totals	220			194	26	0

TAX COLLECTOR Rutland Township  
Vote For 1

	TOTAL	VOTE %		Election Day	Absentee /Mail-in Ballots	Provisional
Write-In: Deborah Denise Curren	1	12.50%	<div><div></div></div>	0	1	0
Write-In: Laura Giles	1	12.50%	<div><div></div></div>	1	0	0
Write-In: Robert Schwoyer	1	12.50%	<div><div></div></div>	1	0	0
Write-In: Jeffery M Kennedy	1	12.50%	<div><div></div></div>	1	0	0
Write-In Totals	8	100.00%	<div><div></div></div>	7	1	0
Not Assigned	4	50.00%	<div><div></div></div>	4	0	0
Total Votes Cast	8	100.00%	<div><div></div></div>	7	1	0
Contest Totals	220			194	26	0

JUDGE OF ELECTION Rutland Township  
Vote For 1

	TOTAL	VOTE %		Election Day	Absentee /Mail-in Ballots	Provisional
Write-In Totals	4	100.00%	<div><div></div></div>	4	0	0
Not Assigned	4	100.00%	<div><div></div></div>	4	0	0
Total Votes Cast	4	100.00%	<div><div></div></div>	4	0	0
Contest Totals	220			194	26	0

## Rutland Township

### INSPECTOR OF ELECTION Rutland Township

Vote For 1

	TOTAL	VOTE %		Election Day	Absentee /Mail-in Ballots	Provisional
Write-In Totals	3	100.00%	<div><div></div></div>	2	1	0
Not Assigned	3	100.00%	<div><div></div></div>	2	1	0
Total Votes Cast	3	100.00%	<div><div></div></div>	2	1	0
Contest Totals	220			194	26	0

### STSD Region 2

Vote For 2

	TOTAL	VOTE %		Election Day	Absentee /Mail-in Ballots	Provisional
REP Kyle Heyler	149	35.56%	<div><div></div></div>	130	19	0
REP James D Kreger	148	35.32%	<div><div></div></div>	129	19	0
DEM Janie M. Hilfiger	64	15.27%	<div><div></div></div>	57	7	0
DEM Michael Casselberry	55	13.13%	<div><div></div></div>	48	7	0
Write-In Totals	3	0.72%	<div><div></div></div>	3	0	0
Not Assigned	3	0.72%	<div><div></div></div>	3	0	0
Total Votes Cast	419	100.00%	<div><div></div></div>	367	52	0
Contest Totals	440			388	52	0

### Retention Question 1 Christine Donohue

Vote For 1

	TOTAL	VOTE %		Election Day	Absentee /Mail-in Ballots	Provisional
No	130	63.41%	<div><div></div></div>	114	16	0
Yes	75	36.59%	<div><div></div></div>	67	8	0
Total Votes Cast	205	100.00%	<div><div></div></div>	181	24	0
Contest Totals	220			194	26	0

### Retention Question 2 Kevin M. Dougherty

Vote For 1

	TOTAL	VOTE %		Election Day	Absentee /Mail-in Ballots	Provisional
No	134	65.05%	<div><div></div></div>	118	16	0
Yes	72	34.95%	<div><div></div></div>	64	8	0
Total Votes Cast	206	100.00%	<div><div></div></div>	182	24	0
Contest Totals	220			194	26	0

### Retention Question 3 David Wecht

Vote For 1

	TOTAL	VOTE %		Election Day	Absentee /Mail-in Ballots	Provisional
No	132	63.77%	<div><div></div></div>	116	16	0
Yes	75	36.23%	<div><div></div></div>	67	8	0
Total Votes Cast	207	100.00%	<div><div></div></div>	183	24	0
Contest Totals	220			194	26	0

Rutland Township

Retention Question 4 Alice Beck Dubow  
Vote For 1

	TOTAL	VOTE %		Election Day	Absentee /Mail-in Ballots	Provisional
No	121	59.90%	<div><div></div></div>	104	17	0
Yes	81	40.10%	<div><div></div></div>	74	7	0
Total Votes Cast	202	100.00%	<div><div></div></div>	178	24	0
Contest Totals	220			194	26	0

Retention Question 5 Michael H. Wojcik  
Vote For 1

	TOTAL	VOTE %		Election Day	Absentee /Mail-in Ballots	Provisional
No	125	61.88%	<div><div></div></div>	108	17	0
Yes	77	38.12%	<div><div></div></div>	70	7	0
Total Votes Cast	202	100.00%	<div><div></div></div>	178	24	0
Contest Totals	220			194	26	0

Retention Question 6 George W. Wheeler  
Vote For 1

	TOTAL	VOTE %		Election Day	Absentee /Mail-in Ballots	Provisional
Yes	125	61.27%	<div><div></div></div>	115	10	0
No	79	38.73%	<div><div></div></div>	65	14	0
Total Votes Cast	204	100.00%	<div><div></div></div>	180	24	0
Contest Totals	220			194	26	0

Shippen Township

Statistics	TOTAL	Election Day	Absentee /Mail-in Ballots	Provisional
Registered Voters - Total	294			
Ballots Cast - Total	118	100	18	0
Ballots Cast - Blank	0	0	0	0
Voter Turnout - Total	40.14%			

JUDGE OF THE SUPERIOR COURT  
Vote For 1

	TOTAL	VOTE %		Election Day	Absentee /Mail-in Ballots	Provisional
REP Maria Battista	95	81.90%	<div><div></div></div>	89	6	0
DEM Brandon Neuman	20	17.24%	<div><div></div></div>	11	9	0
LBR Daniel Wassmer	1	0.86%	<div><div></div></div>	0	1	0
Write-In Totals	0	0.00%	<div><div></div></div>	0	0	0
Not Assigned	0	0.00%	<div><div></div></div>	0	0	0
Total Votes Cast	116	100.00%	<div><div></div></div>	100	16	0
Contest Totals	118			100	18	0

JUDGE OF THE COMMONWEALTH COURT  
Vote For 1

	TOTAL	VOTE %		Election Day	Absentee /Mail-in Ballots	Provisional
REP Matt Wolford	96	83.48%	<div><div></div></div>	89	7	0
DEM Stella Tsai	19	16.52%	<div><div></div></div>	10	9	0
Write-In Totals	0	0.00%	<div><div></div></div>	0	0	0
Not Assigned	0	0.00%	<div><div></div></div>	0	0	0
Total Votes Cast	115	100.00%	<div><div></div></div>	99	16	0
Contest Totals	118			100	18	0

PROTHONOTARY AND CLERK OF COURTS  
Vote For 1

	TOTAL	VOTE %		Election Day	Absentee /Mail-in Ballots	Provisional
D/R Heather A Lundgren	86	88.66%	<div><div></div></div>	76	10	0
Write-In Totals	11	11.34%	<div><div></div></div>	8	3	0
Not Assigned	11	11.34%	<div><div></div></div>	8	3	0
Total Votes Cast	97	100.00%	<div><div></div></div>	84	13	0
Contest Totals	118			100	18	0

Shippen Township

SHERIFF  
Vote For 1

	TOTAL	VOTE %		Election Day	Absentee /Mail-in Ballots	Provisional
D/R Frank Levindoski	106	98.15%	<div><div></div></div>	92	14	0
Write-In Totals	2	1.85%	<div><div></div></div>	2	0	0
Not Assigned	2	1.85%	<div><div></div></div>	2	0	0
Total Votes Cast	108	100.00%	<div><div></div></div>	94	14	0
Contest Totals	118			100	18	0

COUNTY TREASURER  
Vote For 1

	TOTAL	VOTE %		Election Day	Absentee /Mail-in Ballots	Provisional
D/R Kera L Hackett	103	99.04%	<div><div></div></div>	87	16	0
Write-In Totals	1	0.96%	<div><div></div></div>	1	0	0
Not Assigned	1	0.96%	<div><div></div></div>	1	0	0
Total Votes Cast	104	100.00%	<div><div></div></div>	88	16	0
Contest Totals	118			100	18	0

SUPERVISOR Shippen Township 6yr  
Vote For 1

	TOTAL	VOTE %		Election Day	Absentee /Mail-in Ballots	Provisional
REP Gene Bush	88	97.78%	<div><div></div></div>	79	9	0
Write-In Totals	2	2.22%	<div><div></div></div>	2	0	0
Not Assigned	2	2.22%	<div><div></div></div>	2	0	0
Total Votes Cast	90	100.00%	<div><div></div></div>	81	9	0
Contest Totals	118			100	18	0

AUDITOR Shippen Township 6yr  
Vote For 1

	TOTAL	VOTE %		Election Day	Absentee /Mail-in Ballots	Provisional
Write-In: Catherine Kline	5	55.56%	<div><div></div></div>	5	0	0
Write-In Totals	9	100.00%	<div><div></div></div>	9	0	0
Not Assigned	4	44.44%	<div><div></div></div>	4	0	0
Total Votes Cast	9	100.00%	<div><div></div></div>	9	0	0
Contest Totals	118			100	18	0

## Shippen Township

### TAX COLLECTOR Shippen Township

Vote For 1

	TOTAL	VOTE %		Election Day	Absentee /Mail-in Ballots	Provision al
Write-In: Traci Citrino	1	20.00%	<div><div></div></div>	1	0	0
Write-In: Belinda Frost	1	20.00%	<div><div></div></div>	0	1	0
Write-In Totals	5	100.00%	<div><div></div></div>	4	1	0
Not Assigned	3	60.00%	<div><div></div></div>	3	0	0
Total Votes Cast	5	100.00%	<div><div></div></div>	4	1	0
Contest Totals	118			100	18	0

### JUDGE OF ELECTION Shippen Township

Vote For 1

	TOTAL	VOTE %		Election Day	Absentee /Mail-in Ballots	Provision al
REP Renee L Hider	102	100.00%	<div><div></div></div>	92	10	0
Write-In Totals	0	0.00%	<div><div></div></div>	0	0	0
Not Assigned	0	0.00%	<div><div></div></div>	0	0	0
Total Votes Cast	102	100.00%	<div><div></div></div>	92	10	0
Contest Totals	118			100	18	0

### INSPECTOR OF ELECTION Shippen Township

Vote For 1

	TOTAL	VOTE %		Election Day	Absentee /Mail-in Ballots	Provision al
REP Darla Y DeBlois	87	79.09%	<div><div></div></div>	81	6	0
DEM Traci Citrino	23	20.91%	<div><div></div></div>	14	9	0
Write-In Totals	0	0.00%	<div><div></div></div>	0	0	0
Not Assigned	0	0.00%	<div><div></div></div>	0	0	0
Total Votes Cast	110	100.00%	<div><div></div></div>	95	15	0
Contest Totals	118			100	18	0

### WASD Wellsboro Area

Vote For 4

	TOTAL	VOTE %		Election Day	Absentee /Mail-in Ballots	Provision al
REP Eric Baldwin	91	31.82%	<div><div></div></div>	85	6	0
REP Maegan McConnell	86	30.07%	<div><div></div></div>	79	7	0
D/R Christopher S Gastrock	58	20.28%	<div><div></div></div>	46	12	0
D/R Valerie Baltzley	50	17.48%	<div><div></div></div>	39	11	0
Write-In Totals	1	0.35%	<div><div></div></div>	0	1	0
Not Assigned	1	0.35%	<div><div></div></div>	0	1	0
Total Votes Cast	286	100.00%	<div><div></div></div>	249	37	0
Contest Totals	472			400	72	0

Shippen Township

Retention Question 1 Christine Donohue						
Vote For 1						
	TOTAL	VOTE %		Election Day	Absentee /Mail-in Ballots	Provisional
No	83	73.45%	<div><div></div></div>	77	6	0
Yes	30	26.55%	<div><div></div></div>	19	11	0
Total Votes Cast	113	100.00%	<div><div></div></div>	96	17	0
Contest Totals	118			100	18	0

Retention Question 2 Kevin M. Dougherty						
Vote For 1						
	TOTAL	VOTE %		Election Day	Absentee /Mail-in Ballots	Provisional
No	83	74.11%	<div><div></div></div>	76	7	0
Yes	29	25.89%	<div><div></div></div>	19	10	0
Total Votes Cast	112	100.00%	<div><div></div></div>	95	17	0
Contest Totals	118			100	18	0

Retention Question 3 David Wecht						
Vote For 1						
	TOTAL	VOTE %		Election Day	Absentee /Mail-in Ballots	Provisional
No	83	73.45%	<div><div></div></div>	76	7	0
Yes	30	26.55%	<div><div></div></div>	20	10	0
Total Votes Cast	113	100.00%	<div><div></div></div>	96	17	0
Contest Totals	118			100	18	0

Retention Question 4 Alice Beck Dubow						
Vote For 1						
	TOTAL	VOTE %		Election Day	Absentee /Mail-in Ballots	Provisional
No	76	69.09%	<div><div></div></div>	70	6	0
Yes	34	30.91%	<div><div></div></div>	24	10	0
Total Votes Cast	110	100.00%	<div><div></div></div>	94	16	0
Contest Totals	118			100	18	0

Retention Question 5 Michael H. Wojcik						
Vote For 1						
	TOTAL	VOTE %		Election Day	Absentee /Mail-in Ballots	Provisional
No	71	64.55%	<div><div></div></div>	65	6	0
Yes	39	35.45%	<div><div></div></div>	29	10	0
Total Votes Cast	110	100.00%	<div><div></div></div>	94	16	0
Contest Totals	118			100	18	0



Shippen Township

Retention Question 6 George W. Wheeler						
Vote For 1						
	TOTAL	VOTE %		Election Day	Absentee /Mail-in Ballots	Provisional
Yes	76	67.26%	<div><div></div></div>	68	8	0
No	37	32.74%	<div><div></div></div>	30	7	0
Total Votes Cast	113	100.00%	<div><div></div></div>	98	15	0
Contest Totals	118			100	18	0

Sullivan Township

Statistics	TOTAL	Election Day	Absentee /Mail-in Ballots	Provisional
Registered Voters - Total	1,012			
Ballots Cast - Total	428	370	58	0
Ballots Cast - Blank	0	0	0	0
Voter Turnout - Total	42.29%			

JUDGE OF THE SUPERIOR COURT  
Vote For 1

	TOTAL	VOTE %		Election Day	Absentee /Mail-in Ballots	Provisional
REP Maria Battista	321	76.98%	<div><div></div></div>	295	26	0
DEM Brandon Neuman	87	20.86%	<div><div></div></div>	60	27	0
LBR Daniel Wassmer	9	2.16%	<div><div></div></div>	7	2	0
Write-In Totals	0	0.00%	<div><div></div></div>	0	0	0
Not Assigned	0	0.00%	<div><div></div></div>	0	0	0
Total Votes Cast	417	100.00%	<div><div></div></div>	362	55	0
Contest Totals	428			370	58	0

JUDGE OF THE COMMONWEALTH COURT  
Vote For 1

	TOTAL	VOTE %		Election Day	Absentee /Mail-in Ballots	Provisional
REP Matt Wolford	331	78.81%	<div><div></div></div>	303	28	0
DEM Stella Tsai	89	21.19%	<div><div></div></div>	60	29	0
Write-In Totals	0	0.00%	<div><div></div></div>	0	0	0
Not Assigned	0	0.00%	<div><div></div></div>	0	0	0
Total Votes Cast	420	100.00%	<div><div></div></div>	363	57	0
Contest Totals	428			370	58	0

PROTHONOTARY AND CLERK OF COURTS  
Vote For 1

	TOTAL	VOTE %		Election Day	Absentee /Mail-in Ballots	Provisional
D/R Heather A Lundgren	341	88.34%	<div><div></div></div>	290	51	0
Write-In Totals	45	11.66%	<div><div></div></div>	40	5	0
Not Assigned	45	11.66%	<div><div></div></div>	40	5	0
Total Votes Cast	386	100.00%	<div><div></div></div>	330	56	0
Contest Totals	428			370	58	0

## Sullivan Township

### SHERIFF

Vote For 1

	TOTAL	VOTE %		Election Day	Absentee /Mail-in Ballots	Provisional
D/R Frank Levindoski	397	98.76%	<div><div></div></div>	341	56	0
Write-In Totals	5	1.24%	<div><div></div></div>	5	0	0
Not Assigned	5	1.24%	<div><div></div></div>	5	0	0
Total Votes Cast	402	100.00%	<div><div></div></div>	346	56	0
Contest Totals	428			370	58	0

### COUNTY TREASURER

Vote For 1

	TOTAL	VOTE %		Election Day	Absentee /Mail-in Ballots	Provisional
D/R Kera L Hackett	384	99.22%	<div><div></div></div>	330	54	0
Write-In Totals	3	0.78%	<div><div></div></div>	3	0	0
Not Assigned	3	0.78%	<div><div></div></div>	3	0	0
Total Votes Cast	387	100.00%	<div><div></div></div>	333	54	0
Contest Totals	428			370	58	0

### MAGISTERIAL DISTRICT JUDGE 04-3-03

Vote For 1

	TOTAL	VOTE %		Election Day	Absentee /Mail-in Ballots	Provisional
D/R Tiffany L Cummings	378	98.95%	<div><div></div></div>	324	54	0
Write-In Totals	4	1.05%	<div><div></div></div>	4	0	0
Not Assigned	4	1.05%	<div><div></div></div>	4	0	0
Total Votes Cast	382	100.00%	<div><div></div></div>	328	54	0
Contest Totals	428			370	58	0

### SUPERVISOR Sullivan Township 6yr

Vote For 1

	TOTAL	VOTE %		Election Day	Absentee /Mail-in Ballots	Provisional
REP Raymond Schrader	377	98.18%	<div><div></div></div>	335	42	0
Write-In Totals	7	1.82%	<div><div></div></div>	6	1	0
Not Assigned	7	1.82%	<div><div></div></div>	6	1	0
Total Votes Cast	384	100.00%	<div><div></div></div>	341	43	0
Contest Totals	428			370	58	0

## Sullivan Township

### AUDITOR Sullivan Township 6yr

Vote For 1

	TOTAL	VOTE %		Election Day	Absentee /Mail-in Ballots	Provisional
REP Lynnette Burton	372	98.15%	<div><div></div></div>	329	43	0
Write-In Totals	7	1.85%	<div><div></div></div>	7	0	0
Not Assigned	7	1.85%	<div><div></div></div>	7	0	0
Total Votes Cast	379	100.00%	<div><div></div></div>	336	43	0
Contest Totals	428			370	58	0

### AUDITOR Sullivan Township 2yr

Vote For 1

	TOTAL	VOTE %		Election Day	Absentee /Mail-in Ballots	Provisional
Write-In: Nancy Smith	17	47.22%	<div><div></div></div>	16	1	0
Write-In Totals	36	100.00%	<div><div></div></div>	33	3	0
Not Assigned	19	52.78%	<div><div></div></div>	17	2	0
Total Votes Cast	36	100.00%	<div><div></div></div>	33	3	0
Contest Totals	428			370	58	0

### TAX COLLECTOR Sullivan Township

Vote For 1

	TOTAL	VOTE %		Election Day	Absentee /Mail-in Ballots	Provisional
Write-In: Daniel F. Oakes	3	20.00%	<div><div></div></div>	3	0	0
Write-In Totals	15	100.00%	<div><div></div></div>	13	2	0
Not Assigned	12	80.00%	<div><div></div></div>	10	2	0
Total Votes Cast	15	100.00%	<div><div></div></div>	13	2	0
Contest Totals	428			370	58	0

### JUDGE OF ELECTION Sullivan Township

Vote For 1

	TOTAL	VOTE %		Election Day	Absentee /Mail-in Ballots	Provisional
REP Debra Catellier	371	98.41%	<div><div></div></div>	327	44	0
Write-In Totals	6	1.59%	<div><div></div></div>	6	0	0
Not Assigned	6	1.59%	<div><div></div></div>	6	0	0
Total Votes Cast	377	100.00%	<div><div></div></div>	333	44	0
Contest Totals	428			370	58	0

## Sullivan Township

### INSPECTOR OF ELECTION Sullivan Township

Vote For 1

	TOTAL	VOTE %		Election Day	Absentee /Mail-in Ballots	Provisional
REP Caryl Kay Bahner	367	98.39%	<div><div></div></div>	325	42	0
Write-In: Beverly Hulslander	1	0.27%	<div><div></div></div>	1	0	0
Write-In: David McEuen	1	0.27%	<div><div></div></div>	1	0	0
Write-In: Jack C Strang Jr	1	0.27%	<div><div></div></div>	1	0	0
Write-In: Ross Shourds	1	0.27%	<div><div></div></div>	1	0	0
Write-In Totals	6	1.61%	<div><div></div></div>	6	0	0
Not Assigned	2	0.54%	<div><div></div></div>	2	0	0
Total Votes Cast	373	100.00%	<div><div></div></div>	331	42	0
Contest Totals	428			370	58	0

### STSD Region 2

Vote For 2

	TOTAL	VOTE %		Election Day	Absentee /Mail-in Ballots	Provisional
REP James D Kreger	287	35.83%	<div><div></div></div>	258	29	0
REP Kyle Heyler	278	34.71%	<div><div></div></div>	255	23	0
DEM Janie M. Hilfiger	123	15.36%	<div><div></div></div>	92	31	0
DEM Michael Casselberry	110	13.73%	<div><div></div></div>	85	25	0
Write-In Totals	3	0.37%	<div><div></div></div>	3	0	0
Not Assigned	3	0.37%	<div><div></div></div>	3	0	0
Total Votes Cast	801	100.00%	<div><div></div></div>	693	108	0
Contest Totals	856			740	116	0

### Retention Question 1 Christine Donohue

Vote For 1

	TOTAL	VOTE %		Election Day	Absentee /Mail-in Ballots	Provisional
No	274	66.83%	<div><div></div></div>	259	15	0
Yes	136	33.17%	<div><div></div></div>	100	36	0
Total Votes Cast	410	100.00%	<div><div></div></div>	359	51	0
Contest Totals	428			370	58	0

### Retention Question 2 Kevin M. Dougherty

Vote For 1

	TOTAL	VOTE %		Election Day	Absentee /Mail-in Ballots	Provisional
No	274	67.16%	<div><div></div></div>	258	16	0
Yes	134	32.84%	<div><div></div></div>	100	34	0
Total Votes Cast	408	100.00%	<div><div></div></div>	358	50	0
Contest Totals	428			370	58	0

Sullivan Township

Retention Question 3 David Wecht  
Vote For 1

	TOTAL	VOTE %		Election Day	Absentee /Mail-in Ballots	Provisional
No	278	68.81%	<div><div></div></div>	261	17	0
Yes	126	31.19%	<div><div></div></div>	93	33	0
Total Votes Cast	404	100.00%	<div><div></div></div>	354	50	0
Contest Totals	428			370	58	0

Retention Question 4 Alice Beck Dubow  
Vote For 1

	TOTAL	VOTE %		Election Day	Absentee /Mail-in Ballots	Provisional
No	246	61.65%	<div><div></div></div>	231	15	0
Yes	153	38.35%	<div><div></div></div>	119	34	0
Total Votes Cast	399	100.00%	<div><div></div></div>	350	49	0
Contest Totals	428			370	58	0

Retention Question 5 Michael H. Wojcik  
Vote For 1

	TOTAL	VOTE %		Election Day	Absentee /Mail-in Ballots	Provisional
No	256	64.32%	<div><div></div></div>	241	15	0
Yes	142	35.68%	<div><div></div></div>	108	34	0
Total Votes Cast	398	100.00%	<div><div></div></div>	349	49	0
Contest Totals	428			370	58	0

Retention Question 6 George W. Wheeler  
Vote For 1

	TOTAL	VOTE %		Election Day	Absentee /Mail-in Ballots	Provisional
Yes	260	64.04%	<div><div></div></div>	224	36	0
No	146	35.96%	<div><div></div></div>	133	13	0
Total Votes Cast	406	100.00%	<div><div></div></div>	357	49	0
Contest Totals	428			370	58	0

Tioga Township

Statistics	TOTAL	Election Day	Absentee /Mail-in Ballots	Provisional
Registered Voters - Total	664			
Ballots Cast - Total	201	175	26	0
Ballots Cast - Blank	0	0	0	0
Voter Turnout - Total	30.27%			

JUDGE OF THE SUPERIOR COURT  
Vote For 1

	TOTAL	VOTE %		Election Day	Absentee /Mail-in Ballots	Provisional
REP Maria Battista	153	77.27%	<div><div></div></div>	141	12	0
DEM Brandon Neuman	43	21.72%	<div><div></div></div>	29	14	0
LBR Daniel Wassmer	1	0.51%	<div><div></div></div>	1	0	0
Write-In Totals	1	0.51%	<div><div></div></div>	1	0	0
Not Assigned	1	0.51%	<div><div></div></div>	1	0	0
Total Votes Cast	198	100.00%	<div><div></div></div>	172	26	0
Contest Totals	201			175	26	0

JUDGE OF THE COMMONWEALTH COURT  
Vote For 1

	TOTAL	VOTE %		Election Day	Absentee /Mail-in Ballots	Provisional
REP Matt Wolford	153	78.06%	<div><div></div></div>	141	12	0
DEM Stella Tsai	42	21.43%	<div><div></div></div>	28	14	0
Write-In Totals	1	0.51%	<div><div></div></div>	1	0	0
Not Assigned	1	0.51%	<div><div></div></div>	1	0	0
Total Votes Cast	196	100.00%	<div><div></div></div>	170	26	0
Contest Totals	201			175	26	0

PROTHONOTARY AND CLERK OF COURTS  
Vote For 1

	TOTAL	VOTE %		Election Day	Absentee /Mail-in Ballots	Provisional
D/R Heather A Lundgren	169	97.13%	<div><div></div></div>	145	24	0
Write-In Totals	5	2.87%	<div><div></div></div>	5	0	0
Not Assigned	5	2.87%	<div><div></div></div>	5	0	0
Total Votes Cast	174	100.00%	<div><div></div></div>	150	24	0
Contest Totals	201			175	26	0

Tioga Township

SHERIFF						
Vote For 1						
	TOTAL	VOTE %		Election Day	Absentee /Mail-in Ballots	Provisional
D/R Frank Levindoski	187	100.00%	<div><div></div></div>	163	24	0
Write-In Totals	0	0.00%	<div><div></div></div>	0	0	0
Not Assigned	0	0.00%	<div><div></div></div>	0	0	0
Total Votes Cast	187	100.00%	<div><div></div></div>	163	24	0
Contest Totals	201			175	26	0

COUNTY TREASURER						
Vote For 1						
	TOTAL	VOTE %		Election Day	Absentee /Mail-in Ballots	Provisional
D/R Kera L Hackett	180	100.00%	<div><div></div></div>	156	24	0
Write-In Totals	0	0.00%	<div><div></div></div>	0	0	0
Not Assigned	0	0.00%	<div><div></div></div>	0	0	0
Total Votes Cast	180	100.00%	<div><div></div></div>	156	24	0
Contest Totals	201			175	26	0

SUPERVISOR Tioga Township 6yr						
Vote For 1						
	TOTAL	VOTE %		Election Day	Absentee /Mail-in Ballots	Provisional
D/R Eric Lavancher	179	98.90%	<div><div></div></div>	154	25	0
Write-In Totals	2	1.10%	<div><div></div></div>	2	0	0
Not Assigned	2	1.10%	<div><div></div></div>	2	0	0
Total Votes Cast	181	100.00%	<div><div></div></div>	156	25	0
Contest Totals	201			175	26	0

AUDITOR Tioga Township 4yr						
Vote For 1						
	TOTAL	VOTE %		Election Day	Absentee /Mail-in Ballots	Provisional
Write-In: Erin Hungerford	2	20.00%	<div><div></div></div>	2	0	0
Write-In: Charles Forsyth	2	20.00%	<div><div></div></div>	0	2	0
Write-In Totals	10	100.00%	<div><div></div></div>	5	5	0
Not Assigned	6	60.00%	<div><div></div></div>	3	3	0
Total Votes Cast	10	100.00%	<div><div></div></div>	5	5	0
Contest Totals	201			175	26	0



## Tioga Township

### TAX COLLECTOR Tioga Township

Vote For 1

	TOTAL	VOTE %		Election Day	Absentee /Mail-in Ballots	Provisional
Write-In: Charles Forsyth	2	18.18%	<div><div></div></div>	0	2	0
Write-In Totals	11	100.00%	<div><div></div></div>	6	5	0
Not Assigned	9	81.82%	<div><div></div></div>	6	3	0
Total Votes Cast	11	100.00%	<div><div></div></div>	6	5	0
Contest Totals	201			175	26	0

### JUDGE OF ELECTION Tioga Township

Vote For 1

	TOTAL	VOTE %		Election Day	Absentee /Mail-in Ballots	Provisional
REP Heather J Short	179	98.90%	<div><div></div></div>	158	21	0
Write-In Totals	2	1.10%	<div><div></div></div>	0	2	0
Not Assigned	2	1.10%	<div><div></div></div>	0	2	0
Total Votes Cast	181	100.00%	<div><div></div></div>	158	23	0
Contest Totals	201			175	26	0

### INSPECTOR OF ELECTION Tioga Township

Vote For 1

	TOTAL	VOTE %		Election Day	Absentee /Mail-in Ballots	Provisional
REP Bonnie Mosher	174	95.08%	<div><div></div></div>	154	20	0
Write-In: Erin Hungerford	7	3.83%	<div><div></div></div>	7	0	0
Write-In Totals	9	4.92%	<div><div></div></div>	7	2	0
Not Assigned	2	1.09%	<div><div></div></div>	0	2	0
Total Votes Cast	183	100.00%	<div><div></div></div>	161	22	0
Contest Totals	201			175	26	0

### NTSD Region 1

Vote For 2

	TOTAL	VOTE %		Election Day	Absentee /Mail-in Ballots	Provisional
D/R Julie H Preston	145	56.20%	<div><div></div></div>	125	20	0
D/R Gregory M Cummings	104	40.31%	<div><div></div></div>	86	18	0
Write-In Totals	9	3.49%	<div><div></div></div>	8	1	0
Not Assigned	9	3.49%	<div><div></div></div>	8	1	0
Total Votes Cast	258	100.00%	<div><div></div></div>	219	39	0
Contest Totals	402			350	52	0

## Tioga Township

### Retention Question 1 Christine Donohue

Vote For 1

	TOTAL	VOTE %		Election Day	Absentee /Mail-in Ballots	Provisional
No	118	62.11%	<div><div></div></div>	112	6	0
Yes	72	37.89%	<div><div></div></div>	54	18	0
Total Votes Cast	190	100.00%	<div><div></div></div>	166	24	0
Contest Totals	201			175	26	0

### Retention Question 2 Kevin M. Dougherty

Vote For 1

	TOTAL	VOTE %		Election Day	Absentee /Mail-in Ballots	Provisional
No	116	60.73%	<div><div></div></div>	110	6	0
Yes	75	39.27%	<div><div></div></div>	57	18	0
Total Votes Cast	191	100.00%	<div><div></div></div>	167	24	0
Contest Totals	201			175	26	0

### Retention Question 3 David Wecht

Vote For 1

	TOTAL	VOTE %		Election Day	Absentee /Mail-in Ballots	Provisional
No	114	60.96%	<div><div></div></div>	108	6	0
Yes	73	39.04%	<div><div></div></div>	55	18	0
Total Votes Cast	187	100.00%	<div><div></div></div>	163	24	0
Contest Totals	201			175	26	0

### Retention Question 4 Alice Beck Dubow

Vote For 1

	TOTAL	VOTE %		Election Day	Absentee /Mail-in Ballots	Provisional
No	109	57.67%	<div><div></div></div>	103	6	0
Yes	80	42.33%	<div><div></div></div>	62	18	0
Total Votes Cast	189	100.00%	<div><div></div></div>	165	24	0
Contest Totals	201			175	26	0

### Retention Question 5 Michael H. Wojcik

Vote For 1

	TOTAL	VOTE %		Election Day	Absentee /Mail-in Ballots	Provisional
No	101	54.30%	<div><div></div></div>	96	5	0
Yes	85	45.70%	<div><div></div></div>	67	18	0
Total Votes Cast	186	100.00%	<div><div></div></div>	163	23	0
Contest Totals	201			175	26	0

Tioga Township

Retention Question 6 George W. Wheeler						
Vote For 1						
	TOTAL	VOTE %		Election Day	Absentee /Mail-in Ballots	Provisional
Yes	148	77.89%	<div><div></div></div>	129	19	0
No	42	22.11%	<div><div></div></div>	39	3	0
Total Votes Cast	190	100.00%	<div><div></div></div>	168	22	0
Contest Totals	201			175	26	0

Tioga Borough

Statistics	TOTAL	Election Day	Absentee /Mail-in Ballots	Provisional
Registered Voters - Total	364			
Ballots Cast - Total	112	93	19	0
Ballots Cast - Blank	0	0	0	0
Voter Turnout - Total	30.77%			

JUDGE OF THE SUPERIOR COURT  
Vote For 1

	TOTAL	VOTE %		Election Day	Absentee /Mail-in Ballots	Provisional
REP Maria Battista	71	65.74%	<div><div></div></div>	66	5	0
DEM Brandon Neuman	31	28.70%	<div><div></div></div>	19	12	0
LBR Daniel Wassmer	6	5.56%	<div><div></div></div>	4	2	0
Write-In Totals	0	0.00%	<div><div></div></div>	0	0	0
Not Assigned	0	0.00%	<div><div></div></div>	0	0	0
Total Votes Cast	108	100.00%	<div><div></div></div>	89	19	0
Contest Totals	112			93	19	0

JUDGE OF THE COMMONWEALTH COURT  
Vote For 1

	TOTAL	VOTE %		Election Day	Absentee /Mail-in Ballots	Provisional
REP Matt Wolford	79	72.48%	<div><div></div></div>	72	7	0
DEM Stella Tsai	29	26.61%	<div><div></div></div>	17	12	0
Write-In Totals	1	0.92%	<div><div></div></div>	1	0	0
Not Assigned	1	0.92%	<div><div></div></div>	1	0	0
Total Votes Cast	109	100.00%	<div><div></div></div>	90	19	0
Contest Totals	112			93	19	0

PROTHONOTARY AND CLERK OF COURTS  
Vote For 1

	TOTAL	VOTE %		Election Day	Absentee /Mail-in Ballots	Provisional
D/R Heather A Lundgren	99	99.00%	<div><div></div></div>	81	18	0
Write-In Totals	1	1.00%	<div><div></div></div>	1	0	0
Not Assigned	1	1.00%	<div><div></div></div>	1	0	0
Total Votes Cast	100	100.00%	<div><div></div></div>	82	18	0
Contest Totals	112			93	19	0

## Tioga Borough

### SHERIFF

Vote For 1

	TOTAL	VOTE %		Election Day	Absentee /Mail-in Ballots	Provisional
D/R Frank Levindoski	102	97.14%	<div><div></div></div>	86	16	0
Write-In Totals	3	2.86%	<div><div></div></div>	2	1	0
Not Assigned	3	2.86%	<div><div></div></div>	2	1	0
Total Votes Cast	105	100.00%	<div><div></div></div>	88	17	0
Contest Totals	112			93	19	0

### COUNTY TREASURER

Vote For 1

	TOTAL	VOTE %		Election Day	Absentee /Mail-in Ballots	Provisional
D/R Kera L Hackett	101	99.02%	<div><div></div></div>	83	18	0
Write-In Totals	1	0.98%	<div><div></div></div>	1	0	0
Not Assigned	1	0.98%	<div><div></div></div>	1	0	0
Total Votes Cast	102	100.00%	<div><div></div></div>	84	18	0
Contest Totals	112			93	19	0

### MAYOR Tioga Borough

Vote For 1

	TOTAL	VOTE %		Election Day	Absentee /Mail-in Ballots	Provisional
REP David T Wilcox	75	78.12%	<div><div></div></div>	66	9	0
Write-In Totals	21	21.88%	<div><div></div></div>	14	7	0
Not Assigned	21	21.88%	<div><div></div></div>	14	7	0
Total Votes Cast	96	100.00%	<div><div></div></div>	80	16	0
Contest Totals	112			93	19	0

### MEMBER OF COUNCIL Tioga Borough 4yr

Vote For 3

	TOTAL	VOTE %		Election Day	Absentee /Mail-in Ballots	Provisional
REP William Preston	85	59.03%	<div><div></div></div>	76	9	0
Write-In: Joshua Kendrick	21	14.58%	<div><div></div></div>	21	0	0
Write-In: Thomas Stafford	16	11.11%	<div><div></div></div>	16	0	0
Write-In Totals	59	40.97%	<div><div></div></div>	51	8	0
Not Assigned	22	15.28%	<div><div></div></div>	14	8	0
Total Votes Cast	144	100.00%	<div><div></div></div>	127	17	0
Contest Totals	336			279	57	0

## Tioga Borough

### TAX COLLECTOR Tioga Borough

Vote For 1

	TOTAL	VOTE %		Election Day	Absentee /Mail-in Ballots	Provisional
Write-In: Barbara Critcher	3	37.50%	<div><div></div></div>	2	1	0
Write-In Totals	8	100.00%	<div><div></div></div>	6	2	0
Not Assigned	5	62.50%	<div><div></div></div>	4	1	0
Total Votes Cast	8	100.00%	<div><div></div></div>	6	2	0
Contest Totals	112			93	19	0

### JUDGE OF ELECTION Tioga Borough

Vote For 1

	TOTAL	VOTE %		Election Day	Absentee /Mail-in Ballots	Provisional
REP Victoria M Hyde	87	94.57%	<div><div></div></div>	78	9	0
Write-In Totals	5	5.43%	<div><div></div></div>	2	3	0
Not Assigned	5	5.43%	<div><div></div></div>	2	3	0
Total Votes Cast	92	100.00%	<div><div></div></div>	80	12	0
Contest Totals	112			93	19	0

### INSPECTOR OF ELECTION Tioga Borough

Vote For 1

	TOTAL	VOTE %		Election Day	Absentee /Mail-in Ballots	Provisional
REP Tiffany Penner	93	98.94%	<div><div></div></div>	82	11	0
Write-In: Nicole Horton	1	1.06%	<div><div></div></div>	1	0	0
Write-In Totals	1	1.06%	<div><div></div></div>	1	0	0
Not Assigned	0	0.00%	<div><div></div></div>	0	0	0
Total Votes Cast	94	100.00%	<div><div></div></div>	83	11	0
Contest Totals	112			93	19	0

### NTSD Region 1

Vote For 2

	TOTAL	VOTE %		Election Day	Absentee /Mail-in Ballots	Provisional
D/R Julie H Preston	85	57.43%	<div><div></div></div>	73	12	0
D/R Gregory M Cummings	61	41.22%	<div><div></div></div>	49	12	0
Write-In Totals	2	1.35%	<div><div></div></div>	1	1	0
Not Assigned	2	1.35%	<div><div></div></div>	1	1	0
Total Votes Cast	148	100.00%	<div><div></div></div>	123	25	0
Contest Totals	224			186	38	0

Tioga Borough

Retention Question 1 Christine Donohue

	TOTAL	VOTE %		Election Day	Absentee /Mail-in Ballots	Provisional
No	56	54.37%	<div><div></div></div>	52	4	0
Yes	47	45.63%	<div><div></div></div>	34	13	0
Total Votes Cast	103	100.00%	<div><div></div></div>	86	17	0
Contest Totals	112			93	19	0

Retention Question 2 Kevin M. Dougherty

	TOTAL	VOTE %		Election Day	Absentee /Mail-in Ballots	Provisional
No	53	52.48%	<div><div></div></div>	49	4	0
Yes	48	47.52%	<div><div></div></div>	35	13	0
Total Votes Cast	101	100.00%	<div><div></div></div>	84	17	0
Contest Totals	112			93	19	0

Retention Question 3 David Wecht

	TOTAL	VOTE %		Election Day	Absentee /Mail-in Ballots	Provisional
No	54	54.55%	<div><div></div></div>	51	3	0
Yes	45	45.45%	<div><div></div></div>	32	13	0
Total Votes Cast	99	100.00%	<div><div></div></div>	83	16	0
Contest Totals	112			93	19	0

Retention Question 4 Alice Beck Dubow

	TOTAL	VOTE %		Election Day	Absentee /Mail-in Ballots	Provisional
No	54	54.00%	<div><div></div></div>	49	5	0
Yes	46	46.00%	<div><div></div></div>	33	13	0
Total Votes Cast	100	100.00%	<div><div></div></div>	82	18	0
Contest Totals	112			93	19	0

Retention Question 5 Michael H. Wojcik

	TOTAL	VOTE %		Election Day	Absentee /Mail-in Ballots	Provisional
No	53	53.54%	<div><div></div></div>	49	4	0
Yes	46	46.46%	<div><div></div></div>	34	12	0
Total Votes Cast	99	100.00%	<div><div></div></div>	83	16	0
Contest Totals	112			93	19	0

Tioga Borough

Retention Question 6 George W. Wheeler						
Vote For 1						
	TOTAL	VOTE %		Election Day	Absentee /Mail-in Ballots	Provisional
Yes	68	66.67%	<div><div></div></div>	58	10	0
No	34	33.33%	<div><div></div></div>	27	7	0
Total Votes Cast	102	100.00%	<div><div></div></div>	85	17	0
Contest Totals	112			93	19	0



Union Township

Statistics	TOTAL	Election Day	Absentee /Mail-in Ballots	Provisional
Registered Voters - Total	626			
Ballots Cast - Total	208	185	23	0
Ballots Cast - Blank	0	0	0	0
Voter Turnout - Total	33.23%			

JUDGE OF THE SUPERIOR COURT  
Vote For 1

	TOTAL	VOTE %		Election Day	Absentee /Mail-in Ballots	Provisional
REP Maria Battista	145	71.08%	<div><div></div></div>	136	9	0
DEM Brandon Neuman	55	26.96%	<div><div></div></div>	43	12	0
LBR Daniel Wassmer	2	0.98%	<div><div></div></div>	2	0	0
Write-In Totals	2	0.98%	<div><div></div></div>	2	0	0
Not Assigned	2	0.98%	<div><div></div></div>	2	0	0
Total Votes Cast	204	100.00%	<div><div></div></div>	183	21	0
Contest Totals	208			185	23	0

JUDGE OF THE COMMONWEALTH COURT  
Vote For 1

	TOTAL	VOTE %		Election Day	Absentee /Mail-in Ballots	Provisional
REP Matt Wolford	149	73.04%	<div><div></div></div>	140	9	0
DEM Stella Tsai	54	26.47%	<div><div></div></div>	41	13	0
Write-In Totals	1	0.49%	<div><div></div></div>	1	0	0
Not Assigned	1	0.49%	<div><div></div></div>	1	0	0
Total Votes Cast	204	100.00%	<div><div></div></div>	182	22	0
Contest Totals	208			185	23	0

PROTHONOTARY AND CLERK OF COURTS  
Vote For 1

	TOTAL	VOTE %		Election Day	Absentee /Mail-in Ballots	Provisional
D/R Heather A Lundgren	182	98.91%	<div><div></div></div>	161	21	0
Write-In Totals	2	1.09%	<div><div></div></div>	2	0	0
Not Assigned	2	1.09%	<div><div></div></div>	2	0	0
Total Votes Cast	184	100.00%	<div><div></div></div>	163	21	0
Contest Totals	208			185	23	0

Union Township

SHERIFF  
Vote For 1

	TOTAL	VOTE %		Election Day	Absentee /Mail-in Ballots	Provisional
D/R Frank Levindoski	196	100.00%	<div><div></div></div>	174	22	0
Write-In Totals	0	0.00%	<div><div></div></div>	0	0	0
Not Assigned	0	0.00%	<div><div></div></div>	0	0	0
Total Votes Cast	196	100.00%	<div><div></div></div>	174	22	0
Contest Totals	208			185	23	0

COUNTY TREASURER  
Vote For 1

	TOTAL	VOTE %		Election Day	Absentee /Mail-in Ballots	Provisional
D/R Kera L Hackett	190	98.96%	<div><div></div></div>	169	21	0
Write-In Totals	2	1.04%	<div><div></div></div>	2	0	0
Not Assigned	2	1.04%	<div><div></div></div>	2	0	0
Total Votes Cast	192	100.00%	<div><div></div></div>	171	21	0
Contest Totals	208			185	23	0

MAGISTERIAL DISTRICT JUDGE 04-3-03  
Vote For 1

	TOTAL	VOTE %		Election Day	Absentee /Mail-in Ballots	Provisional
D/R Tiffany L Cummings	180	99.45%	<div><div></div></div>	159	21	0
Write-In Totals	1	0.55%	<div><div></div></div>	1	0	0
Not Assigned	1	0.55%	<div><div></div></div>	1	0	0
Total Votes Cast	181	100.00%	<div><div></div></div>	160	21	0
Contest Totals	208			185	23	0

SUPERVISOR Union Township 6yr  
Vote For 1

	TOTAL	VOTE %		Election Day	Absentee /Mail-in Ballots	Provisional
REP Bill Davy	143	91.08%	<div><div></div></div>	127	16	0
Write-In Totals	14	8.92%	<div><div></div></div>	14	0	0
Not Assigned	14	8.92%	<div><div></div></div>	14	0	0
Total Votes Cast	157	100.00%	<div><div></div></div>	141	16	0
Contest Totals	208			185	23	0

## Union Township

### AUDITOR Union Township 6yr

Vote For 1

	TOTAL	VOTE %		Election Day	Absentee /Mail-in Ballots	Provisional
Write-In: Lori Seachrist	1	20.00%	<div><div></div></div>	1	0	0
Write-In Totals	5	100.00%	<div><div></div></div>	5	0	0
Not Assigned	4	80.00%	<div><div></div></div>	4	0	0
Total Votes Cast	5	100.00%	<div><div></div></div>	5	0	0
Contest Totals	208			185	23	0

### TAX COLLECTOR Union Township

Vote For 1

	TOTAL	VOTE %		Election Day	Absentee /Mail-in Ballots	Provisional
Write-In: Diane Deljanovan	1	50.00%	<div><div></div></div>	1	0	0
Write-In Totals	2	100.00%	<div><div></div></div>	2	0	0
Not Assigned	1	50.00%	<div><div></div></div>	1	0	0
Total Votes Cast	2	100.00%	<div><div></div></div>	2	0	0
Contest Totals	208			185	23	0

### JUDGE OF ELECTION Union Township

Vote For 1

	TOTAL	VOTE %		Election Day	Absentee /Mail-in Ballots	Provisional
REP JoAnne Tarbox	192	100.00%	<div><div></div></div>	173	19	0
Write-In Totals	0	0.00%	<div><div></div></div>	0	0	0
Not Assigned	0	0.00%	<div><div></div></div>	0	0	0
Total Votes Cast	192	100.00%	<div><div></div></div>	173	19	0
Contest Totals	208			185	23	0

### INSPECTOR OF ELECTION Union Township

Vote For 1

	TOTAL	VOTE %		Election Day	Absentee /Mail-in Ballots	Provisional
REP Catherine Asbury	184	99.46%	<div><div></div></div>	167	17	0
Write-In Totals	1	0.54%	<div><div></div></div>	1	0	0
Not Assigned	1	0.54%	<div><div></div></div>	1	0	0
Total Votes Cast	185	100.00%	<div><div></div></div>	168	17	0
Contest Totals	208			185	23	0

## Union Township

### CASD Region 3

Vote For 2

	TOTAL	VOTE %		Election Day	Absentee /Mail-in Ballots	Provisional
Write-In: Judith Sourbeer	9	34.62%	<div><div></div></div>	9	0	0
Write-In: Ryan Allen	7	26.92%	<div><div></div></div>	7	0	0
Write-In Totals	26	100.00%	<div><div></div></div>	26	0	0
Not Assigned	10	38.46%	<div><div></div></div>	10	0	0
Total Votes Cast	26	100.00%	<div><div></div></div>	26	0	0
Contest Totals	416			370	46	0

### Retention Question 1 Christine Donohue

Vote For 1

	TOTAL	VOTE %		Election Day	Absentee /Mail-in Ballots	Provisional
No	124	62.94%	<div><div></div></div>	116	8	0
Yes	73	37.06%	<div><div></div></div>	58	15	0
Total Votes Cast	197	100.00%	<div><div></div></div>	174	23	0
Contest Totals	208			185	23	0

### Retention Question 2 Kevin M. Dougherty

Vote For 1

	TOTAL	VOTE %		Election Day	Absentee /Mail-in Ballots	Provisional
No	124	62.31%	<div><div></div></div>	114	10	0
Yes	75	37.69%	<div><div></div></div>	62	13	0
Total Votes Cast	199	100.00%	<div><div></div></div>	176	23	0
Contest Totals	208			185	23	0

### Retention Question 3 David Wecht

Vote For 1

	TOTAL	VOTE %		Election Day	Absentee /Mail-in Ballots	Provisional
No	125	63.45%	<div><div></div></div>	116	9	0
Yes	72	36.55%	<div><div></div></div>	58	14	0
Total Votes Cast	197	100.00%	<div><div></div></div>	174	23	0
Contest Totals	208			185	23	0

### Retention Question 4 Alice Beck Dubow

Vote For 1

	TOTAL	VOTE %		Election Day	Absentee /Mail-in Ballots	Provisional
No	113	58.85%	<div><div></div></div>	106	7	0
Yes	79	41.15%	<div><div></div></div>	63	16	0
Total Votes Cast	192	100.00%	<div><div></div></div>	169	23	0
Contest Totals	208			185	23	0

Union Township

Retention Question 5 Michael H. Wojcik						
Vote For 1						
	TOTAL	VOTE %		Election Day	Absentee /Mail-in Ballots	Provisional
No	109	57.67%	<div><div></div></div>	103	6	0
Yes	80	42.33%	<div><div></div></div>	63	17	0
Total Votes Cast	189	100.00%	<div><div></div></div>	166	23	0
Contest Totals	208			185	23	0

Retention Question 6 George W. Wheeler						
Vote For 1						
	TOTAL	VOTE %		Election Day	Absentee /Mail-in Ballots	Provisional
Yes	97	50.52%	<div><div></div></div>	87	10	0
No	95	49.48%	<div><div></div></div>	84	11	0
Total Votes Cast	192	100.00%	<div><div></div></div>	171	21	0
Contest Totals	208			185	23	0

Ward Township

Statistics	TOTAL	Election Day	Absentee /Mail-in Ballots	Provisional
Registered Voters - Total	158			
Ballots Cast - Total	64	53	11	0
Ballots Cast - Blank	0	0	0	0
Voter Turnout - Total	40.51%			

JUDGE OF THE SUPERIOR COURT  
Vote For 1

	TOTAL	VOTE %		Election Day	Absentee /Mail-in Ballots	Provisional
REP Maria Battista	51	79.69%	<div><div></div></div>	44	7	0
DEM Brandon Neuman	13	20.31%	<div><div></div></div>	9	4	0
LBR Daniel Wassmer	0	0.00%	<div><div></div></div>	0	0	0
Write-In Totals	0	0.00%	<div><div></div></div>	0	0	0
Not Assigned	0	0.00%	<div><div></div></div>	0	0	0
Total Votes Cast	64	100.00%	<div><div></div></div>	53	11	0
Contest Totals	64			53	11	0

JUDGE OF THE COMMONWEALTH COURT  
Vote For 1

	TOTAL	VOTE %		Election Day	Absentee /Mail-in Ballots	Provisional
REP Matt Wolford	52	81.25%	<div><div></div></div>	45	7	0
DEM Stella Tsai	12	18.75%	<div><div></div></div>	8	4	0
Write-In Totals	0	0.00%	<div><div></div></div>	0	0	0
Not Assigned	0	0.00%	<div><div></div></div>	0	0	0
Total Votes Cast	64	100.00%	<div><div></div></div>	53	11	0
Contest Totals	64			53	11	0

PROTHONOTARY AND CLERK OF COURTS  
Vote For 1

	TOTAL	VOTE %		Election Day	Absentee /Mail-in Ballots	Provisional
D/R Heather A Lundgren	49	94.23%	<div><div></div></div>	41	8	0
Write-In Totals	3	5.77%	<div><div></div></div>	3	0	0
Not Assigned	3	5.77%	<div><div></div></div>	3	0	0
Total Votes Cast	52	100.00%	<div><div></div></div>	44	8	0
Contest Totals	64			53	11	0

Ward Township

SHERIFF						
Vote For 1						
	TOTAL	VOTE %		Election Day	Absentee /Mail-in Ballots	Provisional
D/R Frank Levindoski	57	100.00%	<div></div>	48	9	0
Write-In Totals	0	0.00%	<div></div>	0	0	0
Not Assigned	0	0.00%	<div></div>	0	0	0
Total Votes Cast	57	100.00%	<div></div>	48	9	0
Contest Totals	64			53	11	0

COUNTY TREASURER						
Vote For 1						
	TOTAL	VOTE %		Election Day	Absentee /Mail-in Ballots	Provisional
D/R Kera L Hackett	54	100.00%	<div></div>	45	9	0
Write-In Totals	0	0.00%	<div></div>	0	0	0
Not Assigned	0	0.00%	<div></div>	0	0	0
Total Votes Cast	54	100.00%	<div></div>	45	9	0
Contest Totals	64			53	11	0

MAGISTERIAL DISTRICT JUDGE 04-3-03						
Vote For 1						
	TOTAL	VOTE %		Election Day	Absentee /Mail-in Ballots	Provisional
D/R Tiffany L Cummings	52	100.00%	<div></div>	45	7	0
Write-In Totals	0	0.00%	<div></div>	0	0	0
Not Assigned	0	0.00%	<div></div>	0	0	0
Total Votes Cast	52	100.00%	<div></div>	45	7	0
Contest Totals	64			53	11	0

SUPERVISOR Ward Township 6yr						
Vote For 1						
	TOTAL	VOTE %		Election Day	Absentee /Mail-in Ballots	Provisional
REP Raymond R Powley	56	100.00%	<div></div>	45	11	0
Write-In Totals	0	0.00%	<div></div>	0	0	0
Not Assigned	0	0.00%	<div></div>	0	0	0
Total Votes Cast	56	100.00%	<div></div>	45	11	0
Contest Totals	64			53	11	0

Ward Township

AUDITOR Ward Township 6yr  
Vote For 1

	TOTAL	VOTE %		Election Day	Absentee /Mail-in Ballots	Provisional
Write-In: Charles Shedden	4	100.00%	<div><div></div></div>	4	0	0
Write-In Totals	4	100.00%	<div><div></div></div>	4	0	0
Not Assigned	0	0.00%	<div><div></div></div>	0	0	0
Total Votes Cast	4	100.00%	<div><div></div></div>	4	0	0
Contest Totals	64			53	11	0

TAX COLLECTOR Ward Township  
Vote For 1

	TOTAL	VOTE %		Election Day	Absentee /Mail-in Ballots	Provisional
Write-In Totals	0			0	0	0
Not Assigned	0			0	0	0
Total Votes Cast	0			0	0	0
Contest Totals	64			53	11	0

JUDGE OF ELECTION Ward Township  
Vote For 1

	TOTAL	VOTE %		Election Day	Absentee /Mail-in Ballots	Provisional
Write-In: Candise Learn	6	75.00%	<div><div></div></div>	6	0	0
Write-In Totals	8	100.00%	<div><div></div></div>	8	0	0
Not Assigned	2	25.00%	<div><div></div></div>	2	0	0
Total Votes Cast	8	100.00%	<div><div></div></div>	8	0	0
Contest Totals	64			53	11	0

INSPECTOR OF ELECTION Ward Township  
Vote For 1

	TOTAL	VOTE %		Election Day	Absentee /Mail-in Ballots	Provisional
REP Jacqueline Tracy	44	89.80%	<div><div></div></div>	35	9	0
Write-In: Barbara L Machmer	4	8.16%	<div><div></div></div>	4	0	0
Write-In Totals	5	10.20%	<div><div></div></div>	5	0	0
Not Assigned	1	2.04%	<div><div></div></div>	1	0	0
Total Votes Cast	49	100.00%	<div><div></div></div>	40	9	0
Contest Totals	64			53	11	0



## Ward Township

### STSD Region 2

Vote For 2

	TOTAL	VOTE %		Election Day	Absentee /Mail-in Ballots	Provisional
REP James D Kreger	43	37.07%	<div><div></div></div>	36	7	0
REP Kyle Heyler	41	35.34%	<div><div></div></div>	34	7	0
DEM Michael Casselberry	18	15.52%	<div><div></div></div>	14	4	0
DEM Janie M. Hilfiger	13	11.21%	<div><div></div></div>	10	3	0
Write-In Totals	1	0.86%	<div><div></div></div>	1	0	0
Not Assigned	1	0.86%	<div><div></div></div>	1	0	0
Total Votes Cast	116	100.00%	<div><div></div></div>	95	21	0
Contest Totals	128			106	22	0

### Retention Question 1 Christine Donohue

Vote For 1

	TOTAL	VOTE %		Election Day	Absentee /Mail-in Ballots	Provisional
No	44	69.84%	<div><div></div></div>	38	6	0
Yes	19	30.16%	<div><div></div></div>	15	4	0
Total Votes Cast	63	100.00%	<div><div></div></div>	53	10	0
Contest Totals	64			53	11	0

### Retention Question 2 Kevin M. Dougherty

Vote For 1

	TOTAL	VOTE %		Election Day	Absentee /Mail-in Ballots	Provisional
No	43	68.25%	<div><div></div></div>	37	6	0
Yes	20	31.75%	<div><div></div></div>	16	4	0
Total Votes Cast	63	100.00%	<div><div></div></div>	53	10	0
Contest Totals	64			53	11	0

### Retention Question 3 David Wecht

Vote For 1

	TOTAL	VOTE %		Election Day	Absentee /Mail-in Ballots	Provisional
No	41	66.13%	<div><div></div></div>	35	6	0
Yes	21	33.87%	<div><div></div></div>	17	4	0
Total Votes Cast	62	100.00%	<div><div></div></div>	52	10	0
Contest Totals	64			53	11	0

### Retention Question 4 Alice Beck Dubow

Vote For 1

	TOTAL	VOTE %		Election Day	Absentee /Mail-in Ballots	Provisional
No	38	63.33%	<div><div></div></div>	34	4	0
Yes	22	36.67%	<div><div></div></div>	16	6	0
Total Votes Cast	60	100.00%	<div><div></div></div>	50	10	0
Contest Totals	64			53	11	0

Ward Township

Retention Question 5 Michael H. Wojcik						
Vote For 1						
	TOTAL	VOTE %		Election Day	Absentee /Mail-in Ballots	Provisional
No	37	61.67%	<div><div></div></div>	33	4	0
Yes	23	38.33%	<div><div></div></div>	16	7	0
Total Votes Cast	60	100.00%	<div><div></div></div>	49	11	0
Contest Totals	64			53	11	0

Retention Question 6 George W. Wheeler						
Vote For 1						
	TOTAL	VOTE %		Election Day	Absentee /Mail-in Ballots	Provisional
Yes	42	68.85%	<div><div></div></div>	34	8	0
No	19	31.15%	<div><div></div></div>	16	3	0
Total Votes Cast	61	100.00%	<div><div></div></div>	50	11	0
Contest Totals	64			53	11	0

Wellsboro Boro Ward 1

Statistics	TOTAL	Election Day	Absentee /Mail-in Ballots	Provisional
Registered Voters - Total	1,131			
Ballots Cast - Total	452	362	90	0
Ballots Cast - Blank	0	0	0	0
Voter Turnout - Total	39.96%			

JUDGE OF THE SUPERIOR COURT  
Vote For 1

	TOTAL	VOTE %		Election Day	Absentee /Mail-in Ballots	Provisional
REP Maria Battista	265	60.92%	<div><div></div></div>	228	37	0
DEM Brandon Neuman	158	36.32%	<div><div></div></div>	114	44	0
LBR Daniel Wassmer	12	2.76%	<div><div></div></div>	7	5	0
Write-In Totals	0	0.00%	<div><div></div></div>	0	0	0
Not Assigned	0	0.00%	<div><div></div></div>	0	0	0
Total Votes Cast	435	100.00%	<div><div></div></div>	349	86	0
Contest Totals	452			362	90	0

JUDGE OF THE COMMONWEALTH COURT  
Vote For 1

	TOTAL	VOTE %		Election Day	Absentee /Mail-in Ballots	Provisional
REP Matt Wolford	263	59.91%	<div><div></div></div>	224	39	0
DEM Stella Tsai	176	40.09%	<div><div></div></div>	129	47	0
Write-In Totals	0	0.00%	<div><div></div></div>	0	0	0
Not Assigned	0	0.00%	<div><div></div></div>	0	0	0
Total Votes Cast	439	100.00%	<div><div></div></div>	353	86	0
Contest Totals	452			362	90	0

PROTHONOTARY AND CLERK OF COURTS  
Vote For 1

	TOTAL	VOTE %		Election Day	Absentee /Mail-in Ballots	Provisional
D/R Heather A Lundgren	388	93.72%	<div><div></div></div>	309	79	0
Write-In Totals	26	6.28%	<div><div></div></div>	23	3	0
Not Assigned	26	6.28%	<div><div></div></div>	23	3	0
Total Votes Cast	414	100.00%	<div><div></div></div>	332	82	0
Contest Totals	452			362	90	0

Wellsboro Boro Ward 1

SHERIFF						
Vote For 1						
	TOTAL	VOTE %		Election Day	Absentee /Mail-in Ballots	Provisional
D/R Frank Levindoski	416	99.05%	<div><div></div></div>	334	82	0
Write-In Totals	4	0.95%	<div><div></div></div>	4	0	0
Not Assigned	4	0.95%	<div><div></div></div>	4	0	0
Total Votes Cast	420	100.00%	<div><div></div></div>	338	82	0
Contest Totals	452			362	90	0

COUNTY TREASURER						
Vote For 1						
	TOTAL	VOTE %		Election Day	Absentee /Mail-in Ballots	Provisional
D/R Kera L Hackett	404	99.75%	<div><div></div></div>	324	80	0
Write-In Totals	1	0.25%	<div><div></div></div>	1	0	0
Not Assigned	1	0.25%	<div><div></div></div>	1	0	0
Total Votes Cast	405	100.00%	<div><div></div></div>	325	80	0
Contest Totals	452			362	90	0

MAYOR Wellsboro Borough Ward One						
Vote For 1						
	TOTAL	VOTE %		Election Day	Absentee /Mail-in Ballots	Provisional
REP Craig West	328	93.45%	<div><div></div></div>	274	54	0
Write-In Totals	23	6.55%	<div><div></div></div>	15	8	0
Not Assigned	23	6.55%	<div><div></div></div>	15	8	0
Total Votes Cast	351	100.00%	<div><div></div></div>	289	62	0
Contest Totals	452			362	90	0

MEMBER OF COUNCIL Wellsboro Borough Ward One 4yr						
Vote For 1						
	TOTAL	VOTE %		Election Day	Absentee /Mail-in Ballots	Provisional
REP Julie A Henry	348	97.75%	<div><div></div></div>	282	66	0
Write-In Totals	8	2.25%	<div><div></div></div>	6	2	0
Not Assigned	8	2.25%	<div><div></div></div>	6	2	0
Total Votes Cast	356	100.00%	<div><div></div></div>	288	68	0
Contest Totals	452			362	90	0

## Wellsboro Boro Ward 1

### TAX COLLECTOR Wellsboro Boro Ward 1

Vote For 1

	TOTAL	VOTE %		Election Day	Absentee /Mail-in Ballots	Provisional
REP Mary A Carson	383	98.97%	<div><div></div></div>	310	73	0
Write-In Totals	4	1.03%	<div><div></div></div>	2	2	0
Not Assigned	4	1.03%	<div><div></div></div>	2	2	0
Total Votes Cast	387	100.00%	<div><div></div></div>	312	75	0
Contest Totals	452			362	90	0

### JUDGE OF ELECTION Wellsboro Boro Ward 1

Vote For 1

	TOTAL	VOTE %		Election Day	Absentee /Mail-in Ballots	Provisional
Write-In: Rachel Burrous	3	13.64%	<div><div></div></div>	3	0	0
Write-In Totals	22	100.00%	<div><div></div></div>	16	6	0
Not Assigned	19	86.36%	<div><div></div></div>	13	6	0
Total Votes Cast	22	100.00%	<div><div></div></div>	16	6	0
Contest Totals	452			362	90	0

### INSPECTOR OF ELECTION Wellsboro Boro Ward 1

Vote For 1

	TOTAL	VOTE %		Election Day	Absentee /Mail-in Ballots	Provisional
Write-In: Burke Carpenter	1	5.56%	<div><div></div></div>	0	1	0
Write-In: Cindy Copp	1	5.56%	<div><div></div></div>	1	0	0
Write-In: Amy Carpenter	1	5.56%	<div><div></div></div>	1	0	0
Write-In: William Killgore	1	5.56%	<div><div></div></div>	1	0	0
Write-In Totals	18	100.00%	<div><div></div></div>	14	4	0
Not Assigned	14	77.78%	<div><div></div></div>	11	3	0
Total Votes Cast	18	100.00%	<div><div></div></div>	14	4	0
Contest Totals	452			362	90	0

### WASD Wellsboro Area

Vote For 4

	TOTAL	VOTE %		Election Day	Absentee /Mail-in Ballots	Provisional
D/R Christopher S Gastrock	286	26.58%	<div><div></div></div>	225	61	0
D/R Valerie Baltzley	283	26.30%	<div><div></div></div>	222	61	0
REP Maegan McConnell	256	23.79%	<div><div></div></div>	209	47	0
REP Eric Baldwin	229	21.28%	<div><div></div></div>	186	43	0
Write-In Totals	22	2.04%	<div><div></div></div>	15	7	0
Not Assigned	22	2.04%	<div><div></div></div>	15	7	0
Total Votes Cast	1,076	100.00%	<div><div></div></div>	857	219	0
Contest Totals	1,808			1,448	360	0

## Wellsboro Boro Ward 1

### Retention Question 1 Christine Donohue

Vote For 1

	TOTAL	VOTE %		Election Day	Absentee /Mail-in Ballots	Provisional
No	224	52.96%	<div><div></div></div>	199	25	0
Yes	199	47.04%	<div><div></div></div>	141	58	0
Total Votes Cast	423	100.00%	<div><div></div></div>	340	83	0
Contest Totals	452			362	90	0

### Retention Question 2 Kevin M. Dougherty

Vote For 1

	TOTAL	VOTE %		Election Day	Absentee /Mail-in Ballots	Provisional
No	222	52.48%	<div><div></div></div>	195	27	0
Yes	201	47.52%	<div><div></div></div>	146	55	0
Total Votes Cast	423	100.00%	<div><div></div></div>	341	82	0
Contest Totals	452			362	90	0

### Retention Question 3 David Wecht

Vote For 1

	TOTAL	VOTE %		Election Day	Absentee /Mail-in Ballots	Provisional
No	222	52.98%	<div><div></div></div>	194	28	0
Yes	197	47.02%	<div><div></div></div>	143	54	0
Total Votes Cast	419	100.00%	<div><div></div></div>	337	82	0
Contest Totals	452			362	90	0

### Retention Question 4 Alice Beck Dubow

Vote For 1

	TOTAL	VOTE %		Election Day	Absentee /Mail-in Ballots	Provisional
No	203	50.12%	<div><div></div></div>	174	29	0
Yes	202	49.88%	<div><div></div></div>	153	49	0
Total Votes Cast	405	100.00%	<div><div></div></div>	327	78	0
Contest Totals	452			362	90	0

### Retention Question 5 Michael H. Wojcik

Vote For 1

	TOTAL	VOTE %		Election Day	Absentee /Mail-in Ballots	Provisional
Yes	208	50.86%	<div><div></div></div>	158	50	0
No	201	49.14%	<div><div></div></div>	171	30	0
Total Votes Cast	409	100.00%	<div><div></div></div>	329	80	0
Contest Totals	452			362	90	0

Wellsboro Boro Ward 1

Retention Question 6 George W. Wheeler						
Vote For 1						
	TOTAL	VOTE %		Election Day	Absentee /Mail-in Ballots	Provisional
Yes	319	75.77%	<div><div></div></div>	253	66	0
No	102	24.23%	<div><div></div></div>	85	17	0
Total Votes Cast	421	100.00%	<div><div></div></div>	338	83	0
Contest Totals	452			362	90	0

Wellsboro Boro Ward 2

Statistics	TOTAL	Election Day	Absentee /Mail-in Ballots	Provisional
Registered Voters - Total	1,148			
Ballots Cast - Total	552	411	139	2
Ballots Cast - Blank	0	0	0	0
Voter Turnout - Total	48.08%			

JUDGE OF THE SUPERIOR COURT  
Vote For 1

	TOTAL	VOTE %		Election Day	Absentee /Mail-in Ballots	Provisional
REP Maria Battista	286	53.46%	<div><div></div></div>	239	45	2
DEM Brandon Neuman	237	44.30%	<div><div></div></div>	149	88	0
LBR Daniel Wassmer	11	2.06%	<div><div></div></div>	8	3	0
Write-In Totals	1	0.19%	<div><div></div></div>	1	0	0
Not Assigned	1	0.19%	<div><div></div></div>	1	0	0
Total Votes Cast	535	100.00%	<div><div></div></div>	397	136	2
Contest Totals	552			411	139	2

JUDGE OF THE COMMONWEALTH COURT  
Vote For 1

	TOTAL	VOTE %		Election Day	Absentee /Mail-in Ballots	Provisional
REP Matt Wolford	283	53.50%	<div><div></div></div>	238	43	2
DEM Stella Tsai	246	46.50%	<div><div></div></div>	156	90	0
Write-In Totals	0	0.00%	<div><div></div></div>	0	0	0
Not Assigned	0	0.00%	<div><div></div></div>	0	0	0
Total Votes Cast	529	100.00%	<div><div></div></div>	394	133	2
Contest Totals	552			411	139	2

PROTHONOTARY AND CLERK OF COURTS  
Vote For 1

	TOTAL	VOTE %		Election Day	Absentee /Mail-in Ballots	Provisional
D/R Heather A Lundgren	481	95.44%	<div><div></div></div>	364	115	2
Write-In Totals	23	4.56%	<div><div></div></div>	18	5	0
Not Assigned	23	4.56%	<div><div></div></div>	18	5	0
Total Votes Cast	504	100.00%	<div><div></div></div>	382	120	2
Contest Totals	552			411	139	2



Wellsboro Boro Ward 2

SHERIFF						
Vote For 1						
	TOTAL	VOTE %		Election Day	Absentee /Mail-in Ballots	Provisional
D/R Frank Levindoski	504	98.82%	<div><div></div></div>	380	122	2
Write-In Totals	6	1.18%	<div><div></div></div>	6	0	0
Not Assigned	6	1.18%	<div><div></div></div>	6	0	0
Total Votes Cast	510	100.00%	<div><div></div></div>	386	122	2
Contest Totals	552			411	139	2

COUNTY TREASURER						
Vote For 1						
	TOTAL	VOTE %		Election Day	Absentee /Mail-in Ballots	Provisional
D/R Kera L Hackett	485	99.39%	<div><div></div></div>	370	113	2
Write-In Totals	3	0.61%	<div><div></div></div>	2	1	0
Not Assigned	3	0.61%	<div><div></div></div>	2	1	0
Total Votes Cast	488	100.00%	<div><div></div></div>	372	114	2
Contest Totals	552			411	139	2

MAYOR Wellsboro Borough Ward Two						
Vote For 1						
	TOTAL	VOTE %		Election Day	Absentee /Mail-in Ballots	Provisional
REP Craig West	388	93.05%	<div><div></div></div>	300	86	2
Write-In Totals	29	6.95%	<div><div></div></div>	23	6	0
Not Assigned	29	6.95%	<div><div></div></div>	23	6	0
Total Votes Cast	417	100.00%	<div><div></div></div>	323	92	2
Contest Totals	552			411	139	2

MEMBER OF COUNCIL Wellsboro Borough Ward Two 4yr						
Vote For 2						
	TOTAL	VOTE %		Election Day	Absentee /Mail-in Ballots	Provisional
REP Matthew S DeCamp	371	54.16%	<div><div></div></div>	298	71	2
DEM Rachel Smith	302	44.09%	<div><div></div></div>	209	93	0
Write-In Totals	12	1.75%	<div><div></div></div>	8	4	0
Not Assigned	12	1.75%	<div><div></div></div>	8	4	0
Total Votes Cast	685	100.00%	<div><div></div></div>	515	168	2
Contest Totals	1,104			822	278	4

## Wellsboro Boro Ward 2

### TAX COLLECTOR Wellsboro Boro Ward 2

Vote For 1

	TOTAL	VOTE %		Election Day	Absentee /Mail-in Ballots	Provisional
REP Mary A Carson	448	99.12%	<div><div></div></div>	343	103	2
Write-In Totals	4	0.88%	<div><div></div></div>	2	2	0
Not Assigned	4	0.88%	<div><div></div></div>	2	2	0
Total Votes Cast	452	100.00%	<div><div></div></div>	345	105	2
Contest Totals	552			411	139	2

### JUDGE OF ELECTION Wellsboro Boro Ward 2

Vote For 1

	TOTAL	VOTE %		Election Day	Absentee /Mail-in Ballots	Provisional
DEM Jennifer A Roth	381	96.95%	<div><div></div></div>	275	106	0
Write-In Totals	12	3.05%	<div><div></div></div>	11	1	0
Not Assigned	12	3.05%	<div><div></div></div>	11	1	0
Total Votes Cast	393	100.00%	<div><div></div></div>	286	107	0
Contest Totals	552			411	139	2

### INSPECTOR OF ELECTION Wellsboro Boro Ward 2

Vote For 1

	TOTAL	VOTE %		Election Day	Absentee /Mail-in Ballots	Provisional
REP Mary Ellen Rupert	424	97.03%	<div><div></div></div>	330	92	2
Write-In: Jeffrey Poole	5	1.14%	<div><div></div></div>	4	1	0
Write-In Totals	13	2.97%	<div><div></div></div>	9	4	0
Not Assigned	8	1.83%	<div><div></div></div>	5	3	0
Total Votes Cast	437	100.00%	<div><div></div></div>	339	96	2
Contest Totals	552			411	139	2

### WASD Wellsboro Area

Vote For 4

	TOTAL	VOTE %		Election Day	Absentee /Mail-in Ballots	Provisional
D/R Valerie Baltzley	369	27.58%	<div><div></div></div>	273	94	2
D/R Christopher S Gastrock	361	26.98%	<div><div></div></div>	267	93	1
REP Maegan McConnell	306	22.87%	<div><div></div></div>	247	57	2
REP Eric Baldwin	272	20.33%	<div><div></div></div>	222	48	2
Write-In Totals	30	2.24%	<div><div></div></div>	25	5	0
Not Assigned	30	2.24%	<div><div></div></div>	25	5	0
Total Votes Cast	1,338	100.00%	<div><div></div></div>	1,034	297	7
Contest Totals	2,208			1,644	556	8

## Wellsboro Boro Ward 2

### Retention Question 1 Christine Donohue

Vote For 1

	TOTAL	VOTE %		Election Day	Absentee /Mail-in Ballots	Provisional
Yes	277	52.46%	<div><div></div></div>	177	100	0
No	251	47.54%	<div><div></div></div>	216	33	2
Total Votes Cast	528	100.00%	<div><div></div></div>	393	133	2
Contest Totals	552			411	139	2

### Retention Question 2 Kevin M. Dougherty

Vote For 1

	TOTAL	VOTE %		Election Day	Absentee /Mail-in Ballots	Provisional
Yes	273	51.90%	<div><div></div></div>	175	98	0
No	253	48.10%	<div><div></div></div>	217	34	2
Total Votes Cast	526	100.00%	<div><div></div></div>	392	132	2
Contest Totals	552			411	139	2

### Retention Question 3 David Wecht

Vote For 1

	TOTAL	VOTE %		Election Day	Absentee /Mail-in Ballots	Provisional
Yes	270	51.63%	<div><div></div></div>	172	98	0
No	253	48.37%	<div><div></div></div>	217	34	2
Total Votes Cast	523	100.00%	<div><div></div></div>	389	132	2
Contest Totals	552			411	139	2

### Retention Question 4 Alice Beck Dubow

Vote For 1

	TOTAL	VOTE %		Election Day	Absentee /Mail-in Ballots	Provisional
Yes	293	57.12%	<div><div></div></div>	199	94	0
No	220	42.88%	<div><div></div></div>	182	36	2
Total Votes Cast	513	100.00%	<div><div></div></div>	381	130	2
Contest Totals	552			411	139	2

### Retention Question 5 Michael H. Wojcik

Vote For 1

	TOTAL	VOTE %		Election Day	Absentee /Mail-in Ballots	Provisional
Yes	292	57.59%	<div><div></div></div>	198	94	0
No	215	42.41%	<div><div></div></div>	182	32	1
Total Votes Cast	507	100.00%	<div><div></div></div>	380	126	1
Contest Totals	552			411	139	2

Wellsboro Boro Ward 2

Retention Question 6 George W. Wheeler						
Vote For 1						
	TOTAL	VOTE %		Election Day	Absentee /Mail-in Ballots	Provisional
Yes	411	79.96%	<div><div></div></div>	313	96	2
No	103	20.04%	<div><div></div></div>	71	32	0
Total Votes Cast	514	100.00%	<div><div></div></div>	384	128	2
Contest Totals	552			411	139	2

Westfield Township

Statistics	TOTAL	Election Day	Absentee /Mail-in Ballots	Provisional
Registered Voters - Total	572			
Ballots Cast - Total	196	170	26	0
Ballots Cast - Blank	0	0	0	0
Voter Turnout - Total	34.27%			

JUDGE OF THE SUPERIOR COURT  
Vote For 1

	TOTAL	VOTE %		Election Day	Absentee /Mail-in Ballots	Provisional
REP Maria Battista	136	70.47%	<div><div></div></div>	124	12	0
DEM Brandon Neuman	53	27.46%	<div><div></div></div>	41	12	0
LBR Daniel Wassmer	4	2.07%	<div><div></div></div>	3	1	0
Write-In Totals	0	0.00%	<div><div></div></div>	0	0	0
Not Assigned	0	0.00%	<div><div></div></div>	0	0	0
Total Votes Cast	193	100.00%	<div><div></div></div>	168	25	0
Contest Totals	196			170	26	0

JUDGE OF THE COMMONWEALTH COURT  
Vote For 1

	TOTAL	VOTE %		Election Day	Absentee /Mail-in Ballots	Provisional
REP Matt Wolford	141	73.06%	<div><div></div></div>	127	14	0
DEM Stella Tsai	52	26.94%	<div><div></div></div>	41	11	0
Write-In Totals	0	0.00%	<div><div></div></div>	0	0	0
Not Assigned	0	0.00%	<div><div></div></div>	0	0	0
Total Votes Cast	193	100.00%	<div><div></div></div>	168	25	0
Contest Totals	196			170	26	0

PROTHONOTARY AND CLERK OF COURTS  
Vote For 1

	TOTAL	VOTE %		Election Day	Absentee /Mail-in Ballots	Provisional
D/R Heather A Lundgren	164	96.47%	<div><div></div></div>	143	21	0
Write-In Totals	6	3.53%	<div><div></div></div>	6	0	0
Not Assigned	6	3.53%	<div><div></div></div>	6	0	0
Total Votes Cast	170	100.00%	<div><div></div></div>	149	21	0
Contest Totals	196			170	26	0

Westfield Township

SHERIFF						
Vote For 1						
	TOTAL	VOTE %		Election Day	Absentee /Mail-in Ballots	Provisional
D/R Frank Levindoski	174	100.00%	<div></div>	153	21	0
Write-In Totals	0	0.00%	<div></div>	0	0	0
Not Assigned	0	0.00%	<div></div>	0	0	0
Total Votes Cast	174	100.00%	<div></div>	153	21	0
Contest Totals	196			170	26	0

COUNTY TREASURER						
Vote For 1						
	TOTAL	VOTE %		Election Day	Absentee /Mail-in Ballots	Provisional
D/R Kera L Hackett	175	100.00%	<div></div>	154	21	0
Write-In Totals	0	0.00%	<div></div>	0	0	0
Not Assigned	0	0.00%	<div></div>	0	0	0
Total Votes Cast	175	100.00%	<div></div>	154	21	0
Contest Totals	196			170	26	0

SUPERVISOR Westfield Township 6yr						
Vote For 1						
	TOTAL	VOTE %		Election Day	Absentee /Mail-in Ballots	Provisional
REP John Painter	171	98.84%	<div></div>	153	18	0
Write-In Totals	2	1.16%	<div></div>	2	0	0
Not Assigned	2	1.16%	<div></div>	2	0	0
Total Votes Cast	173	100.00%	<div></div>	155	18	0
Contest Totals	196			170	26	0

AUDITOR Westfield Township 6yr						
Vote For 1						
	TOTAL	VOTE %		Election Day	Absentee /Mail-in Ballots	Provisional
REP Daphne Zelinka	168	100.00%	<div></div>	148	20	0
Write-In Totals	0	0.00%	<div></div>	0	0	0
Not Assigned	0	0.00%	<div></div>	0	0	0
Total Votes Cast	168	100.00%	<div></div>	148	20	0
Contest Totals	196			170	26	0

## Westfield Township

### AUDITOR Westfield Township 2yr

Vote For 1

	TOTAL	VOTE %		Election Day	Absentee /Mail-in Ballots	Provisional
Write-In: Kristin Zaidi	2	50.00%	<div><div></div></div>	2	0	0
Write-In Totals	4	100.00%	<div><div></div></div>	4	0	0
Not Assigned	2	50.00%	<div><div></div></div>	2	0	0
Total Votes Cast	4	100.00%	<div><div></div></div>	4	0	0
Contest Totals	196			170	26	0

### TAX COLLECTOR Westfield Township

Vote For 1

	TOTAL	VOTE %		Election Day	Absentee /Mail-in Ballots	Provisional
Write-In: Julie Whitesell	2	50.00%	<div><div></div></div>	2	0	0
Write-In Totals	4	100.00%	<div><div></div></div>	4	0	0
Not Assigned	2	50.00%	<div><div></div></div>	2	0	0
Total Votes Cast	4	100.00%	<div><div></div></div>	4	0	0
Contest Totals	196			170	26	0

### JUDGE OF ELECTION Westfield Township

Vote For 1

	TOTAL	VOTE %		Election Day	Absentee /Mail-in Ballots	Provisional
Write-In: Denise Clark	6	85.71%	<div><div></div></div>	6	0	0
Write-In Totals	7	100.00%	<div><div></div></div>	7	0	0
Not Assigned	1	14.29%	<div><div></div></div>	1	0	0
Total Votes Cast	7	100.00%	<div><div></div></div>	7	0	0
Contest Totals	196			170	26	0

### INSPECTOR OF ELECTION Westfield Township

Vote For 1

	TOTAL	VOTE %		Election Day	Absentee /Mail-in Ballots	Provisional
DEM Lynda Painter	100	51.55%	<div><div></div></div>	85	15	0
REP Denise Clark	94	48.45%	<div><div></div></div>	84	10	0
Write-In Totals	0	0.00%	<div><div></div></div>	0	0	0
Not Assigned	0	0.00%	<div><div></div></div>	0	0	0
Total Votes Cast	194	100.00%	<div><div></div></div>	169	25	0
Contest Totals	196			170	26	0

## Westfield Township

### NTSD Region 3

Vote For 2

	TOTAL	VOTE %		Election Day	Absentee /Mail-in Ballots	Provisional
D/R Kimberley Strauser	127	56.70%	<div><div></div></div>	117	10	0
DEM Denise R Mack	96	42.86%	<div><div></div></div>	77	19	0
Write-In Totals	1	0.45%	<div><div></div></div>	1	0	0
Not Assigned	1	0.45%	<div><div></div></div>	1	0	0
Total Votes Cast	224	100.00%	<div><div></div></div>	195	29	0
Contest Totals	392			340	52	0

### Retention Question 1 Christine Donohue

Vote For 1

	TOTAL	VOTE %		Election Day	Absentee /Mail-in Ballots	Provisional
No	112	60.87%	<div><div></div></div>	104	8	0
Yes	72	39.13%	<div><div></div></div>	57	15	0
Total Votes Cast	184	100.00%	<div><div></div></div>	161	23	0
Contest Totals	196			170	26	0

### Retention Question 2 Kevin M. Dougherty

Vote For 1

	TOTAL	VOTE %		Election Day	Absentee /Mail-in Ballots	Provisional
No	115	62.50%	<div><div></div></div>	104	11	0
Yes	69	37.50%	<div><div></div></div>	56	13	0
Total Votes Cast	184	100.00%	<div><div></div></div>	160	24	0
Contest Totals	196			170	26	0

### Retention Question 3 David Wecht

Vote For 1

	TOTAL	VOTE %		Election Day	Absentee /Mail-in Ballots	Provisional
No	113	61.41%	<div><div></div></div>	103	10	0
Yes	71	38.59%	<div><div></div></div>	57	14	0
Total Votes Cast	184	100.00%	<div><div></div></div>	160	24	0
Contest Totals	196			170	26	0

### Retention Question 4 Alice Beck Dubow

Vote For 1

	TOTAL	VOTE %		Election Day	Absentee /Mail-in Ballots	Provisional
No	101	56.11%	<div><div></div></div>	94	7	0
Yes	79	43.89%	<div><div></div></div>	64	15	0
Total Votes Cast	180	100.00%	<div><div></div></div>	158	22	0
Contest Totals	196			170	26	0



Westfield Township

Retention Question 5 Michael H. Wojcik						
Vote For 1						
	TOTAL	VOTE %		Election Day	Absentee /Mail-in Ballots	Provisional
No	98	55.06%	<div><div></div></div>	90	8	0
Yes	80	44.94%	<div><div></div></div>	66	14	0
Total Votes Cast	178	100.00%	<div><div></div></div>	156	22	0
Contest Totals	196			170	26	0

Retention Question 6 George W. Wheeler						
Vote For 1						
	TOTAL	VOTE %		Election Day	Absentee /Mail-in Ballots	Provisional
Yes	103	57.22%	<div><div></div></div>	89	14	0
No	77	42.78%	<div><div></div></div>	70	7	0
Total Votes Cast	180	100.00%	<div><div></div></div>	159	21	0
Contest Totals	196			170	26	0

Westfield Borough

Statistics	TOTAL	Election Day	Absentee /Mail-in Ballots	Provisional
Registered Voters - Total	561			
Ballots Cast - Total	165	141	24	0
Ballots Cast - Blank	0	0	0	0
Voter Turnout - Total	29.41%			

JUDGE OF THE SUPERIOR COURT  
Vote For 1

	TOTAL	VOTE %		Election Day	Absentee /Mail-in Ballots	Provisional
REP Maria Battista	109	67.28%	<div><div></div></div>	104	5	0
DEM Brandon Neuman	50	30.86%	<div><div></div></div>	32	18	0
LBR Daniel Wassmer	3	1.85%	<div><div></div></div>	2	1	0
Write-In Totals	0	0.00%	<div><div></div></div>	0	0	0
Not Assigned	0	0.00%	<div><div></div></div>	0	0	0
Total Votes Cast	162	100.00%	<div><div></div></div>	138	24	0
Contest Totals	165			141	24	0

JUDGE OF THE COMMONWEALTH COURT  
Vote For 1

	TOTAL	VOTE %		Election Day	Absentee /Mail-in Ballots	Provisional
REP Matt Wolford	115	71.43%	<div><div></div></div>	107	8	0
DEM Stella Tsai	46	28.57%	<div><div></div></div>	31	15	0
Write-In Totals	0	0.00%	<div><div></div></div>	0	0	0
Not Assigned	0	0.00%	<div><div></div></div>	0	0	0
Total Votes Cast	161	100.00%	<div><div></div></div>	138	23	0
Contest Totals	165			141	24	0

PROTHONOTARY AND CLERK OF COURTS  
Vote For 1

	TOTAL	VOTE %		Election Day	Absentee /Mail-in Ballots	Provisional
D/R Heather A Lundgren	147	98.00%	<div><div></div></div>	124	23	0
Write-In Totals	3	2.00%	<div><div></div></div>	2	1	0
Not Assigned	3	2.00%	<div><div></div></div>	2	1	0
Total Votes Cast	150	100.00%	<div><div></div></div>	126	24	0
Contest Totals	165			141	24	0

## Westfield Borough

### SHERIFF

Vote For 1

	TOTAL	VOTE %		Election Day	Absentee /Mail-in Ballots	Provisional
D/R Frank Levindoski	156	100.00%	<div><div></div></div>	132	24	0
Write-In Totals	0	0.00%	<div><div></div></div>	0	0	0
Not Assigned	0	0.00%	<div><div></div></div>	0	0	0
Total Votes Cast	156	100.00%	<div><div></div></div>	132	24	0
Contest Totals	165			141	24	0

### COUNTY TREASURER

Vote For 1

	TOTAL	VOTE %		Election Day	Absentee /Mail-in Ballots	Provisional
D/R Kera L Hackett	153	100.00%	<div><div></div></div>	129	24	0
Write-In Totals	0	0.00%	<div><div></div></div>	0	0	0
Not Assigned	0	0.00%	<div><div></div></div>	0	0	0
Total Votes Cast	153	100.00%	<div><div></div></div>	129	24	0
Contest Totals	165			141	24	0

### MAYOR Westfield Borough

Vote For 1

	TOTAL	VOTE %		Election Day	Absentee /Mail-in Ballots	Provisional
REP Faun James	153	97.45%	<div><div></div></div>	132	21	0
Write-In Totals	4	2.55%	<div><div></div></div>	2	2	0
Not Assigned	4	2.55%	<div><div></div></div>	2	2	0
Total Votes Cast	157	100.00%	<div><div></div></div>	134	23	0
Contest Totals	165			141	24	0

### MEMBER OF COUNCIL Westfield Borough 4yr

Vote For 4

	TOTAL	VOTE %		Election Day	Absentee /Mail-in Ballots	Provisional
REP Michael James	133	42.90%	<div><div></div></div>	118	15	0
REP Holly S Zengerle	123	39.68%	<div><div></div></div>	107	16	0
Write-In: Roger Watkins	20	6.45%	<div><div></div></div>	19	1	0
Write-In: Derek Eldridge	10	3.23%	<div><div></div></div>	10	0	0
Write-In Totals	54	17.42%	<div><div></div></div>	50	4	0
Not Assigned	24	7.74%	<div><div></div></div>	21	3	0
Total Votes Cast	310	100.00%	<div><div></div></div>	275	35	0
Contest Totals	660			564	96	0

## Westfield Borough

### MEMBER OF COUNCIL Westfield Borough 2yr

Vote For 1

	TOTAL	VOTE %		Election Day	Absentee /Mail-in Ballots	Provisional
Write-In: Douglas Rowland	7	28.00%	<div><div></div></div>	6	1	0
Write-In Totals	25	100.00%	<div><div></div></div>	20	5	0
Not Assigned	18	72.00%	<div><div></div></div>	14	4	0
Total Votes Cast	25	100.00%	<div><div></div></div>	20	5	0
Contest Totals	165			141	24	0

### TAX COLLECTOR Westfield Borough

Vote For 1

	TOTAL	VOTE %		Election Day	Absentee /Mail-in Ballots	Provisional
DEM Constance E Reed	143	100.00%	<div><div></div></div>	120	23	0
Write-In Totals	0	0.00%	<div><div></div></div>	0	0	0
Not Assigned	0	0.00%	<div><div></div></div>	0	0	0
Total Votes Cast	143	100.00%	<div><div></div></div>	120	23	0
Contest Totals	165			141	24	0

### JUDGE OF ELECTION Westfield Borough

Vote For 1

	TOTAL	VOTE %		Election Day	Absentee /Mail-in Ballots	Provisional
DEM Louise J Wheaton	131	100.00%	<div><div></div></div>	110	21	0
Write-In Totals	0	0.00%	<div><div></div></div>	0	0	0
Not Assigned	0	0.00%	<div><div></div></div>	0	0	0
Total Votes Cast	131	100.00%	<div><div></div></div>	110	21	0
Contest Totals	165			141	24	0

### INSPECTOR OF ELECTION Westfield Borough

Vote For 1

	TOTAL	VOTE %		Election Day	Absentee /Mail-in Ballots	Provisional
REP Gary F Bisel	105	66.04%	<div><div></div></div>	95	10	0
DEM Joan M Weidman	54	33.96%	<div><div></div></div>	40	14	0
Write-In Totals	0	0.00%	<div><div></div></div>	0	0	0
Not Assigned	0	0.00%	<div><div></div></div>	0	0	0
Total Votes Cast	159	100.00%	<div><div></div></div>	135	24	0
Contest Totals	165			141	24	0

## Westfield Borough

### NTSD Region 3

Vote For 2

	TOTAL	VOTE %		Election Day	Absentee /Mail-in Ballots	Provisional
D/R Kimberley Strauser	125	57.08%	<div><div></div></div>	109	16	0
DEM Denise R Mack	94	42.92%	<div><div></div></div>	74	20	0
Write-In Totals	0	0.00%	<div><div></div></div>	0	0	0
Not Assigned	0	0.00%	<div><div></div></div>	0	0	0
Total Votes Cast	219	100.00%	<div><div></div></div>	183	36	0
Contest Totals	330			282	48	0

### Retention Question 1 Christine Donohue

Vote For 1

	TOTAL	VOTE %		Election Day	Absentee /Mail-in Ballots	Provisional
No	94	60.26%	<div><div></div></div>	86	8	0
Yes	62	39.74%	<div><div></div></div>	46	16	0
Total Votes Cast	156	100.00%	<div><div></div></div>	132	24	0
Contest Totals	165			141	24	0

### Retention Question 2 Kevin M. Dougherty

Vote For 1

	TOTAL	VOTE %		Election Day	Absentee /Mail-in Ballots	Provisional
No	95	60.90%	<div><div></div></div>	88	7	0
Yes	61	39.10%	<div><div></div></div>	44	17	0
Total Votes Cast	156	100.00%	<div><div></div></div>	132	24	0
Contest Totals	165			141	24	0

### Retention Question 3 David Wecht

Vote For 1

	TOTAL	VOTE %		Election Day	Absentee /Mail-in Ballots	Provisional
No	91	58.71%	<div><div></div></div>	85	6	0
Yes	64	41.29%	<div><div></div></div>	46	18	0
Total Votes Cast	155	100.00%	<div><div></div></div>	131	24	0
Contest Totals	165			141	24	0

### Retention Question 4 Alice Beck Dubow

Vote For 1

	TOTAL	VOTE %		Election Day	Absentee /Mail-in Ballots	Provisional
No	103	66.88%	<div><div></div></div>	93	10	0
Yes	51	33.12%	<div><div></div></div>	37	14	0
Total Votes Cast	154	100.00%	<div><div></div></div>	130	24	0
Contest Totals	165			141	24	0

Westfield Borough

Retention Question 5 Michael H. Wojcik  
Vote For 1

	TOTAL	VOTE %		Election Day	Absentee /Mail-in Ballots	Provisional
No	93	59.62%	<div><div></div></div>	85	8	0
Yes	63	40.38%	<div><div></div></div>	47	16	0
Total Votes Cast	156	100.00%	<div><div></div></div>	132	24	0
Contest Totals	165			141	24	0

Retention Question 6 George W. Wheeler  
Vote For 1

	TOTAL	VOTE %		Election Day	Absentee /Mail-in Ballots	Provisional
Yes	91	57.59%	<div><div></div></div>	77	14	0
No	67	42.41%	<div><div></div></div>	57	10	0
Total Votes Cast	158	100.00%	<div><div></div></div>	134	24	0
Contest Totals	165			141	24	0



SCOTT L. METZGER, COMMISSIONER  
MARC C. SORTMAN, COMMISSIONER  
MARK MUSSINA, COMMISSIONER

## BOARD OF ELECTIONS

LYCOMING COUNTY, PENNSYLVANIA  
48 WEST THIRD STREET  
WILLIAMSPORT PA 17701  
TELEPHONE: (570) 327-2267  
DIRECTOR OF ELECTIONS AND REGISTRATION  
FORREST K. LEHMAN  
CHRISTOPHER H. KENYON, SOLICITOR  
MICHAEL HAGAN, CHIEF CLERK

Tioga County Board of Elections  
118 Main St  
Wellsboro, PA 16901

7 November 2025

I hereby certify that the following is a true and correct copy of the votes cast for School Director in Canton Area School District Region 3 at the November 4, 2025 Municipal Election.

**Canton Area Region 3 School Director**  
**4 Year Term**  
**(Vote for not more than TWO)**

Candidate	McIntyre	McNett	Total
Write-in Votes	31	2	33

A handwritten signature in black ink that reads "Forrest K. Lehman".

Forrest K. Lehman  
Director of Elections and Registration

<div>(vote for not more than TWO)</div> <div><div><div></div><div>Judy Sourbeer</div></div><div>Write-In</div></div>	<div>(vote for not more than TWO)</div> <div><div><div></div><div>John Ambruch</div></div><div>Write-In</div></div>
<div>(vote for not more than TWO)</div> <div><div><div></div><div>Ryan Allen</div></div><div>Write-In</div></div>	<div>(vote for not more than TWO)</div> <div><div><div></div><div>GARY BLACK</div></div><div>Write-In</div></div>
<div>(vote for not more than TWO)</div> <div><div><div></div><div>JUDY SOURBEER</div></div><div>Write-In</div></div>	<div>(vote for not more than TWO)</div> <div><div><div></div><div>AL BOYER</div></div><div>Write-In</div></div>
<div>(vote for not more than TWO)</div> <div><div><div></div><div>Judy Sourbeer</div></div><div>Write-In</div></div>	<div>(vote for not more than TWO)</div> <div><div><div></div><div>JUDY SOURBEER</div></div><div>Write-In</div></div>
<div>(vote for not more than TWO)</div> <div><div><div></div><div>JUDY SOURBEER</div></div><div>Write-In</div></div>	<div>(vote for not more than TWO)</div> <div><div><div></div><div>Sherry Gray</div></div><div>Write-In</div></div>
<div>(vote for not more than TWO)</div> <div><div><div></div><div>Judy Sourbeer</div></div><div>Write-In</div></div>	<div>(vote for not more than TWO)</div> <div><div><div></div><div>Tddy Sourbeer</div></div><div>Write-In</div></div>
<div>(vote for not more than TWO)</div> <div><div><div></div><div>Judy Sourbeer</div></div><div>Write-In</div></div>	<div>(vote for not more than TWO)</div> <div><div><div></div><div>RYAN ALLEN</div></div><div>Write-In</div></div>
<div>(vote for not more than TWO)</div> <div><div><div></div><div>Judy Sourbeer</div></div><div>Write-In</div></div>	<div>(vote for not more than TWO)</div> <div><div><div></div><div>Judy SOURBEER</div></div><div>Write-In</div></div>



(vote for not more than two)



Judy Souther

Write-In



(vote for not more than two)



Ryan Allen

Write-In



(vote for not more than two)



Kristin Pepper

Write-In



(vote for not more than two)



Judy Souther

Write-In



(vote for not more than two)



Dennis Souther

Write-In



(vote for not more than two)



Mr. Jacopetti

Write-In



<div>Write-In</div> <div><div></div><div>Ryan Allen</div></div> <div>Write-In</div>	<div>Write-In</div> <div><div></div><div>Judy Sourbeer</div></div> <div>Write-In</div>
<div>Write-In</div> <div><div></div><div>RYAN ALLEN</div></div> <div>Write-In</div>	<div>Write-In</div> <div><div></div><div>RYAN ALLEN</div></div> <div>Write-In</div>
<div>Write-In</div> <div><div></div><div>Ryan Allen</div></div> <div>Write-In</div>	<div>Write-In</div> <div><div></div><div>JUDY SOURBEER</div></div> <div>Write-In</div>
<div>Write-In</div> <div><div></div><div>RYAN ALLEN</div></div> <div>Write-In</div>	<div>Write-In</div> <div><div></div><div>Ryan Allen</div></div> <div>Write-In</div>
<div>Write-In</div> <div><div></div><div>Ryan Allen</div></div> <div>Write-In</div>	<div>Write-In</div> <div><div></div><div>RYAN ALLEN</div></div> <div>Write-In</div>
<div>Write-In</div> <div><div></div><div>Judy Sourbeer</div></div> <div>Write-In</div>	



SCOTT L. METZGER, COMMISSIONER  
MARC C. SORTMAN, COMMISSIONER  
MARK MUSSINA, COMMISSIONER

## BOARD OF ELECTIONS

LYCOMING COUNTY, PENNSYLVANIA  
48 WEST THIRD STREET  
WILLIAMSPORT PA 17701  
TELEPHONE: (570) 327-2267  
DIRECTOR OF ELECTIONS AND REGISTRATION  
FORREST K. LEHMAN  
CHRISTOPHER H. KENYON, SOLICITOR  
MICHAEL HAGAN, CHIEF CLERK

Tioga County Board of Elections  
118 Main St  
Wellsboro, PA 16901

7 November 2025

I hereby certify that the following is a true and correct copy of the votes cast for School Director in Southern Tioga School District Region 1 at the November 4, 2025 Municipal Election.

**Southern Tioga Region 1 School Director**  
**4 Year Term**  
**(Vote for ONE)**

Candidate	Cogan House	Jackson	Total
Camryn G. Moyer	207	135	342
Write-in Votes	81	7	88

A handwritten signature in black ink that reads "Forrest K. Lehman".

Forrest K. Lehman  
Director of Elections and Registration

<div><div></div><div>PATRICK LINDQUIST</div><div>Write-In</div></div>	<div><div></div><div>Patrick Lindquist</div><div>Write-In</div></div>
<div><div></div><div>Patrick Lindquist</div><div>Write-In</div></div>	<div><div></div><div>Patrick Lindquist</div><div>Write-In</div></div>
<div><div></div><div>Patrick Lindquist</div><div>Write-In</div></div>	<div><div></div><div>Patrick Lindquist</div><div>Write-In</div></div>
<div><div></div><div>Patrick Lindquist</div><div>Write-In</div></div>	<div><div></div><div>Patrick Lindquist</div><div>Write-In</div></div>
<div><div></div><div>Steve Guillaume</div><div>Write-In</div></div>	<div><div></div><div>Patrick Lindquist</div><div>Write-In</div></div>
<div><div></div><div>Patrick Lindquist</div><div>Write-In</div></div>	<div><div></div><div></div><div>Write-In</div></div>
<div><div></div><div>Patrick Lindquist</div><div>Write-In</div></div>	<div><div></div><div>Patrick Lindquist</div><div>Write-In</div></div>
<div><div></div><div>Patrick Lindquist</div><div>Write-In</div></div>	<div><div></div><div>Patrick Lindquist</div><div>Write-In</div></div>



Patrick Lindquist  
Write-In

PATRICK LINDQUIST  
Write-In

Patrick Lindquist  
Write-In

Patrick Lingvist  
Write-In

Patrick Lindquist  
Write-In

Stephen J. Guillaume  
Write-In

Patetrick Lindquist  
Write-In

Patrick Lindquist  
Write-In

Patrick Lindquist  
Write-In

PATRICK LINDQUIST  
Write-In

Patrick Lindquist  
Write-In

Patrick Lindquist  
Write-In

Patrick Lindquist  
Write-In

Patrick Lindquist  
Write-In

Patrick Lindquist  
Write-In

Patrick Lindquist  
Write-In

Patrick Lindquist  
Write-In

Patrick Lindquist  
Write-In



Patrick Lindquist

Write-In



Patrick Lindquist

Write-In



Patrick Lindquist

Write-In



Patrick Lindquist

Write-In



Patrick Lindquist

Write-In



Patrick Lindquist

Write-In



PATRICK LINDQUIST

Write-In



Patrick Lindquist

Write-In



PATRICK LINDQUIST

Write-In



Patrick Lindquist

Write-In



Patrick Lindquist

Write-In



Patrick Lindquist

Write-In



Patrick Lindquist

Write-In



Patrick Lindquist

Write-In



Patrick Lindquist

Write-In



Patrick Lindquist

Write-In



Patrick Lindquist


Write-In



Patrick Lindquist

Write-In




 Patrick Lindquist


Write-In

 Patrick Lindquist


Write-In

 Patrick Lindquist


Write-In

 Patrick Lindquist


Write-In

 PATRICK LINDQUIST


Write-In

 Patrick Lindquist

Write-In

 Patrick Lindquist


Write-In

 Patrick Lindquist


Write-In

 Patrick Lindquist


Write-In

 Patrick Lindquist


Write-In

 PATRICK LINDQUIST


Write-In

 Patrick Lindquist


Write-In

 Patrick Lindquist

Write-In

 PATRICK LINDQUIST


Write-In

 Patrick Lindquist


Write-In

 Patrick Lindquist

Write-In

 Patrick Lindquist

Write-In

 PATRICK Lindquist

Write-In

Patrick Lindquist  
Write-In

Patrick Lindquist  
Write-In

Patrick Lindquist  
Write-In

Patrick Lindquist  
Write-In

Patrick Lindquist  
Write-In

Patrick Lindquist  
Write-In

Patrick Lindquist  
Write-In

Patrick Lindquist  
Write-In

Patrick Lindquist  
Write-In

Patrick Lindquist  
Write-In

Patrick Lindquist  
Write-In

Patrick Lindquist  
Write-In

Patrick Lindquist  
Write-In

Patrick Lindquist  
Write-In

Patrick Lindquist  
Write-In

Patrick Lindquist  
Write-In

PATRICK LINDQUIST  
Write-In

Patrick Lindquist  
Write-In





SCOTT L. METZGER, COMMISSIONER  
MARC C. SORTMAN, COMMISSIONER  
MARK MUSSINA, COMMISSIONER

## BOARD OF ELECTIONS

LYCOMING COUNTY, PENNSYLVANIA  
48 WEST THIRD STREET  
WILLIAMSPORT PA 17701  
TELEPHONE: (570) 327-2267  
DIRECTOR OF ELECTIONS AND REGISTRATION  
FORREST K. LEHMAN  
CHRISTOPHER H. KENYON, SOLICITOR  
MICHAEL HAGAN, CHIEF CLERK

Tioga County Board of Elections  
118 Main St  
Wellsboro, PA 16901

7 November 2025

I hereby certify that the following is a true and correct copy of the votes cast for School Director in Wellsboro Area School District at the November 4, 2025 Municipal Election.

**Wellsboro Area School District (At-Large) School Director**  
**4 Year Term**  
**(Vote for not more than FOUR)**

<b>Candidate</b>	<b>Pine Twp</b>
Valerie Baltzley	43
Christopher S. Gastrock	43
Eric Baldwin	77
Maegan McConnell	72
Write-in Votes	3

A handwritten signature in black ink that reads "Forrest K. Lehman".

Forrest K. Lehman  
Director of Elections and Registration

