

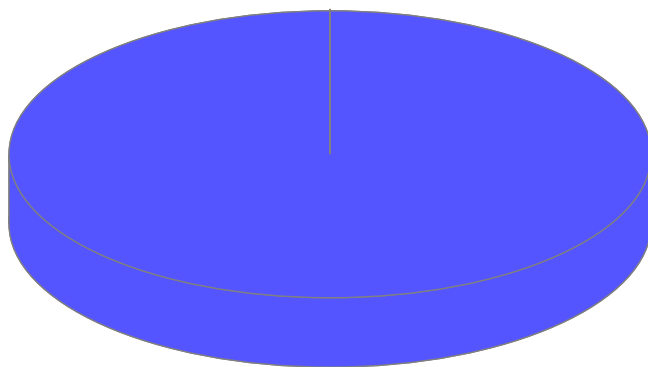


## Availability Summary Report

7 from Mon Sep 22 00:00:00 CEST 2014

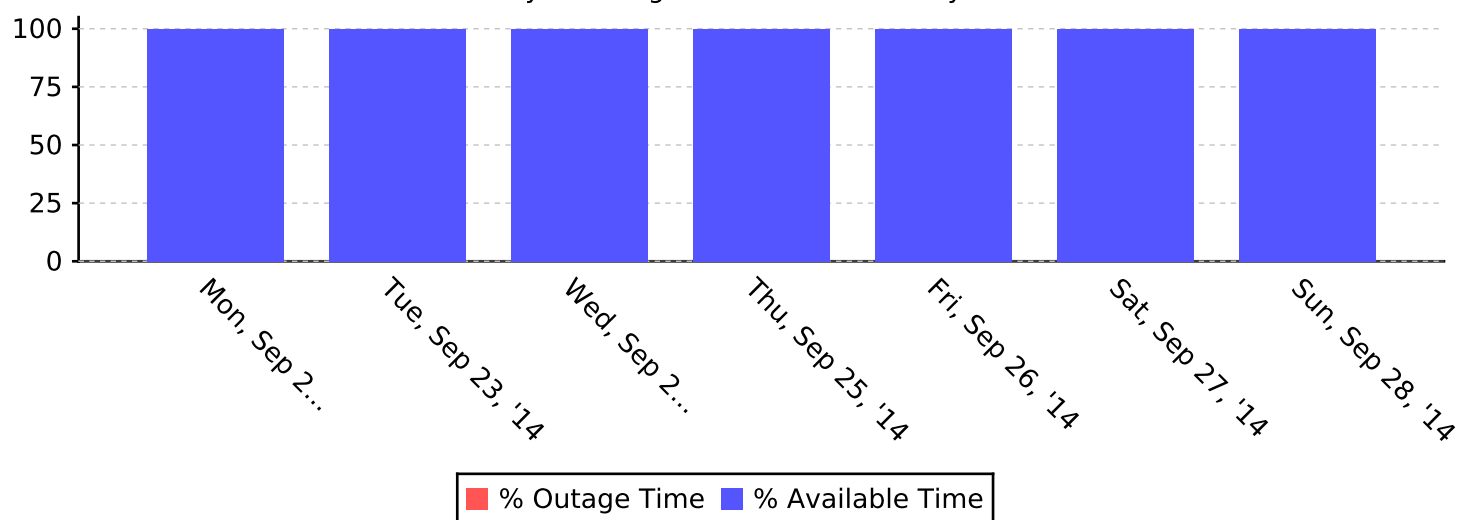
Summary for category: Active Directory Infrastructure	Outage Count	MTTR (hours)	Outage Hours	Outage Percent	Availability Percent
Average	1.00	114.60	143.25	68.215	31.785
Maximum	2.00	128.96	257.87	76.759	100.000
Minimum	0.00	0.00	0.00	0.000	23.241

% Available Time to Outage Time



● % Outages ● % Available

Daily % Outage Time over last 7 days





# Availability Summary Report

7 from Mon Sep 22 00:00:00 CEST 2014

---

## Top 25 Percent

Node	Percent Down
hcq-dc01.cq.com	76.76%
hcq-dc02.cq.com	76.75%
acq-dc90.cq.com	76.75%
cq-dc62.cq.com	76.74%
cq-dc60.cq.com	76.74%
cq-dc00.cq.com	76.74%
acq-dc92.cq.com	76.73%
lcq-dc01.cq.com	76.72%
testgeo	0.00%

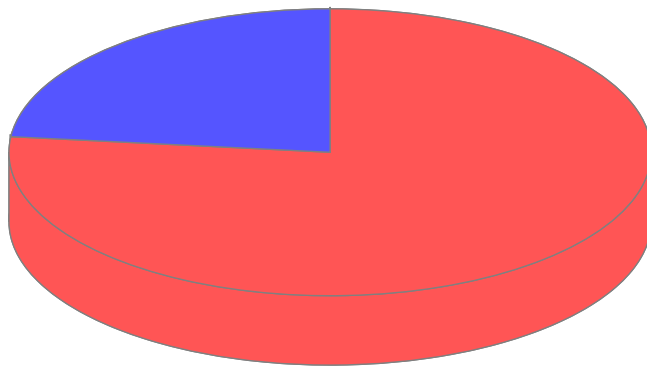


## Availability Summary Report

7 from Mon Sep 22 00:00:00 CEST 2014

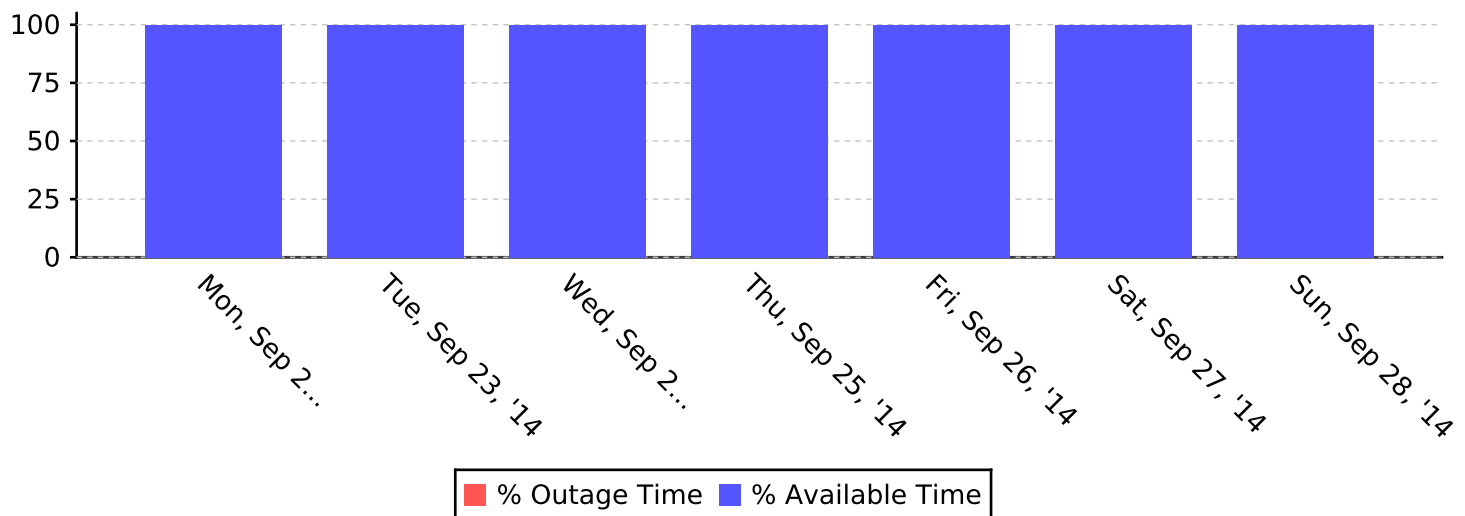
Summary for category: Arista	Outage Count	MTTR (hours)	Outage Hours	Outage Percent	Availability Percent
Average	2.00	128.92	360.98	76.737	23.263
Maximum	6.00	128.95	773.64	76.757	23.284
Minimum	2.00	128.88	257.76	76.716	23.243

% Available Time to Outage Time



● % Outages ● % Available

Daily % Outage Time over last 7 days





# Availability Summary Report

7 from Mon Sep 22 00:00:00 CEST 2014

---

## Top 25 Percent

Node	Percent Down
aleaf508-1.cq.com	76.76%
Arista-1.CQ.com	76.75%
aleaf408-0.cq.com	76.75%
aleaf103-1.cq.com	76.75%
aleaf508-0.cq.com	76.74%
Arista-2.CQ.com	76.74%
aleaf408-1.cq.com	76.73%
aleaf102-0.cq.com	76.72%
aleaf103-0.cq.com	76.72%
aleaf102-1.cq.com	76.72%

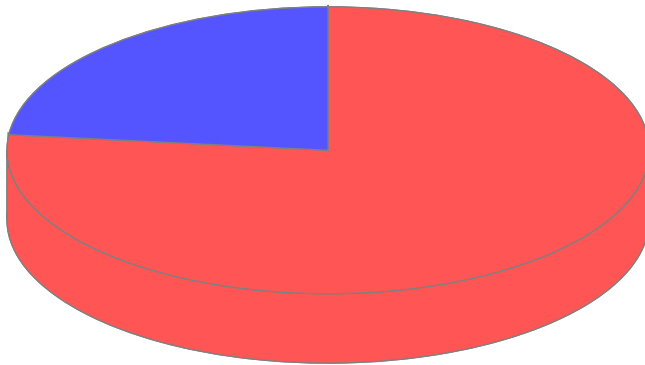


## Availability Summary Report

7 from Mon Sep 22 00:00:00 CEST 2014

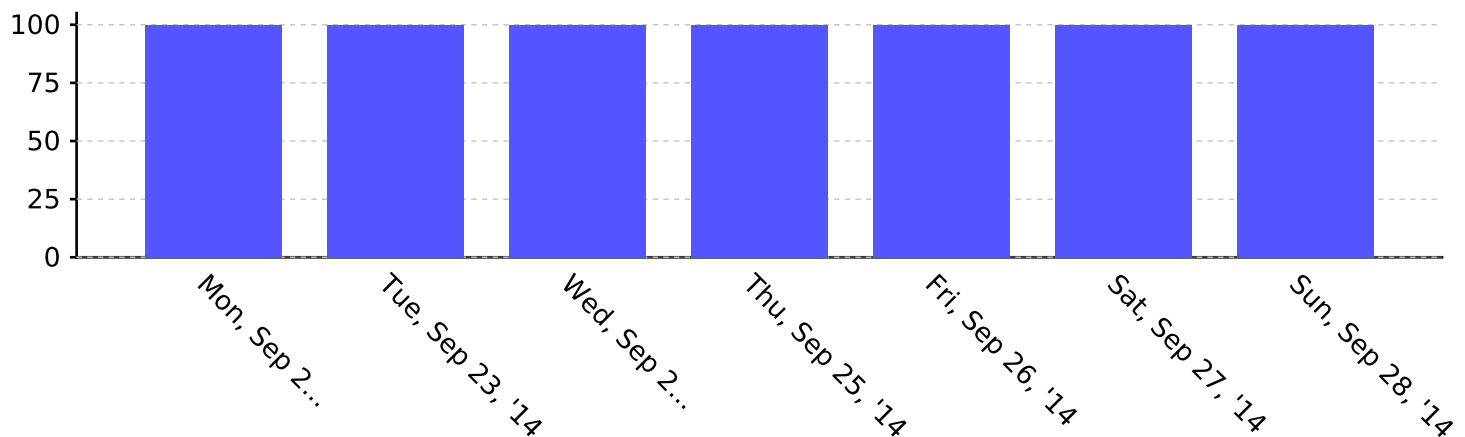
Summary for category: Ashburn Corporate	Outage Count	MTTR (hours)	Outage Hours	Outage Percent	Availability Percent
Average	1.00	128.90	128.90	76.725	23.275
Maximum	1.00	128.94	128.94	76.749	23.290
Minimum	1.00	128.87	128.87	76.710	23.251

% Available Time to Outage Time



● % Outages ● % Available

Daily % Outage Time over last 7 days



■ % Outage Time ■ % Available Time



# Availability Summary Report

7 from Mon Sep 22 00:00:00 CEST 2014

---

## Top 25 Percent

Node	Percent Down
acqvmhost01.cq.com	76.75%
acqvmhost02-idrac.cq.com	76.74%
acqvmhost03-idrac.cq.com	76.73%
acqvmhost02.cq.com	76.71%
acqvmhost01-idrac.cq.com	76.71%
acqvmhost03.cq.com	76.71%

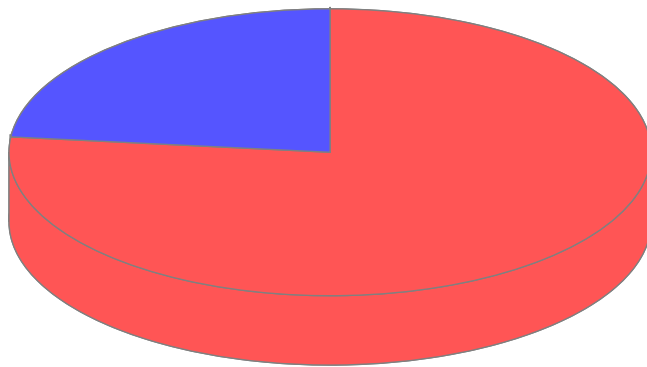


## Availability Summary Report

7 from Mon Sep 22 00:00:00 CEST 2014

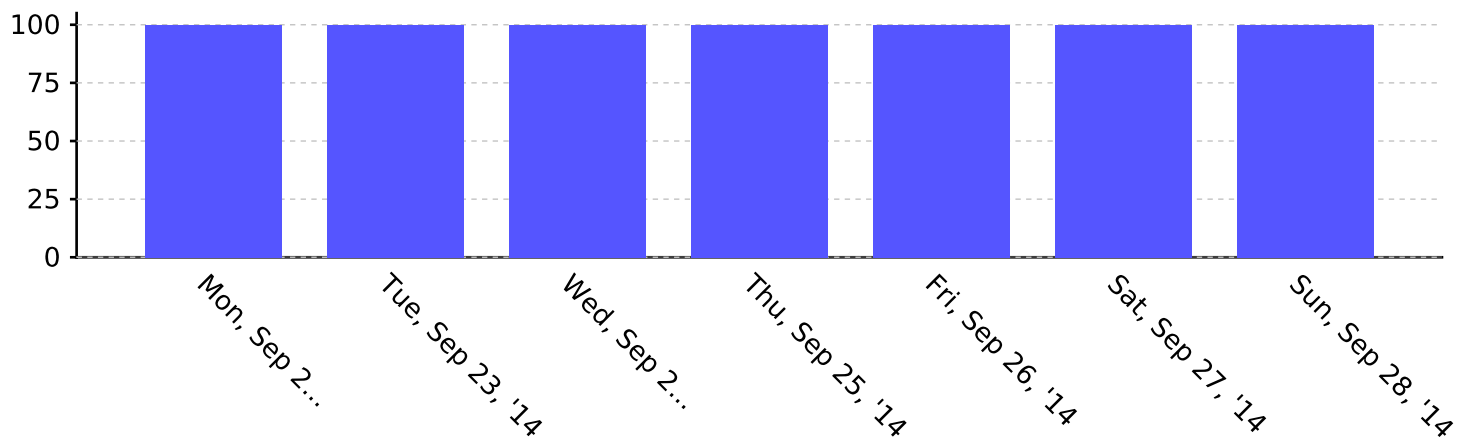
Summary for category: Ashburn Production	Outage Count	MTTR (hours)	Outage Hours	Outage Percent	Availability Percent
Average	1.00	128.91	128.91	76.729	23.271
Maximum	1.00	128.95	128.95	76.758	23.295
Minimum	1.00	128.86	128.86	76.705	23.242

% Available Time to Outage Time



● % Outages ● % Available

Daily % Outage Time over last 7 days



■ % Outage Time ■ % Available Time



# Availability Summary Report

7 from Mon Sep 22 00:00:00 CEST 2014

---

## Top 25 Percent

Node	Percent Down
avmhost12.cq.com	76.76%
avmhost07-idrac.cq.com	76.76%
avmhost14.cq.com	76.76%
avmhost11.cq.com	76.75%
avmhost02-idrac.cq.com	76.75%
avmhost01-idrac.cq.com	76.75%
avmhost07.cq.com	76.74%
avmhost08.cq.com	76.73%
avmhost01.cq.com	76.73%
avmhost11-idrac.cq.com	76.73%
avmhost05-idrac.cq.com	76.73%
avmhost13.cq.com	76.73%
avmhost09-idrac.cq.com	76.73%
avmhost02.cq.com	76.73%
avmhost13-idrac.cq.com	76.72%
avmhost04-idrac.cq.com	76.72%
avmhost10.cq.com	76.72%





# Availability Summary Report

7 from Mon Sep 22 00:00:00 CEST 2014

---

## Top 25 Percent

Node	Percent Down
avmhost03.cq.com	76.72%
avmhost06-idrac.cq.com	76.72%
avmhost09.cq.com	76.72%
avmhost12-idrac.cq.com	76.72%
avmhost08-idrac.cq.com	76.72%
avmhost03-idrac.cq.com	76.72%
avmhost10-idrac.cq.com	76.71%
avmhost04.cq.com	76.71%

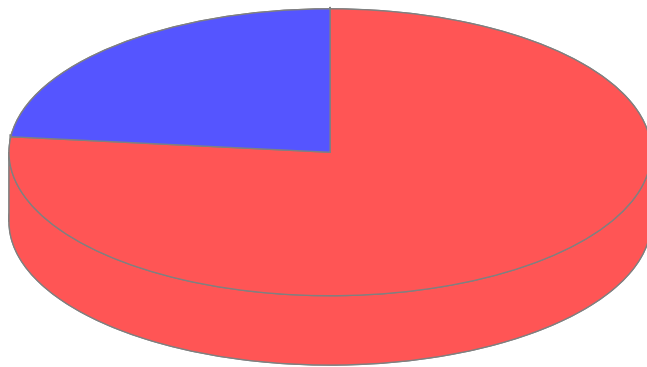


## Availability Summary Report

7 from Mon Sep 22 00:00:00 CEST 2014

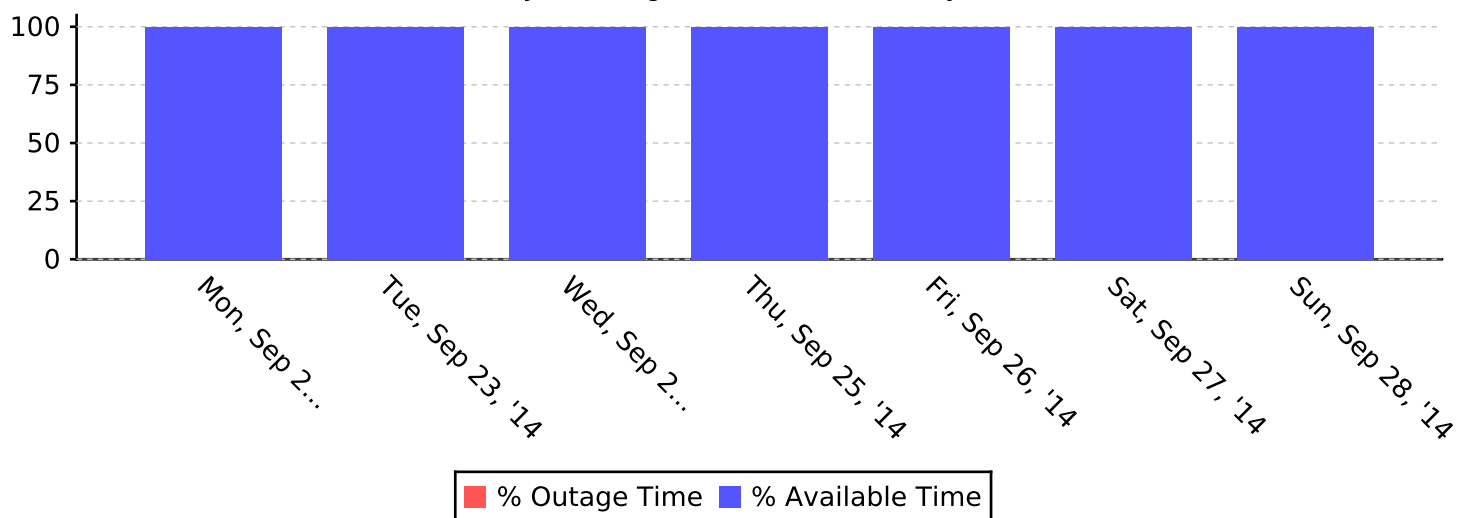
Summary for category: bbpage	Outage Count	MTTR (hours)	Outage Hours	Outage Percent	Availability Percent
Average	1.00	128.92	128.92	76.739	23.261
Maximum	1.00	128.96	128.96	76.759	23.284
Minimum	1.00	128.88	128.88	76.716	23.241

% Available Time to Outage Time



● % Outages ● % Available

Daily % Outage Time over last 7 days



■ % Outage Time ■ % Available Time



# Availability Summary Report

7 from Mon Sep 22 00:00:00 CEST 2014

---

## Top 25 Percent

Node	Percent Down
ak201.cq.com	76.76%
avcvt01.cq.com	76.76%
afeed00.cq.com	76.75%
ak202.cq.com	76.75%
avsvc01.cq.com	76.75%
avesf01.cq.com	76.75%
ak203.cq.com	76.75%
avsvc06.cq.com	76.74%
avsvc08.cq.com	76.74%
avcvt02.cq.com	76.74%
avsvc02.cq.com	76.73%
avuf01.cq.com	76.72%
avdb00.cq.com	76.72%
avsvc03.cq.com	76.72%
aml01.cq.com	76.72%
adb01.cq.com	76.72%
aerights00.cq.com	76.72%

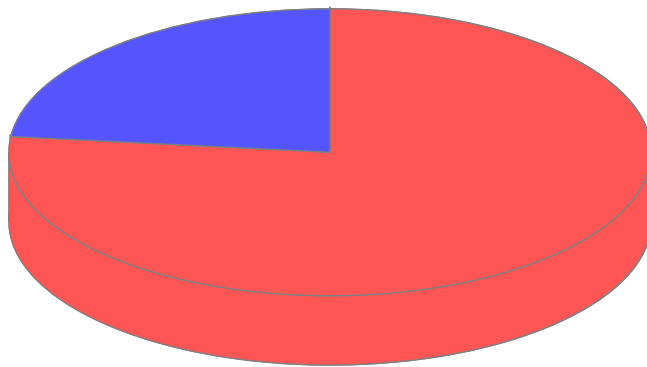


## Availability Summary Report

7 from Mon Sep 22 00:00:00 CEST 2014

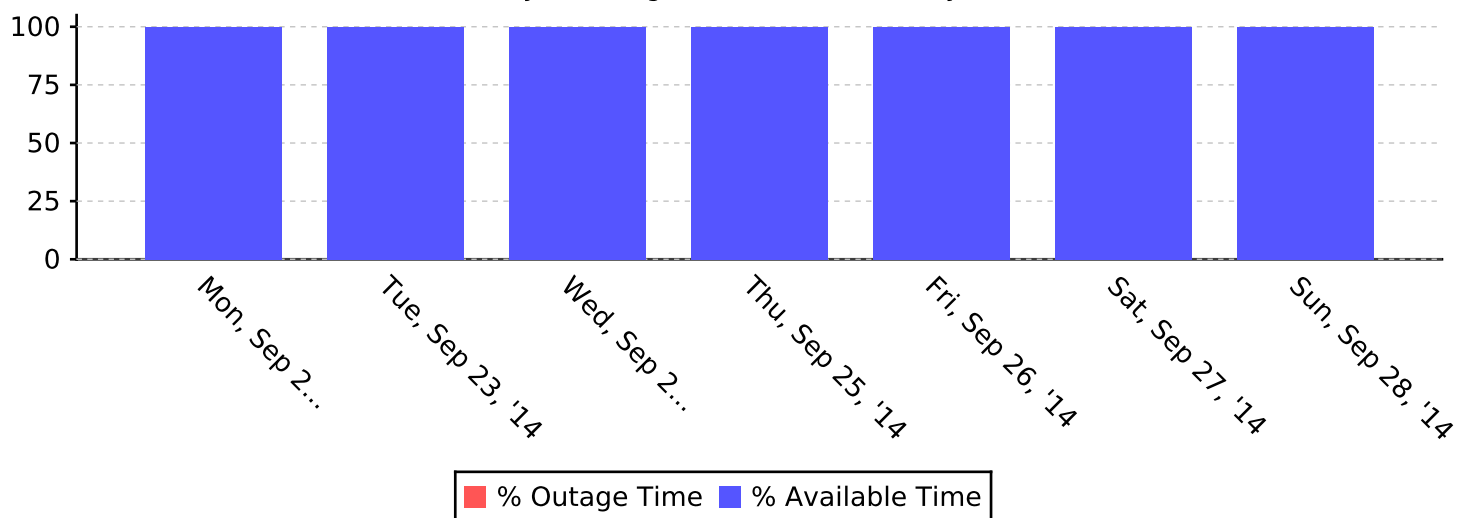
Summary for category: Corporate Email Infrastructure	Outage Count	MTTR (hours)	Outage Hours	Outage Percent	Availability Percent
Average	1.00	128.93	152.37	76.742	23.258
Maximum	2.00	128.96	257.91	76.761	23.290
Minimum	1.00	128.87	128.87	76.710	23.239

% Available Time to Outage Time



● % Outages ● % Available

Daily % Outage Time over last 7 days





# Availability Summary Report

7 from Mon Sep 22 00:00:00 CEST 2014

---

## Top 25 Percent

Node	Percent Down
acq-mbox01.cq.com	76.76%
acq-htcas02.cq.com	76.76%
hcq-mbox01.cq.com	76.76%
nelson.cq.com	76.75%
hcq-bes02.cq.com	76.75%
acq-htcas01.cq.com	76.75%
acq-mbox01-idrac.cq.com	76.74%
acq-bes02.cq.com	76.73%
hcq-htcas01.cq.com	76.73%
acq-mbox02.cq.com	76.72%
acq-mbox02-idrac.cq.com	76.71%

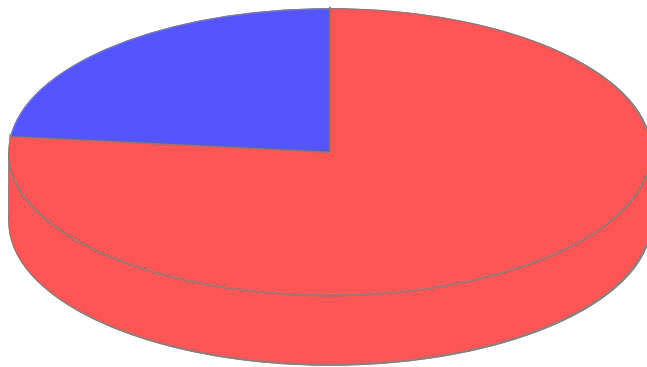


## Availability Summary Report

7 from Mon Sep 22 00:00:00 CEST 2014

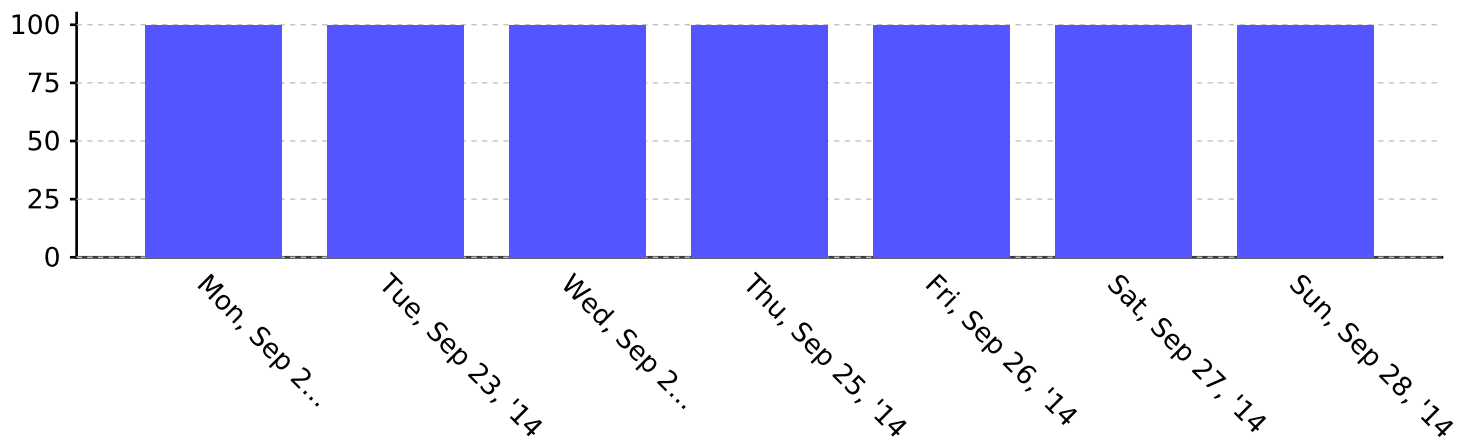
Summary for category: cq	Outage Count	MTTR (hours)	Outage Hours	Outage Percent	Availability Percent
Average	1.00	128.91	128.91	76.735	23.265
Maximum	1.00	128.96	128.96	76.759	23.291
Minimum	1.00	128.87	128.87	76.709	23.241

% Available Time to Outage Time



● % Outages ● % Available

Daily % Outage Time over last 7 days



■ % Outage Time ■ % Available Time



## Availability Summary Report

7 from Mon Sep 22 00:00:00 CEST 2014

---

### Top 25 Percent

Node	Percent Down
ak201.cq.com	76.76%
avcvt01.cq.com	76.76%
afeed00.cq.com	76.75%
avsvc11.cq.com	76.75%
ak202.cq.com	76.75%
avdb02.cq.com	76.75%
avcvt05.cq.com	76.75%
avsvc01.cq.com	76.75%
avesf01.cq.com	76.75%
ak203.cq.com	76.75%
avweb12.cq.com	76.75%
avweb10.cq.com	76.75%
avsvc10.cq.com	76.75%
avweb06.cq.com	76.74%
avcvt07.cq.com	76.74%
ash-jms01.cq.com	76.74%
avsvc08.cq.com	76.74%



# Availability Summary Report

7 from Mon Sep 22 00:00:00 CEST 2014

---

## Top 25 Percent

Node	Percent Down
avweb03.cq.com	76.74%
avcvt02.cq.com	76.74%
avweb13.cq.com	76.73%
avsvc09.cq.com	76.73%
avuf02.cq.com	76.73%
avweb09.cq.com	76.73%
avweb07.cq.com	76.73%
avsvc02.cq.com	76.73%



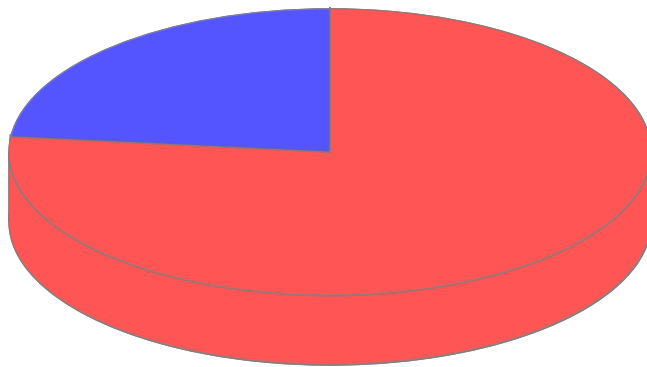


## Availability Summary Report

7 from Mon Sep 22 00:00:00 CEST 2014

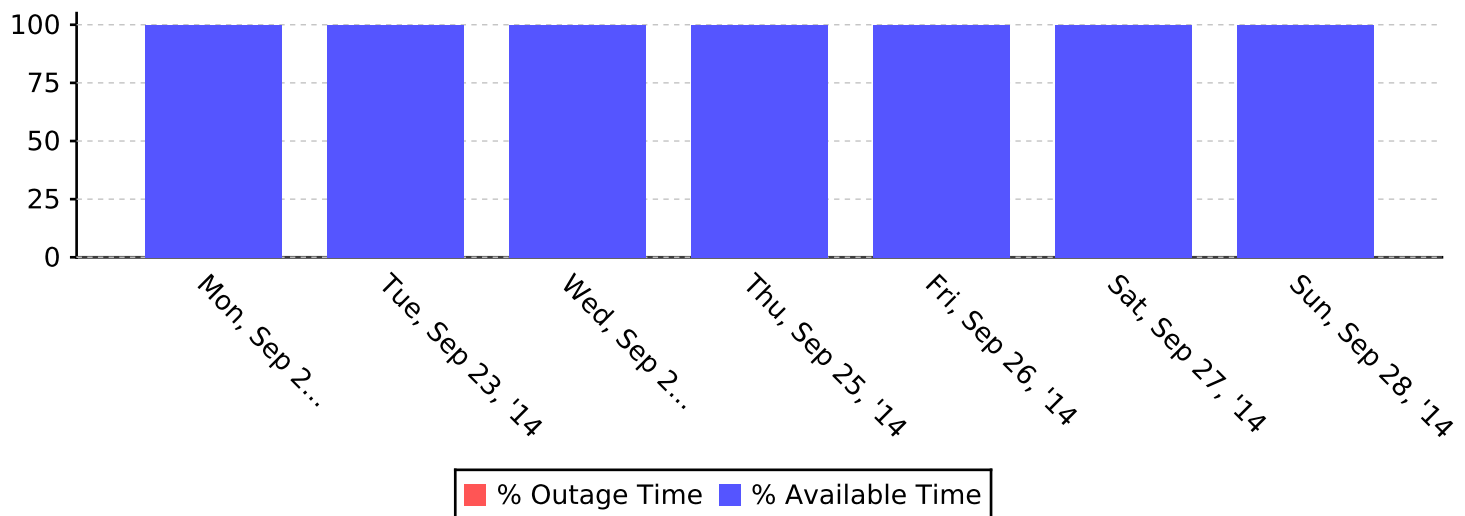
Summary for category: Dell Chassis	Outage Count	MTTR (hours)	Outage Hours	Outage Percent	Availability Percent
Average	1.00	128.88	128.88	76.714	23.286
Maximum	1.00	128.88	128.88	76.714	23.286
Minimum	1.00	128.88	128.88	76.714	23.286

% Available Time to Outage Time



● % Outages ● % Available

Daily % Outage Time over last 7 days



■ % Outage Time ■ % Available Time



# Availability Summary Report

7 from Mon Sep 22 00:00:00 CEST 2014

---

## Top 25 Percent

Node	Percent Down
achas00.cq.com	76.71%

---

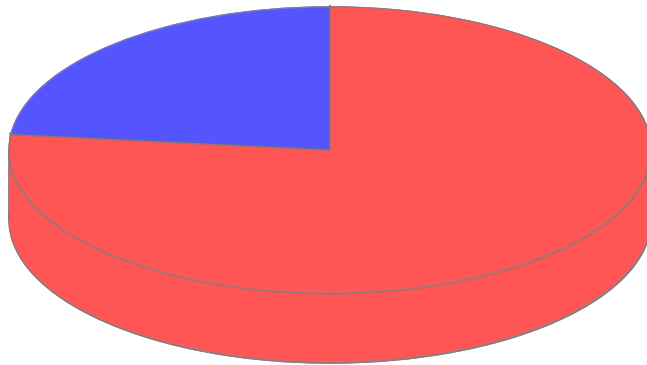


## Availability Summary Report

7 from Mon Sep 22 00:00:00 CEST 2014

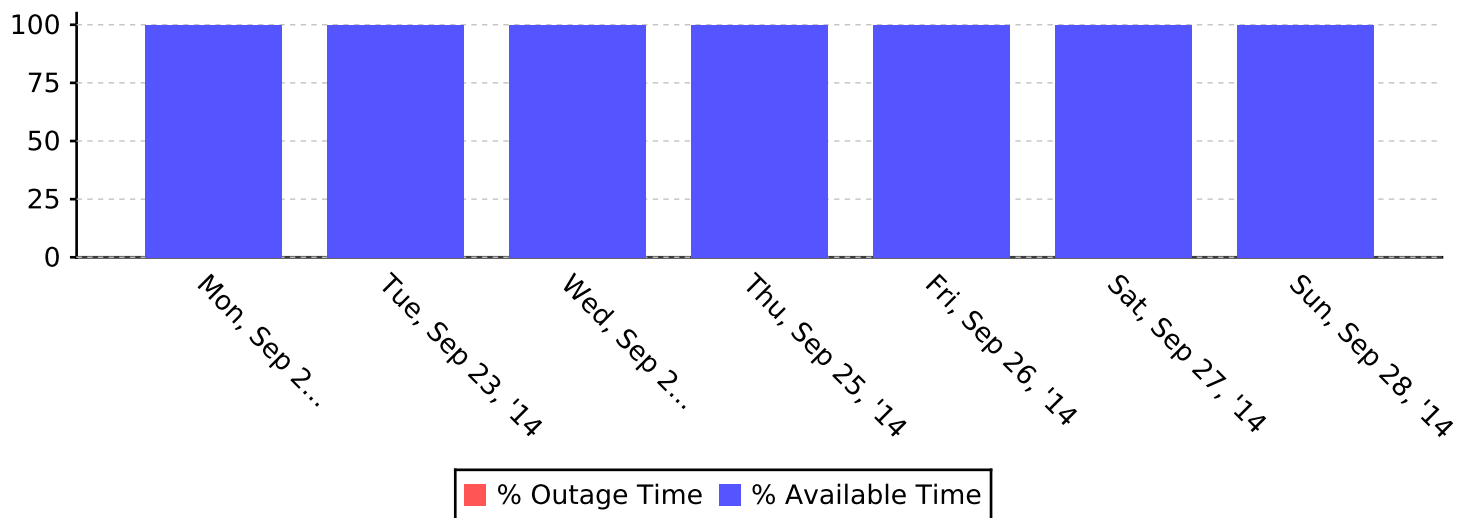
Summary for category: Dell Switches	Outage Count	MTTR (hours)	Outage Hours	Outage Percent	Availability Percent
Average	1.00	128.89	128.89	76.719	23.281
Maximum	1.00	128.91	128.91	76.731	23.293
Minimum	1.00	128.87	128.87	76.707	23.269

% Available Time to Outage Time



● % Outages ● % Available

Daily % Outage Time over last 7 days





# Availability Summary Report

7 from Mon Sep 22 00:00:00 CEST 2014

---

## Top 25 Percent

Node	Percent Down
adell8024-2.cq.com	76.73%
adell6220-2.cq.com	76.73%
adell6220-1.cq.com	76.71%
adell8024-1.cq.com	76.71%

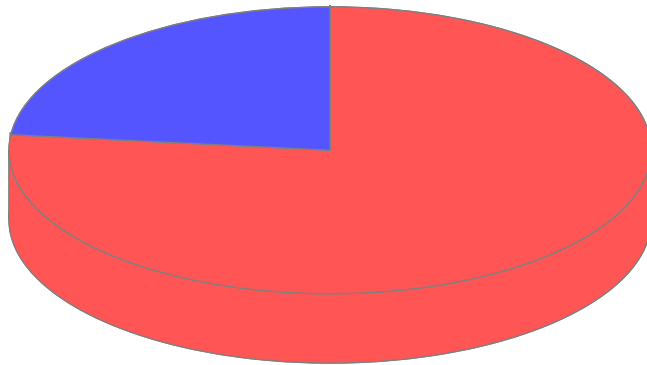


## Availability Summary Report

7 from Mon Sep 22 00:00:00 CEST 2014

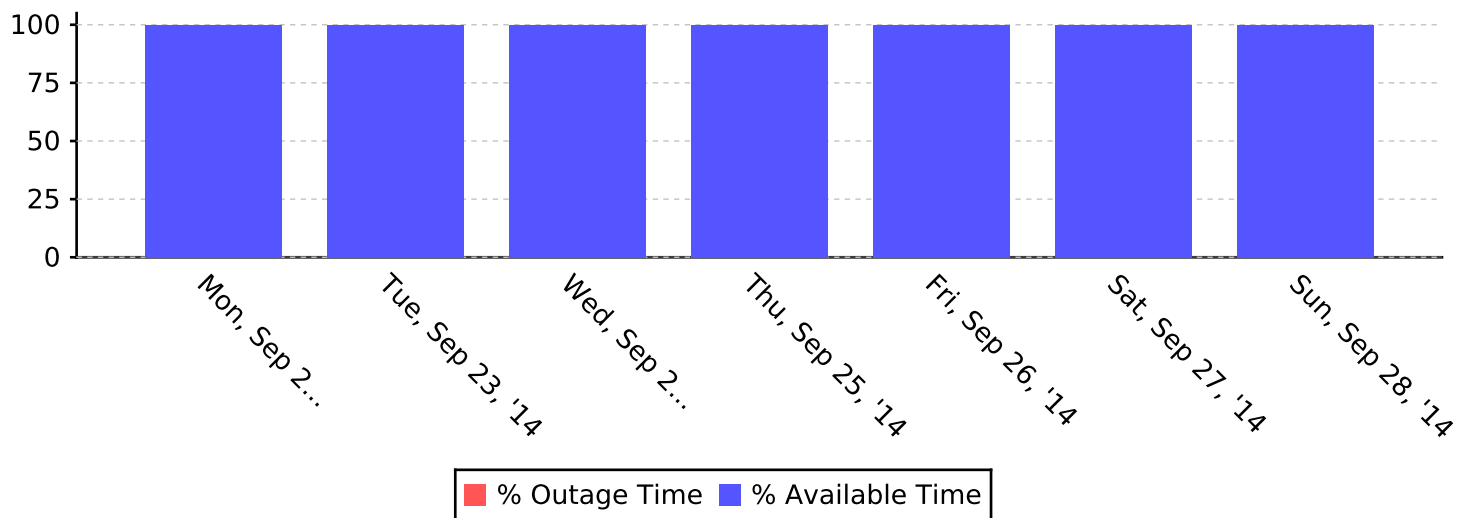
Summary for category: Dennis	Outage Count	MTTR (hours)	Outage Hours	Outage Percent	Availability Percent
Average	1.00	128.90	128.90	76.725	23.275
Maximum	1.00	128.90	128.90	76.729	23.279
Minimum	1.00	128.89	128.89	76.721	23.271

% Available Time to Outage Time



● % Outages ● % Available

Daily % Outage Time over last 7 days





# Availability Summary Report

7 from Mon Sep 22 00:00:00 CEST 2014

---

## Top 25 Percent

Node	Percent Down
www.washingtonpost.com	76.73%
www.politico.com	76.72%

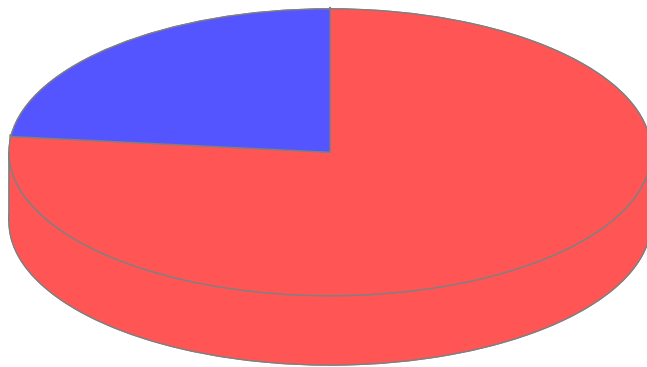


## Availability Summary Report

7 from Mon Sep 22 00:00:00 CEST 2014

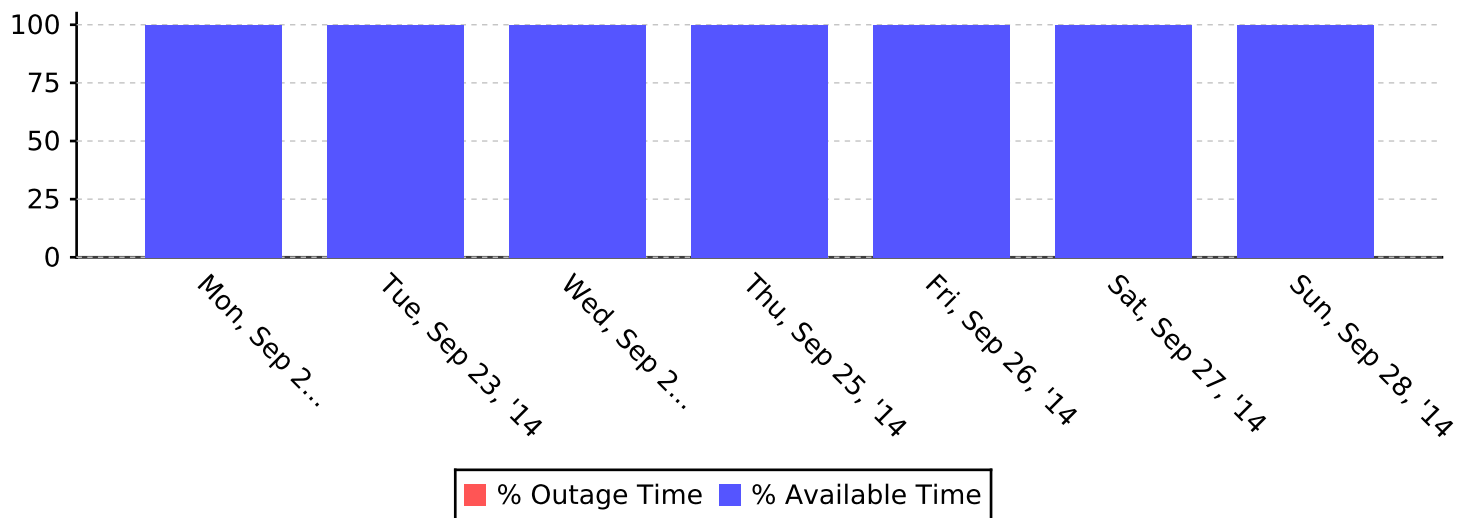
Summary for category: derek_pager	Outage Count	MTTR (hours)	Outage Hours	Outage Percent	Availability Percent
Average	1.00	128.92	128.92	76.738	23.262
Maximum	1.00	128.95	128.95	76.759	23.275
Minimum	1.00	128.90	128.90	76.725	23.241

% Available Time to Outage Time



● % Outages ● % Available

Daily % Outage Time over last 7 days



■ % Outage Time ■ % Available Time



# Availability Summary Report

7 from Mon Sep 22 00:00:00 CEST 2014

---

## Top 25 Percent

Node	Percent Down
filemaker9server.cq.com	76.76%
kilo.cq.com	76.76%
acq-ctxsql01.cq.com	76.74%
illumen.org	76.74%
data.cq.com	76.73%
insightdash.cq.com	76.73%
ctx-citweb2.cq.com	76.73%
dupe.cq.com	76.72%



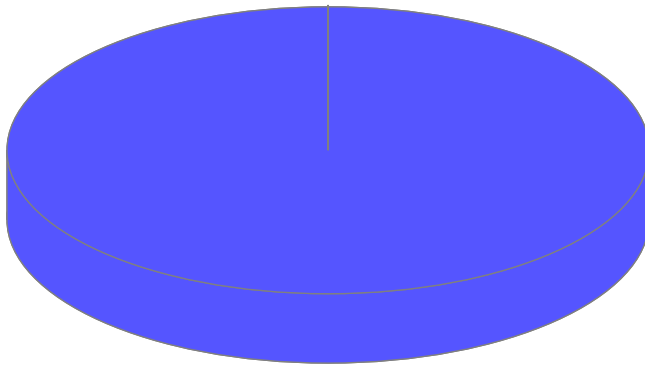


## Availability Summary Report

7 from Mon Sep 22 00:00:00 CEST 2014

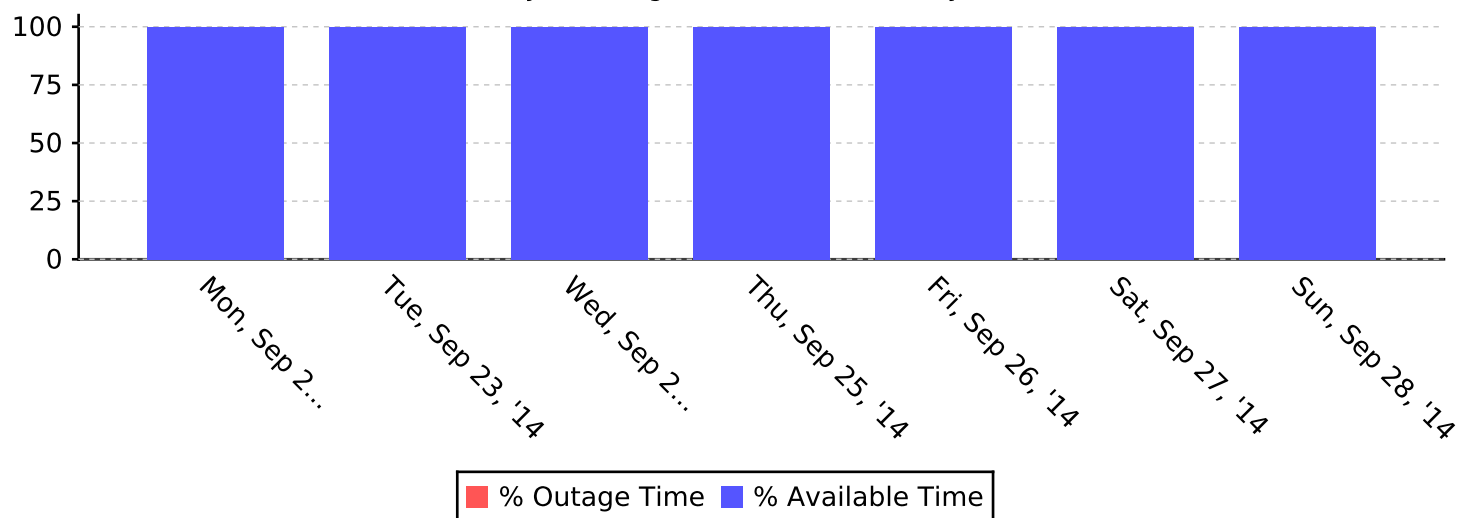
Summary for category: Dev Capwiz	Outage Count	MTTR (hours)	Outage Hours	Outage Percent	Availability Percent
Average	0.00	0.00	0.00	0.000	100.000
Maximum	0.00	0.00	0.00	0.000	100.000
Minimum	0.00	0.00	0.00	0.000	100.000

% Available Time to Outage Time



● % Outages ● % Available

Daily % Outage Time over last 7 days





# Availability Summary Report

7 from Mon Sep 22 00:00:00 CEST 2014

---

## Top 25 Percent

Node	Percent Down
qa-auth-api.cq.com	0.00%

---

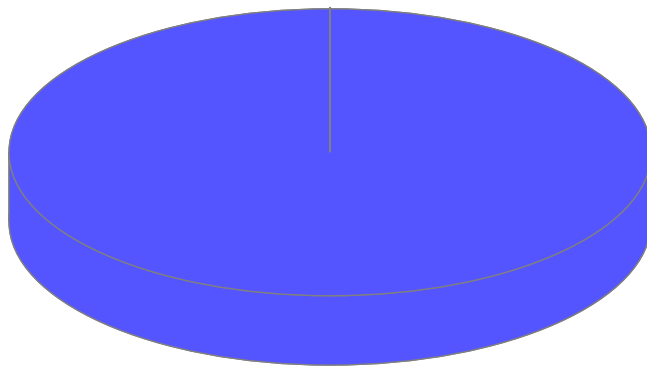


# Availability Summary Report

7 from Mon Sep 22 00:00:00 CEST 2014

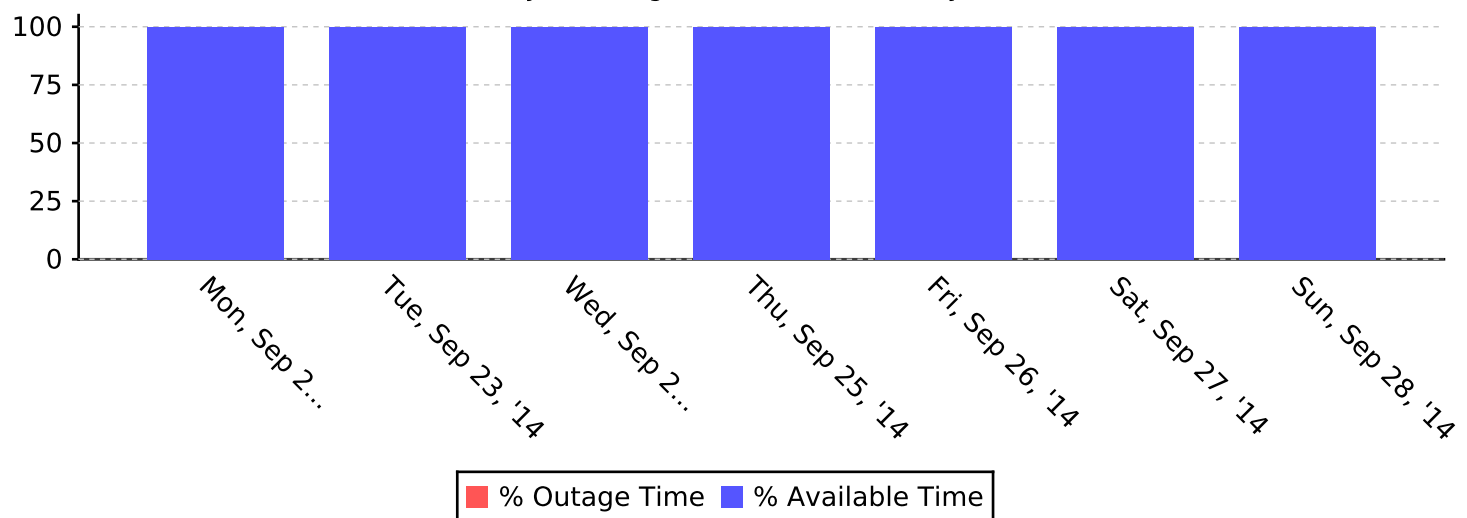
Summary for category: Dev CQ.com	Outage Count	MTTR (hours)	Outage Hours	Outage Percent	Availability Percent
Average	0.00	0.00	0.00	0.000	100.000
Maximum	0.00	0.00	0.00	0.000	100.000
Minimum	0.00	0.00	0.00	0.000	100.000

% Available Time to Outage Time



● % Outages ● % Available

Daily % Outage Time over last 7 days





# Availability Summary Report

7 from Mon Sep 22 00:00:00 CEST 2014

---

## Top 25 Percent

Node	Percent Down
qa-auth-api.cq.com	0.00%

---

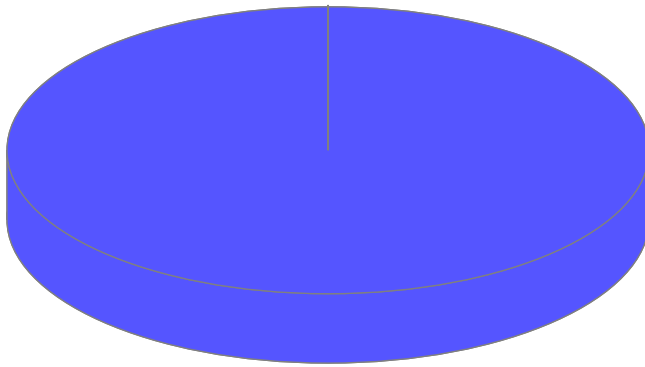


## Availability Summary Report

7 from Mon Sep 22 00:00:00 CEST 2014

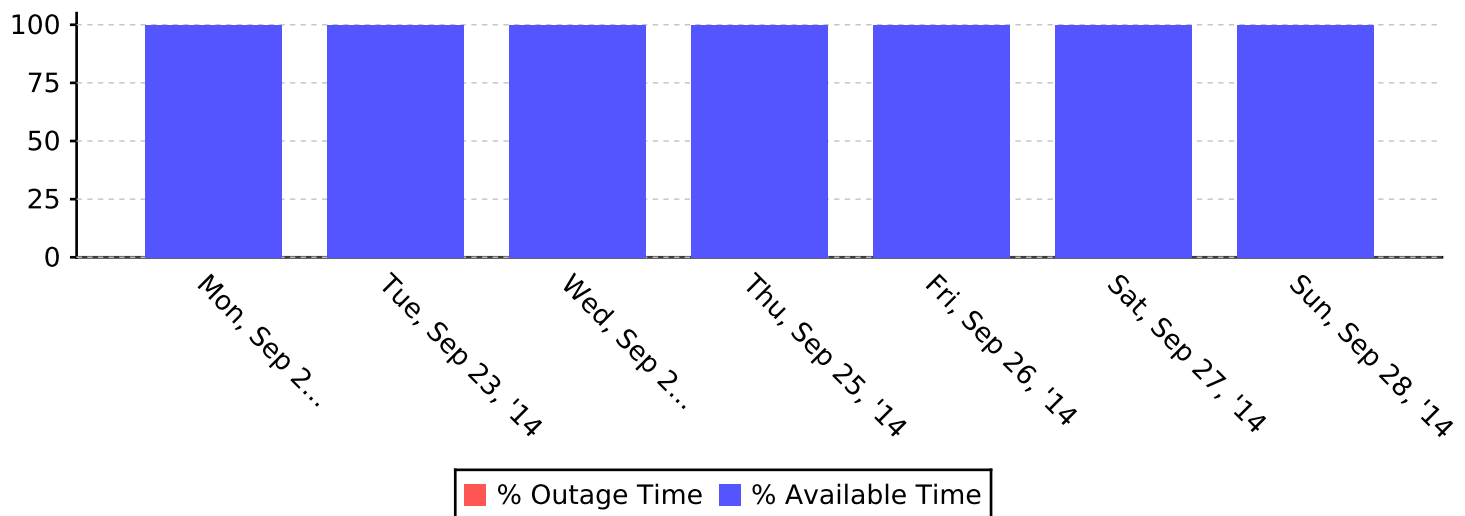
Summary for category: Development	Outage Count	MTTR (hours)	Outage Hours	Outage Percent	Availability Percent
Average	0.00	0.00	0.00	0.000	100.000
Maximum	0.00	0.00	0.00	0.000	100.000
Minimum	0.00	0.00	0.00	0.000	100.000

% Available Time to Outage Time



● % Outages ● % Available

Daily % Outage Time over last 7 days





# Availability Summary Report

7 from Mon Sep 22 00:00:00 CEST 2014

---

## Top 25 Percent

Node	Percent Down
qa-auth-api.cq.com	0.00%

---

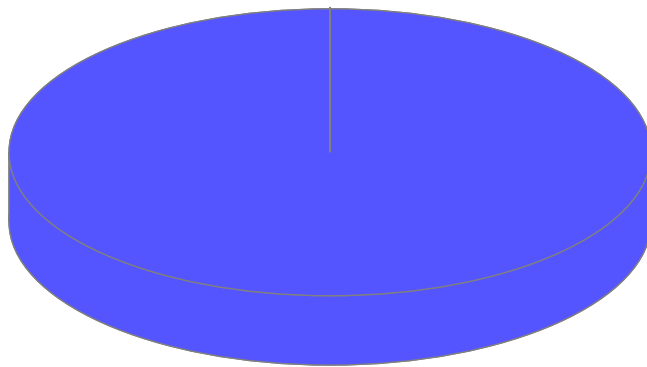


# Availability Summary Report

7 from Mon Sep 22 00:00:00 CEST 2014

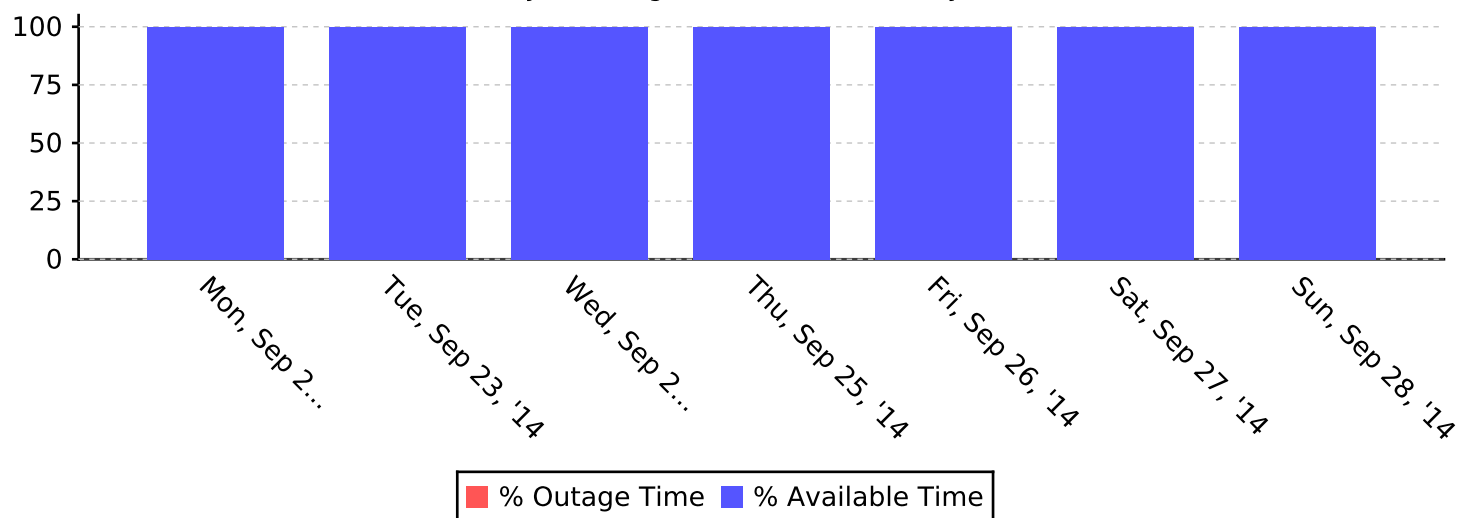
Summary for category: Dev Engage	Outage Count	MTTR (hours)	Outage Hours	Outage Percent	Availability Percent
Average	0.00	0.00	0.00	0.000	100.000
Maximum	0.00	0.00	0.00	0.000	100.000
Minimum	0.00	0.00	0.00	0.000	100.000

% Available Time to Outage Time



● % Outages ● % Available

Daily % Outage Time over last 7 days





# Availability Summary Report

7 from Mon Sep 22 00:00:00 CEST 2014

---

## Top 25 Percent

Node	Percent Down
qa-auth-api.cq.com	0.00%

---



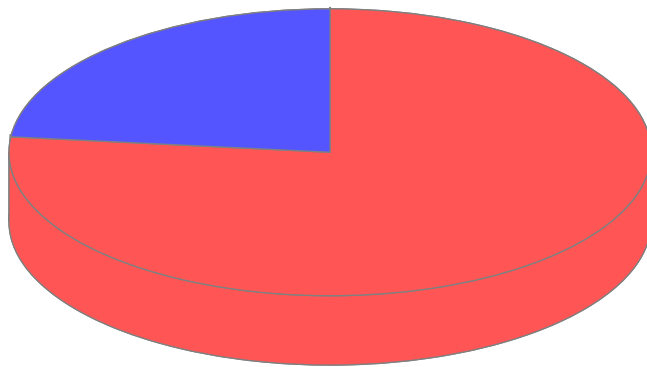


## Availability Summary Report

7 from Mon Sep 22 00:00:00 CEST 2014


Summary for category: Dev Illumen	Outage Count	MTTR (hours)	Outage Hours	Outage Percent	Availability Percent
Average	1.00	128.90	128.90	76.728	23.272
Maximum	1.00	128.93	128.93	76.746	23.280
Minimum	1.00	128.89	128.89	76.720	23.254

% Available Time to Outage Time



● % Outages ● % Available

Daily % Outage Time over last 7 days



■ % Outage Time ■ % Available Time



# Availability Summary Report

7 from Mon Sep 22 00:00:00 CEST 2014

---

## Top 25 Percent

Node	Percent Down
aildev-feeddatabase.cq.com	76.75%
dev.illumina.org	76.72%
refinery01.cq.com	76.72%
insight02.cq.com	76.72%

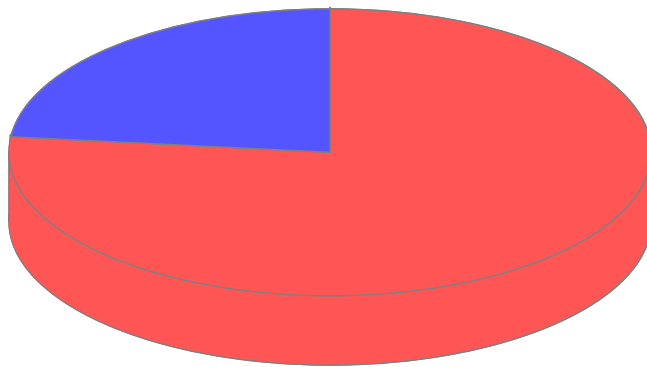


## Availability Summary Report

7 from Mon Sep 22 00:00:00 CEST 2014


Summary for category: EngineeringCQ	Outage Count	MTTR (hours)	Outage Hours	Outage Percent	Availability Percent
Average	1.00	128.92	128.92	76.736	23.264
Maximum	1.00	128.96	128.96	76.759	23.288
Minimum	1.00	128.88	128.88	76.712	23.241

% Available Time to Outage Time



● % Outages ● % Available

Daily % Outage Time over last 7 days





# Availability Summary Report

7 from Mon Sep 22 00:00:00 CEST 2014

---

## Top 25 Percent

Node	Percent Down
ak201.cq.com	76.76%
avdb02.cq.com	76.75%
ak202.cq.com	76.75%
avsvc01.cq.com	76.75%
ak203.cq.com	76.75%
avweb06.cq.com	76.74%
avweb03.cq.com	76.74%
avweb13.cq.com	76.73%
avweb07.cq.com	76.73%
avweb01.cq.com	76.73%
aml01.cq.com	76.72%
avweb11.cq.com	76.72%
avweb05.cq.com	76.71%
avweb04.cq.com	76.71%

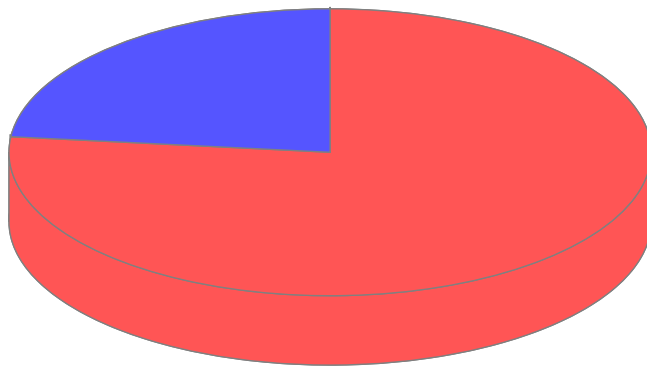


## Availability Summary Report

7 from Mon Sep 22 00:00:00 CEST 2014

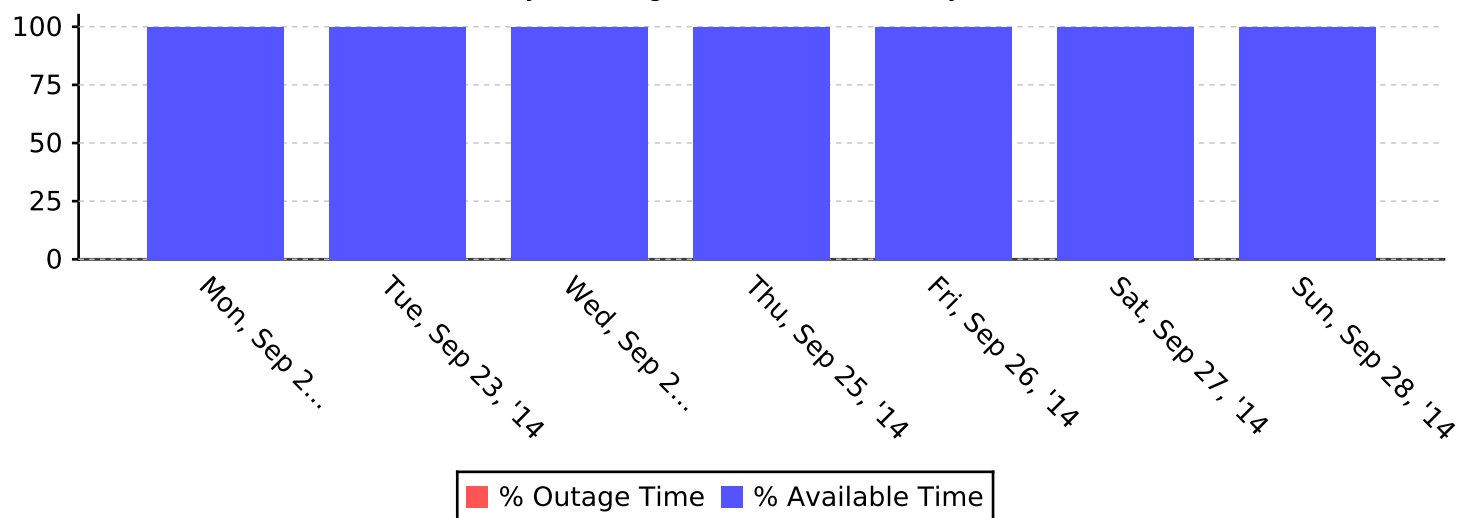
Summary for category: EngineeringCQPaging	Outage Count	MTTR (hours)	Outage Hours	Outage Percent	Availability Percent
Average	1.00	128.92	148.46	76.738	23.262
Maximum	3.00	128.96	386.82	76.761	23.294
Minimum	1.00	128.87	128.87	76.706	23.239

% Available Time to Outage Time



● % Outages ● % Available

Daily % Outage Time over last 7 days





# Availability Summary Report

7 from Mon Sep 22 00:00:00 CEST 2014

---

## Top 25 Percent

Node	Percent Down
gutenberg.cq.com	76.76%
laysan.cq.com	76.76%
qa2.cq.com	76.76%
franklin-old.cq.com	76.76%
goodwin.cq.com	76.76%
awp-mysql01.cq.com	76.75%
afeed00.cq.com	76.75%
ak202.cq.com	76.75%
azone00.cq.com	76.75%
halberstam.cq.com	76.75%
ak203.cq.com	76.75%
bernstein.cq.com	76.75%
newwallis.cq.com	76.75%
factotum-vm.cq.com	76.75%
k4xml4.cq.com	76.74%
omen.cq.com	76.74%
avweb06.cq.com	76.74%



# Availability Summary Report

7 from Mon Sep 22 00:00:00 CEST 2014

---

## Top 25 Percent

Node	Percent Down
gutisenstam-vm.cq.com	76.74%
cw-connect01.capwiz.com	76.74%
risen.cq.com	76.73%
avweb07.cq.com	76.73%
etic.avsvc10.cq.com	76.73%
aml01.cq.com	76.72%
gozo.cq.com	76.72%
adb01.cq.com	76.72%

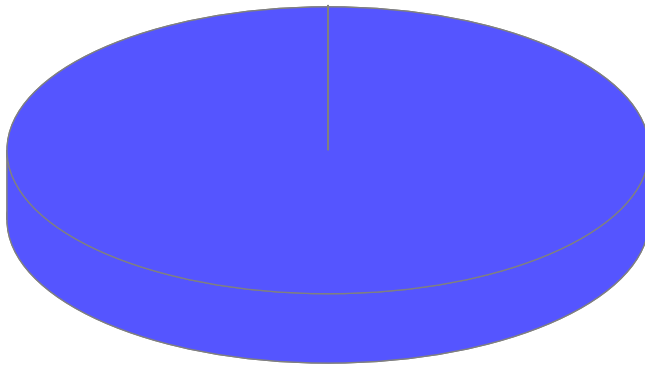


## Availability Summary Report

7 from Mon Sep 22 00:00:00 CEST 2014

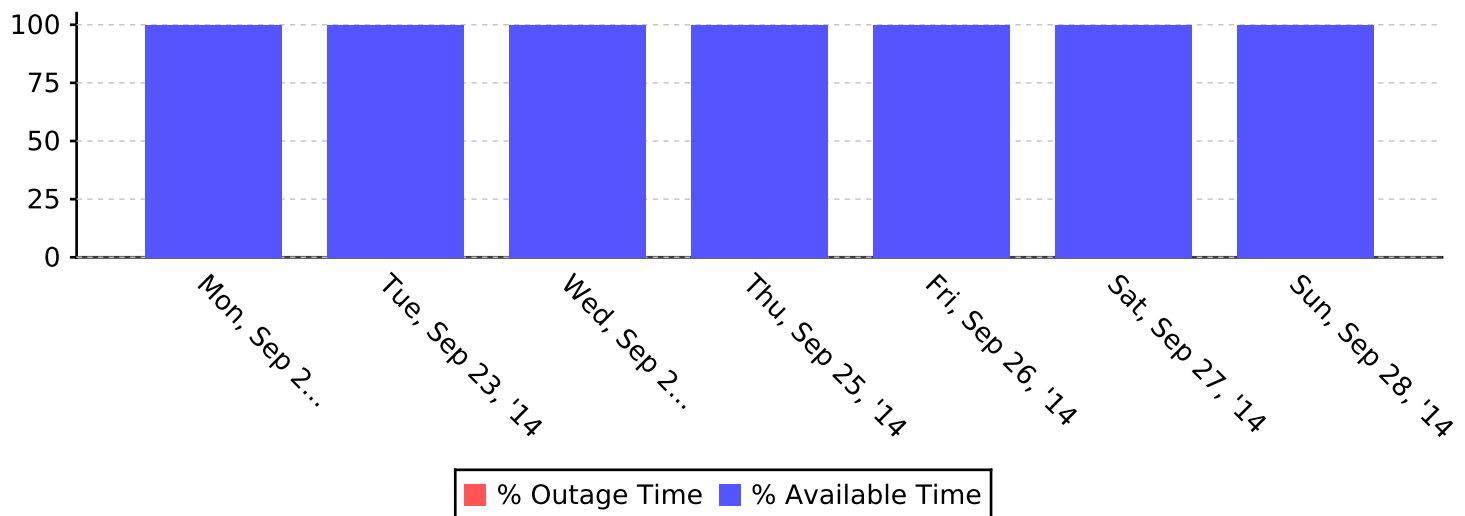
Summary for category: Hill Wireless	Outage Count	MTTR (hours)	Outage Hours	Outage Percent	Availability Percent
Average	0.00	0.00	0.00	0.000	100.000
Maximum	0.00	0.00	0.00	0.000	100.000
Minimum	0.00	0.00	0.00	0.000	100.000

% Available Time to Outage Time



● % Outages ● % Available

Daily % Outage Time over last 7 days







## Availability Summary Report

7 from Mon Sep 22 00:00:00 CEST 2014

---

### Top 25 Percent

Node	Percent Down
HPG-CQW02	0.00%
Radio-TV-CQW05	0.00%
SPG-CQW01	0.00%
Rayburn-CQW04	0.00%

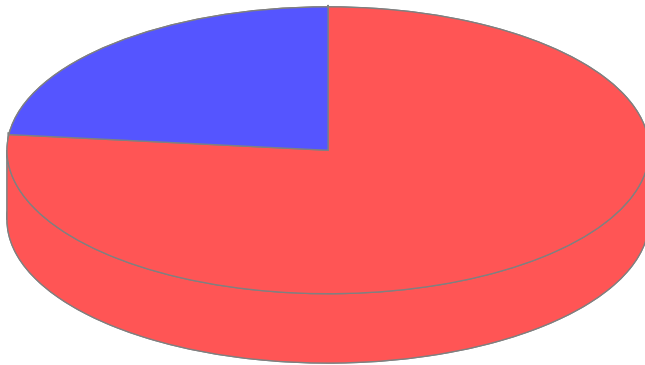


## Availability Summary Report

7 from Mon Sep 22 00:00:00 CEST 2014

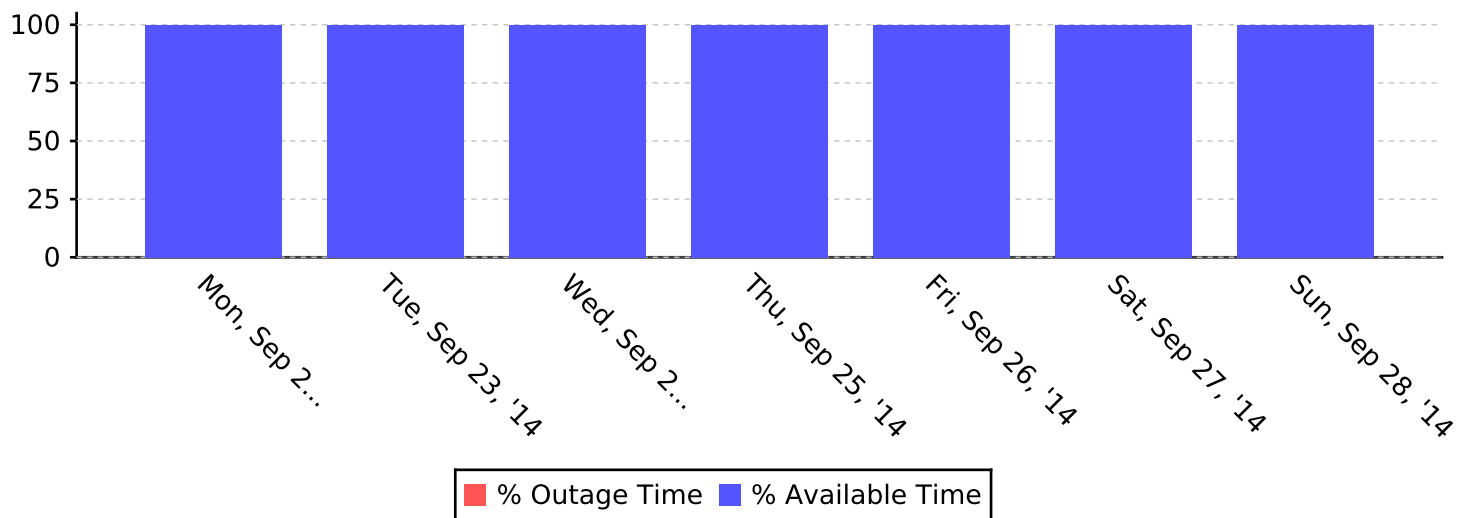
Summary for category: Illumen	Outage Count	MTTR (hours)	Outage Hours	Outage Percent	Availability Percent
Average	1.00	128.92	128.92	76.741	23.259
Maximum	1.00	128.95	128.95	76.756	23.290
Minimum	1.00	128.87	128.87	76.710	23.244

% Available Time to Outage Time



● % Outages ● % Available

Daily % Outage Time over last 7 days





# Availability Summary Report

7 from Mon Sep 22 00:00:00 CEST 2014

---

## Top 25 Percent

Node	Percent Down
roboserver01.cq.com	76.76%
refinery.cq.com	76.75%
proddatabase.cq.com	76.75%
roboserver02.cq.com	76.75%
illumien.org	76.74%
feeddb.illumien.org	76.73%
insightdash.cq.com	76.73%
atnmy.illumien.org	76.71%

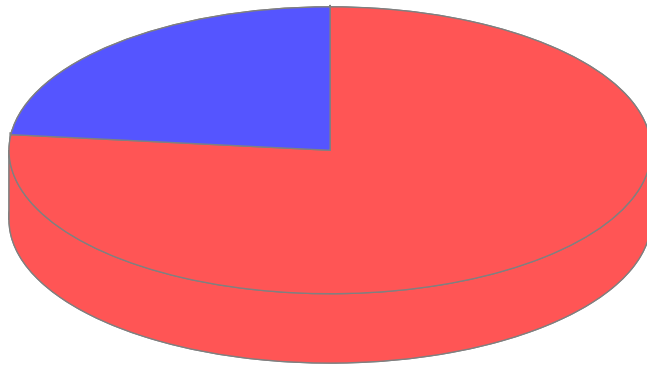


## Availability Summary Report

7 from Mon Sep 22 00:00:00 CEST 2014

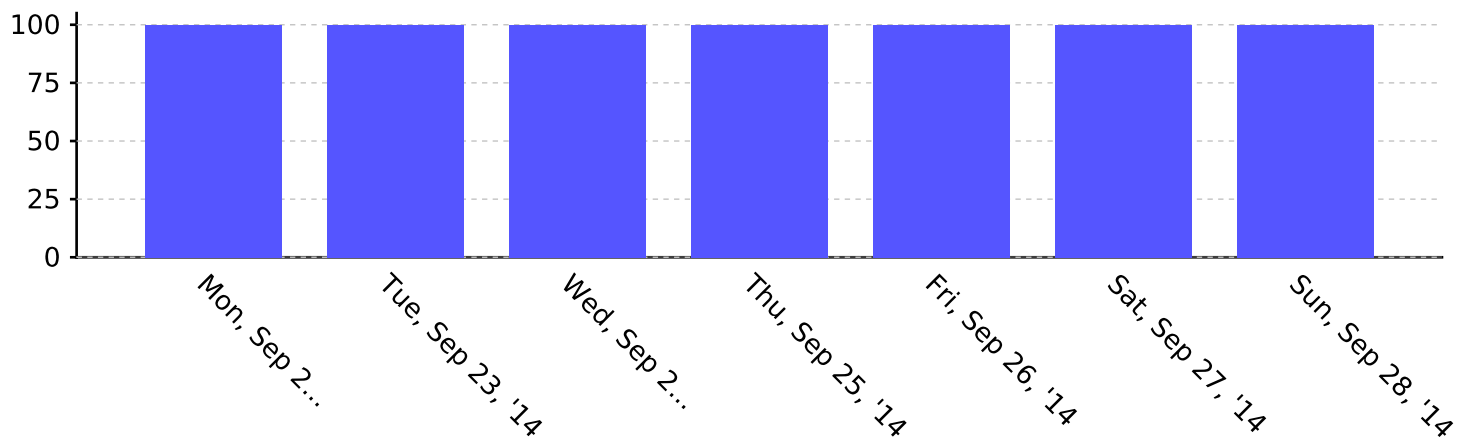
Summary for category: Illumen Util	Outage Count	MTTR (hours)	Outage Hours	Outage Percent	Availability Percent
Average	1.00	128.92	128.92	76.738	23.262
Maximum	1.00	128.93	128.93	76.746	23.273
Minimum	1.00	128.90	128.90	76.727	23.254

% Available Time to Outage Time



● % Outages ● % Available

Daily % Outage Time over last 7 days



■ % Outage Time ■ % Available Time



# Availability Summary Report

7 from Mon Sep 22 00:00:00 CEST 2014

---

## Top 25 Percent

Node	Percent Down
owl.cq.com	76.75%
robomaker.cq.com	76.74%
robomaker3.cq.com	76.73%

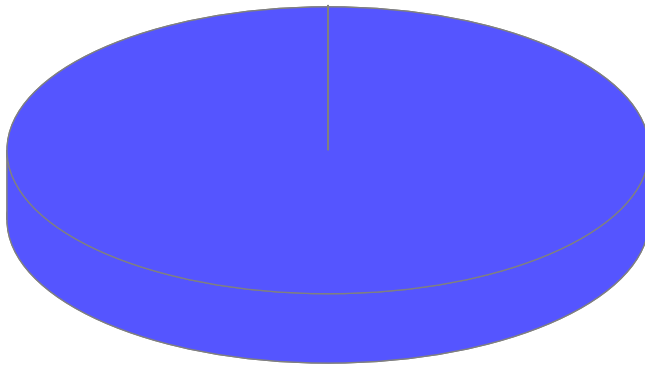


## Availability Summary Report

7 from Mon Sep 22 00:00:00 CEST 2014

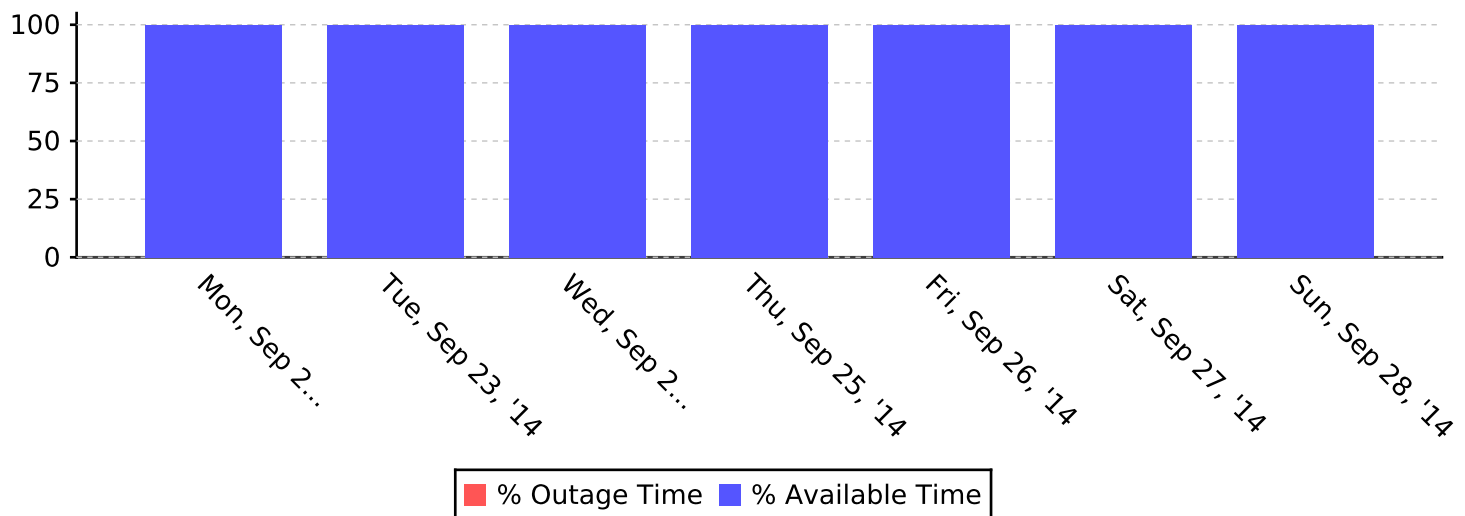
Summary for category: ITEXecAlert	Outage Count	MTTR (hours)	Outage Hours	Outage Percent	Availability Percent
Average	0.00	33.93	33.93	20.194	79.806
Maximum	1.00	128.94	128.94	76.751	100.000
Minimum	0.00	0.00	0.00	0.000	23.249

% Available Time to Outage Time



● % Outages ● % Available

Daily % Outage Time over last 7 days





# Availability Summary Report

7 from Mon Sep 22 00:00:00 CEST 2014

---

## Top 25 Percent

Node	Percent Down
avweb12.cq.com	76.75%
politicalmoneyline.com	76.75%
richards.cq.com	76.74%
insightdash.cq.com	76.73%
avweb01.cq.com	76.73%
corporate.cq.com	0.00%
www.capwiz.com	0.00%
myaccess.cqrollcall.com	0.00%
contribute.pacbuilder.com	0.00%
secure.cqrollcall.com	0.00%
atr.rollcall.com	0.00%
myaccess.cq.com	0.00%
www.pacbuilder.com	0.00%
connect.capwiz.com	0.00%
www.knowlegis.net	0.00%
www.rollcall.com	0.00%
webmail.cqrollcall.com	0.00%



# Availability Summary Report

7 from Mon Sep 22 00:00:00 CEST 2014

---

## Top 25 Percent

Node	Percent Down
pml.cq.com	0.00%
www.trendtrack.com	0.00%






## Availability Summary Report

7 from Mon Sep 22 00:00:00 CEST 2014

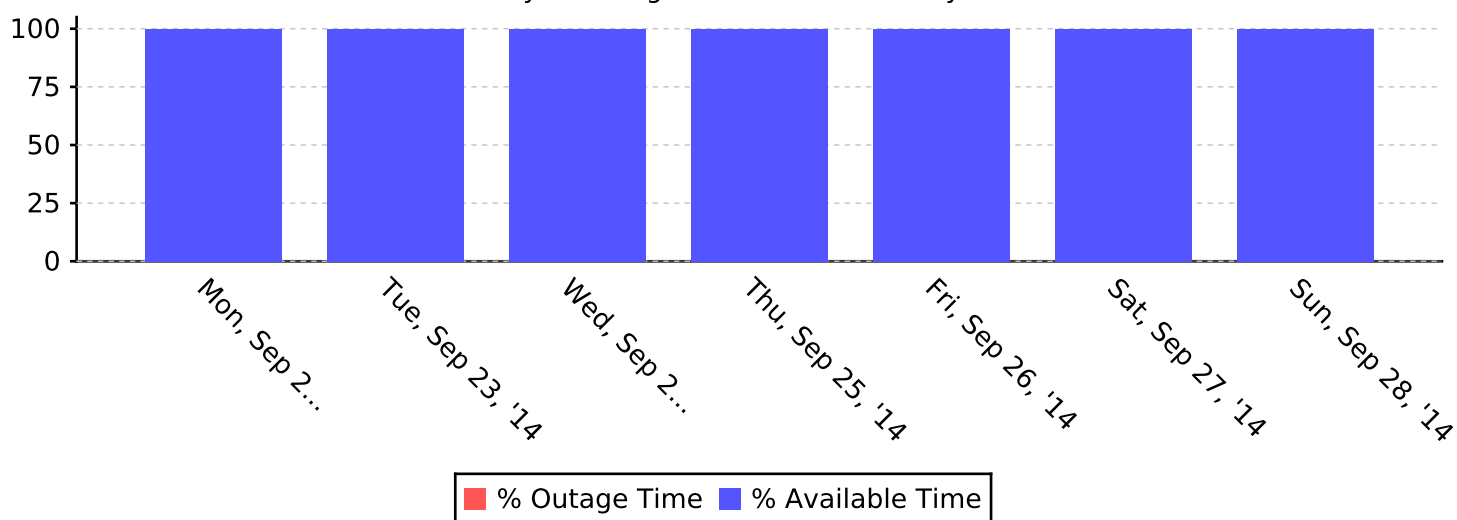
Summary for category: ITEXecAlertNotify	Outage Count	MTTR (hours)	Outage Hours	Outage Percent	Availability Percent
Average	0.00	52.74	52.74	31.391	68.609
Maximum	1.00	128.94	128.94	76.751	100.000
Minimum	0.00	0.00	0.00	0.000	23.249

% Available Time to Outage Time



● % Outages ● % Available

Daily % Outage Time over last 7 days





# Availability Summary Report

7 from Mon Sep 22 00:00:00 CEST 2014

---

## Top 25 Percent

Node	Percent Down
avweb12.cq.com	76.75%
richards.cq.com	76.74%
groupintranet.economist.	76.74%
ash-jms01.cq.com	76.74%
insightdash.cq.com	76.73%
avweb08.cq.com	76.73%
avweb01.cq.com	76.73%
salesboard.economistgroup.	76.72%
cq-dc01.cq.com	76.72%
www.knowlegis.net	0.00%
www.trendtrack.com	0.00%
corporate.cq.com	0.00%
secure.cqrollcall.com	0.00%
www.capwiz.com	0.00%
www.pacbuilder.com	0.00%
connect.capwiz.com	0.00%
contribute.pacbuilder.com	0.00%



# Availability Summary Report

7 from Mon Sep 22 00:00:00 CEST 2014

---

## Top 25 Percent

Node	Percent Down
atr.rollcall.com	0.00%
www.rollcall.com	0.00%
myaccess.cq.com	0.00%
webmail.cqrollcall.com	0.00%
pml.cq.com	0.00%

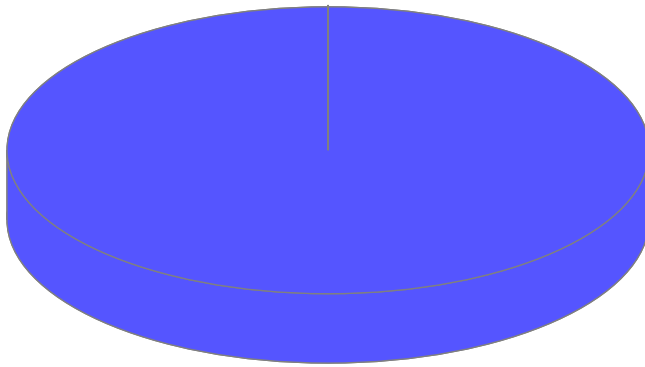


## Availability Summary Report

7 from Mon Sep 22 00:00:00 CEST 2014


Summary for category: ITSystemsAndOperations	Outage Count	MTTR (hours)	Outage Hours	Outage Percent	Availability Percent
Average	0.00	0.00	0.00	0.000	100.000
Maximum	0.00	0.00	0.00	0.000	100.000
Minimum	0.00	0.00	0.00	0.000	100.000

% Available Time to Outage Time



● % Outages ● % Available

Daily % Outage Time over last 7 days





# Availability Summary Report

7 from Mon Sep 22 00:00:00 CEST 2014

---

## Top 25 Percent

Node	Percent Down
www.knowlegis.net	0.00%
HPG-CQW02	0.00%
Peoplesoft	0.00%
Radio-TV-CQW05	0.00%
myaccess.cq.com	0.00%
SPG-CQW01	0.00%
Rayburn-CQW04	0.00%

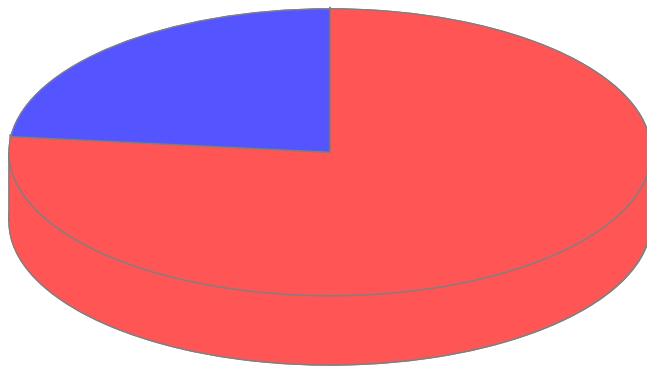


## Availability Summary Report

7 from Mon Sep 22 00:00:00 CEST 2014

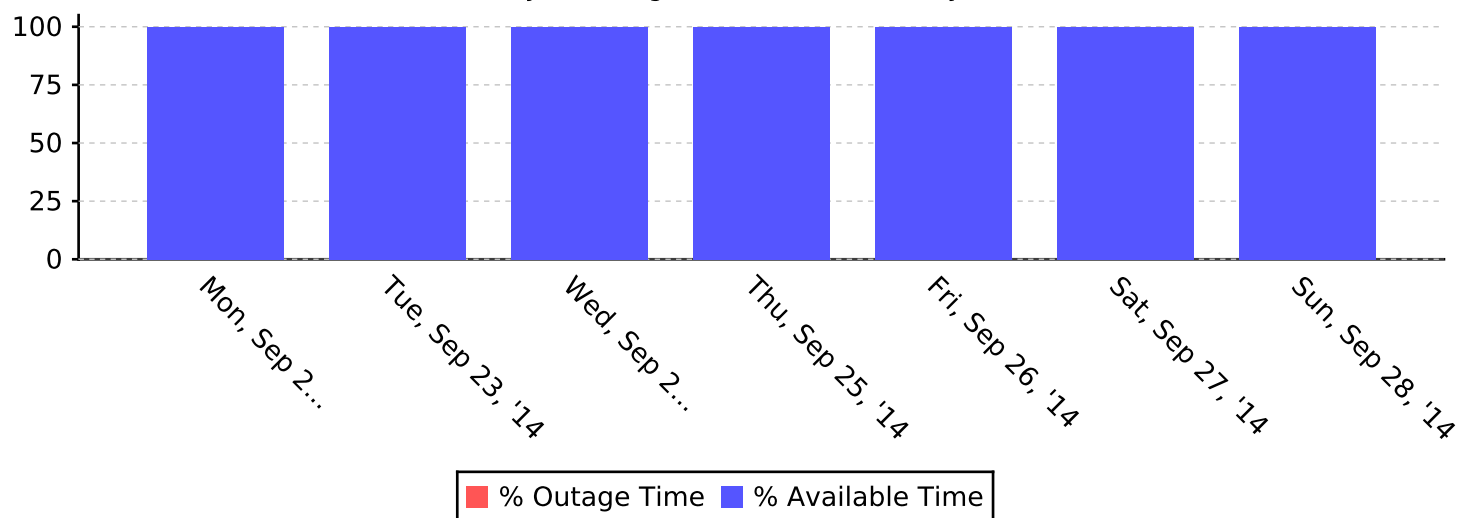
Summary for category: ITSystemsEmail	Outage Count	MTTR (hours)	Outage Hours	Outage Percent	Availability Percent
Average	1.00	120.23	136.68	71.564	28.436
Maximum	30.00	128.96	3866.52	76.762	100.000
Minimum	0.00	0.00	0.00	0.000	23.238

% Available Time to Outage Time



● % Outages ● % Available

Daily % Outage Time over last 7 days



■ % Outage Time ■ % Available Time



# Availability Summary Report

7 from Mon Sep 22 00:00:00 CEST 2014

---

## Top 25 Percent

Node	Percent Down
cis3560-01.cq.com	76.76%
cq-xaweb01.cq.com	76.76%
bigip_10.cq.com	76.76%
awp-mysql02.cq.com	76.76%
acq-phd02.cq.com	76.76%
hdb01-cons.cq.com	76.76%
hvmhost03.cq.com	76.76%
citgen01.cq.com	76.76%
acq-mbox01.cq.com	76.76%
gutenberg.cq.com	76.76%
laysan.cq.com	76.76%
hvmhost10.cq.com	76.76%
aemcspa.cq.com	76.76%
vcap-devel.capwiz.com	76.76%
ash-asm.cq.com	76.76%
avmhost15.cq.com	76.76%
triton.cq.com	76.76%



# Availability Summary Report

7 from Mon Sep 22 00:00:00 CEST 2014

---

## Top 25 Percent

Node	Percent Down
hvmhost09-idrac.cq.com	76.76%
8800b.cq.com	76.76%
catalina.cq.com	76.76%
aes1cdom.cq.com	76.76%
hcq-dc01.cq.com	76.76%
k4xml01.cq.com	76.76%
hmultipub.cq.com	76.76%
filemaker9server.cq.com	76.76%



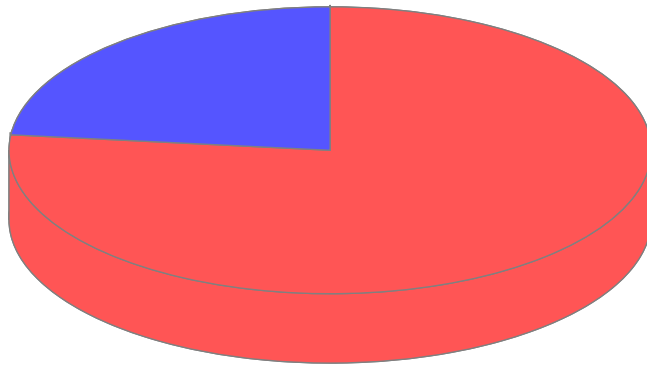


## Availability Summary Report

7 from Mon Sep 22 00:00:00 CEST 2014

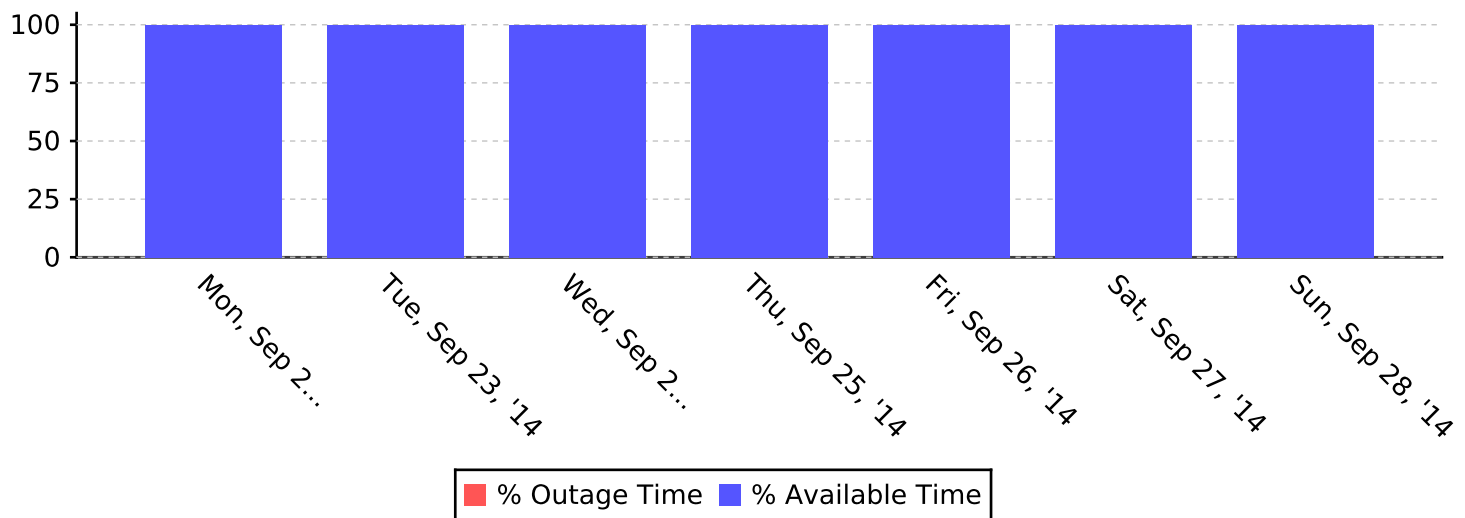
Summary for category: jacob_pager	Outage Count	MTTR (hours)	Outage Hours	Outage Percent	Availability Percent
Average	1.00	128.91	128.91	76.730	23.270
Maximum	1.00	128.92	128.92	76.738	23.278
Minimum	1.00	128.89	128.89	76.722	23.262

% Available Time to Outage Time



● % Outages ● % Available

Daily % Outage Time over last 7 days





# Availability Summary Report

7 from Mon Sep 22 00:00:00 CEST 2014

---

## Top 25 Percent

Node	Percent Down
internal-tools.capwiz.com	76.74%
multipub.cqrollcall.com	76.72%

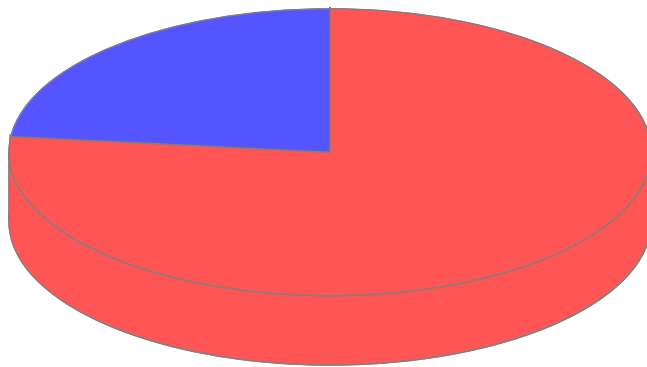


## Availability Summary Report

7 from Mon Sep 22 00:00:00 CEST 2014


Summary for category: mac_system_admins	Outage Count	MTTR (hours)	Outage Hours	Outage Percent	Availability Percent
Average	1.00	128.92	128.92	76.736	23.264
Maximum	1.00	128.95	128.95	76.755	23.286
Minimum	1.00	128.88	128.88	76.714	23.245

% Available Time to Outage Time



● % Outages ● % Available

Daily % Outage Time over last 7 days





# Availability Summary Report

7 from Mon Sep 22 00:00:00 CEST 2014

---

## Top 25 Percent

Node	Percent Down
kilo.cq.com	76.76%
lido.cq.com	76.75%
atom.cq.com	76.73%
dupe.cq.com	76.72%
dupe-en2.cq.com	76.71%

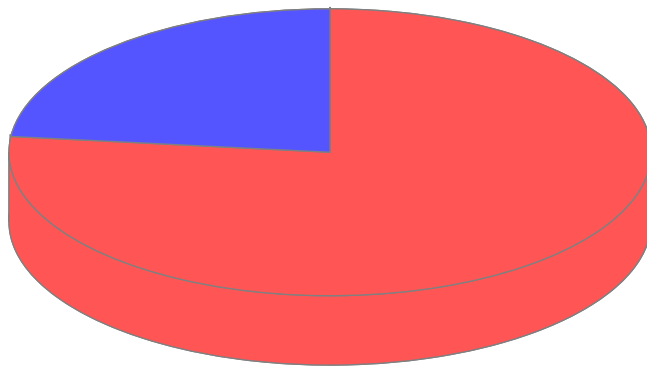


## Availability Summary Report

7 from Mon Sep 22 00:00:00 CEST 2014


Summary for category: ntadmin	Outage Count	MTTR (hours)	Outage Hours	Outage Percent	Availability Percent
Average	1.00	128.91	136.43	76.735	23.265
Maximum	2.00	128.96	257.89	76.761	23.295
Minimum	1.00	128.86	128.86	76.705	23.239

% Available Time to Outage Time



● % Outages ● % Available

Daily % Outage Time over last 7 days





## Availability Summary Report

7 from Mon Sep 22 00:00:00 CEST 2014

---

### Top 25 Percent

Node	Percent Down
awp-mysql02.cq.com	76.76%
acq-mbox01.cq.com	76.76%
k4xml01.cq.com	76.76%
hcq-dc01.cq.com	76.76%
xio.cq.com	76.76%
pmldev.cq.com	76.76%
cronkite.cq.com	76.76%
roboserver01.cq.com	76.76%
k4-data1.cq.com	76.76%
ash-citgen3.cq.com	76.76%
refinery.cq.com	76.75%
awp-mysql01.cq.com	76.75%
acq-vpn.cq.com	76.75%
nelson.cq.com	76.75%
hcq-dc02.cq.com	76.75%
ash-spock.capwiz.com	76.75%
vk2000.cq.com	76.75%



# Availability Summary Report

7 from Mon Sep 22 00:00:00 CEST 2014

---

## Top 25 Percent

Node	Percent Down
acq-sql03.cq.com	76.75%
politicalmoneyline.com	76.75%
ash-citgen2.cq.com	76.75%
citash1.cq.com	76.75%
acq-dc90.cq.com	76.75%
acq-htcas01.cq.com	76.75%
citash2.cq.com	76.75%
factotum-vm.cq.com	76.75%

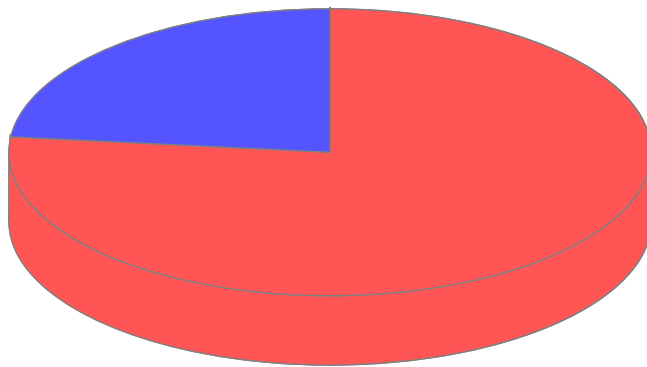


## Availability Summary Report

7 from Mon Sep 22 00:00:00 CEST 2014

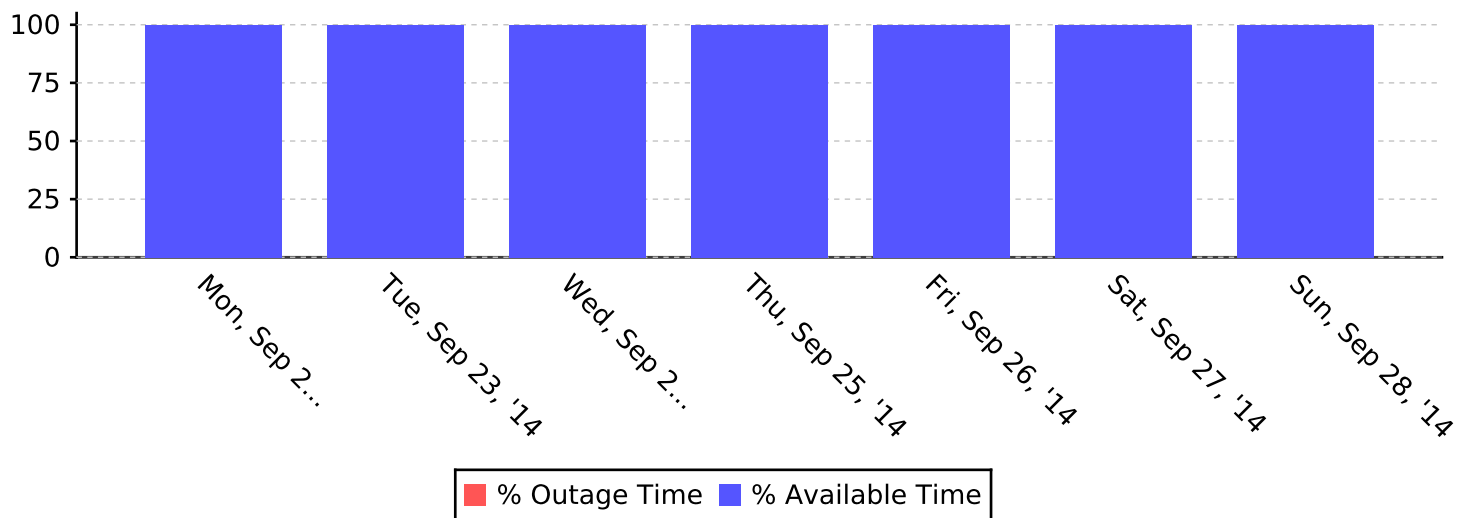
Summary for category: ntadminpager	Outage Count	MTTR (hours)	Outage Hours	Outage Percent	Availability Percent
Average	1.00	128.88	128.88	76.716	23.284
Maximum	1.00	128.89	128.89	76.720	23.287
Minimum	1.00	128.88	128.88	76.713	23.280

% Available Time to Outage Time



● % Outages ● % Available

Daily % Outage Time over last 7 days



■ % Outage Time ■ % Available Time





# Availability Summary Report

7 from Mon Sep 22 00:00:00 CEST 2014

---

## Top 25 Percent

Node	Percent Down
cq-dc01.cq.com	76.72%
achas00.cq.com	76.71%
hchas00.cq.com	76.71%

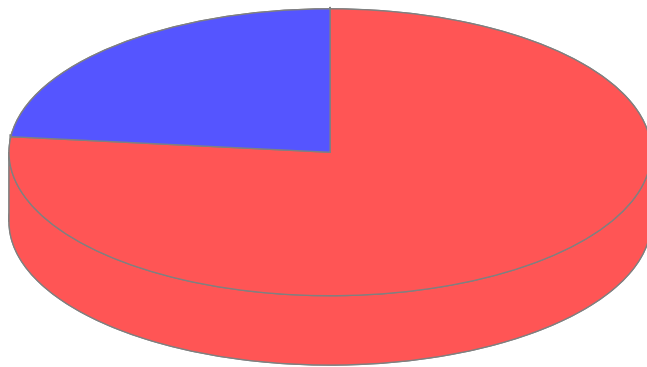


## Availability Summary Report

7 from Mon Sep 22 00:00:00 CEST 2014

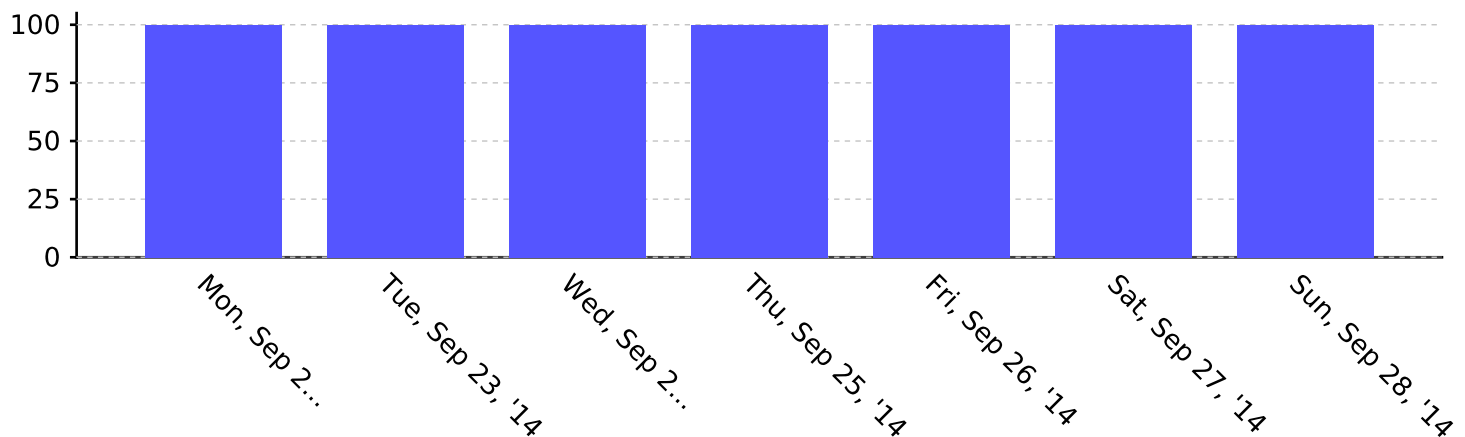
Summary for category: Production	Outage Count	MTTR (hours)	Outage Hours	Outage Percent	Availability Percent
Average	1.00	128.90	128.90	76.727	23.273
Maximum	1.00	128.92	128.92	76.739	23.288
Minimum	1.00	128.88	128.88	76.712	23.261

% Available Time to Outage Time



● % Outages ● % Available

Daily % Outage Time over last 7 days



■ % Outage Time ■ % Available Time



# Availability Summary Report

7 from Mon Sep 22 00:00:00 CEST 2014

---

## Top 25 Percent

Node	Percent Down
ash-jms01.cq.com	76.74%
avweb03.cq.com	76.74%
avweb13.cq.com	76.73%
avweb01.cq.com	76.73%
avweb11.cq.com	76.72%
avweb04.cq.com	76.71%

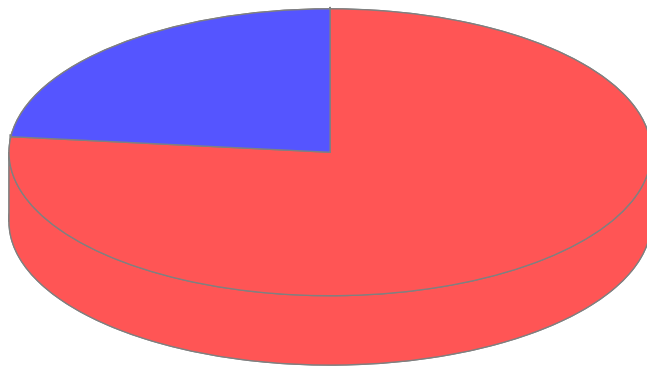


## Availability Summary Report

7 from Mon Sep 22 00:00:00 CEST 2014


Summary for category: rbrodmann_pager	Outage Count	MTTR (hours)	Outage Hours	Outage Percent	Availability Percent
Average	1.00	128.92	152.37	76.740	23.260
Maximum	2.00	128.96	257.90	76.761	23.294
Minimum	1.00	128.87	128.87	76.706	23.239

% Available Time to Outage Time



● % Outages ● % Available

Daily % Outage Time over last 7 days



■ % Outage Time ■ % Available Time



# Availability Summary Report

7 from Mon Sep 22 00:00:00 CEST 2014

---

## Top 25 Percent

Node	Percent Down
gutenberg.cq.com	76.76%
k4xml01.cq.com	76.76%
franklin-old.cq.com	76.76%
k4-data1.cq.com	76.76%
halberstam.cq.com	76.75%
k4xml4.cq.com	76.74%
risen.cq.com	76.73%
k4xml2.cq.com	76.73%
k4-data2.cq.com	76.72%
k4xml3.cq.com	76.72%
k4.rollcallgroup.com.cq.com	76.71%




## Availability Summary Report

7 from Mon Sep 22 00:00:00 CEST 2014


Summary for category: robb_hill	Outage Count	MTTR (hours)	Outage Hours	Outage Percent	Availability Percent
Average	0.00	64.44	64.44	38.357	61.643
Maximum	1.00	128.88	128.88	76.714	100.000
Minimum	0.00	0.00	0.00	0.000	23.286

% Available Time to Outage Time



● % Outages ● % Available

Daily % Outage Time over last 7 days





# Availability Summary Report

7 from Mon Sep 22 00:00:00 CEST 2014

---

## Top 25 Percent

Node	Percent Down
cisco_wap_20.cq.com	76.71%
cq-ids01.cq.com	0.00%

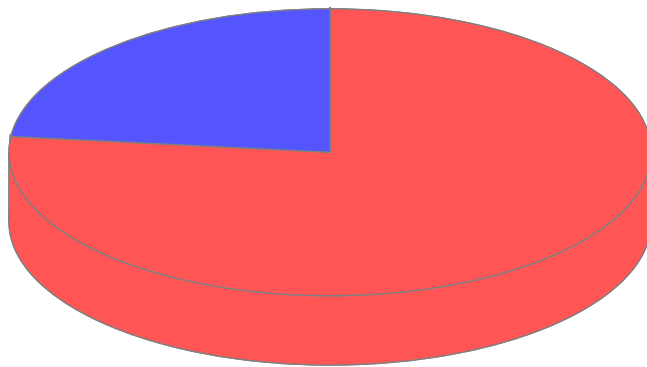


## Availability Summary Report

7 from Mon Sep 22 00:00:00 CEST 2014

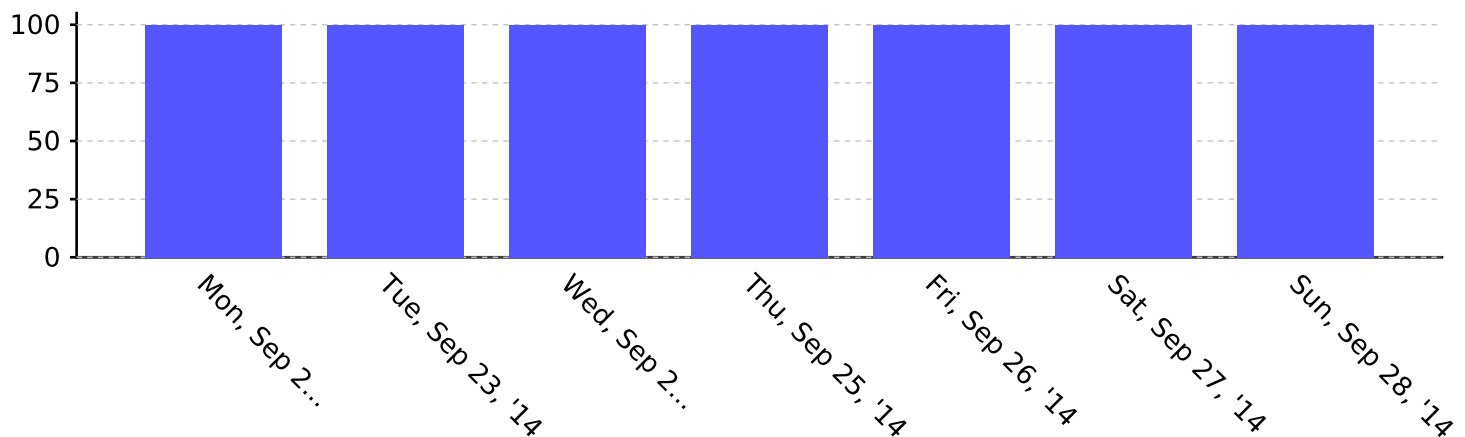
Summary for category: SalesforceIntegration	Outage Count	MTTR (hours)	Outage Hours	Outage Percent	Availability Percent
Average	1.00	128.94	128.94	76.751	23.249
Maximum	1.00	128.95	128.95	76.756	23.255
Minimum	1.00	128.93	128.93	76.745	23.244

% Available Time to Outage Time



● % Outages ● % Available

Daily % Outage Time over last 7 days



■ % Outage Time ■ % Available Time





# Availability Summary Report

7 from Mon Sep 22 00:00:00 CEST 2014

---

## Top 25 Percent

Node	Percent Down
acq-salesforceint-qa.cq.com	76.76%
acq-salesforceint.cq.com	76.75%

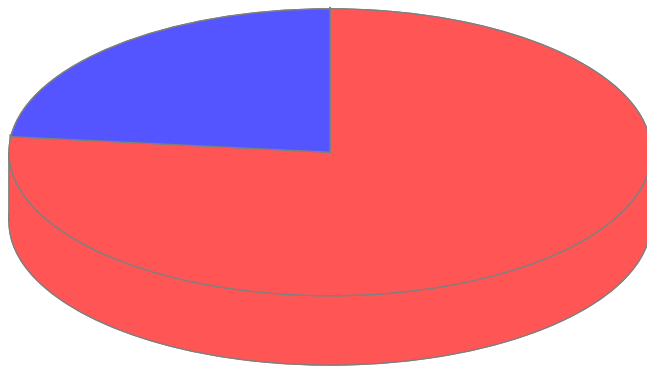


## Availability Summary Report

7 from Mon Sep 22 00:00:00 CEST 2014


Summary for category: sunadmin	Outage Count	MTTR (hours)	Outage Hours	Outage Percent	Availability Percent
Average	1.00	127.58	170.10	75.942	24.058
Maximum	30.00	128.96	3866.52	76.760	100.000
Minimum	0.00	0.00	0.00	0.000	23.240

% Available Time to Outage Time



● % Outages ● % Available

Daily % Outage Time over last 7 days



■ % Outage Time ■ % Available Time



## Availability Summary Report

7 from Mon Sep 22 00:00:00 CEST 2014

---

### Top 25 Percent

Node	Percent Down
vcat-devel.capwiz.com	76.76%
catalina.cq.com	76.76%
8800b.cq.com	76.76%
qa2.cq.com	76.76%
ash-gtm01.cq.com	76.76%
kaula.cq.com	76.76%
cw-connect02.capwiz.com	76.76%
azone00.cq.com	76.75%
8800v.cq.com	76.75%
vk2000.cq.com	76.75%
taylor.cq.com	76.75%
fish.cq.com	76.75%
hbgoltp00.cq.com	76.75%
pubqa.cq.com	76.75%
avweb10.cq.com	76.75%
avsvc10.cq.com	76.75%
millerdbs.cq.com	76.75%



# Availability Summary Report

7 from Mon Sep 22 00:00:00 CEST 2014

---

## Top 25 Percent

Node	Percent Down
newwallis.cq.com	76.75%
lvmstorage.cq.com	76.75%
devoltp.capwiz.com	76.75%
gtm02.cq.com	76.75%
bali.cq.com	76.75%
aildev-feeddatabase.cq.com	76.75%
cw-px02.capwiz.com	76.74%
omen.cq.com	76.74%

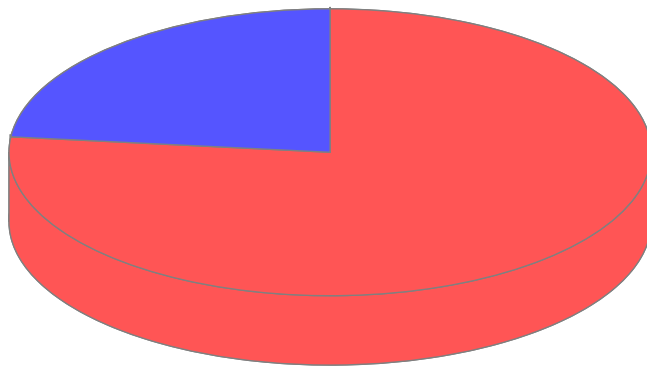


## Availability Summary Report

7 from Mon Sep 22 00:00:00 CEST 2014


Summary for category: sunadminpager	Outage Count	MTTR (hours)	Outage Hours	Outage Percent	Availability Percent
Average	1.00	128.89	128.89	76.719	23.281
Maximum	1.00	128.89	128.89	76.719	23.281
Minimum	1.00	128.89	128.89	76.719	23.281

% Available Time to Outage Time



● % Outages ● % Available

Daily % Outage Time over last 7 days



■ % Outage Time ■ % Available Time



# Availability Summary Report

7 from Mon Sep 22 00:00:00 CEST 2014

---

## Top 25 Percent

Node	Percent Down
avcvt04.cq.com	76.72%

---

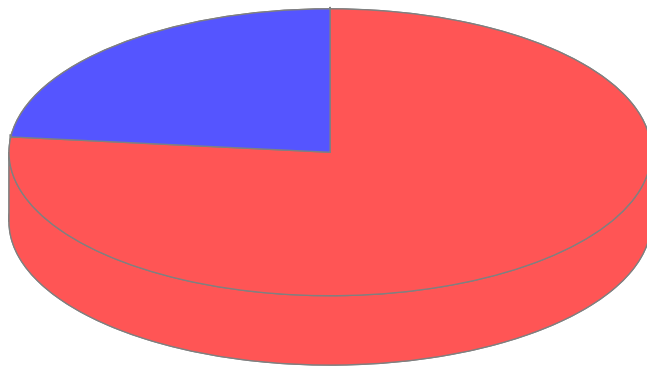


## Availability Summary Report

7 from Mon Sep 22 00:00:00 CEST 2014


Summary for category: systemspager	Outage Count	MTTR (hours)	Outage Hours	Outage Percent	Availability Percent
Average	1.00	128.91	155.83	76.731	23.269
Maximum	6.00	128.96	773.64	76.762	23.294
Minimum	1.00	128.87	128.87	76.706	23.238

% Available Time to Outage Time



● % Outages ● % Available

Daily % Outage Time over last 7 days



■ % Outage Time ■ % Available Time



# Availability Summary Report

7 from Mon Sep 22 00:00:00 CEST 2014

---

## Top 25 Percent

Node	Percent Down
cis3560-01.cq.com	76.76%
hvmhost03.cq.com	76.76%
hvmhost10.cq.com	76.76%
avcvt01.cq.com	76.76%
aleaf508-1.cq.com	76.76%
ashsec01.cq.com	76.76%
aspine00.cq.com	76.75%
avsvc11.cq.com	76.75%
hvmhost08.cq.com	76.75%
avcvt05.cq.com	76.75%
aspine01.cq.com	76.75%
avsvc01.cq.com	76.75%
hvmhost05.cq.com	76.75%
avweb12.cq.com	76.75%
vmhost01.cq.com	76.75%
avweb10.cq.com	76.75%
Arista-1.CQ.com	76.75%





# Availability Summary Report

7 from Mon Sep 22 00:00:00 CEST 2014

---

## Top 25 Percent

Node	Percent Down
avsvc10.cq.com	76.75%
cis2960-05.cq.com	76.75%
aleaf408-0.cq.com	76.75%
chow.cq.com	76.75%
aleaf103-1.cq.com	76.75%
hvmhost02.cq.com	76.75%
na1h1.cq.com	76.74%
cq-dc62.cq.com	76.74%

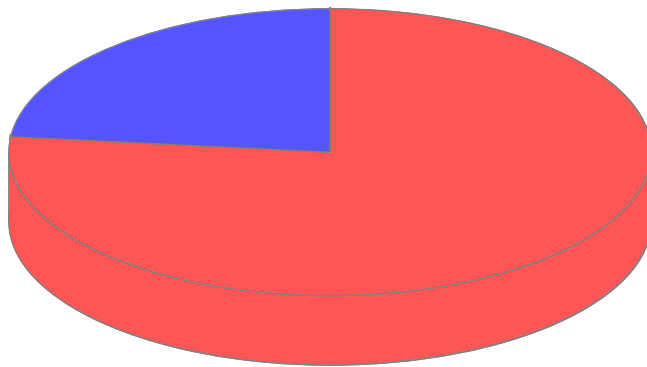


## Availability Summary Report

7 from Mon Sep 22 00:00:00 CEST 2014

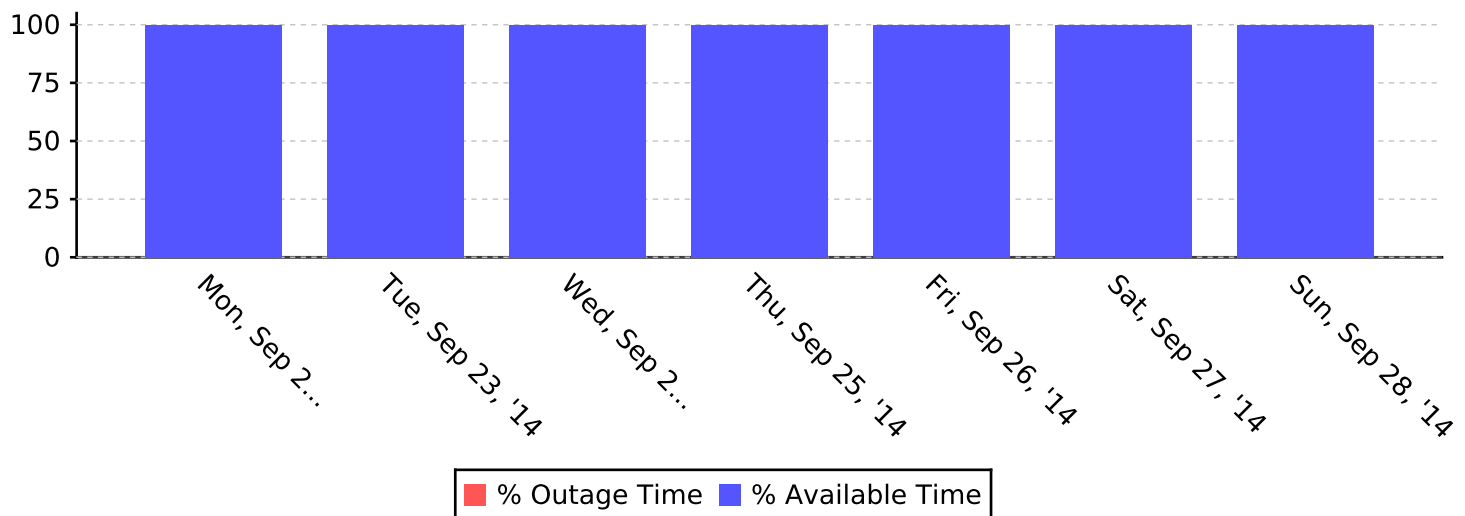
Summary for category: testcat	Outage Count	MTTR (hours)	Outage Hours	Outage Percent	Availability Percent
Average	1.00	128.90	128.90	76.726	23.274
Maximum	1.00	128.90	128.90	76.726	23.274
Minimum	1.00	128.90	128.90	76.726	23.274

% Available Time to Outage Time



● % Outages ● % Available

Daily % Outage Time over last 7 days





# Availability Summary Report

7 from Mon Sep 22 00:00:00 CEST 2014

---

## Top 25 Percent

Node	Percent Down
avjmp01.cq.com	76.73%

---

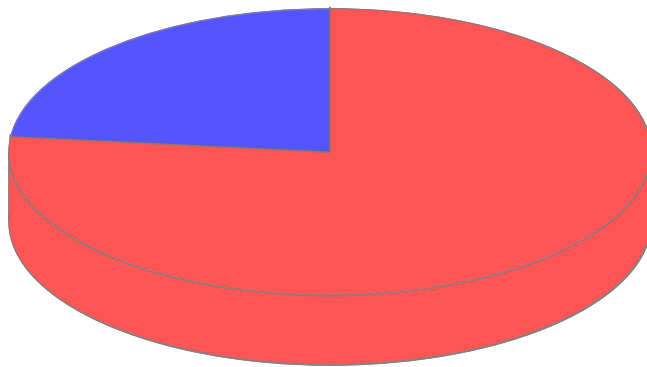


## Availability Summary Report

7 from Mon Sep 22 00:00:00 CEST 2014


Summary for category: VMware5	Outage Count	MTTR (hours)	Outage Hours	Outage Percent	Availability Percent
Average	0.00	112.09	112.09	66.719	33.281
Maximum	1.00	128.96	128.96	76.761	100.000
Minimum	0.00	0.00	0.00	0.000	23.239

% Available Time to Outage Time



● % Outages ● % Available

Daily % Outage Time over last 7 days



■ % Outage Time ■ % Available Time



# Availability Summary Report

7 from Mon Sep 22 00:00:00 CEST 2014

---

## Top 25 Percent

Node	Percent Down
ch-scraper01	76.76%
cw-testolap	76.76%
vSphereDataProt	76.76%
cw-px01	76.76%
cw-px01qa	76.76%
lvmhost02.cq.com	76.76%
cw-connect01	76.76%
vk2000 (KACE Deploy	76.75%
vcw-devel (legacy test)	76.75%
CQ-OpManager	76.75%
kvweb12dev	76.75%
lvmhost01.cq.com	76.75%
vcw-devel1 (catalyst test)	76.75%
dev-center (legacy dev)	76.75%
cwdev-catalyst (catalyst dev)	76.75%
vcenter	76.75%
(Citrix) CitGen4	76.75%



# Availability Summary Report

7 from Mon Sep 22 00:00:00 CEST 2014

---

## Top 25 Percent

Node	Percent Down
(Citrix) CitGen1	76.75%
cw-px02	76.75%
lcq-dc01	76.74%
devoltp.capwiz.com	76.74%
cw-pxconnect01	76.74%
vcap-devel (proxy)	76.74%
CQ-DC62 (DC, DHCP, DNS)	76.74%
karo (cq-confluence)	76.74%

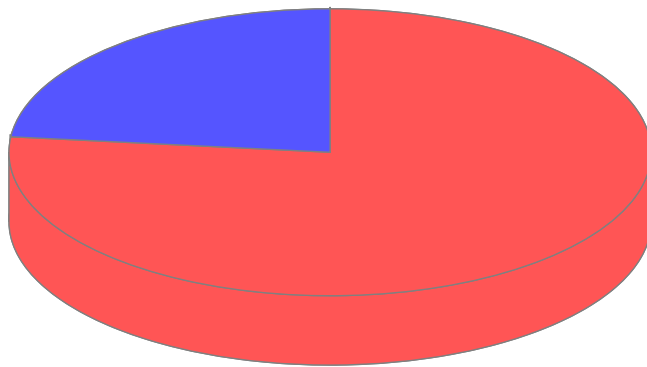


## Availability Summary Report

7 from Mon Sep 22 00:00:00 CEST 2014

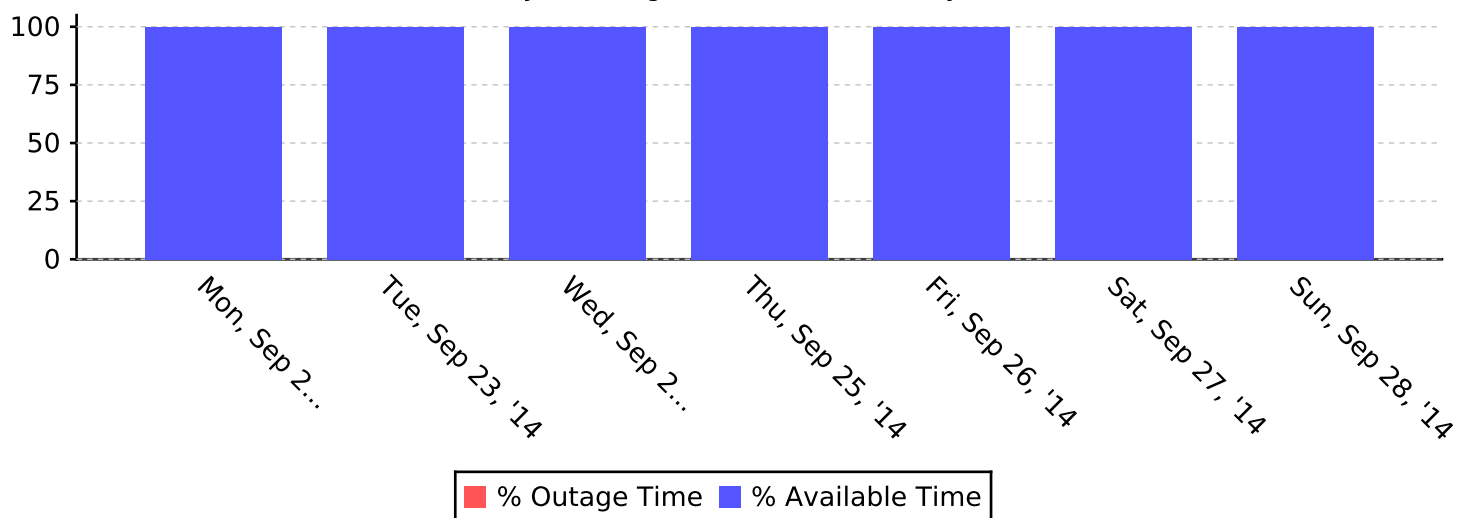
Summary for category: Wordpress Blogs	Outage Count	MTTR (hours)	Outage Hours	Outage Percent	Availability Percent
Average	1.00	128.91	128.91	76.732	23.268
Maximum	1.00	128.96	128.96	76.761	23.286
Minimum	1.00	128.88	128.88	76.714	23.239

% Available Time to Outage Time



● % Outages ● % Available

Daily % Outage Time over last 7 days





# Availability Summary Report

7 from Mon Sep 22 00:00:00 CEST 2014

---

## Top 25 Percent

Node	Percent Down
awp-mysql02.cq.com	76.76%
awp-mysql01.cq.com	76.75%
awp-web01.cq.com	76.73%
awp-web02.cq.com	76.73%
awpdev-web.cq.com	76.72%
aarchives00.cq.com	76.72%
awpdev-mysql.cq.com	76.71%



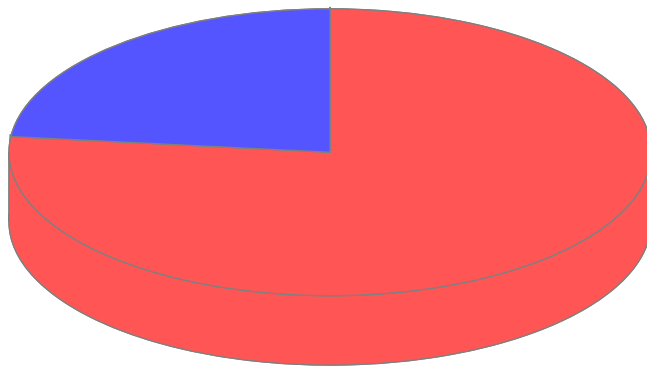


## Availability Summary Report

7 from Mon Sep 22 00:00:00 CEST 2014


Summary for category: zangapager	Outage Count	MTTR (hours)	Outage Hours	Outage Percent	Availability Percent
Average	1.00	128.93	128.93	76.745	23.255
Maximum	1.00	128.93	128.93	76.745	23.255
Minimum	1.00	128.93	128.93	76.745	23.255

% Available Time to Outage Time



● % Outages ● % Available

Daily % Outage Time over last 7 days





# Availability Summary Report

7 from Mon Sep 22 00:00:00 CEST 2014

---

## Top 25 Percent

Node	Percent Down
acq-salesforceint.cq.com	76.75%

---