

blinkit

India`s Last Minute App

FILTER PANEL

Outlet Location Type

All

Outlet Size

All

Item Type

All

\$141

AVG SELES



\$1.20M

TOTAL SALES



9K

NO OF ITEMS



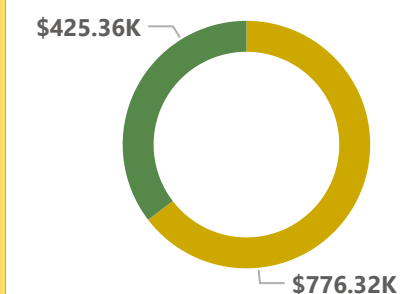
3.9

AVG RATING



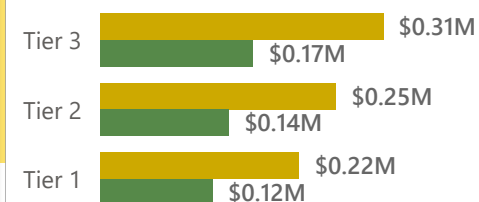
FAT CONTENT

Low Fat Regular

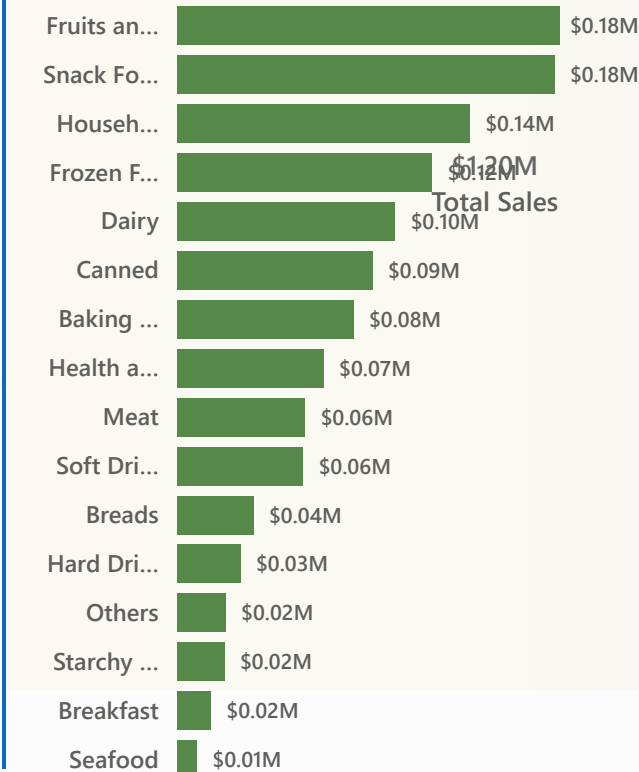


FAT BY OUTLET

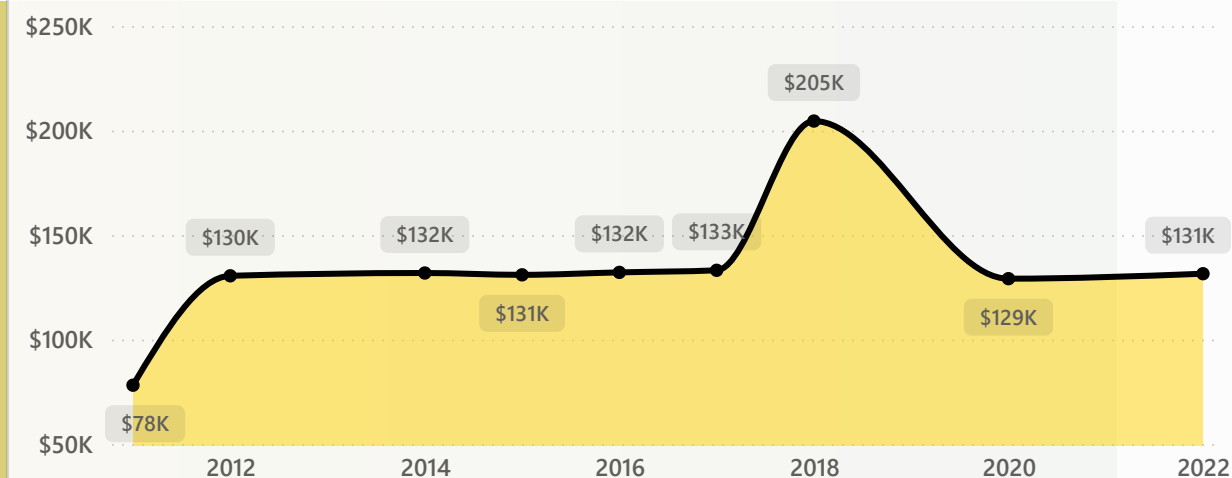
Low Fat Regular



ITEM TYPE

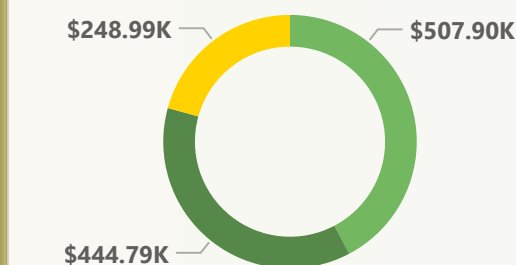


OUTLET ESTABLISHMENT

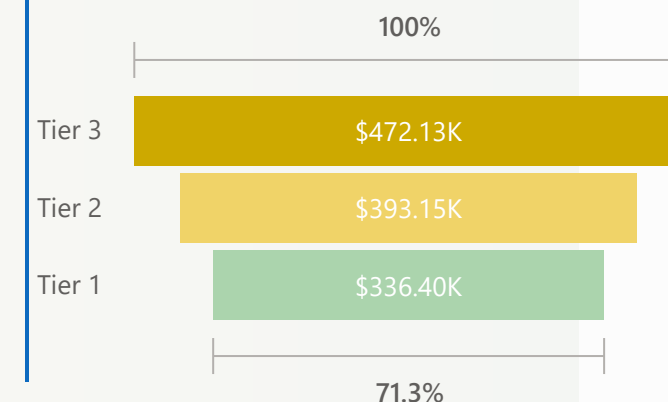


OUTLET SIZE

Medium Small High



OUTLET LOCATION



OUTLET TYPE

Outlet Type	Total Sales	No of Items	Avg Sales	Avg Rating	Item Visibility
Supermarket Type1	\$7,87,549.89	5577	\$141	3.9	0.34K
Grocery Store	\$1,51,939.15	1083	\$140	3.9	0.11K
Supermarket Type2	\$1,31,477.78	928	\$142	3.9	0.06K
Supermarket Type3	\$1,30,714.67	935	\$140	3.9	0.05K