

DIGITAL PORTFOLIO

STUDENT NAME : P.KOWSALYA

REGISTER NO AND NMID :

DEPARTMENT : 2nd Year – B.sc Computer Science

COLLEGE NAME / UNIVERSITY : O.P.R Memorial Arts and Science
College for women, Lakshmipuram.

PROJECT TITLE:

Digital Portfolio

AGENDA:

- o Problem statement
- o Project overview
- o End users
- o Tools and Technologies
- o Portfolio design and layout
- o Features and functionality
- o Results and Screenshots
- o Conclusion

PROBLEM STATEMENT:

In this generation , the technology are grown up and we spend the single day without the internet and the social media interactions. And the resumes and project , skill are not considered importance thing.

Many of them show to build and their online presence and their works and project with the help of some of platforms. A digital portfolio helps to enhance the creative thinking and show t and projects clearly.

PROJECT OVERVIEW:



- ❑ The Project show the summary briefly.
- ❑ My Portfolio is about myself , my projects , skill, and contact
- ❑ The Main idea to showcase my personal achievements , skill projects.

END USERS:

- ❑ **Academic Portfolio** – Show your skills, projects, achievements, and certifications.
- ❑ **Career Portfolio** – Highlighting resume, work experience, career goals.
- ❑ **Learning Portfolio** – Used to show the teaching work.
- ❑ **Clients & Customers** – For freelancers, designers, developers.

TOOLS AND TECHNIQUES:

- ❑ **HTML5** → Structure of the webpage (header, sections, footer, form).
- ❑ **CSS** → Styling (colors, layout, buttons, card).
- ❑ **JavaScript** → Interactivity (button actions).
- ❑ **VS Code**→ For writing and editing code.


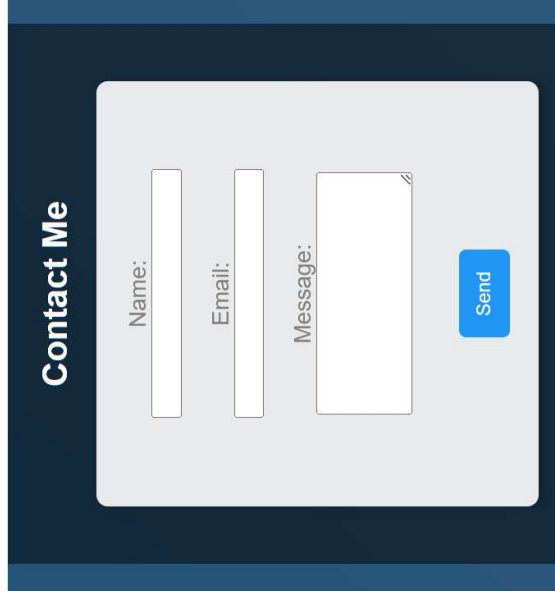
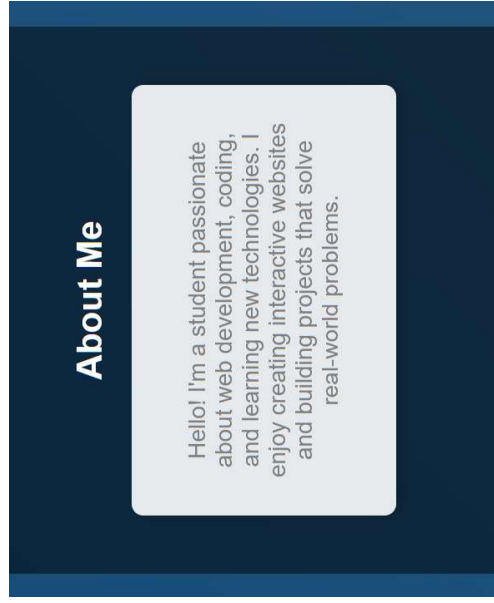
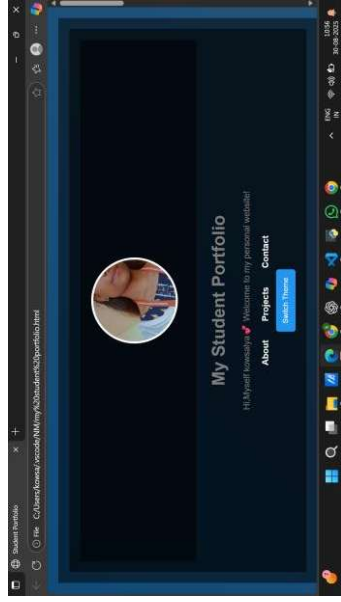
PORTFOLIO DESIGN AND LAYOUT:

- **Layout** → Each section (About, Projects, Contact)
- **Navigation Bar** → title, intro, and links
- **Design** → (About, Projects, Contact)
- **Responsive Layout** → theme (dark and white)

FEATURES AND FUNCTIONALITY:

- **Navigation** → About, Projects, and Contact sections.
- **Project Showcase** → projects with buttons to view.
- **Contact Form** → Allows users to send name, email, and message.
- **Interactive Alerts** → Alerts for project buttons and form submission feedback

RESULTS AND SCREENSHOTS:



CONCLUSION:

The Student Portfolio Website is a project demonstrating the use of HTML, CSS, and JavaScript for creating a personal portfolio. It includes **profile, about, projects, and contact sections** to showcase skills and achievements.

Overall, it serves as a digital portfolio that reflects creativity, technical skills, and personality.