



LINKED UNIT PLANS


LINKED UNIT DRAWINGS




LINKED UNIT DRAWINGS



LINKED UNIT DRAWINGS





LINKED UNIT DRAWINGS



LINKED UNIT DRAWINGS


Central model: Unit RVT link workset.




LINKING UNIT PLANS

01


Unit floor plan




Interior elevations



ANSI floor plan






DD Unit floor plan





LINKING UNIT PLANS

02



LINKING UNIT PLANS

03





LINKING UNIT PLANS

04



LINKING UNIT PLANS

05



LINKED UNIT DRAWINGS

Revit link: Unit worksets.



Unit Outline



Unit Interior Walls



Unit Interior



Unit Guide Lines



Furniture



Unit Clear Floor Spaces