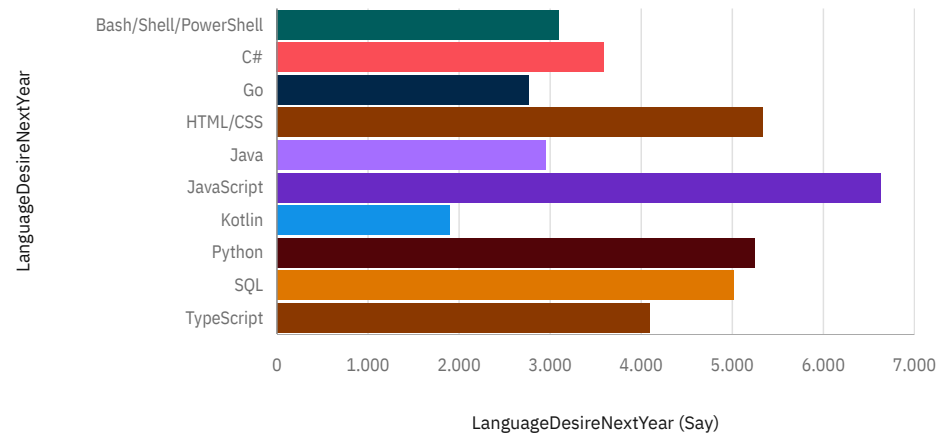
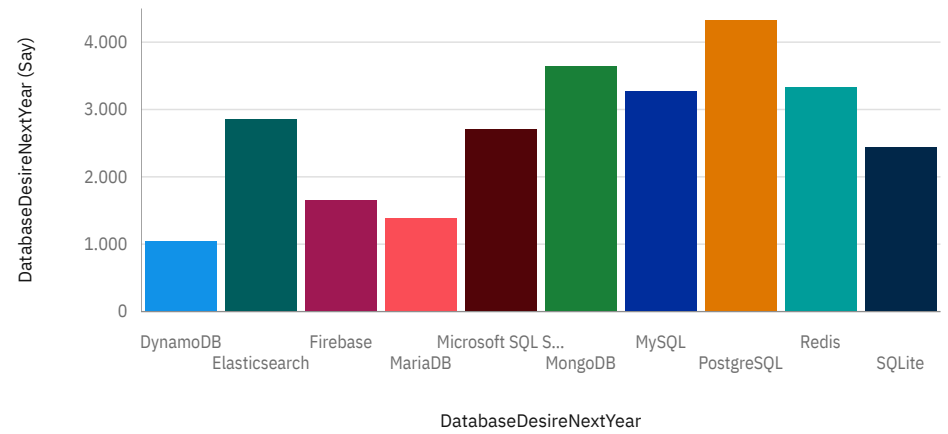


Future Technology Trend

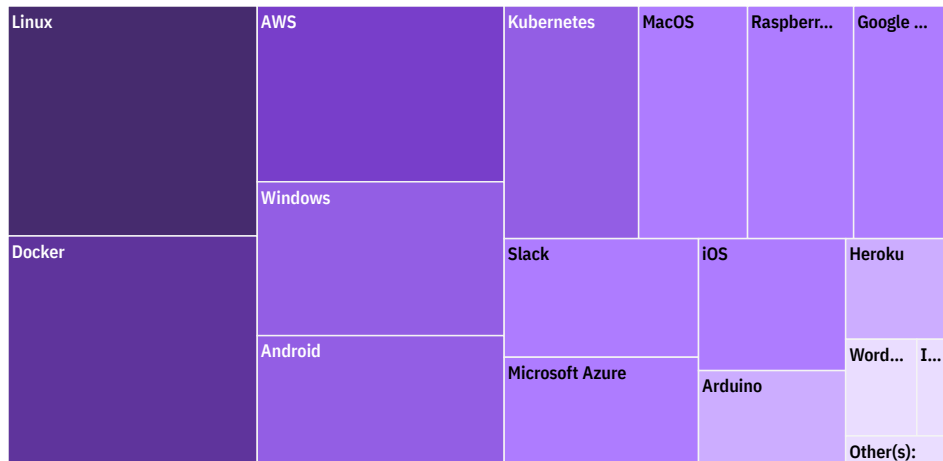
Top 10 Language Desire Next Year



Top 10 Database Desire Next Year



Tree Map of Platform Desire Next Year



Top 10 Web Frame Desire Next Year

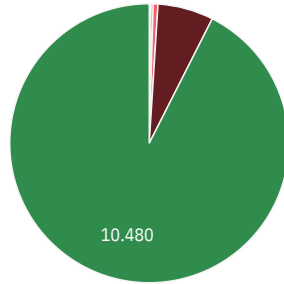


Demographics

Pie Chart Respondent / Gender

Gender

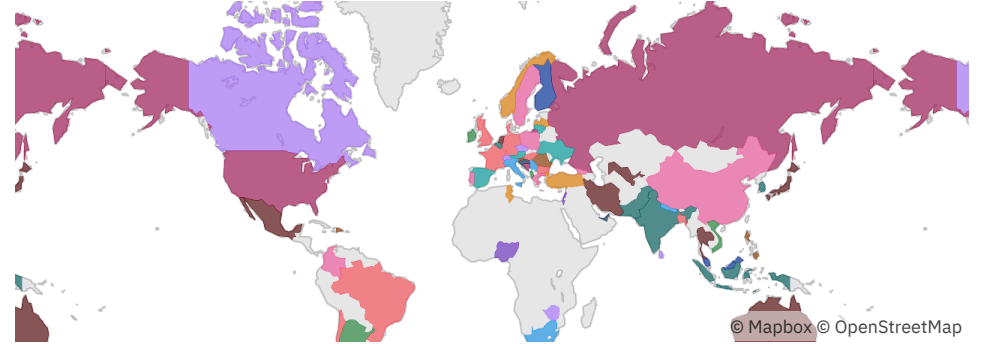
- Woman;Man;Non-binary, genderq...
- Woman;Man
- Woman;Non-binary, genderqueer,...
- Man;Non-binary, genderqueer, or ...
- Non-binary, genderqueer, or gend...
- Woman
- Man



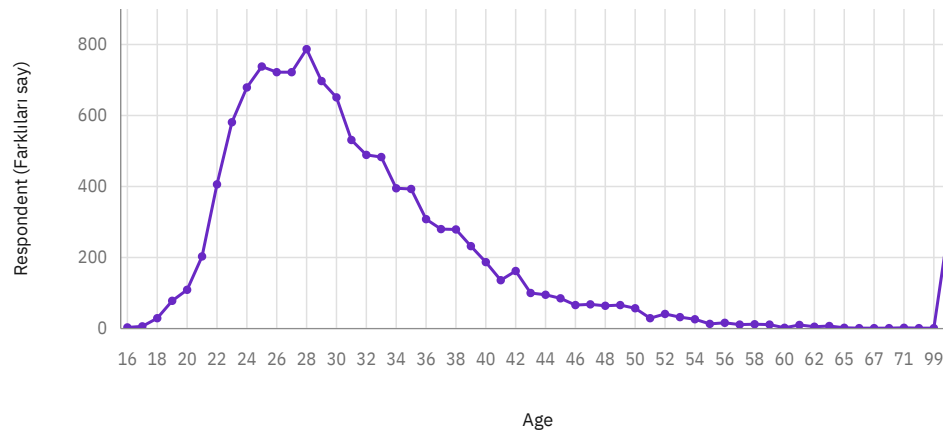
Respondent / Country

Respondent

16 17 19 24 49 50 53 57 62 67 68 86 87
 92 109 111 114 117 118 119 140 144 163 174 176 188
 201 211 213 217 219 224 241 246 254 259 268 279 304
 305 310 326 330 332 351 373 374 383 388 400 401 402



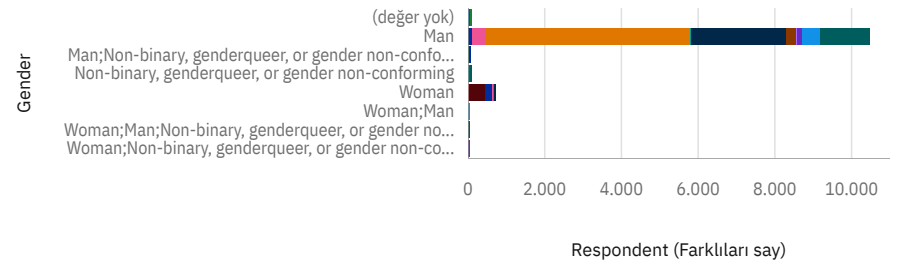
Respondent / Age



Respondent / Gender

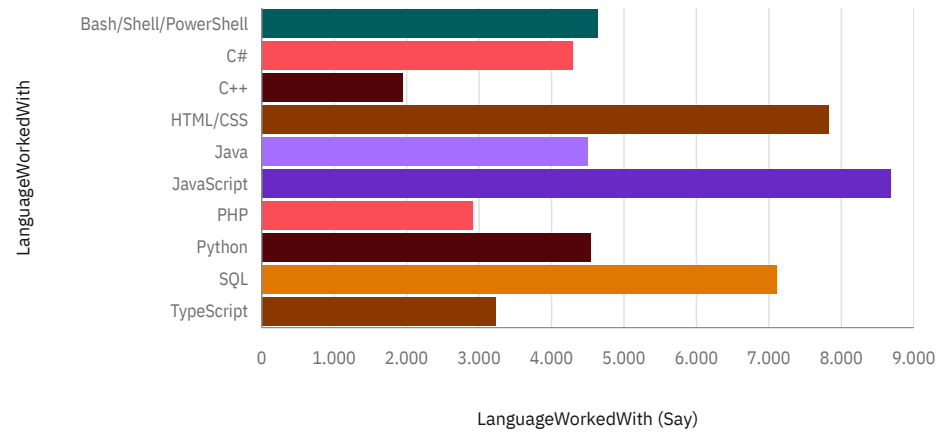
Gender - EdLevel

(değer yok) | (değer yok) (değer yok) | Associate degree (değer yok) | Bachelor's degree (B...
 (değer yok) | Master's degree (MA... (değer yok) | Other doctoral degree... (değer yok) | Primary/elementary ...
 (değer yok) | Secondary school (e... (değer yok) | Some college/univer... Man | (değer yok)
 Man | Associate degree Man | Bachelor's degree (BA, BS, ... Man | I never completed any form...
 Man | Master's degree (MA, MS, M... Man | Other doctoral degree (Ph... Man | Primary/elementary school
 Man | Professional degree (Ph.D.) Man | Graduate school (e.g. App... Man | Some college/university...

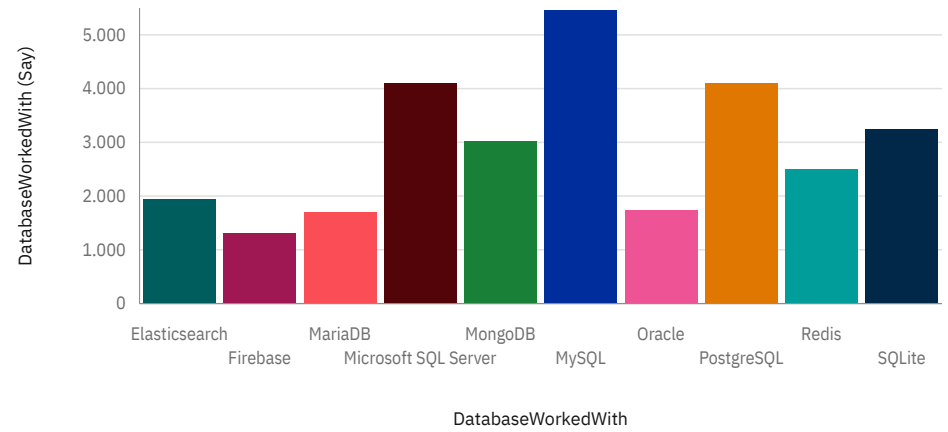


Current Technology Usage

Top 10 Languages Worked With



Top 10 Databases Worked With



Word Cloud Chart



Top 10 Web Frame Worked With

