



Formação de Analista de Power BI


desafio de Projeto da DIO

Relatório de Vendas

Selecione a data:

01/09/2013

01/12/2014



118,73 Mi

Total de vendas

1,13 Mi

Unidades Vendidas

9,21 Mi

Total de descontos

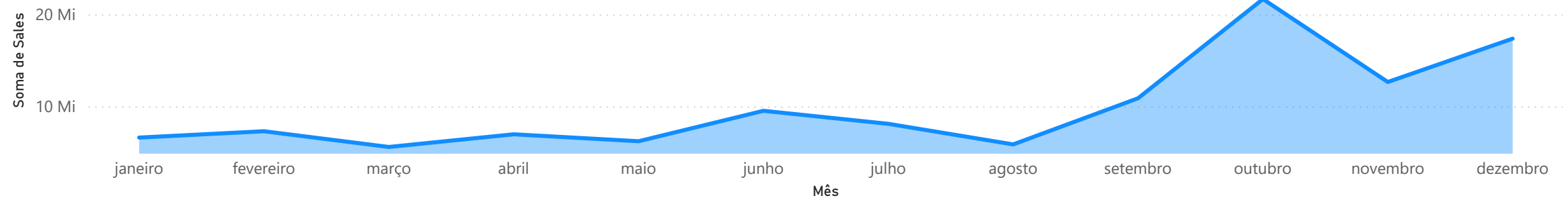
127,93 Mi

Total de vendas brutas

101,83 Mi

Soma de COGS

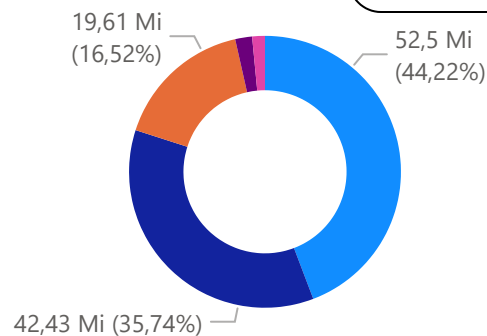
Soma de Sales por Mês



Vendas por segmento

Bar

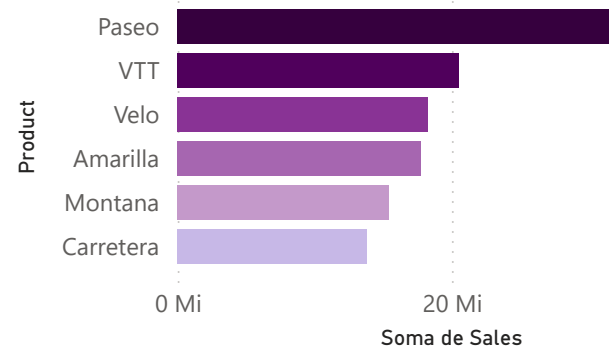
Donut



Segment

- Government
- Small Business
- Enterprise
- Midmarket
- Channel Part...

Soma de Sales por Product



Vendas por país

Man

Treeman





Formação de Analista de Power BI

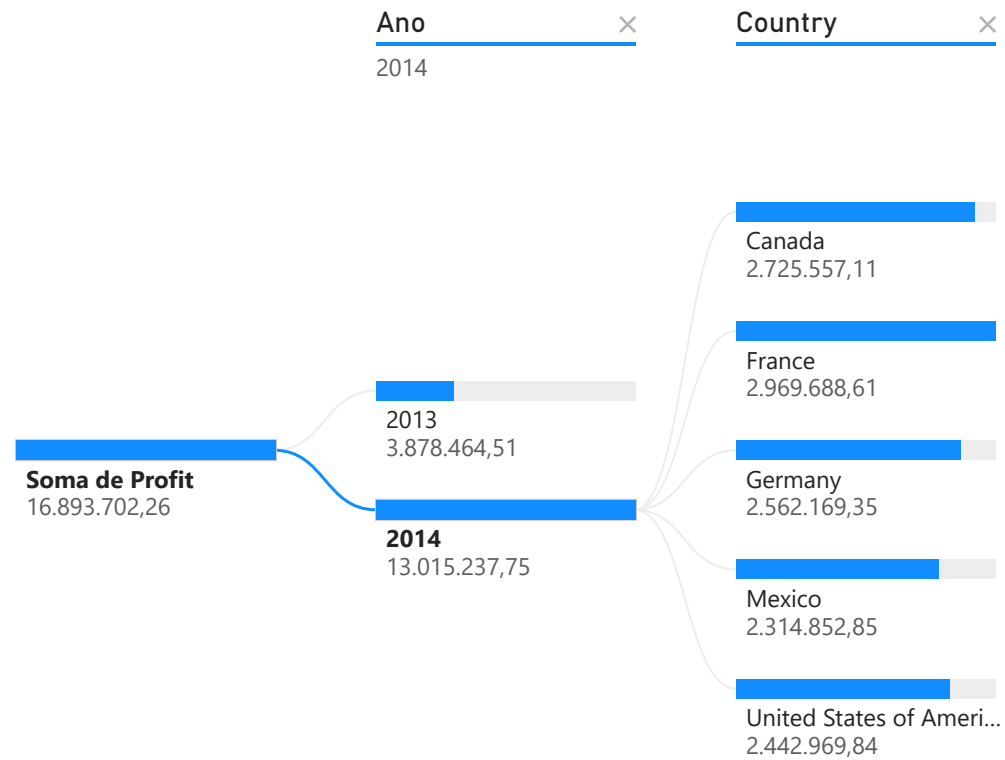
desafio de Projeto da DIO

Relatório do lucro detalhado

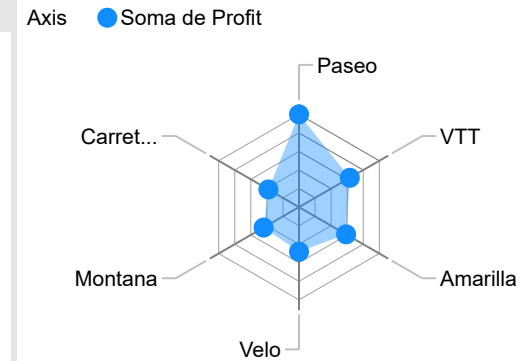
Ano

2013


2014



Soma de Profit por Product



Soma de Profit por Segment



Soma de Profit por Trimestre

