



Sales Report



118,73 Mi

Total de Vendas

1,13 Mi

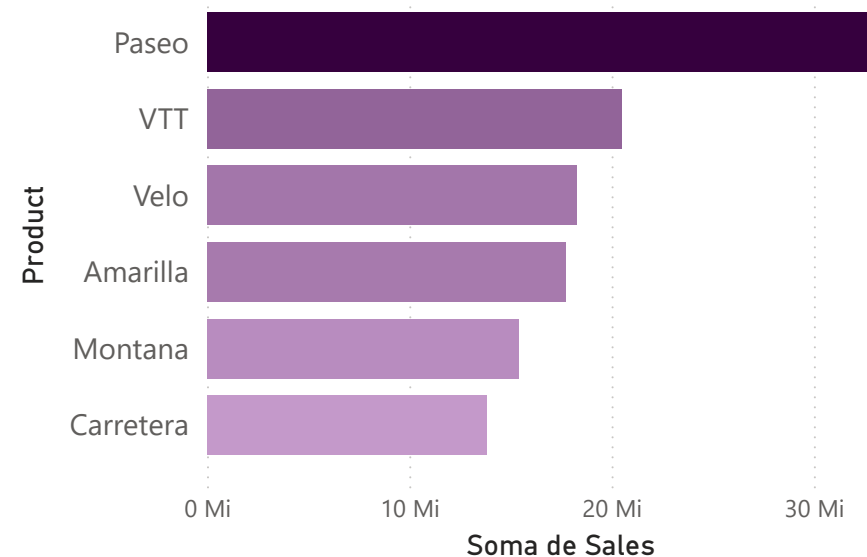
Unidades Vendidas

Visão Segmento

Visão Produto

Sales x Produto

Soma de Sales 13,82 Mi 33,01 Mi



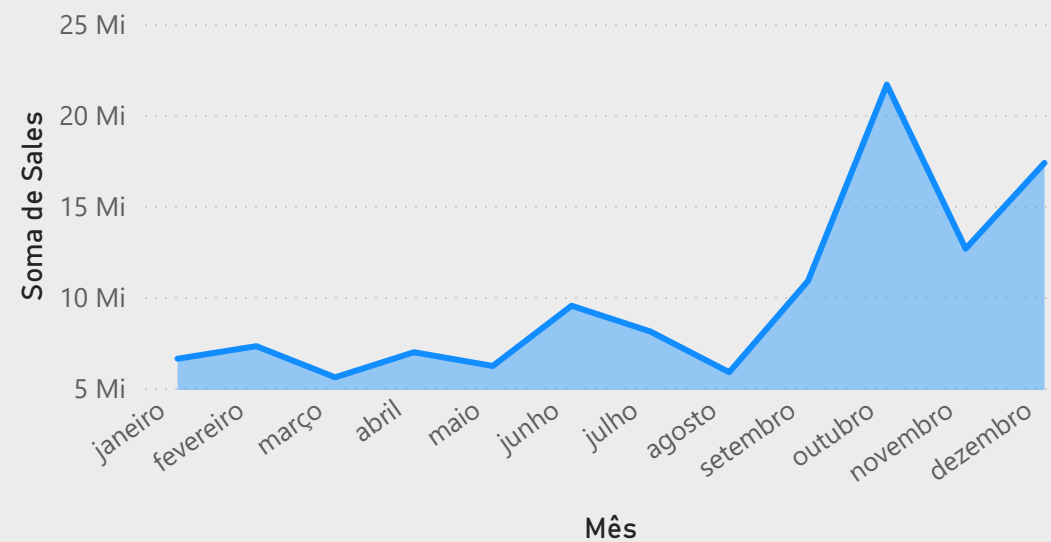
Selecione a data

01/09/2013

01/12/2014



Vendas por Período



Trimestre	2013	2014	Total
+ Trim 1		19.492.152,94	19.492.152,94
+ Trim 2		22.693.879,95	22.693.879,95
+ Trim 3	4.484.000,03	20.366.239,84	24.850.239,87
+ Trim 4	21.931.255,48	29.758.822,02	51.690.077,50
Total	26.415.255,51	92.311.094,75	118.726.350,26



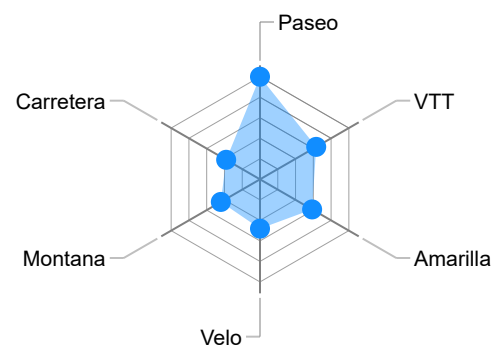
Report de Lucro Detalhado

2013

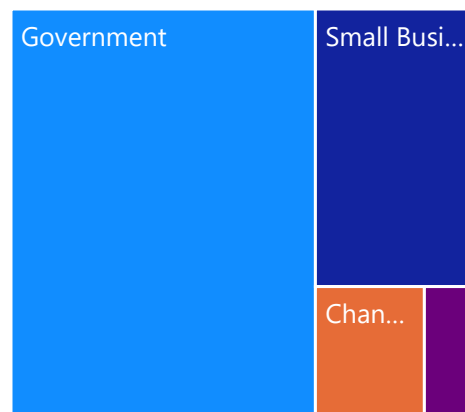
2014

Profit x Produto

Axis ● Soma de Profit

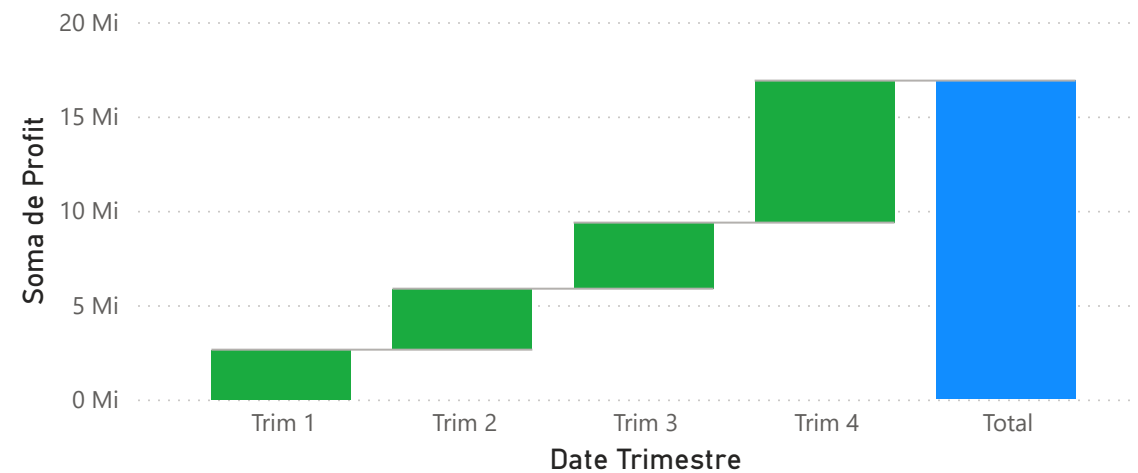


Profit x Segmento



Profit x Segmento

● Aumentar ● Diminuir ● Total



Ano

Country

2014

Soma de Profit
16.893.702,26

2013
3.878.464,51

2014
13.015.237,75

Canada
2.725.557,11

France
2.969.688,61

Germany
2.562.169,35

Mexico
2.314.852,85

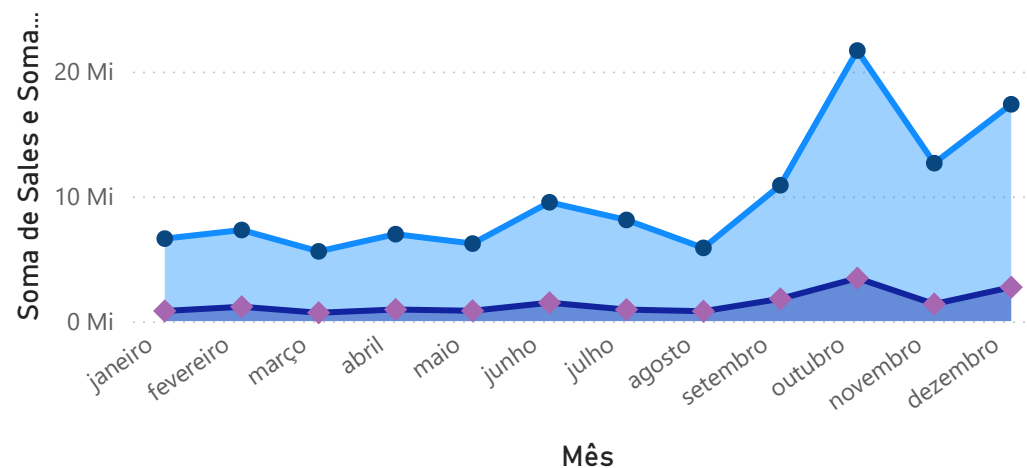
United States of Am
2.442.969,84



Report de Vendas Detalhado

Vendas por Período

● Soma de Sales ◆ Soma de Profit



Trimestre	2013	2014	Total
Trim 4	3.114.861,48	4.412.352,02	7.527.213,50
Trim 3	763.603,03	2.738.064,34	3.501.667,37
Trim 2		3.232.378,45	3.232.378,45
Trim 1		2.632.442,94	2.632.442,94
Total	3.878.464,51	13.015.237,75	16.893.702,26

Sales e Gross x Período

● Soma de Sales ● Soma de Gross Sales

