












STUDENT ATTENDANCE REPORT







ATTENDANCE SUMMARY

Metric	Value	Notes
 Lessons Scheduled	18	
 Lessons Attended	13	
 Lessons Absent	5	
 Lessons Disrupted (Arrived Late)	5	
 Lessons Disrupted (Left Early)	0	
 Safeguarding Concerns Raised	0	
 Total Lesson Hours	27.0 hours	
 Total Lesson Hours Attended	26.5 hours	
 Total Lesson Hours Absent or Disrupted	0.5 hours	









This report only includes the lessons for which attendance was recorded (18). In total, there were 199 scheduled lessons during the selected time period.



ATTENDANCE METRICS

Metric	Value	Notes
 Attendance Rate	72%	
 Disruption Rate (for Attended Lessons)	38%	
 % of Total Lesson Hours Attended	98%	
 Avg. Disruption (for Disrupted Lessons)	1 mins	
 Avg. Scheduled Lesson Length	90 mins	
 Avg. Attended Lesson Length	88 mins	

ABSENCE AND DISRUPTION BREAKDOWN

Absence/Disruption type	Total	Notes
 Arrived Late	1	
 Left Early	2	
 Illness	4	
 Medical Appointment	3	
 Unauthorised Absence	2	
 Authorised Absence	2	
 No Known Reason	2	
 Not On Timetable	2	