

Contents

Kits Distributed by Program for 2020	1
Citizens Trained by Program - 2020	3
Overdose Reversals by Program - 2020	5
Summary of Kits Distributed, Persons Trained and Recoveries - 2020	7
Community settings where Naloxone was Distributed - 2020	10
Disposition of Naloxone by Community Settings - 2020	11

List of Tables

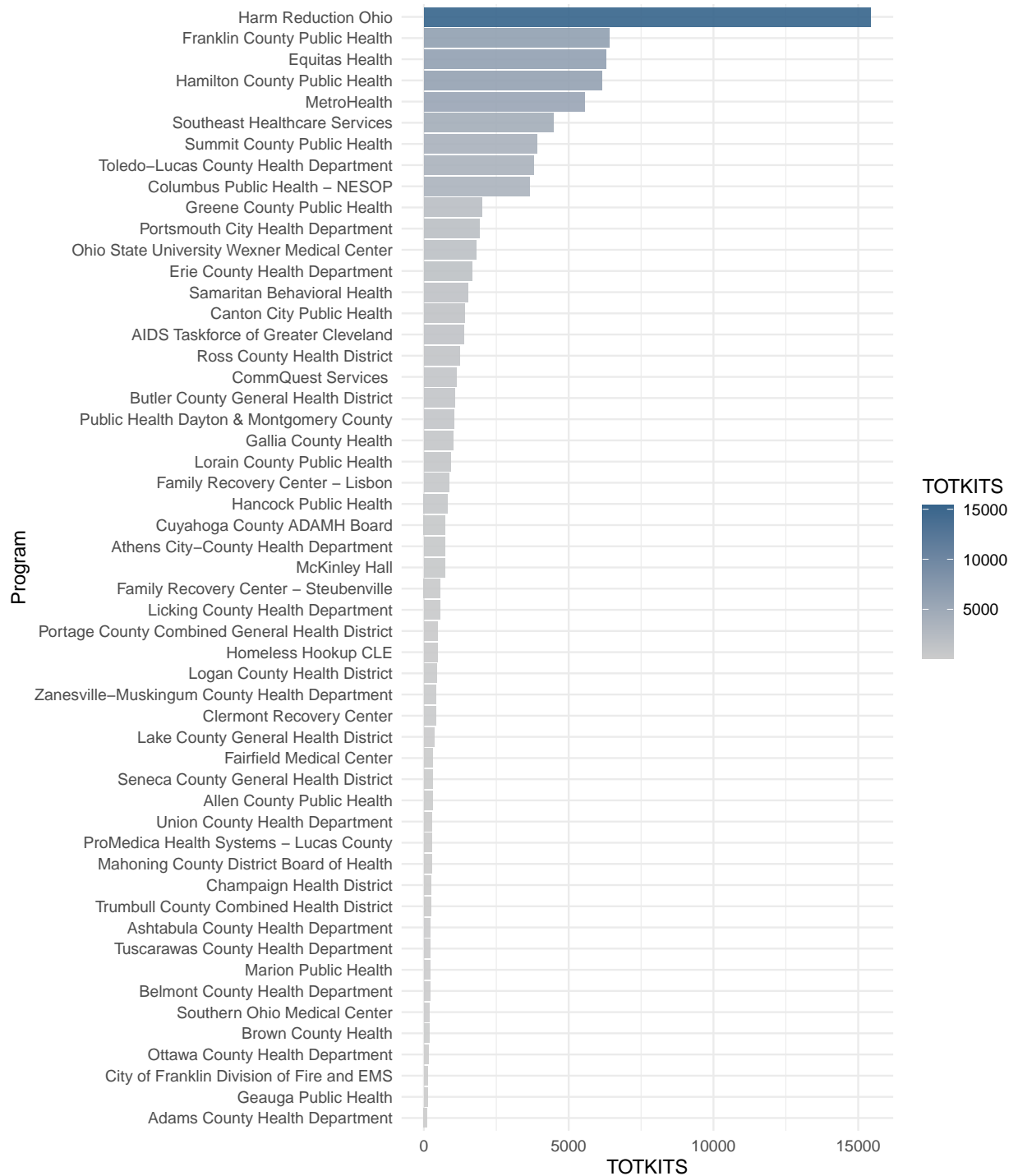
1	Summary of Naloxone Kits Distributed, Persons Trained and Naloxone Recoveries by Program	7
2	Settings Where Naloxone Kits are Distributed	10
3	Disposition of Kits by Setting	11

List of Figures

1	Total Kits Distributed by Program, 2020	2
2	Total Persons Trained by Program, 2020	4
3	Overdose Reversals by Program, 2020	6

Kits Distributed by Program for 2020

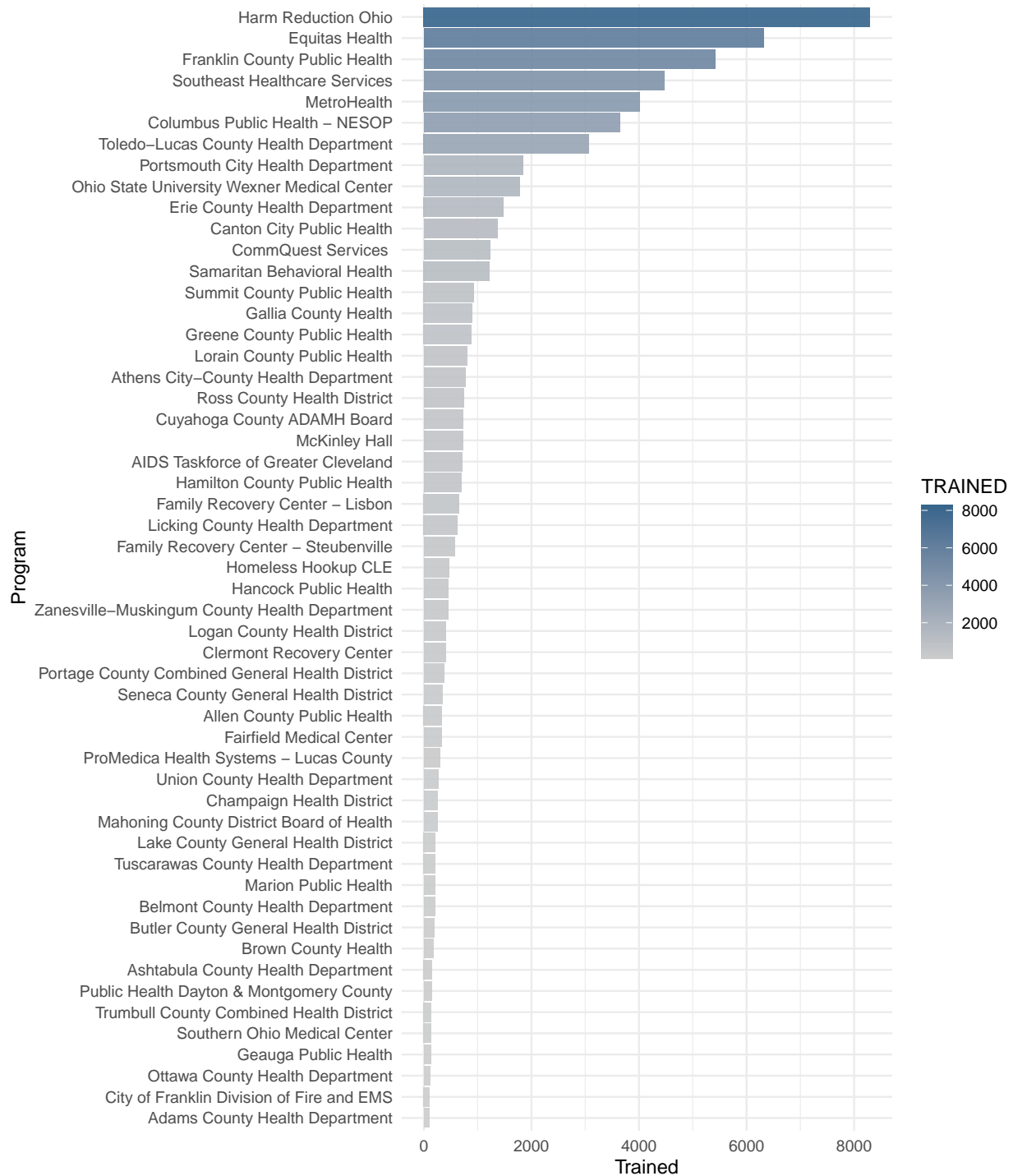
Figure 1
Total Kits Distributed by Program, 2020



Source: Ohio Department of Health

Citizens Trained by Program - 2020

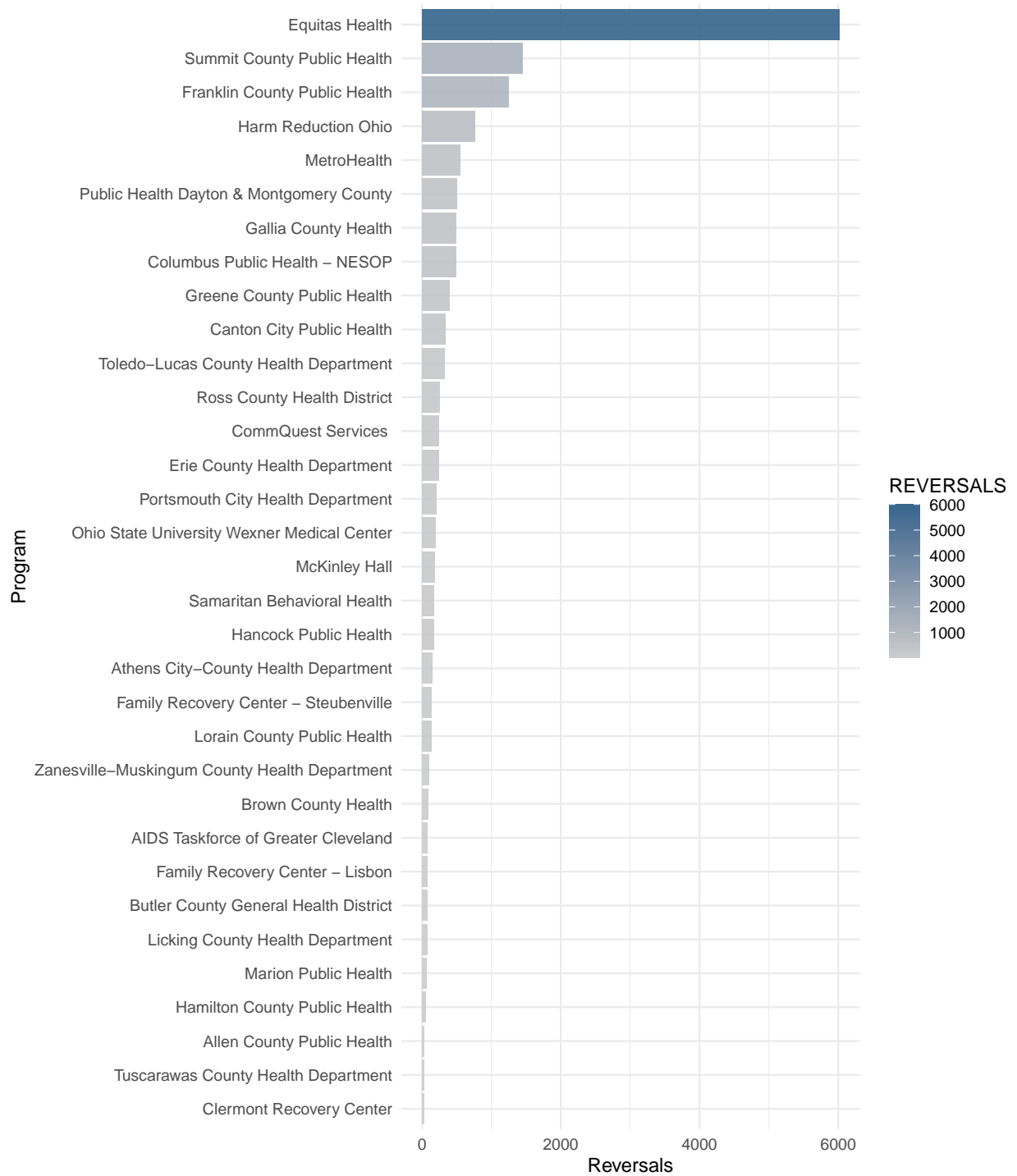
Figure 2
Total Persons Trained by Program, 2020



Source: Ohio Department of Health

Overdose Reversals by Program - 2020

Figure 3
Overdose Reversals by Program, 2020



Source: Ohio Department of Health

Summary of Kits Distributed, Persons Trained and Recoveries - 2020

Table 1

Summary of Naloxone Kits Distributed, Persons Trained and Naloxone Recoveries by Program

Program	Events by Program		
	TOTKITS	TRAINED	REVERSALS
Adams County Health Department	117	107	19
AIDS Taskforce of Greater Cleveland	1 375	710	82
Allen County Public Health	288	339	31
Alliance City Health Department	8	0	0
Ashtabula County Health Department	224	154	0
Athens City-County Health Department	733	771	143
Belmont County Health Department	202	202	3
Brown County Health	180	180	94
Butler County General Health District	1 058	188	74
Cambridge-Guernsey County Health Department	20	4	0
Canton City Public Health	1 398	1 372	334
Champaign Health District	252	252	2
City of Franklin Division of Fire and EMS	129	108	6
Clermont Recovery Center	407	407	30
Clinton County Health District	0	0	0
Coleman Crisis Services	77	74	0
Columbus Kappa Foundation	23	16	2
Columbus Public Health - NESOP	3 647	3 647	492
CommQuest Services	1 115	1 234	244
Community Action Pathways to Recovery	0	0	0
Coshocton City Health Department	8	5	2
Cuyahoga County ADAMH Board	740	732	7
Delaware General Health District	22	17	0
Equitas Health	6 293	6 320	6 012
Erie County Health Department	1 671	1 483	240
Fairfield Medical Center	311	332	6
Family Health Services of Darke County	64	53	6
Family Recovery Center - Lisbon	858	660	75
Family Recovery Center - Steubenville	569	569	141
Franklin County Public Health	6 410	5 420	1 246
Gallia County Health	1 010	902	497
Geauga Public Health	127	127	0
Greene County Public Health	2 004	887	392
Hamilton County Public Health	6 144	692	58
Hancock Public Health	824	454	174
Harm Reduction Ohio	15 436	8 294	767
Highland County Health Department	0	0	0
Highland County QRT	71	33	1
Hocking County Health Department	114	63	8

Table 1

Summary of Naloxone Kits Distributed, Persons Trained and Naloxone Recoveries by Program *(continued)*

Program	Events by Program		
	TOTKITS	TRAINED	REVERSALS
Homeless Hookup CLE	467	467	2
Jackson County Health Department	213	95	10
Jefferson County Health Department/Prevention and Recovery	102	10	1
Kenton-Hardin Health Department	7	1	1
Knox County Health Department	2	2	0
Lake County General Health District	347	216	12
Lawrence County Health Department	0	0	0
Let's Get Real, Inc.	0	0	0
Licking County Health Department	544	628	71
Logan County Health District	438	410	18
Lorain County Public Health	932	808	140
Lower Lights Christian Health Center Pharmacy	3	1	0
Madison County Public Health	135	53	0
Mahoning County District Board of Health	260	250	8
Marion Public Health	215	208	65
McKinley Hall	732	732	182
Medina County Health Department	60	92	3
Meigs County Health Department	13	6	0
MetroHealth	5 554	4 020	554
Miami County Public Health	152	96	13
Morgan County Health Department	0	0	0
Mount Carmel	72	72	0
Ohio Department of Health	0	0	0
Ohio State University Wexner Medical Center	1 796	1 787	194
Ottawa County Health Department	162	118	3
Perry County Health Department	2	2	0
Portage County Combined General Health District	467	377	3
Portsmouth City Health Department	1 915	1 845	203
ProMedica Health Systems - Allen County	0	0	0
ProMedica Health Systems - Defiance County	4	4	0
ProMedica Health Systems - Lucas County	271	303	6
ProMedica Health Systems - Sandusky County	20	27	0
ProMedica Health Systems - Seneca County	61	70	3
ProMedica Health Systems - Wood County	2	2	0
Public Health Dayton & Montgomery County	1 041	150	505
Richland Public Health	17	15	1
Ross County Health District	1 231	741	259
Samaritan Behavioral Health	1 525	1 225	174
Seneca County General Health District	307	350	13
Southeast Healthcare Services	4 465	4 466	0
Southern Ohio Medical Center	189	138	0
Stark County Health Department	64	39	0

Table 1

Summary of Naloxone Kits Distributed, Persons Trained and Naloxone Recoveries by Program (*continued*)

Program	Events by Program		
	TOTKITS	TRAINED	REVERSALS
Summit County Public Health	3 905	933	1 450
Toledo-Lucas County Health Department	3 790	3 072	326
Trumbull County Combined Health District	245	139	13
Tuscarawas County Health Department	215	214	31
Union County Health Department	275	268	12
University Hospitals Cleveland Medical Center	35	0	0
University of Cincinnati Medical Center - UC Health	0	0	0
University of Toledo Medical Center	2	2	0
Vinton County Health Department	72	52	8
Washington County Health Department	32	32	13
Wayne County Health Department	13	4	3
Zanesville-Muskingum County Health Department	423	450	99

Community settings where Naloxone was Distributed - 2020

Table 2
Settings Where Naloxone Kits are Distributed

SETTING	CNT
Syringe Access Program	26.2%
Community Event	21.3%
Online/Mail Order	15.8%
Other	12.1%
Treatment/Recovery	10.4%
Quick Response Team	4.4%
Health Department	4.3%
Hospital/Emergency Department	2.5%
Jail/Prison	2.4%
Mobile Unit	0.6%
Total	100.0%

Disposition of Naloxone by Community Settings - 2020

Table 3

Disposition of Kits by Setting

SETTING	Disposition			
	My kit was used on another person who was overdosing	My kit was used on me	Other	The medication in my kit expired
Community Event	69.5%	5.2%	15.2%	10.2%
Health Department	45.8%	2.7%	18.5%	33.0%
Hospital/Emergency Department	42.1%	18.2%	23.3%	16.4%
Jail/Prison	52.6%	7.0%	29.2%	11.2%
Mobile Unit	59.8%	2.6%	31.6%	6.0%
Online/Mail Order	43.9%	3.7%	10.5%	41.9%
Other	64.8%	6.3%	20.3%	8.5%
Quick Response Team	60.8%	8.2%	23.4%	7.5%
Syringe Access Program	65.8%	4.1%	28.7%	1.4%
Treatment/Recovery	43.2%	8.5%	35.2%	13.1%
Total	60.5%	5.4%	24.1%	10.1%