

2022 - Workforce Analysis

Powered by:
People Analytics

Analyst: Erick Ortega Fonseca

Data Dictionary

Employee Headcount

Active Full Time: An employee with full time schedule who is on the active payroll of the Company and has not experienced a voluntary or involuntary termination of employment with the Company at the time of reporting.

Active Part Time: An employee with part time schedule who is on the active payroll of the Company and has not experienced a voluntary or involuntary termination of employment with the Company at the time of reporting.

Diverse/Non Diverse Definition:

Non Diverse: An employee with "White" ethnicity.

Diverse: An employee with any of the following ethnicities ["American Indian/Alaska Native", "Asian", "Black or African American", "Hispanic or Latino", "Nat Hawaiian/Oth Pac Islander" or "Two or more races"]

Not Specified: An employee with "Not Specified" ethnicity.

Compa-Ratio Calculation:

A compa-ratio of 100 means that the employee is paid at the exact midpoint of the range, a compa-ratio of less than 100 is considered below midpoint range and a compa-ratio of more than 100 is considered above midpoint range.

Employee Net Gain/Loss

Net Gain/Loss: The calculation of this metric is the difference between total hires and total terminations.

Employee Attrition

Attrition Rate: The employee Attrition rate is calculated by dividing the number of employees who left the company by the average number of employees in a certain period in time.

Early Termination/Normal Termination Definition: An employee that left the company before 365 days (1 year) is considered an early termination per this analysis, an employee that left the company 365 days or after is considered a regular termination.

Business Questions

Employee Headcount

- How did our workforce population look like for 2022?
- Did we pay our employees fairly in 2022?
- Has our workforce increased or decreased during the last 4 years? How will it look like for 2023?
- What does seniority look like company wide?

Employee Net Gain/Loss

- What departments had a lower net gain/loss?
- How many employees did we hire in 2022?
- How many employees were terminated in 2022?
- What was the percentage of new positions hired?
- What was our monthly total hires/terms for the year?

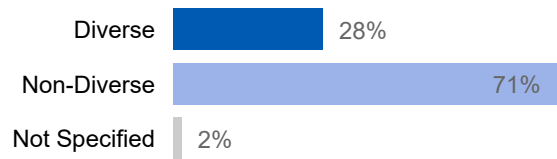
Employee Terminations/Attrition

- What was our overall attrition rate?
- What was the attrition rate by department?
- What were the top termination reasons?
- What was the percentage of early terminations by department?

Employee Headcount - 2022

Department	Active FT	Active PT	Total Active Employees
Finance	13		13
General Management	4		4
HR	9		9
IT	43		43
Legal	2		2
Marketing	6		6
Operations	182	5	187
Sales	47		47
Total	306	5	311

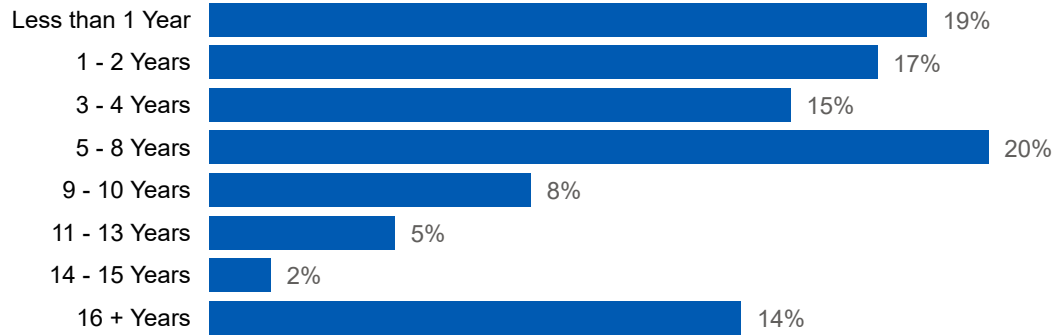
Headcount by Racially/Ethnically Diversity



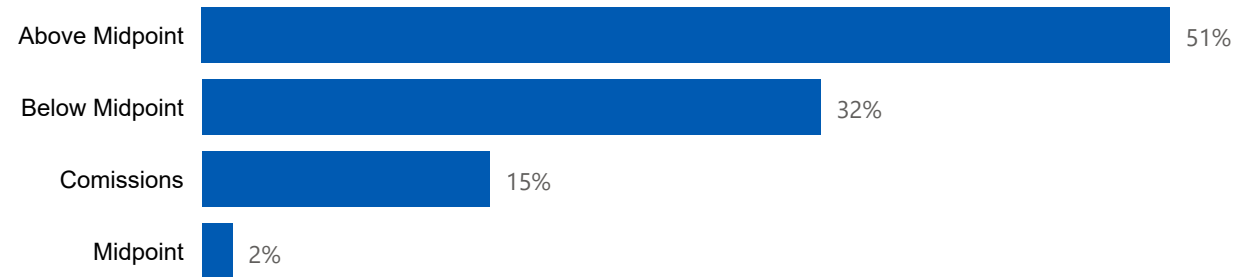
Headcount by Gender



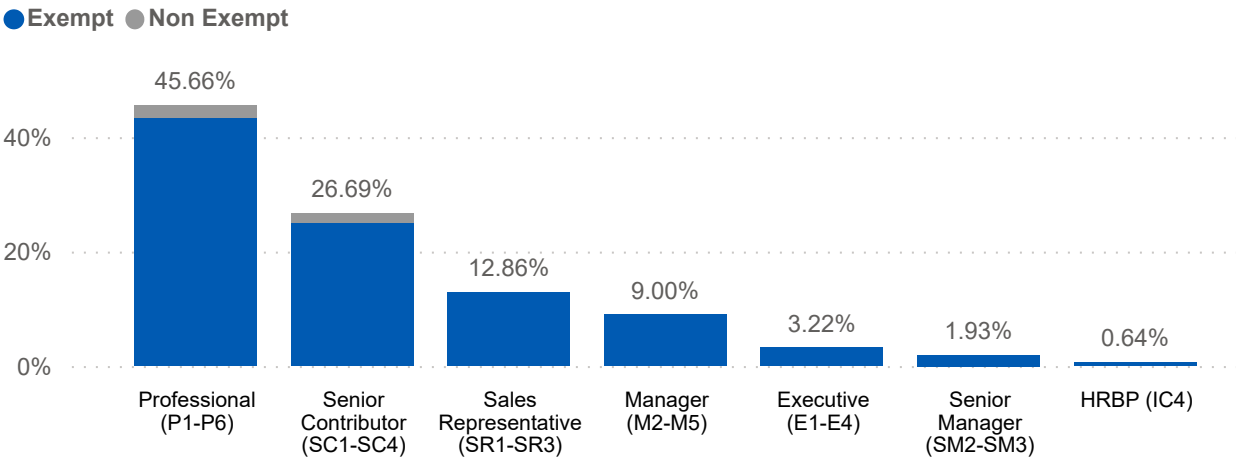
Headcount by Tenure Group



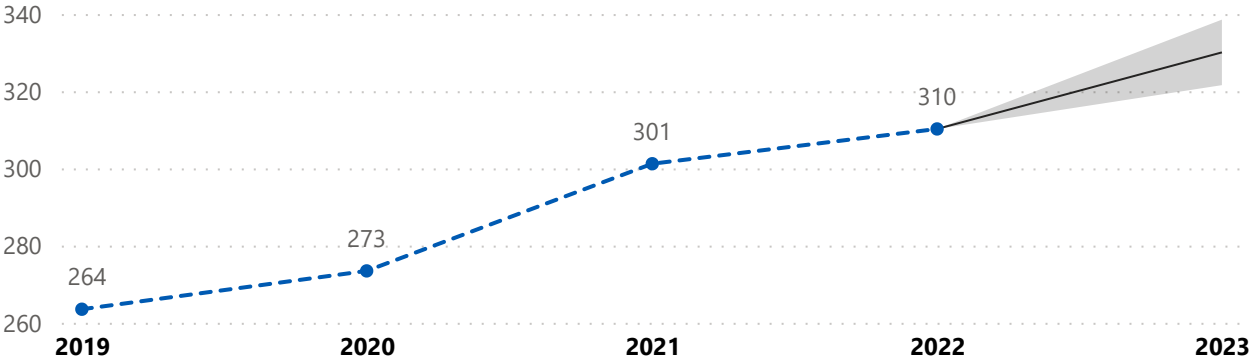
Headcount by Compa-ratio



Headcount by Career Level



Average Headcount by Year



Employee Net Gain/Loss - 2022

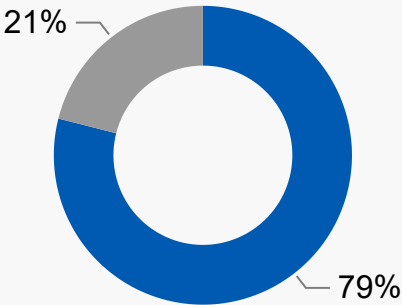
Department	Hires	Terminations	Net Gain/Loss
Finance	2	1	↑
HR	2	1	↑
IT	11	11	→
Operations	31	22	↑
Sales	11	10	↑



Net Gain/Loss

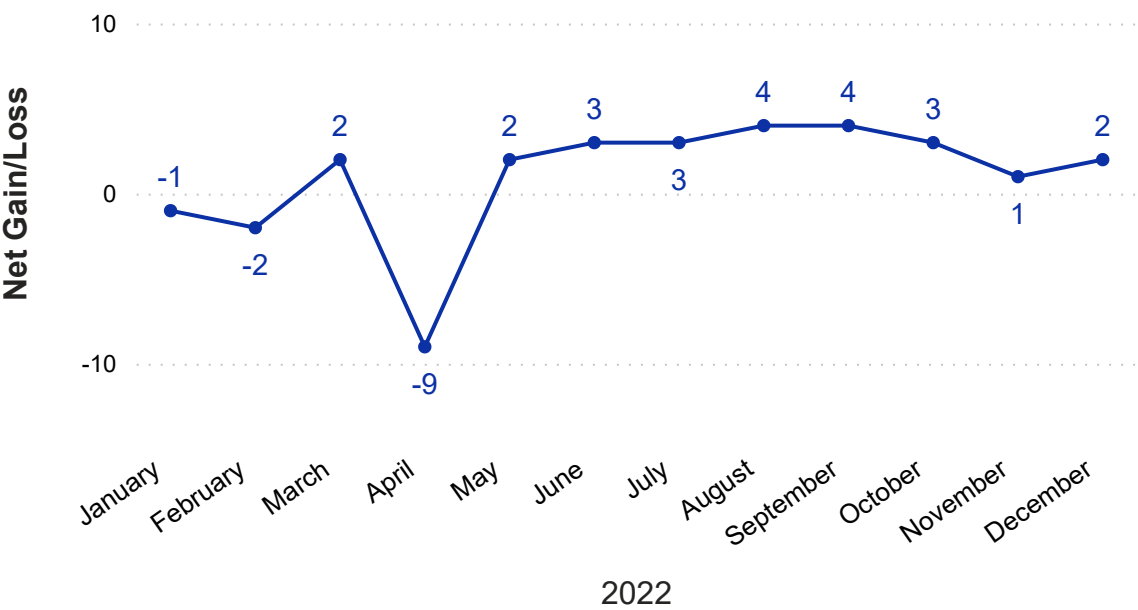
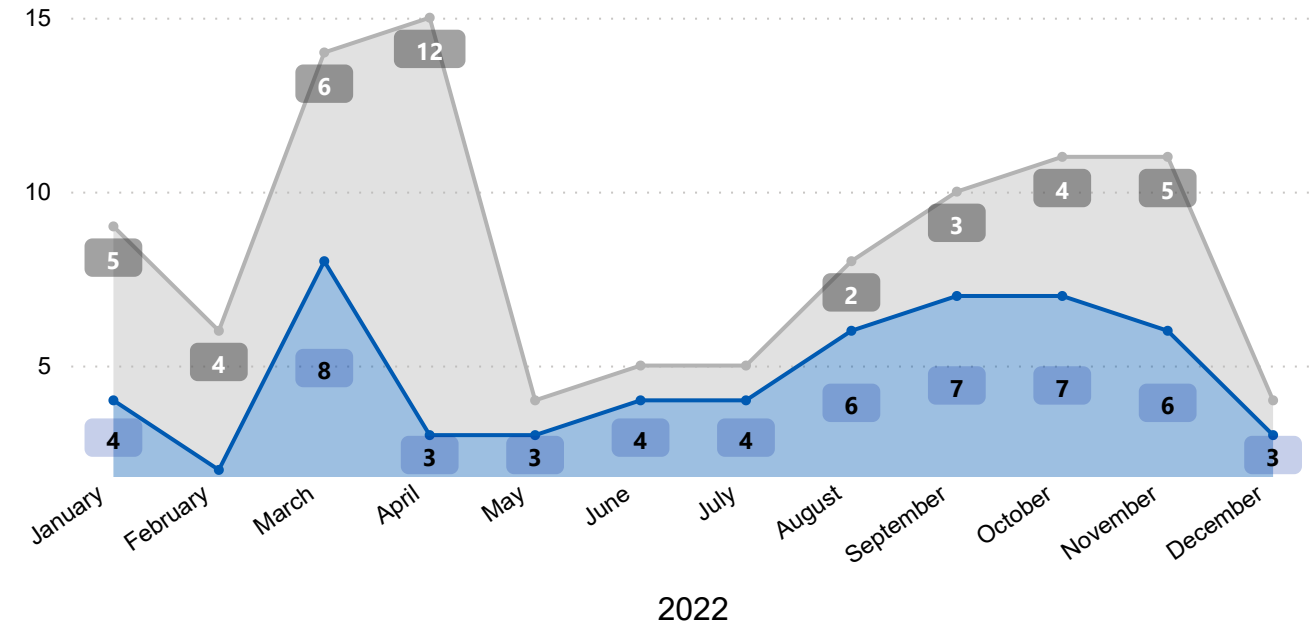
New Hires - Reason for Hire

Hire Reason ● Replacement ● New Position



Hires and Terminations

● Hires ● Terms

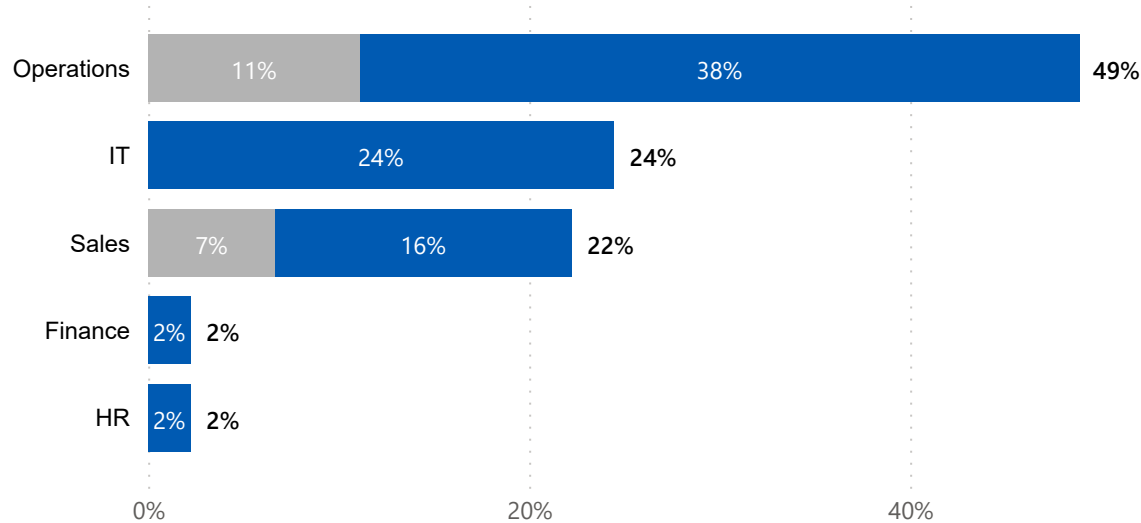


Employee Attrition - 2022

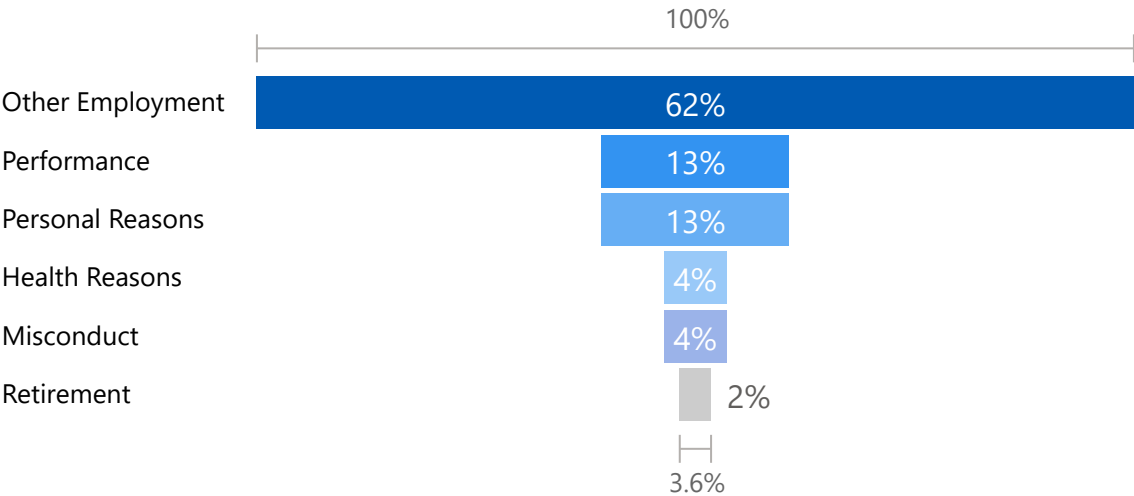
Department	Terminations	Avg. Headcount	Attrition Rate
Finance	1	12	8%
General Management	0	4	0%
Human Resources	1	9	11%
IT	11	44	25%
Legal	0	2	0%
Marketing	0	6	0%
Operations	22	187	12%
Sales	10	47	21%

Terminations by Department

● Involuntary ● Voluntary



Termination Reasons



Early Terminations by Department

● Early Termination ● Regular Termination

