





Ranked List Tables should not be buried in the .pdf reports

- I like the current Infogram dashboards on the site, e.g.:
 - clean, sleek looks
 - fascinating scatterplot between p.f.* & e.f. → the relationship & outliers
 - likewise, relationships between h.f. and democracy, or regions
- I still think the **main table from the report** is the most interesting part of the study and could be simplified and included in the main page in the form of a dashboard
 - Could be used for data selection →

THE HUMAN FREEDOM INDEX						
Rank	Freedom Rank Change (2016–17)	Country	Personal Freedom	Economic Freedom	Human Freedom	Freedom Score Change (2016–17)
1	0	New Zealand	9.27	8.50	8.88	▼ 0.02
2	0	Switzerland	9.24	8.40	8.82	▲ 0.03
3	0	Hong Kong	8.70	8.91	8.81	▲ 0.06
4	▲ 1	Canada	9.22	8.08	8.65	▲ 0.05
5	▼ 1	Australia	9.16	8.07	8.62	0.00
6	▲ 3	Denmark	9.24	7.89	8.56	▲ 0.04
6	▲ 3	Luxembourg	9.26	7.86	8.56	▲ 0.04
8	▲ 4	Finland	9.27	7.80	8.53	▲ 0.02
8	▼ 1	Germany	9.25	7.82	8.53	▼ 0.02
10	▼ 2	Ireland	8.90	8.13	8.52	▼ 0.02
11	▲ 3	Sweden	9.45	7.56	8.50	0.00

*p.f./e.f./h.f. : personal/economic/human freedom

THE HUMAN FREEDOM INDEX

Rank	Freedom Rank Change (2016–17)	Country	Personal Freedom 	Economic Freedom 	Human Freedom 	Freedom Score Change (2016–17) 
1	0	New Zealand	9.27	8.50	8.88	▼ 0.02
2	0	Switzerland	9.24	8.40	8.82	▲ 0.03
3	0	Hong Kong	8.70	8.91	8.81	▲ 0.06
4	▲ 1	Canada	9.22	8.08	8.65	▲ 0.05
5	▼ 1	Australia	9.16	8.07	8.62	0.00
6	▲ 3	Denmark	9.24	7.89	8.56	▲ 0.04
6	▲ 3	Luxembourg	9.26	7.86	8.56	▲ 0.04
8	▲ 4	Finland	9.27	7.80	8.53	▲ 0.02
8	▼ 1	Germany	9.25	7.82	8.53	▼ 0.02
10	▼ 2	Ireland	8.90	8.13	8.52	▼ 0.02
11	▲ 3	Sweden	9.45	7.56	8.50	0.00

- Countries are ranked by combined index ($h.f. = (p.f. + e.f.)/2$)
- However, the ability to **rank by any one of the columns** would be useful & show p.f. & e.f. rank separately also