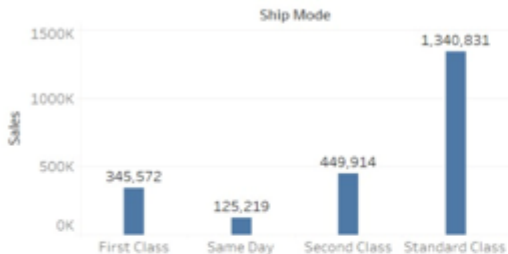


Shipping Performance Dashboard

Ship Mode / Sales



Total Order / Ship Mode / Avr Day



Ship Mode

(Multiple values)

Segment / Year

Ship Mo..	Segment	Year of Order Date			
		2015	2016	2017	2018
First Class	Consumer	140	135	212	268
	Corporate	99	94	101	174
	Home Office	43	43	68	124
Standard Class	Consumer	633	689	769	940
	Corporate	364	384	477	557
	Home Office	210	196	271	369

Total Order

9,800

Avr Per / Day

4

Total Sales

2,261,537

Ship Mode / Region

City	Ship Mode / Segment						City	F	Consumer	Segment	
	First Class			Standard Class						Corporate	Home Office
City	Corporate	Home Of..	Consumer	Home Of..	Corporate	Consumer	Jefferson City				
							Holyoke				1
4	New York City	27	42	72	68	164	304	Goldsboro		1	
								East Orange	1		
	Los Angeles	35	20	56	68	132	238	Deer Park			1
3	Philadelphia	22	13	59	69	113	157	Davis	1		
								Danbury			1
	San Francisco	32	20	39	44	86	149	Conway	1		
2								Conroe			1
	Seattle	17	15	28	52	79	117	Commerce City	1		
								Citrus Heights	1		
1	Houston	15	14	22	29	55	135	Cheyenne			1
								Chapel Hill			1
	Chicago	9	7	19	24	52	112	Champaign	1		
0								Cedar Rapids	1		
	San Diego	10	6	9	14	32	70	Baytown			1
								Bartlett	1		
	Springfield	16	3	4	22	38	36	Arlington Heights	1		
								Antioch			1
								Abilene	1		

Ship Mode / Region



Customer Report

Segment

(All)

Region

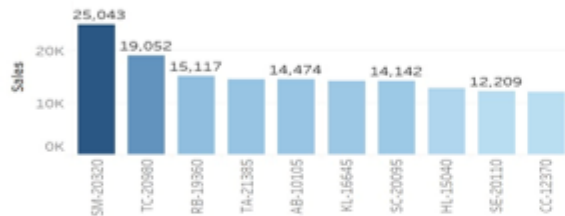
(All)

Sales

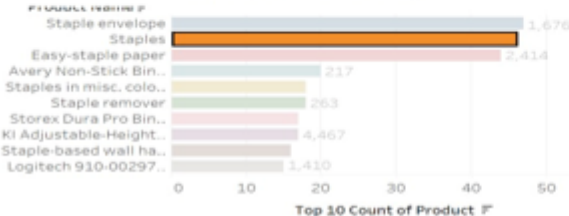
12,129

25,043

Top 10 Clients



Top 10 Order count



Total sales of Region



Total sales

2,261,537

Total No. of Customer

793

Total No. of product

1,861

Total sales of City



Product category & regions

Category	(All)	▼
Years	(All)	▼
Region	(All)	▼

Sales	2,261,537
Order numbers	9,800

Category	
Furniture	380
Office Supplies	1,057
Technology	412
Grand Total	1,849

Furniture	Office Supplies	Technology
728,659	705,422	827,456
2,078	5,909	1,813

Highest ordered category

Product category orders by region

Sales vs order numbers

	Furniture				Office Supplies				Technology				Gr...	Category		2015				2016				2017				2018				Categ...	Sub-C...																																																																																																																																																																																																																																																																																																																																																																																																																																																																																																																																																																																																																																																																																																																																																																																																																																																																																																																																																																																																																																																																																																																																																													
Total number of orders	15K													9,800	Furniture	order	0.5K	144	115	91	64	125	143	101	71	177	154	132	84	227	197	146	107	Technology	Phones	876	327,782																																																																																																																																																																																																																																																																																																																																																																																																																																																																																																																																																																																																																																																																																																																																																																																																																																																																																																																																																																																																																																																																																																																																																									
	10K														Office Supplies	order	0.5K	378	307	294	213	369	366	270	205	474	464	346	253	642	527	489	312		756	164,187																																																																																																																																																																																																																																																																																																																																																																																																																																																																																																																																																																																																																																																																																																																																																																																																																																																																																																																																																																																																																																																																																																																																																										
	5K														Technology	order	0.5K	126	84	70	67	132	116	103	54	136	127	113	74	211	184	122	94		Binders	1,492	200,029																																																																																																																																																																																																																																																																																																																																																																																																																																																																																																																																																																																																																																																																																																																																																																																																																																																																																																																																																																																																																																																																																																																																																									
	0K																																					Accessories	115	66	146,248																																																																																																																																																																																																																																																																																																																																																																																																																																																																																																																																																																																																																																																																																																																																																																																																																																																																																																																																																																																																																																																																																																																																																					
		2015	2016	2017	2018	2015	2016	2017	2018	2015	2016	2017	2018		Total																																																																																																																																																																																																																																																																																																																																																																																																																																																																																																																																																																																																																																																																																																																																																																																																																																																																																																																																																																																																																																																																																																																																																																															



sales over years report

Year of Ord.. (All)

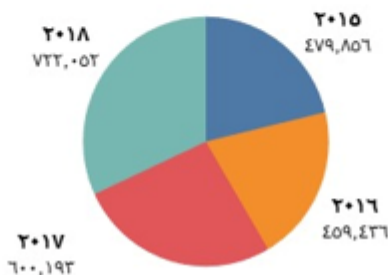
sales over years



count sales over years



sales of years



Average time between order and shipment

