

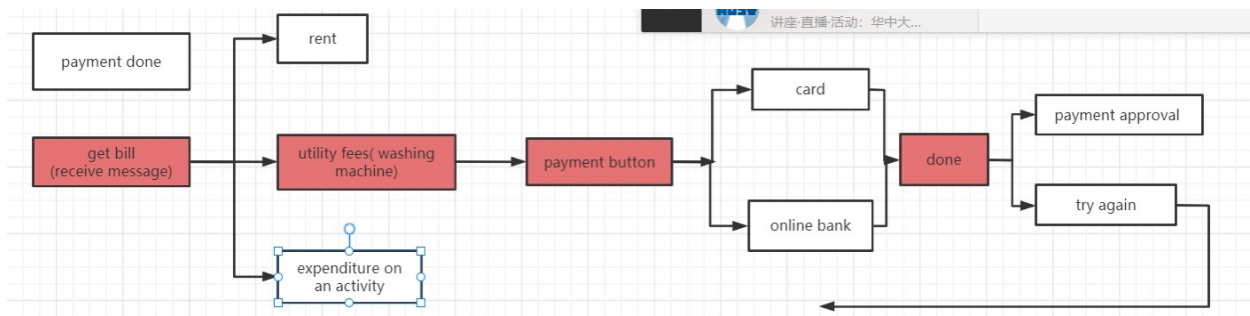
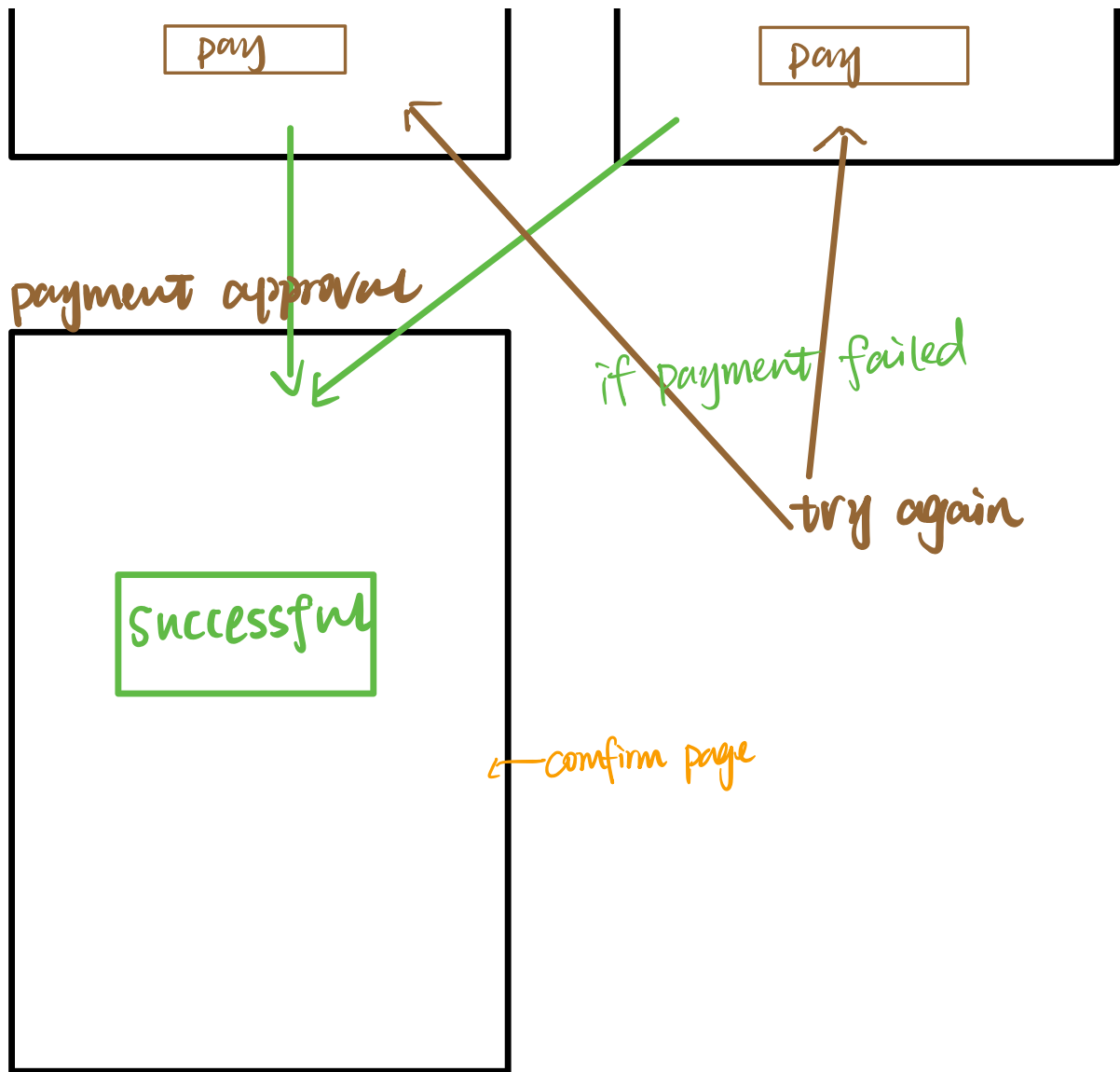
payment due	payment done
<div> <div> <div></div> <div>Rent \$300</div> <div>September Rent for room41</div> </div> <div> <div>pay</div> </div> </div>	
<div> <div></div> <div></div> </div>	
<div> <div></div> <div></div> <div></div> <div></div> </div>	


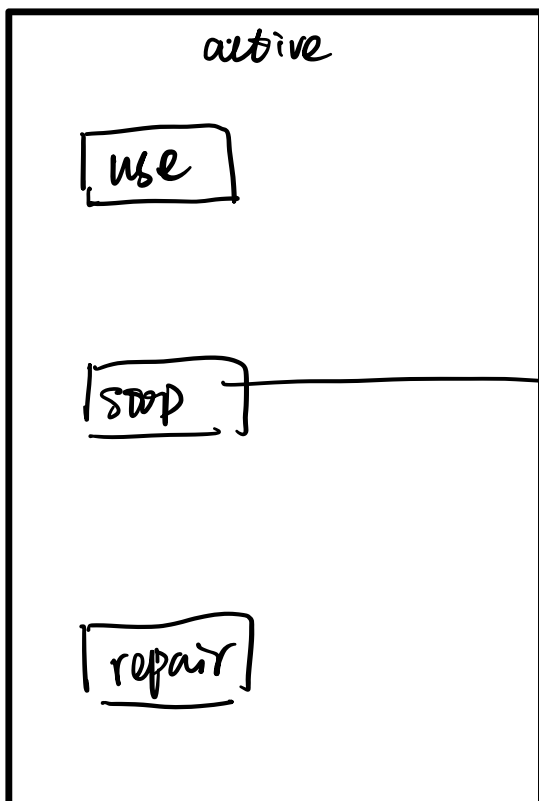
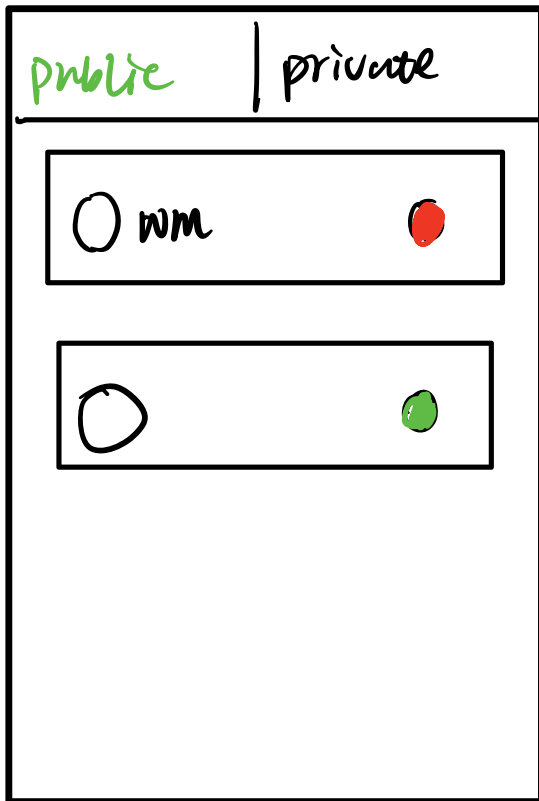
payment due	payment done
	<div>last 30 days</div> <div>Rent : \$300</div>


choose payment method

card	online banking
<div>amount \$100</div> <div>name</div> <div></div> <div>card number</div> <div></div> <div>security number</div> <div></div>	

card	online banking
<div>Amount : \$100</div> <div>Select Bank</div> <div>ANZ</div> <div>Customer number</div> <div></div> <div>password</div> <div></div>	







1. explain the flatId

1. land page

2. primary first { function
rough
3

explain in simple language the
different/improvement between designs

3. primary second { Comment (arrow)
function
number figure

multi-step to avoid common error (e.g: delete chat/contact)

4. task identify { Priority

需求分析

{ 用户
场景
需求

需求 → 基本需求 → 期望 → 兴奋型需求

优先级 / 产品价值

- ① { 业务价值 / 商业价值.
用户价值 / 对于使用者而言: 减少步骤.

② 需求频次

功能调研.

产品方案:

{ 功能流程图

{ 产品原型图

{ 产品需求文档