

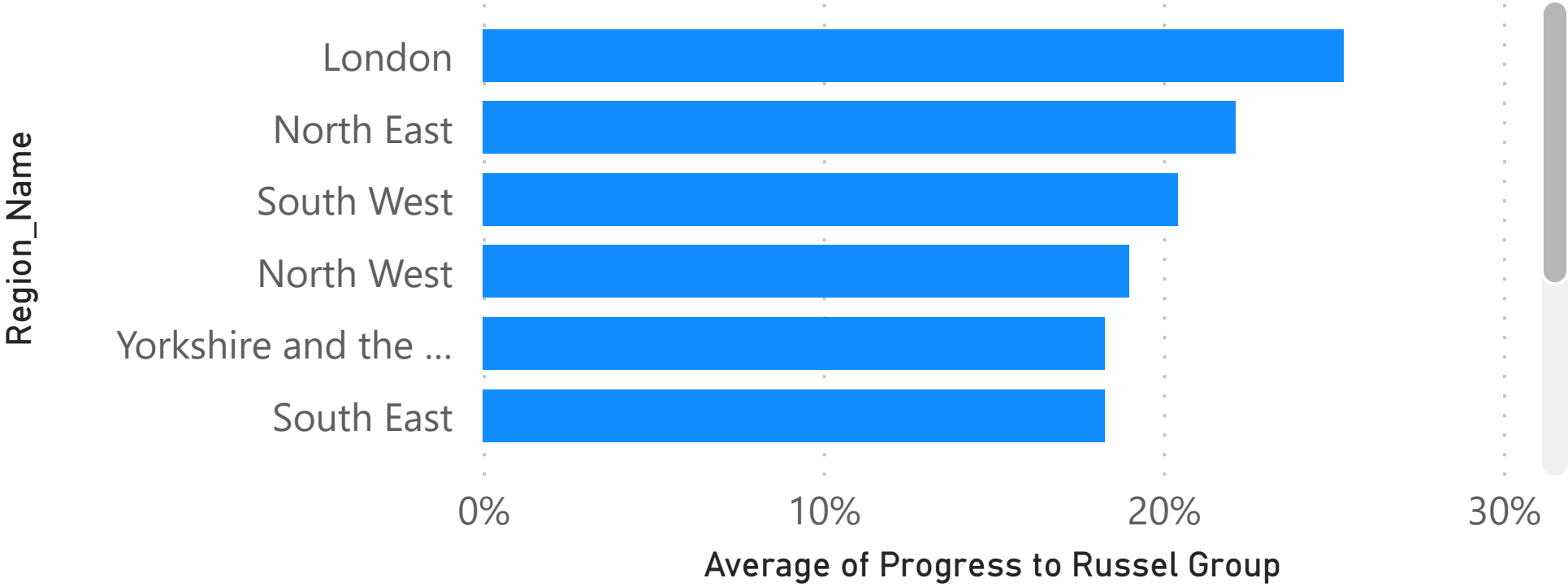
A-Level Schools in the UK 2023

- Date includes:
- Summary per Region
 - Progressions to Russel Group and OxBridge (Oxford & Cambridge)
 - Individual Performances per Science Subject

School

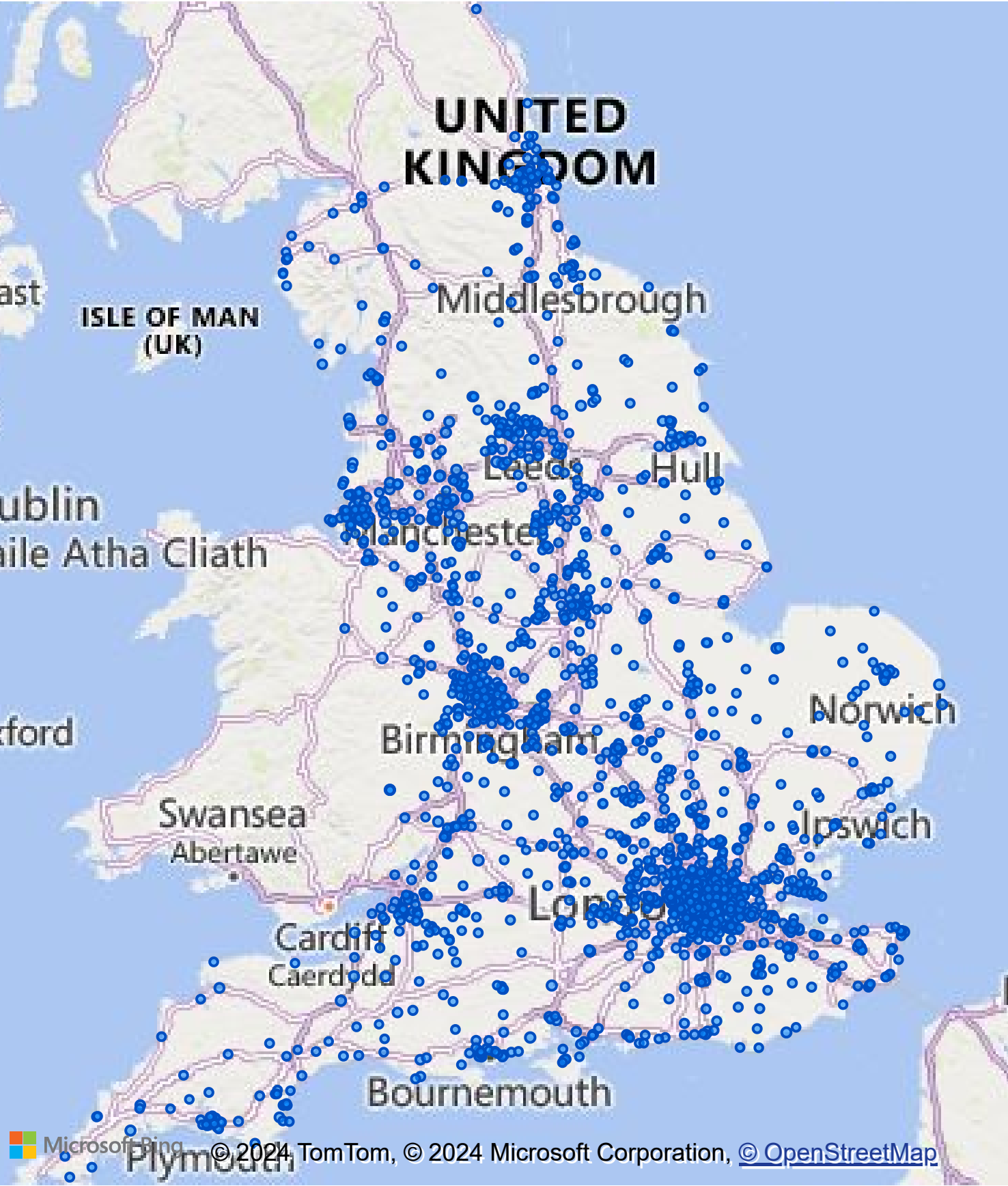
Search

Average of Progress to Russel Group by Region_Name



| Region_Name | Schools | Students |
|---------------------------------------|---------|----------|
| <div>+ East Midlands</div> | 411 | 28214 |
| <div>+ East of England</div> | 367 | 33614 |
| <div>+ London</div> | 764 | 58751 |
| <div>+ North East</div> | 164 | 16506 |
| <div>+ North West</div> | 469 | 47034 |
| <div>+ South East</div> | 759 | 57939 |
| <div>+ South West</div> | 424 | 33630 |
| <div>+ West Midlands</div> | 506 | 38602 |
| <div>+ Yorkshire and the Humber</div> | 387 | 37591 |

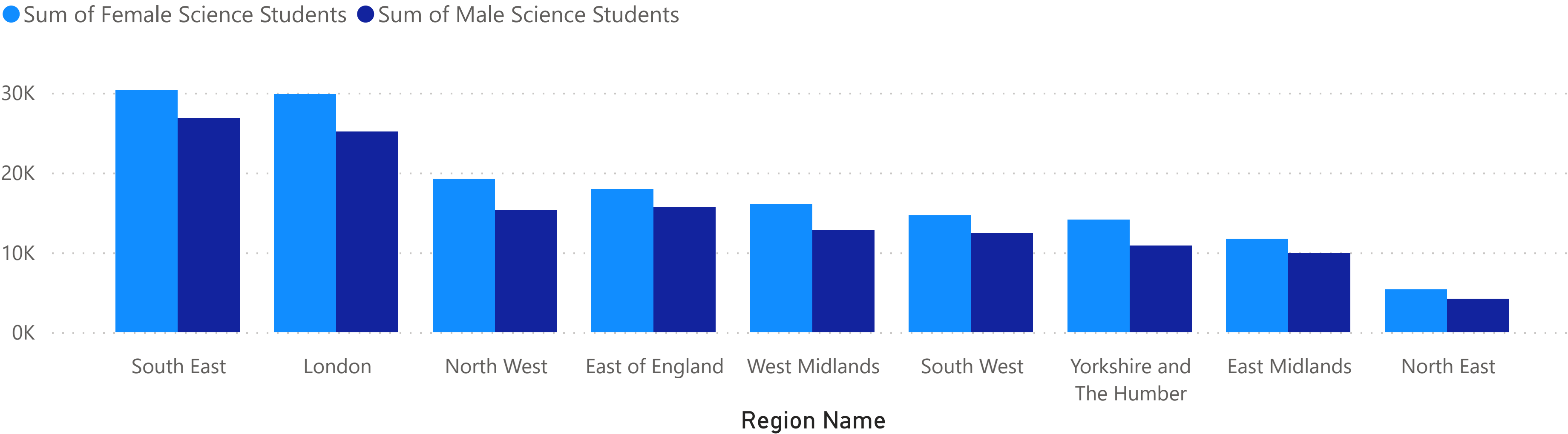
Sum of All Students by Postcode



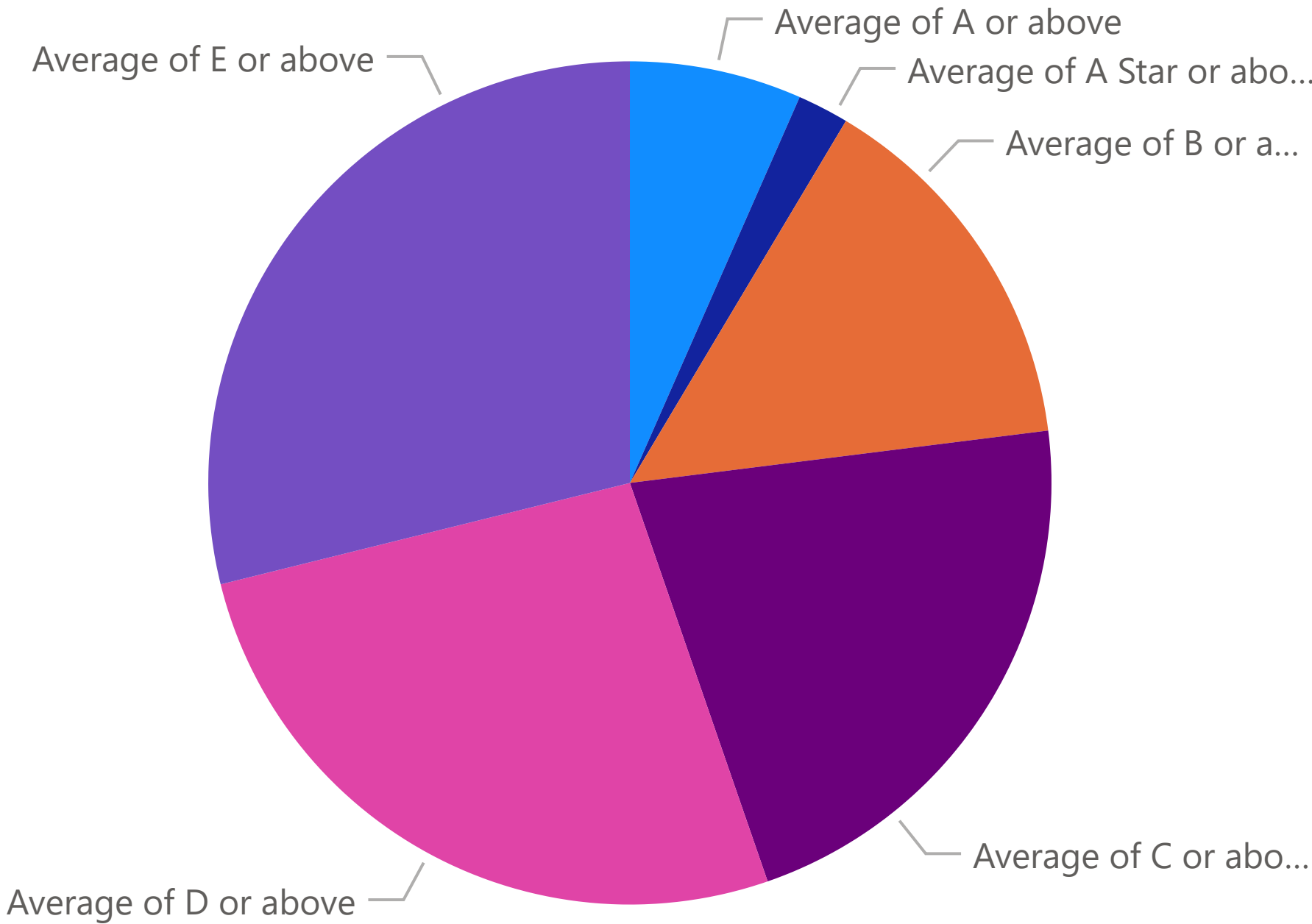
| School | All Students | Progressing to OXBRIDGE | Progressing to Russel Group | Sum of Female Science Students | Sum of Male Science Students | Average of A-Level Maths | Average of A-Level Physics | Average of A Level Chemistry | Average of A-Level Biology | Average of A-Level Further Maths |
|--------------------------------------|--------------|-------------------------|-----------------------------|--------------------------------|------------------------------|--------------------------|----------------------------|------------------------------|----------------------------|----------------------------------|
| The Henrietta Barnett School | 124 | 28% | 93% | 142 | 0 | 73.20% | 16.20% | 48.60% | 0.38% | 23.20% |
| King's College London Maths School | 68 | 25% | 91% | 24 | 51 | 98.70% | 98.70% | 0.00% | 0.00% | 98.70% |
| Brampton Manor Academy | 291 | 18% | 89% | 212 | 160 | 66.70% | 16.70% | 37.40% | 0.25% | 17.50% |
| Queen Elizabeth's School, Barnet | 152 | 24% | 88% | 0 | 166 | 86.70% | 38.00% | 54.80% | 0.36% | 33.70% |
| Reading School | 166 | 13% | 83% | 1 | 170 | 89.50% | 35.70% | 42.70% | 0.40% | 38.60% |
| Pate's Grammar School | 203 | 16% | 82% | 128 | 112 | 58.80% | 22.90% | 47.90% | 0.40% | 18.30% |
| St Michael's Catholic Grammar School | 99 | 6% | 82% | 116 | 20 | 47.80% | 21.30% | 47.80% | 0.49% | 6.60% |
| London Academy of Excellence | 237 | 16% | 81% | 143 | 86 | 56.30% | 17.90% | 56.30% | 0.45% | 10.00% |
| Wilson's School | 155 | 14% | 81% | 0 | 173 | 85.00% | 45.70% | 50.90% | 0.25% | 36.40% |
| The Blue Coat | 158 | 11% | 80% | 91 | 81 | 64.50% | 20.90% | 49.40% | 0.44% | 11.60% |

More information
from the Regions

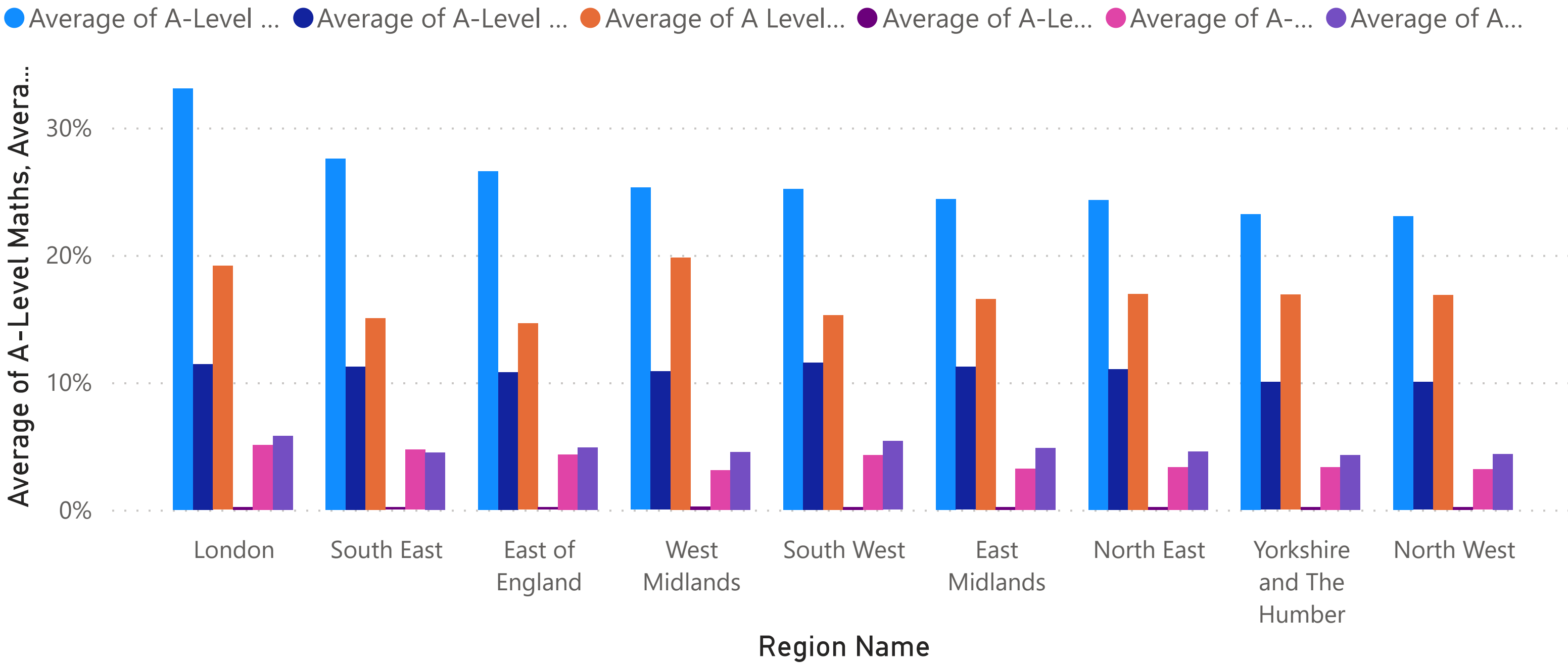
Sum of Female Science Students and Sum of Male Science Students by Region Name



Score Grade Percentages



Average of A-Level Maths, Average of A-Level Physics, Average of A Level Chemistry, Average of A-Level Biology, Average of A-Level Further Maths and Average of A-Level Comp. Science by Region Name



| URN | School | Location | Ofsted Rating | Last Ofsted Visit | All Students | Progressing to OXBRIDGE | Progressing to Russel Group | Sum of Female Science Students | Sum of Male Science Students | Average of A-Level Maths | Average of A-Level Physics | Average of A Level Chemistry | Average of A-Level Biology | Average of A-Level Further Maths |
|--------|--|------------------------------|----------------------|-------------------|--------------|-------------------------|-----------------------------|--------------------------------|------------------------------|--------------------------|----------------------------|------------------------------|----------------------------|----------------------------------|
| 103591 | Birchfield Independent Girls' School | Birmingham | No Rating | February 2020 | | | | 1 | 1 | 100.00% | 50.00% | 100.00% | 0.50% | 0.00% |
| 130584 | Bishop Burton College | East Riding of Yorkshire | Good | May 2023 | 520 | 0% | 3% | 1 | 0 | 100.00% | 0.00% | 0.00% | 0.00% | 0.00% |
| 130679 | Chelmsford College | Essex | Good | December 2017 | 485 | 0% | 1% | 0 | 1 | 100.00% | 0.00% | 0.00% | 0.00% | 0.00% |
| 136359 | Dartford Grammar School | Kent | Outstanding | December 2022 | 281 | 4% | 69% | 1 | 0 | 100.00% | 0.00% | 0.00% | 0.00% | 0.00% |
| 130693 | Fareham College | Hampshire | No Rating | October 2017 | 310 | 0% | 1% | 0 | 1 | 100.00% | 0.00% | 0.00% | 0.00% | 0.00% |
| 124899 | Felixstowe International College | Suffolk | Requires improvement | February 2022 | | | | 3 | 3 | 100.00% | 33.30% | 50.00% | 0.50% | 50.00% |
| 130759 | Grantham College | Lincolnshire | Good | January 2023 | 125 | 0% | 0% | 0 | 1 | 100.00% | 0.00% | 100.00% | 0.00% | 0.00% |
| 147681 | Greenwich Engineering and Medical School | Greenwich | Inadequate | December 2021 | | | | 3 | 1 | 100.00% | 0.00% | 100.00% | 0.75% | 0.00% |
| 130621 | Macclesfield College | Cheshire East | Good | November 2017 | 468 | 0% | 0% | 0 | 1 | 100.00% | 0.00% | 0.00% | 0.00% | 0.00% |
| 135901 | Marathon Science School | Lewisham | Inadequate | May 2023 | | | | 0 | 1 | 100.00% | 100.00% | 0.00% | 0.00% | 0.00% |
| 147801 | St Mark's CofE School | Bath and North East Somerset | Good | February 2022 | | | | 1 | 0 | 100.00% | 0.00% | 100.00% | 1.00% | 0.00% |
| 130724 | The Isle of Wight College | Isle of Wight | Good | September 2023 | 241 | 0% | 0% | 1 | 0 | 100.00% | 0.00% | 0.00% | 0.00% | 0.00% |
| 136313 | The Rochester Grammar School | Medway | Good | January 2023 | 143 | 1% | 37% | 1 | 0 | 100.00% | 0.00% | 0.00% | 0.00% | 100.00% |
| 147477 | University of Liverpool Mathematics School | Liverpool | No Rating | | | | | 10 | 22 | 100.00% | 43.80% | 0.00% | 0.00% | 100.00% |
| 146560 | UTC Plymouth | Plymouth | Good | January 2023 | 15 | 0% | 0% | 1 | 8 | 100.00% | 0.00% | 0.00% | 0.00% | 0.00% |
| 130456 | Waltham Forest College | Waltham Forest | Good | February 2018 | 158 | 0% | 0% | 0 | 1 | 100.00% | 0.00% | 0.00% | 0.00% | 0.00% |