

NarFFL Minors - Jerry Rice East (140941) Week 3 Report

Enjoying the app? Please consider donating to support its development:

[Donate](#)

Metrics	Page
League Standings	2
Playoff Probabilities	2
League Median Matchup Standings	3
Team Power Rankings	4
Team Z-Score Rankings	4
Team Score Rankings	5
Team Coaching Efficiency Rankings	5
Team Luck Rankings	5
Team Optimal Score Rankings	6
Bad Boy Rankings	7
Beef Rankings	7
Top Performers	Page
Weekly Top Scorers	8
Weekly Highest Coaching Efficiency	8
Charts	Page
COVID-19 Risk	9
Time Series Charts	10
Teams	Page
Chubby Chaser	11
GiantHandBanana's Buttumbles	12
Javaris Jamar Javarison-Lamar	13
Jesse Pinkman's Blue Magic	14
Legion of Jasoom	15
Saquads Barkley (cilense-)	16
TakingMyChair	17
Team RobertB91	18
Too Hot for the Hot Tub	19
burnt toast	20
mizfku's team name TBD	21
peeinian's Hockamaniacs	22
Appendices	Page
Appendix I: Rankings & Metrics	24

League Standings

Division 1

Place	Team	Manager	Record	Division	Points For	Points Against	Streak	FAAB	Moves	Trades
2	Team RobertB91†	Robertb91	3-0-0 (1.000)	2-0-0 (1.000)	394.6	319.2	W-3	\$96	2*	0*
8	Chubby Chaser	taiqi	1-2-0 (0.333)	1-1-0 (0.500)	351.68	371.22	L-2	\$95	0*	0*
12	Saquads Barkley (cilense-)	Cilense	0-3-0 (0.000)	0-2-0 (0.000)	363.22	435.12	L-3	\$98	4*	0*

Division 2

Place	Team	Manager	Record	Division	Points For	Points Against	Streak	FAAB	Moves	Trades
1	GiantHandBanana's Buttumbles†	GiantHandBanana	3-0-0 (1.000)	2-0-0 (1.000)	397.34	334.2	W-3	\$92	6*	0*
6	burnt toast	tress	2-1-0 (0.667)	1-1-0 (0.500)	386.14	336.14	W-1	\$18	0*	0*
10	mizfku's team name TBD	Mizfku	1-2-0 (0.333)	0-2-0 (0.000)	293.44	341.28	L-1	\$54	4*	0*

Division 3

Place	Team	Manager	Record	Division	Points For	Points Against	Streak	FAAB	Moves	Trades
3	TakingMyChair†	TakingMyChair	2-1-0 (0.667)	2-0-0 (1.000)	404.36	440.08	L-1	\$94	2*	0*
7	Javaris Jamar Javarison-Lamar	gwiggsy	1-2-0 (0.333)	1-1-0 (0.500)	394.42	392.62	W-1	\$92	3*	0*
11	peenian's Hockamaniacs	peenian	0-3-0 (0.000)	0-2-0 (0.000)	402.02	433.4	L-3	\$73	0*	0*

Division 4

Place	Team	Manager	Record	Division	Points For	Points Against	Streak	FAAB	Moves	Trades
4	Jesse Pinkman's Blue Magic†	flet0056	2-1-0 (0.667)	1-1-0 (0.500)	479.38	388.4	W-2	\$98	6*	0*
5	Too Hot for the Hot Tub	Funked_Up	2-1-0 (0.667)	1-1-0 (0.500)	393.0	372.44	L-1	\$82	1*	0*
9	Legion of Jasoom	uberfastman	1-2-0 (0.333)	1-1-0 (0.500)	338.06	433.56	W-1	\$76	2*	0*

† Division Leaders

Playoff Probabilities

Playoff probabilities were calculated using 100,000 Monte Carlo simulations to predict team performances through the end of the regular fantasy season. Probabilities account for division winners in addition to overall win/loss/tie record.

Team	Manager	Record	Division	Playoffs	Needed	1st	2nd	3rd	4th	5th	6th
Team RobertB91†	Robertb91	3-0-0 (1.000)	2-0-0 (1.000)	88.37%	4 wins	22.44%	21.01%	19.68%	18.81%	3.18%	3.26%
GiantHandBanana's Buttumbles†	GiantHandBanana	3-0-0 (1.000)	2-0-0 (1.000)	84.95%	4 wins	27.16%	18.26%	13.36%	8.84%	10.48%	6.84%
TakingMyChair†	TakingMyChair	2-1-0 (0.667)	2-0-0 (1.000)	76.09%	5 wins	13.16%	15.26%	17.25%	21.82%	4.09%	4.51%
Jesse Pinkman's Blue Magic†	flet0056	2-1-0 (0.667)	1-1-0 (0.500)	70.48%	5 wins	15.09%	14.06%	12.02%	8.46%	11.36%	9.49%
Too Hot for the Hot Tub	Funked_Up	2-1-0 (0.667)	1-1-0 (0.500)	61.72%	5 wins	7.33%	9.35%	10.13%	10.47%	13.17%	11.26%
burnt toast	tress	2-1-0 (0.667)	1-1-0 (0.500)	57.36%	5 wins	6.42%	6.88%	6.14%	4.76%	18.91%	14.26%
Javaris Jamar Javarison-Lamar	gwiggsy	1-2-0 (0.333)	1-1-0 (0.500)	39.82%	6 wins	2.20%	4.42%	6.48%	8.60%	8.56%	9.56%
Chubby Chaser	taiqi	1-2-0 (0.333)	1-1-0 (0.500)	30.65%	6 wins	1.64%	2.78%	3.70%	4.43%	8.01%	10.11%
Legion of Jasoom	uberfastman	1-2-0 (0.333)	1-1-0 (0.500)	28.18%	6 wins	1.54%	2.93%	4.15%	4.47%	6.10%	8.99%
mizfku's team name TBD	Mizfku	1-2-0 (0.333)	0-2-0 (0.000)	25.24%	6 wins	1.66%	2.15%	2.34%	2.02%	7.51%	9.55%
peenian's Hockamaniacs	peenian	0-3-0 (0.000)	0-2-0 (0.000)	22.52%	7 wins	1.05%	1.99%	3.13%	4.65%	5.14%	6.55%
Saquads Barkley (cilense-)	Cilense	0-3-0 (0.000)	0-2-0 (0.000)	14.62%	7 wins	0.32%	0.92%	1.62%	2.68%	3.47%	5.62%

† Predicted Division Leaders

League Median Matchup Standings

League standings when every team plays against the league median score each week.

WEEK 3 LEAGUE MEDIAN SCORE: 131.41

Place	Team	Manager	Combined Record	Median Record	Season +/- Median	Median Streak
1	<i>Jesse Pinkman's Blue Magic</i>	<i>flet0056</i>	<i>5-1-0 (0.833)</i>	<i>3-0-0 (1.000)</i>	<i>95.11</i>	<i>W-3</i>
2	GiantHandBanana's Buttfumbles	GiantHandBanana	5-1-0 (0.833)	2-1-0 (0.667)	-1.15	W-2
3	TakingMyChair	TakingMyChair	4-2-0 (0.667)	2-1-0 (0.667)	60.27	L-1
4	Too Hot for the Hot Tub	Funked_Up	4-2-0 (0.667)	2-1-0 (0.667)	12.81	L-1
5	burnt toast	tress	4-2-0 (0.667)	2-1-0 (0.667)	-24.35	W-2
6	Team RobertB91	Robertb91	4-2-0 (0.667)	1-2-0 (0.333)	9.19	L-2
7	Javaris Jamar Javarison-Lamar	gwiggsy	3-3-0 (0.500)	2-1-0 (0.667)	-10.83	W-2
8	peeinian's Hockamaniacs	peeinian	2-4-0 (0.333)	2-1-0 (0.667)	52.11	W-1
9	Chubby Chaser	taiqi	2-4-0 (0.333)	1-2-0 (0.333)	-28.51	L-2
10	Saquads Barkley (cilense-)	Cilense	1-5-0 (0.167)	1-2-0 (0.333)	-48.13	W-1
11	Legion of Jasoom	uberfastman	1-5-0 (0.167)	0-3-0 (0.000)	-77.01	L-3
12	mizfku's team name TBD	Mizfku	1-5-0 (0.167)	0-3-0 (0.000)	-123.75	L-3

Team Power Rankings

Average of weekly score, coaching efficiency and luck ranks.

Power Rank	Team	Manager	Season Avg. (Place)
3.0	<i>Jesse Pinkman's Blue Magic</i>	<i>flet0056</i>	<i>4.33 (3)</i>
4.0*	GiantHandBanana's Buttfumbles	GiantHandBanana	4.00 (2)
4.0*	Team RobertB91	Robertb91	3.67 (1)
5.0*	Legion of Jasoom	uberfastman	7.33 (8)
5.0*	Javaris Jamar Javarison-Lamar	gwiggsy	6.00 (5)
5.0*	burnt toast	tress	6.33 (6)
6.0	peenian's Hockamaniacs	peenian	7.00 (7)
7.0*	Too Hot for the Hot Tub	Funked_Up	5.00 (4)
7.0*	Saquads Barkley (cilense-)	Cilense	8.67 (10)
9.0	mizfku's team name TBD	Mizfku	8.00 (9)
10.0*	Chubby Chaser	taiqi	8.00 (9)
10.0*	TakingMyChair	TakingMyChair	6.00 (5)

*Tie(s).

Team Z-Score Rankings

Measure of standard deviations away from mean for a score. Shows teams performing above or below their normal scores for the current week. See [Standard Score](#).

Place	Team	Manager	Z-Score
1	<i>Saquads Barkley (cilense-)</i>	<i>Cilense</i>	<i>5.15</i>
2	Legion of Jasoom	uberfastman	4.33
3	Javaris Jamar Javarison-Lamar	gwiggsy	1.32
4	burnt toast	tress	0.5
5	Jesse Pinkman's Blue Magic	flet0056	0.23
6	GiantHandBanana's Buttfumbles	GiantHandBanana	0.07
7	peenian's Hockamaniacs	peenian	-0.03
8	Team RobertB91	Robertb91	-0.85
9	Chubby Chaser	taiqi	-1.92
10	mizfku's team name TBD	Mizfku	-2.59
11	Too Hot for the Hot Tub	Funked_Up	-4.98
12	TakingMyChair	TakingMyChair	-5.23

Team Score Rankings

Place	Team	Manager	Points	Season Avg. (Place)
1	<i>Jesse Pinkman's Blue Magic</i>	<i>flet0056</i>	<i>164.10</i>	<i>159.79 (1)</i>
2	Javaris Jamar Javarison-Lamar	gwiggsy	145.68	131.47 (6)
3	Saquads Barkley (cilense-)	Cilense	145.00	121.07 (9)
4	burnt toast	tress	136.00	128.71 (8)
5	peeinian's Hockamaniacs	peeinian	133.44	134.01 (3)
6	GiantHandBanana's Buttfumbles	GiantHandBanana	133.28	132.45 (4)
7	Legion of Jasoom	uberfastman	129.54	112.69 (11)
8	Team RobertB91	Robertb91	128.80	131.53 (5)
9	Too Hot for the Hot Tub	Funked_Up	119.42	131.00 (7)
10	Chubby Chaser	taiqi	104.70	117.23 (10)
11	TakingMyChair	TakingMyChair	90.78	134.79 (2)
12	mizfku's team name TBD	Mizfku	78.82	97.81 (12)

Team Coaching Efficiency Rankings

Place	Team	Manager	Coaching Efficiency (%)	Season Avg. (Place)
1	<i>Jesse Pinkman's Blue Magic</i>	<i>flet0056</i>	<i>99.15%</i>	<i>93.83% (3)</i>
2	peeinian's Hockamaniacs	peeinian	95.83%	88.53% (7)
3	Too Hot for the Hot Tub	Funked_Up	93.57%	94.69% (1)
4	GiantHandBanana's Buttfumbles	GiantHandBanana	93.35%	92.68% (4)
5	Team RobertB91	Robertb91	91.54%	94.20% (2)
6	Saquads Barkley (cilense-)	Cilense	90.29%	80.15% (10)
7	burnt toast	tress	87.08%	79.13% (11)
8	Legion of Jasoom	uberfastman	86.44%	85.92% (8)
9	mizfku's team name TBD	Mizfku	85.40%	81.60% (9)
10	Javaris Jamar Javarison-Lamar	gwiggsy	85.10%	89.05% (6)
11	TakingMyChair	TakingMyChair	83.61%	90.64% (5)
12	Chubby Chaser	taiqi	70.92%	75.87% (12)

Team Luck Rankings

Place	Team	Manager	Luck (%)	Season Avg. (Place)	Weekly Record (W-L-T)
1	<i>Team RobertB91</i>	<i>Robertb91</i>	<i>63.64%</i>	<i>54.55% (1)</i>	<i>4-7</i>
2	Legion of Jasoom	uberfastman	54.55%	12.12% (5)	5-6
3	GiantHandBanana's Buttfumbles	GiantHandBanana	45.45%	36.36% (2)	6-5
4	burnt toast	tress	27.27%	6.06% (6)	8-3
5	Javaris Jamar Javarison-Lamar	gwiggsy	9.09%	-30.30% (9)	10-1
6*	mizfku's team name TBD	Mizfku	0.00%	21.21% (3)	0-11
6*	Jesse Pinkman's Blue Magic	flet0056	0.00%	-21.21% (8)	11-0
7	TakingMyChair	TakingMyChair	-9.09%	6.06% (6)	1-10
8	Chubby Chaser	taiqi	-18.18%	-3.03% (7)	2-9
9	Too Hot for the Hot Tub	Funked_Up	-27.27%	15.15% (4)	3-8
10	peeinian's Hockamaniacs	peeinian	-63.64%	-51.52% (11)	7-4
11	Saquads Barkley (cilense-)	Cilense	-81.82%	-42.42% (10)	9-2

*Tie(s).

Team Optimal Score Rankings

Place	Team	Manager	Optimal Points	Season Total
1	<i>Javaris Jamar Javarison-Lamar</i>	<i>gwiggsy</i>	<i>171.18</i>	<i>443.62</i>
2	Jesse Pinkman's Blue Magic	flet0056	165.50	508.78
3	Saquads Barkley (cilense-)	Cilense	160.60	452.92
4	burnt toast	tress	156.18	487.92
5	Legion of Jasoom	uberfastman	149.86	393.24
6	Chubby Chaser	taiqi	147.64	468.52
7	GiantHandBanana's Buttfumbles	GiantHandBanana	142.78	427.64
8	Team RobertB91	Robertb91	140.70	418.90
9	peeinian's Hockamaniacs	peeinian	139.24	451.90
10	Too Hot for the Hot Tub	Funked_Up	127.62	414.80
11	TakingMyChair	TakingMyChair	108.58	441.26
12	mizfku's team name TBD	Mizfku	92.30	361.02

Bad Boy Rankings

















































































































































Place	Team	Manager	Bad Boy Pts	Worst Offense	# Offenders
1*	<i>Chubby Chaser</i>	<i>taiqi</i>	4	BATTERY	1
1*	<i>Saquads Barkley (cilense-)</i>	<i>Cilense</i>	4	ASSAULT	2
2*	GiantHandBanana's Buttfumbles	GiantHandBanana	2	DUI, DRUGS	1
2*	Javaris Jamar Javarison-Lamar	gwiggsy	2	DRUGS	1
2*	TakingMyChair	TakingMyChair	2	DUI	1
3	burnt toast	tress	1	RESISTING ARREST	1

*Tie(s).

Beef Rankings

Team Beef Ranking is measured in TABBUs (Trimmed And Boneless Beef Units). One TABBU is currently established as 500 lbs.

TABBU derivation stems from academic research done for the beef industry found [here](#).

Place	Team	Manager	TABBU(s)
1	<i>Team RobertB91</i>	<i>Robertb91</i>	20.820            
2	GiantHandBanana's Buttfumbles	GiantHandBanana	20.340            
3	Chubby Chaser	taiqi	20.322            
4	Legion of Jasoom	uberfastman	20.052            
5	Saquads Barkley (cilense-)	Cilense	20.044            
6	Jesse Pinkman's Blue Magic	flet0056	19.690            
7	Too Hot for the Hot Tub	Funked_Up	18.948            
8	TakingMyChair	TakingMyChair	17.988            
9	peeinian's Hockamaniacs	peeinian	17.372            
10	Javaris Jamar Javarison-Lamar	gwiggsy	17.326            
11	burnt toast	tress	16.790            
12	mizfku's team name TBD	Mizfku	16.514            

Weekly Top Scorers

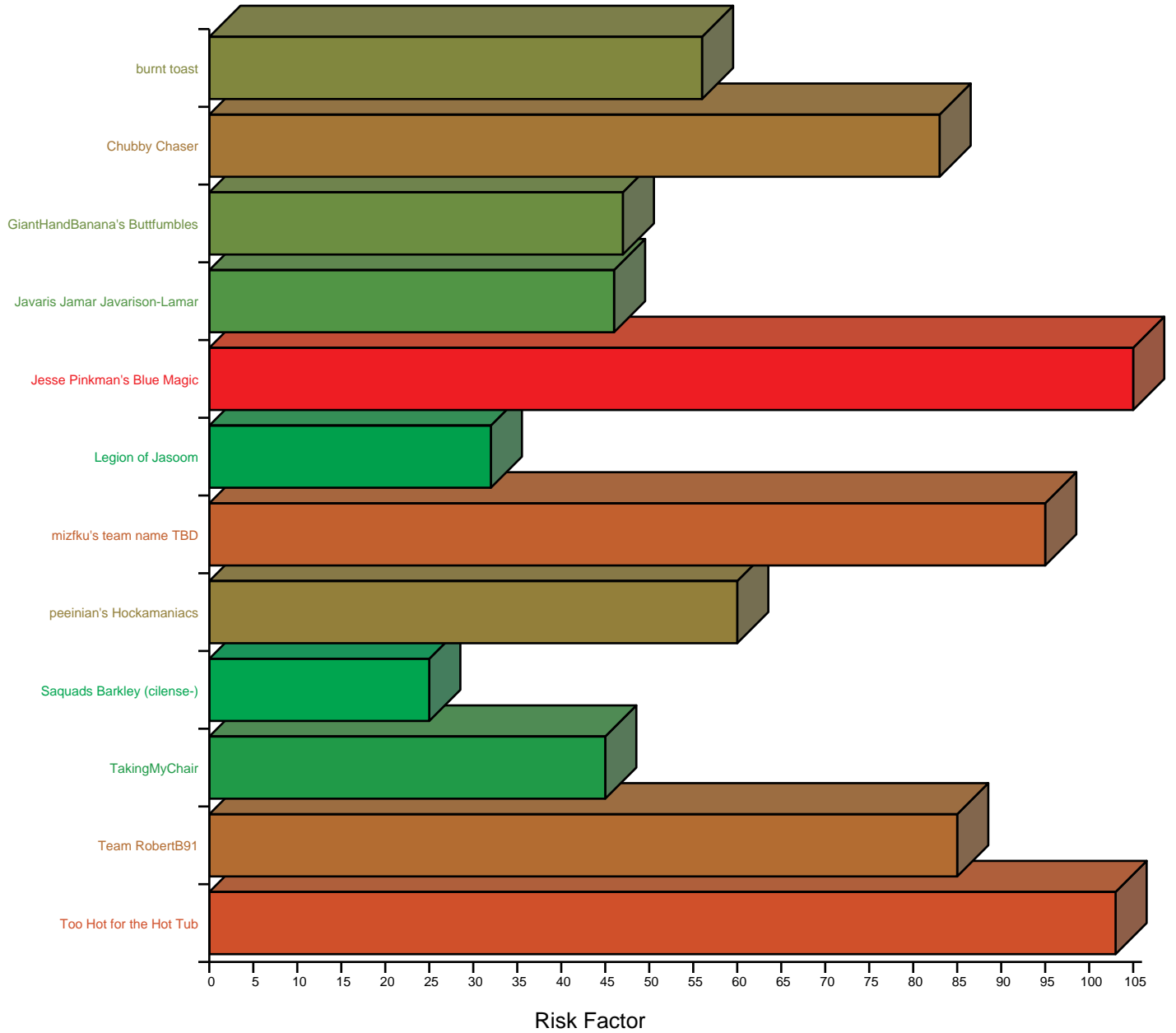
Week	Team	Manager	Score
1	TakingMyChair	TakingMyChair	169.40
2	Jesse Pinkman's Blue Magic	flet0056	186.06
3	Jesse Pinkman's Blue Magic	flet0056	164.10

Weekly Highest Coaching Efficiency

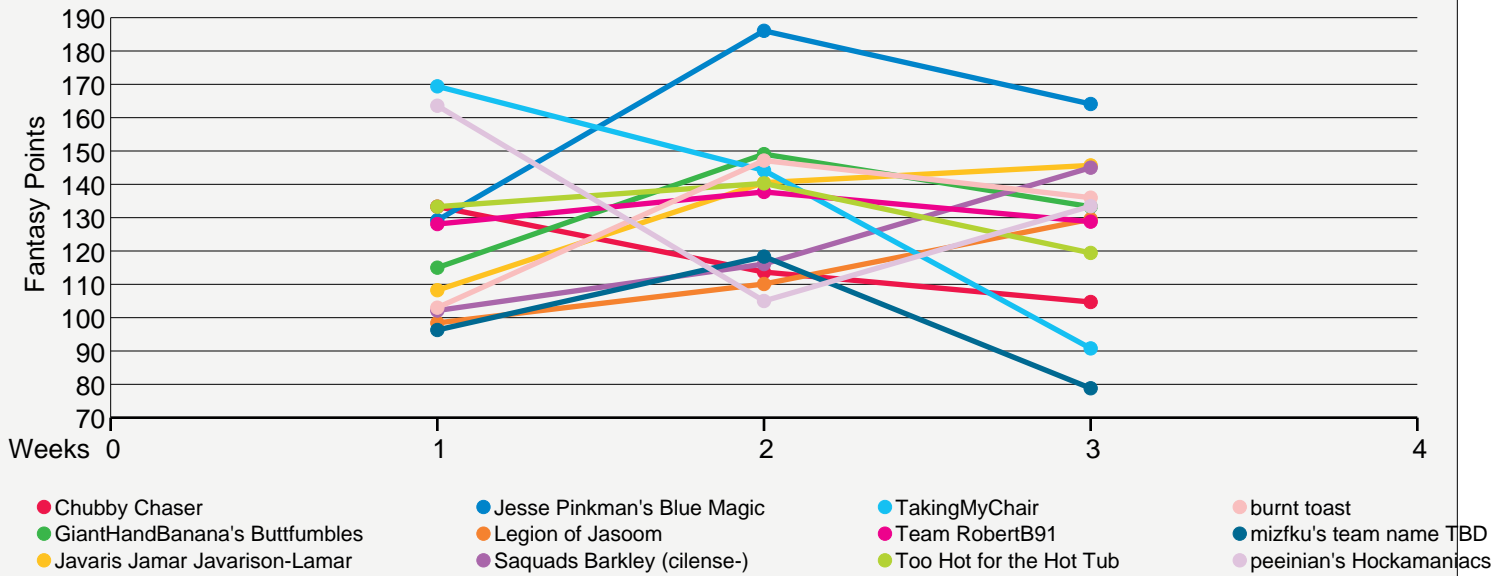
Week	Team	Manager	Coaching Efficiency (%)
1	TakingMyChair	TakingMyChair	100.00%
2	Javaris Jamar Javarison-Lamar	gwiggsy	100.00%
3	Jesse Pinkman's Blue Magic	flet0056	99.15%

COVID-19 Risk

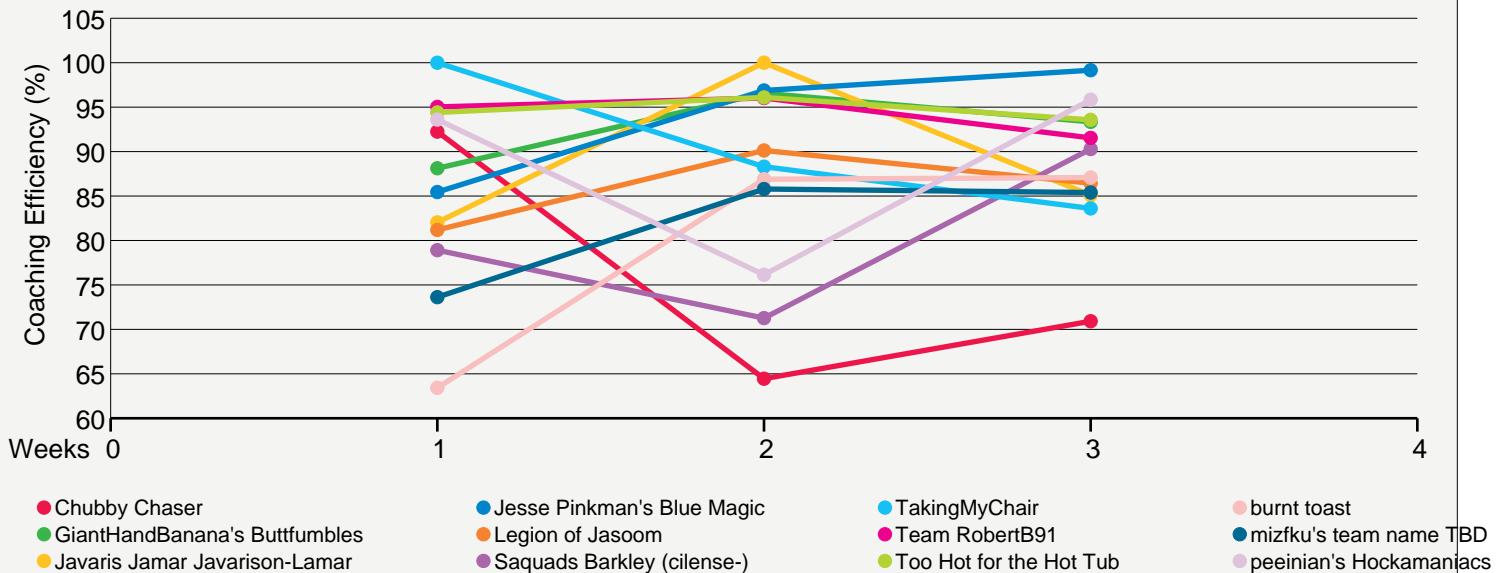
Team COVID-19 Risk is calculated based on the cumulative COVID-19 risk of all players on that team's starting lineup. Each player is evaluated against both their own and their teammates' appearances on the NFL's Reserve/COVID-19 list and how recently those appearances occurred.



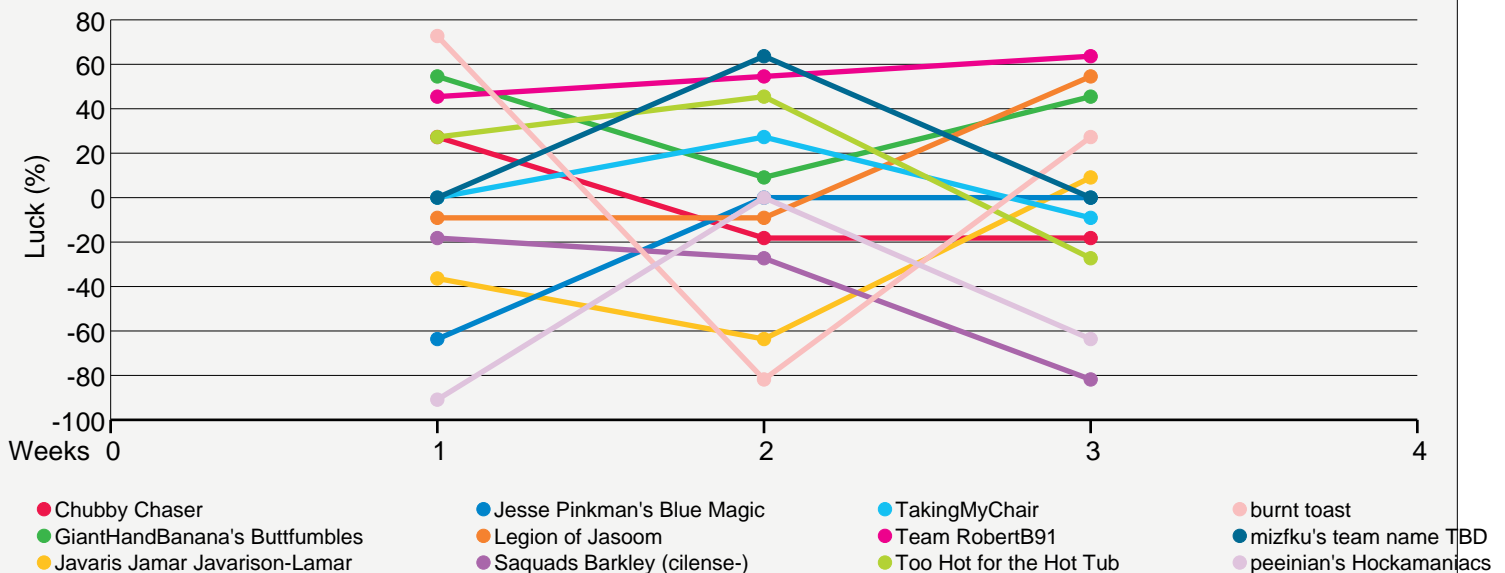
Weekly Points



Weekly Coaching Efficiency

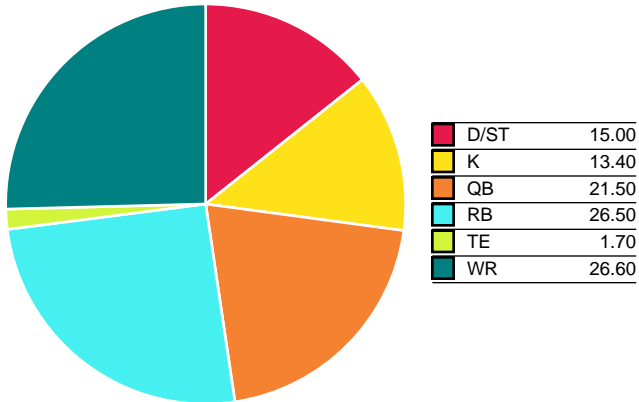


Weekly Luck

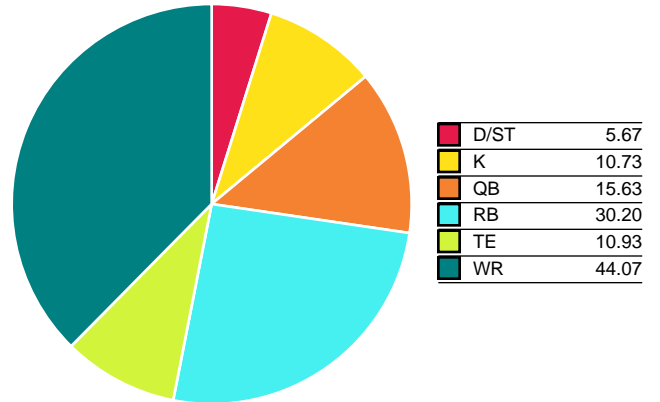


Chubby Chaser

Weekly Points by Position



Season Average Points by Position



Whodunnit?

Starting Player	Bad Boy Points	Worst Offense
<i>Odell Beckham</i>	<i>4</i>	<i>BATTERY</i>

Beefiest Bois

Starting Player	TABBU(s)	Weight (lbs.)
<i>Dallas Goedert</i>	<i>0.512</i>	<i>256</i>
Carson Wentz	0.474	237
Chris Carson	0.444	222

Boom... or Bust

BOOOOOOOOM

Carson Wentz -- Philadelphia Eagles



21.5

...b... U... s... T

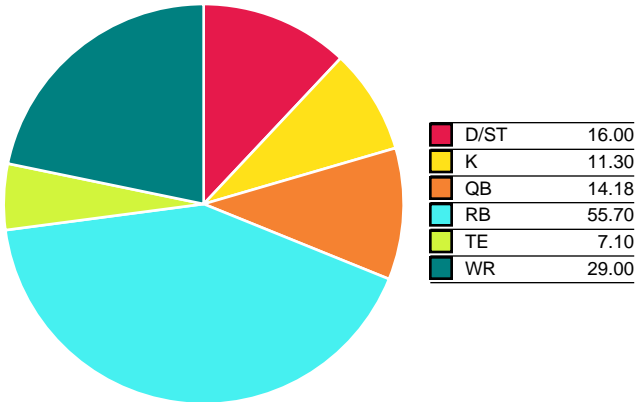
Dallas Goedert -- Philadelphia Eagles



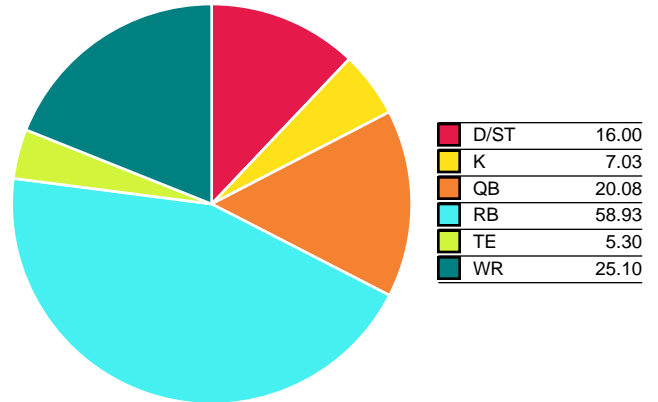
1.7

GiantHandBanana's Buttfumbles

Weekly Points by Position



Season Average Points by Position



Whodunnit?

Starting Player	Bad Boy Points	Worst Offense
<i>Aaron Jones</i>	<i>2</i>	<i>DUI, DRUGS</i>

Beefiest Bois

Starting Player	TABBU(s)	Weight (lbs.)
<i>Logan Thomas</i>	<i>0.5</i>	<i>250</i>
Jonathan Taylor	0.442	221
Lamar Jackson	0.424	212

Boom... or Bust

BOOOOOOOOOM

Dalvin Cook -- Minnesota Vikings



25.9

...b... U... s... T

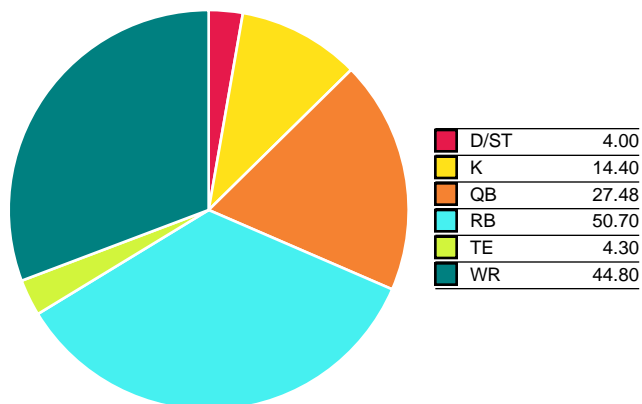
Marquise Brown -- Baltimore Ravens



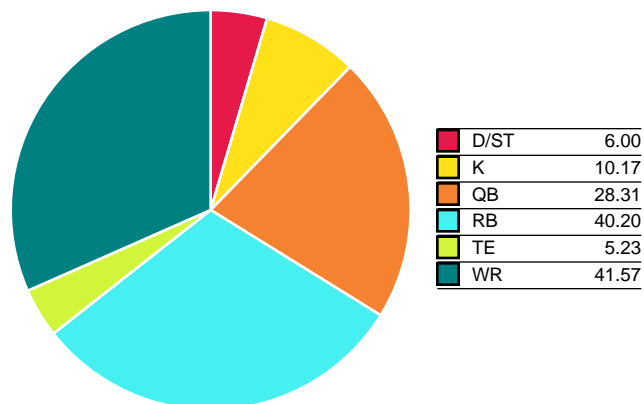
3.3

Javaris Jamar Javarison-Lamar

Weekly Points by Position



Season Average Points by Position



Whodunnit?

Starting Player	Bad Boy Points	Worst Offense
<i>Tyler Boyd</i>	<i>2</i>	<i>DRUGS</i>

Beefiest Bois

Starting Player	TABBU(s)	Weight (lbs.)
<i>Jordan Reed</i>	<i>0.484</i>	<i>242</i>
Dak Prescott	0.476	238
Clyde Edwards-Helaire	0.418	209

Boom... or Bust

BOOOOOOOOOM

Austin Ekeler -- Los Angeles Chargers



32.3

...b... U... s... T

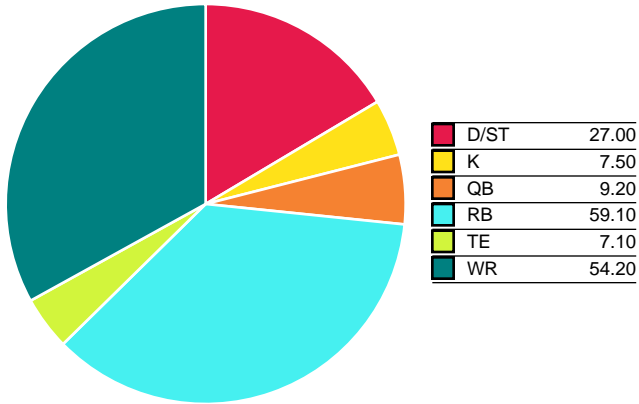
Diontae Johnson -- Pittsburgh Steelers



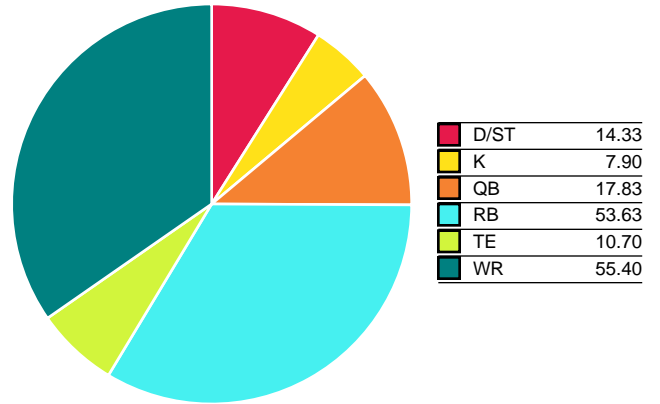
0.9

Jesse Pinkman's Blue Magic

Weekly Points by Position



Season Average Points by Position



Beefiest Bois

Starting Player	TABBU(s)	Weight (lbs.)
<i>Hayden Hurst</i>	<i>0.49</i>	<i>245</i>
Mike Evans	0.462	231
Kareem Hunt	0.432	216

Boom... or Bust

BOOOOOOOOOM

Alvin Kamara -- New Orleans Saints



44.7

...b... U... s... T

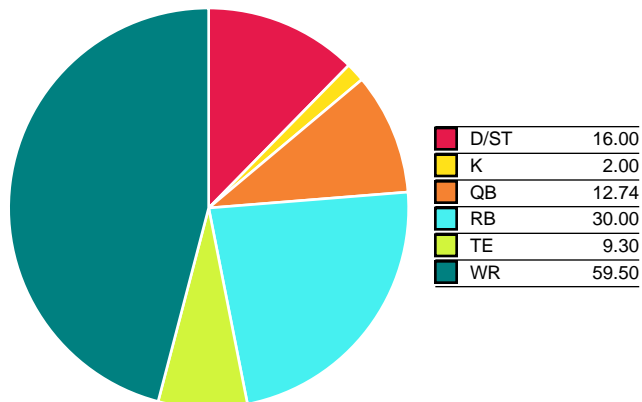
Hayden Hurst -- Atlanta Falcons



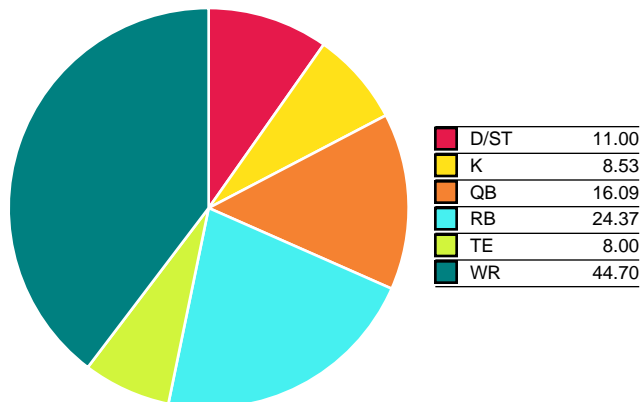
7.1

Legion of Jasoom

Weekly Points by Position



Season Average Points by Position



Beefiest Bois

Starting Player	TABBU(s)	Weight (lbs.)
<i>T.J. Hockenson</i>	<i>0.496</i>	<i>248</i>
Derrick Henry	0.494	247
Keenan Allen	0.422	211

Boom... or Bust

BOOOOOOOOOM

Keenan Allen -- Los Angeles Chargers



30.2

...b... U... s... T

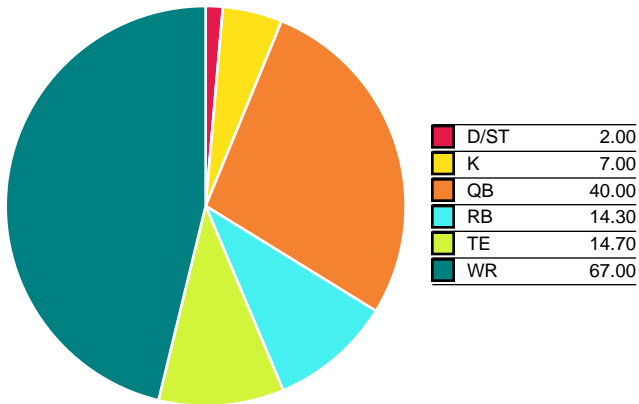
Harrison Butker -- Kansas City Chiefs



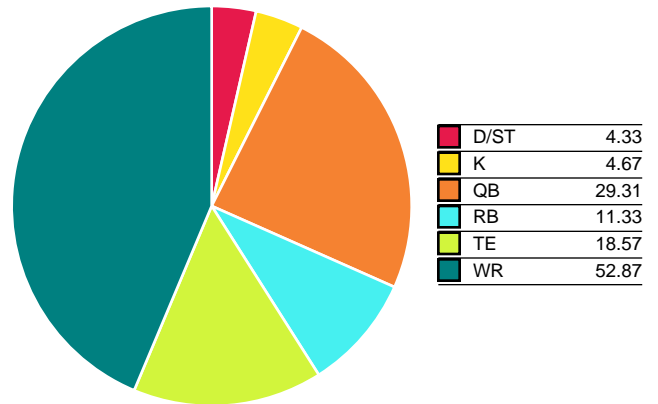
2.0

Saquads Barkley (cilense-)

Weekly Points by Position



Season Average Points by Position



Whodunnit?

Starting Player	Bad Boy Points	Worst Offense
<i>Julian Edelman</i>	3	<i>ASSAULT</i>
Leonard Fournette	1	LICENSE

Beefiest Bois

Starting Player	TABBU(s)	Weight (lbs.)
<i>Travis Kelce</i>	0.52	260
Leonard Fournette	0.456	228
Daniel Carlson	0.43	215

Boom... or Bust

BOOOOOOOOM

Patrick Mahomes -- Kansas City Chiefs



40.0

...b... U... s... T

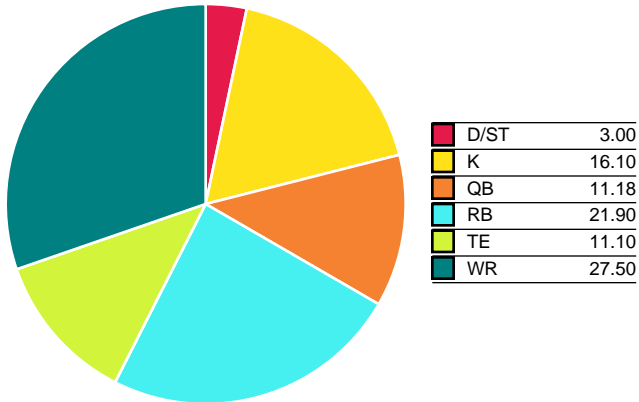
Buffalo Bills -- Buffalo Bills



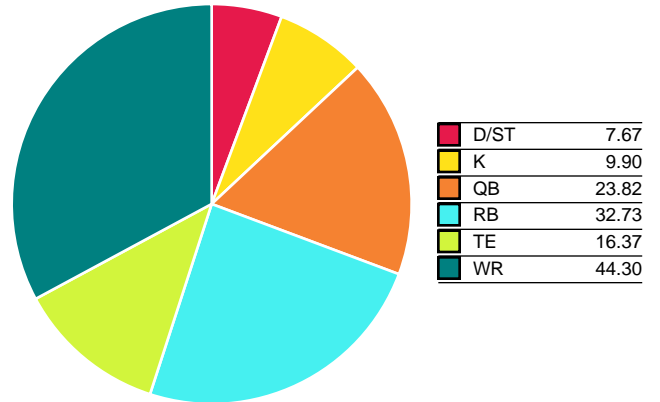
2.0

TakingMyChair

Weekly Points by Position



Season Average Points by Position



Whodunnit?

Starting Player	Bad Boy Points	Worst Offense
<i>Matt Prater</i>	<i>2</i>	<i>DUI</i>

Beefiest Bois

Starting Player	TABBU(s)	Weight (lbs.)
<i>Jonnu Smith</i>	<i>0.496</i>	<i>248</i>
Cam Newton	0.49	245
David Johnson	0.448	224

Boom... or Bust

BOOOOOOOOM
Matt Prater -- Detroit Lions



16.1

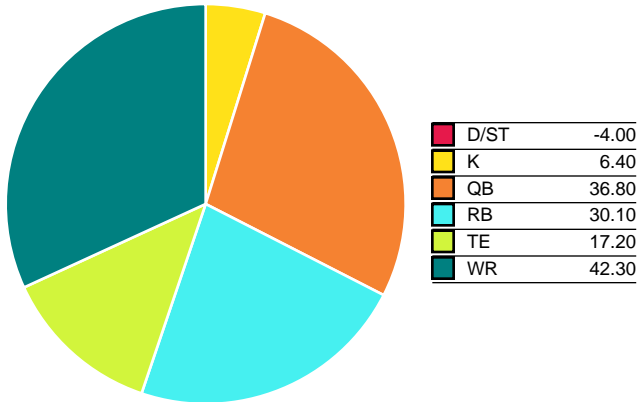
...b... U... s... T
Green Bay Packers -- Green Bay Packers



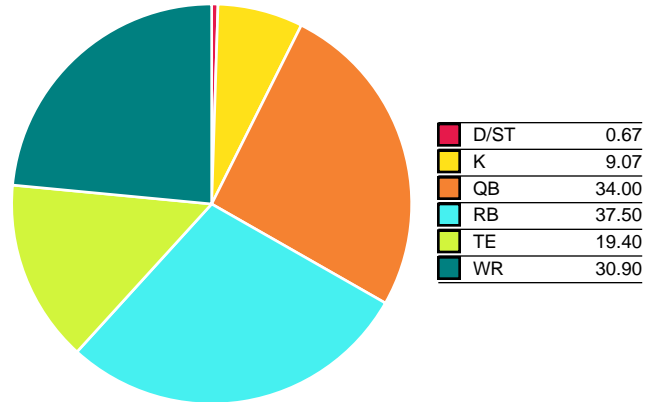
3.0

Team RobertB91

Weekly Points by Position



Season Average Points by Position



Beefiest Bois

Starting Player	TABBU(s)	Weight (lbs.)
<i>Mark Andrews</i>	<i>0.51</i>	<i>255</i>
Hunter Henry	0.5	250
Nick Chubb	0.45	225

Boom... or Bust

BOOOOOOOOOM

Russell Wilson -- Seattle Seahawks



36.8

...b... U... s... T

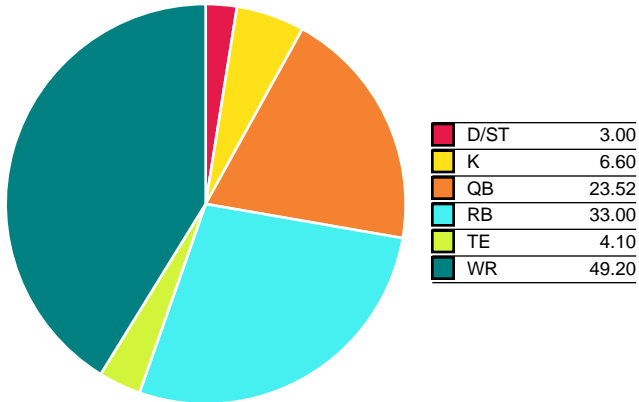
New Orleans Saints -- New Orleans Saints



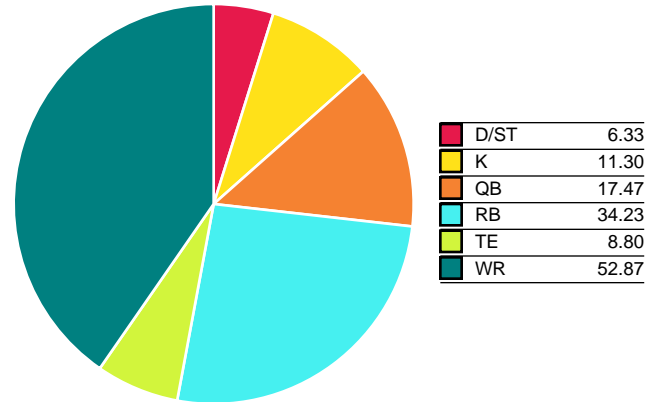
-4.0

Too Hot for the Hot Tub

Weekly Points by Position



Season Average Points by Position



Beefiest Bois

Starting Player	TABBU(s)	Weight (lbs.)
<i>Jared Cook</i>	<i>0.508</i>	<i>254</i>
DK Metcalf	0.46	230
Ezekiel Elliott	0.456	228

Boom... or Bust

BOOOOOOOOM

Drew Brees -- New Orleans Saints



23.52

...b... U... s... T

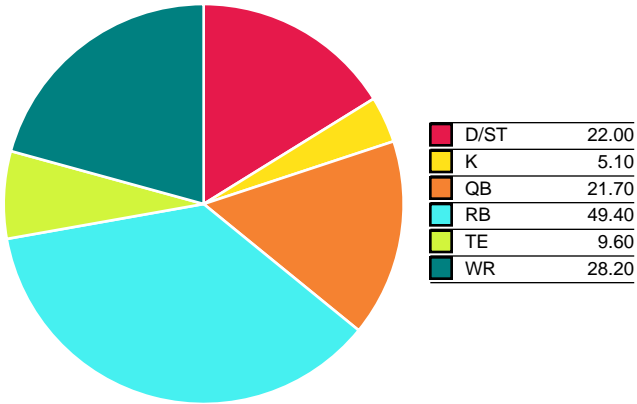
Arizona Cardinals -- Arizona Cardinals



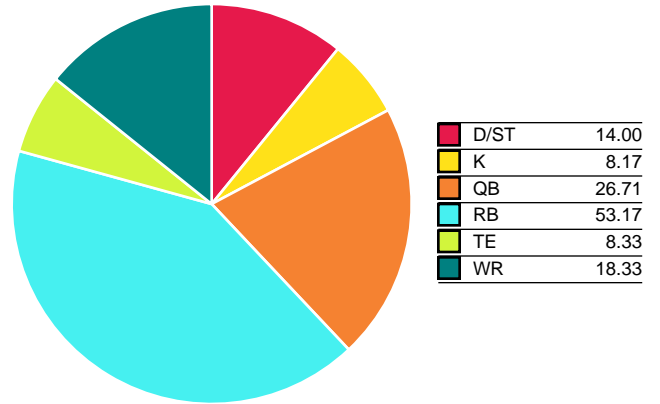
3.0

burnt toast

Weekly Points by Position



Season Average Points by Position



Whodunnit?

Starting Player	Bad Boy Points	Worst Offense
<i>Robby Anderson</i>	<i>1</i>	<i>RESISTING ARREST</i>

Beefiest Bois

Starting Player	TABBU(s)	Weight (lbs.)
<i>Noah Fant</i>	<i>0.498</i>	<i>249</i>
James Conner	0.466	233
Kenny Golladay	0.426	213

Boom... or Bust

BOOOOOOOOM

James Conner -- Pittsburgh Steelers



24.9

...b... U... s... T

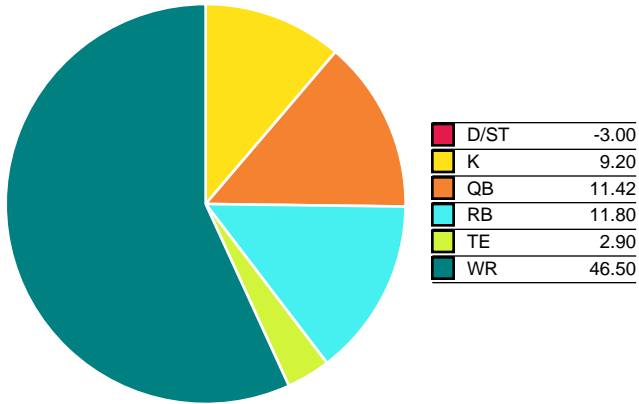
Michael Badgley -- Los Angeles Chargers



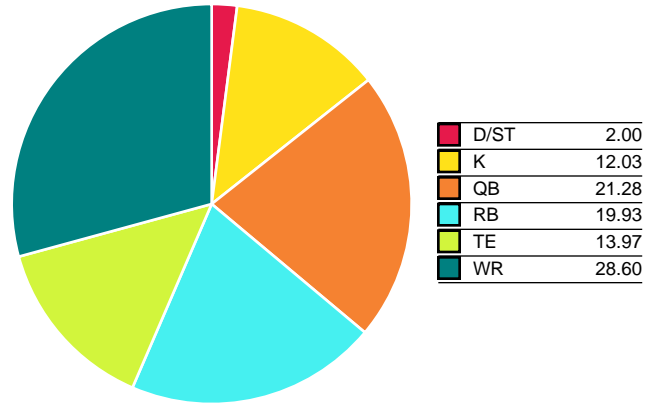
5.1

mizfku's team name TBD

Weekly Points by Position



Season Average Points by Position



Beefiest Bois

Starting Player	TABBU(s)	Weight (lbs.)
<i>Darren Waller</i>	<i>0.51</i>	<i>255</i>
Matt Ryan	0.434	217
DeVante Parker	0.432	216

Boom... or Bust

BOOOOOOOOOM

Allen Robinson -- Chicago Bears



28.3

...b... U... s... T

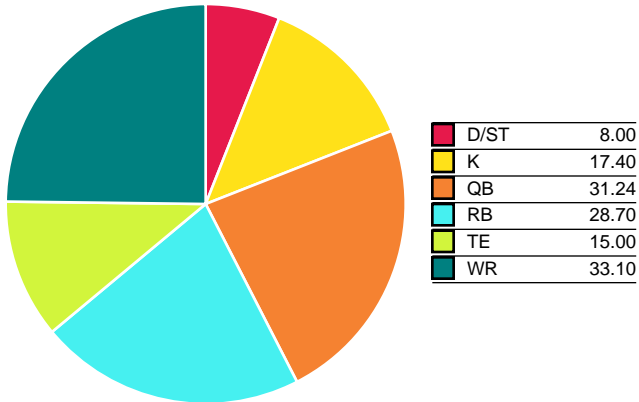
New York Giants -- New York Giants



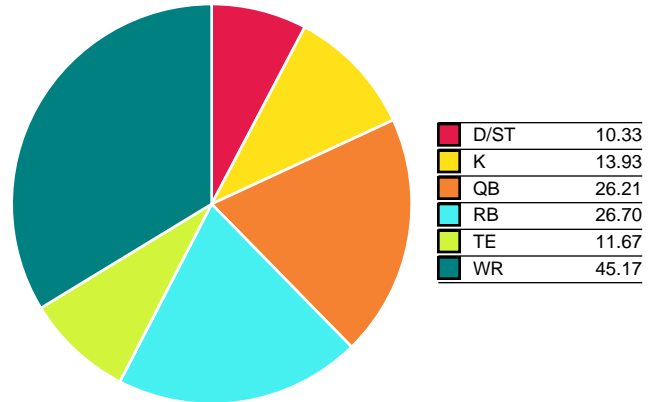
-3.0

peeinian's Hockamaniacs

Weekly Points by Position



Season Average Points by Position



Beefiest Bois

Starting Player	TABBU(s)	Weight (lbs.)
<i>Josh Allen</i>	<i>0.524</i>	<i>262</i>
Zach Ertz	0.5	250
Antonio Gibson	0.442	221

Boom... or Bust

BOOOOOOOOOM

Josh Allen -- Buffalo Bills



31.24

...b... U... s... T

Pittsburgh Steelers -- Pittsburgh Steelers



8.0

Appendix I: Rankings & Metrics

[League Standings](#)

Overall standings for the chosen week. Dynamically adjusts information based on whether a league uses only waivers or has a FAAB (free agent acquisition budget). Data marked with an asterisk (**) means that due to limitations of whichever fantasy platform API is being used, the available information is incomplete in some way.

[Playoff Probabilities](#)

Predicts each team's likelihood of making the playoffs, as well as of finishing in any given place. These predictions are created using Monte Carlo simulations to simulate the rest of the season over and over, and then averaging out each team's performance across all performed simulations. Currently these predictions are not aware of special playoff eligibility for leagues with divisions or other custom playoff settings.

[League Median Matchup Standings](#)

Overall "against the median" league standings. Every week the median score is calculated across all teams, and every team plays an extra matchup versus the league median score. Teams earn an additional win/loss/tie based on how their score matches up against the league median. Median standings are ranked by "Combined Record" (most wins, then fewest losses, then most ties), and use "Season +/- Median" (how many total points over/under the median teams have scored on the season) as the tie-breaker.

[Team Power Rankings](#)

The power rankings are calculated by taking a weekly average of each team's score, coaching efficiency, and luck.

[Team Z-Score Rankings](#)

Measure of standard deviations away from mean for a score. Shows teams performing above or below their normal scores for the current week. See [Standard Score](#). This metric shows which teams overperformed or underperformed compared to how those teams usually do.

[Team Score Rankings](#)

Teams ranked by highest score. If tie-breaks are turned on, highest bench points will be used to break score ties.

[Team Coaching Efficiency Rankings](#)

Coaching efficiency is calculated by dividing the total points scored by each team this week by the highest possible points they could have scored (optimal points) this week. This metric is designed to quantify whether manager made good sit/start decisions, regardless of how high their team scored or whether their team won or lost.

If tie-breaks are turned on, the team with the most starting players that exceeded their weekly average points is awarded a higher ranking, and if that is still tied, the team whose starting players exceeded their weekly average points by the highest cumulative percentage points is awarded a higher ranking.

[Team Luck Rankings](#)

Luck is calculated by matching up each team against every other team that week to get a total record against the whole league, then if that team won, the formula is:

$$\text{luck} = (\text{losses} + \text{ties}) / (\text{number of teams excluding that team}) * 100$$

and if that team lost, the formula is:

$$\text{luck} = 0 - (\text{wins} + \text{ties}) / (\text{number of teams excluding that team}) * 100$$

This metric is designed to show whether your team was very "lucky" or "unlucky", since a team that would have beaten all but one team this week (second highest score) but lost played the only other team they could have lost to, and a team that would have lost to all but one team this week (second lowest score) but won played the only other team that they could have beaten.

[Team Optimal Score Rankings](#)

Teams ranked by highest optimal score.

[Bad Boy Rankings](#)

The Bad Boy ranking is a "just-for-fun" metric that pulls NFL player arrest history from the [USA Today NFL player arrest database](#), and then assigns points to all crimes committed by players on each team's starting lineup to give the team a total bad boy score. The points assigned to each crime can be found [here](#).

[Beef Rankings](#)

The Beef ranking is a "just-for-fun" metric with a made-up unit of measurement, the "TABBU", which stands for "Trimmed And Boneless Beef Unit(s)". The TABBU was derived from the amount of trimmed and boneless beef is produced by one beef cow, based on academic research done for the beef industry found [here](#), and is set as equivalent to 500 lbs. The app pulls player weight data from the Fox Sports API, an example of which can be found [here](#), and uses the total weight of each team's starting lineup, including the rolled-up weights of starting defenses, to give each team a total TABBU score.

[Weekly Top Scorers](#)

Running list of each week's highest scoring team. Can be used for weekly highest points payouts.

[Weekly Highest Coaching Efficiency](#)

Running list of each week's team with the highest coaching efficiency. Can be used for weekly highest coaching efficiency payouts.

[COVID-19 Risk](#)

The COVID-19 risk ranking is a "just-for-fun" metric that pulls NFL player transaction history from [USA Today Sports NFL player transactions list](#), and then assigns a risk factor to every player based whether or not that player is currently on the Reserve/COVID-19 list, whether or not that player has previously been on the Reserve/COVID-19 list, how many teammates of that player have been on the Reserve/COVID-19 list, and how recently the last teammate of that player was on the Reserve/COVID-19 list.

Report generated 2020-Sep-29 17:18:04 for Fleaflicker Fantasy Football league 'NarFFL Minors - Jerry Rice East' with id 140941 (<https://www.fleaflicker.com/nfl/leagues/140941>).

If you enjoy using the Fantasy Football Metrics Weekly Report app, please feel free help support its development below:



bc1qataspvklhewtswm357m0677q4raag5new2xt3e



0x5eAa522e66a90577D49e9E72f253EC952CDB4059



nano_3ug3o6yy983jsqds773izhr3jz4dq8bz7yfhzkkkeq7s8ern1ws7dng4pq